Lawrence Berkeley National Laboratory

LBL Publications

Title

D*+ Production in e+ e- Annihilation at 29 GeV

Permalink

https://escholarship.org/uc/item/3g53b5mw

Authors

Yelton, J M Feldman, G J Goldhaber, G et al.

Publication Date

1982-05-01



Lawrence Berkeley Laboratory

UNIVERSITY OF CALIFORNIA

Physics, Computer Science & Mathematics Division

RECEIVED LAWRENCE BERKELEY LABORATORY

Submitted to Physical Review Letters

GGT 4 1582

LIBRARY AND DOCUMENTS SECTION D*+ PRODUCTION IN e e ANNIHILATION AT 29 GeV

Lawrence Berkeley Laboratory and Department of Physics, University of California, Berkeley; Stanford Linear Accelerator Center, Stanford University, Stanford, CA; and Department of Physics, Harvard University, Cambridge, MA

May 1982



DISCLAIMER

This document was prepared as an account of work sponsored by the United States Government. While this document is believed to contain correct information, neither the United States Government nor any agency thereof, nor the Regents of the University of California, nor any of their employees, makes any warranty, express or implied, or assumes any legal responsibility for the accuracy, completeness, or usefulness of any information, apparatus, product, or process disclosed, or represents that its use would not infringe privately owned rights. Reference herein to any specific commercial product, process, or service by its trade name, trademark, manufacturer, or otherwise, does not necessarily constitute or imply its endorsement, recommendation, or favoring by the United States Government or any agency thereof, or the Regents of the University of California. The views and opinions of authors expressed herein do not necessarily state or reflect those of the United States Government or any agency thereof or the Regents of the University of California.

SLAC-PUB-2926 LBL-14488 May 1982 (T/E)

D** Production in e*e* Annihilation at 29 GeV.*

J. M. Yelton, G. J. Feldman, G. Goldhaber, G. S. Abrams, D. Amidei, A. Bäcker, (*) C. A. Blocker, A. Blondel, (b) A. M. Boyarski, M. Breidenbach, D. L. Burke, W. Chinowsky, G. von Dardel, (d) W. E. Dieterle, J. B. Dillon, J. Dorenbosch, (*) J. M. Dorfan, M. W. Eaton, M. E. B. Franklin, G. Gidal, L. Gladney, L. J. Golding, G. Hanson, R. J. Hollebeek, W. R. Innes, J. A. Jaros, A. D. Johnson, J. A. Kadyk, A. J. Lankford, R. R. Larsen, B. LeClaire, M. Levi, N. Lockyer, B. Löhr, (f) V. Lüth, C. Matteuzzi, M. E. Nelson, J. F. Patrick, M. L. Perl, B. Richter, A. Roussarie, (s) T. Schaad, H. M. Schellman, D. Schlatter, R. F. Schwitters, J. L. Siegrist, J. Strait, G. H. Trilling, R. A. Vidal, Y. Wang, (h) J. M. Weiss, M. Werlen, (i) C. Zaiser, and G. Zhao (h)

Stanford Linear Accelerator Center Stanford University, Stanford, California 94305

Laurence Berkeley Laboratory and Department of Physics University of California, Berkeley, California 94720

Department of Physics Harvard University, Cambridge, Massachusetts 02138

ABSTRACT

We have observed the production of the charmed meson state D^{*+} in e^+e^- annihilation at 29 GeV. The fragmentation function for charmed quarks appears to be peaked about z=0.5.

(Submitted to Physical Review Letters)

The heavy quark fragmentation functions are of both theoretical and practical interest, but little is known of them. The production of charmed mesons in e⁺e⁻ annihilation provides a clean way for studying the charmed fragmentation function¹. Previous measurements of the differential cross-section do/dz for inclusive D meson production, where z is the ratio of twice the D energy (E_D) to the center of mass energy (E_C.m.), were restricted to the kinematic range of z > 0.54 available at SPEAR energies^{2,3}. Here we present the observation of the D*+ by its decay

$$D_{*+} \rightarrow D_0 u_+$$

and a measurement of the inclusive energy spectrum for D*+ production in e+e- annihilation at an energy of 29 GeV. (To avoid cumbersome notation, reference to a state will always imply the sum of that state and its charge conjugate state.)

The data presented here were collected with the MARK II detector at the PEP storage ring at the Stanford Linear Accelerator Center, and correspond to an integrated luminosity of 15.4 pb⁻¹. The D** candidates were found in a sample of roughly 5000 hadronic events. The MARK II detector at the PEP is substantially the same as that at SPEAR*. Charged particle momenta were measured using a 16 layer drift-chamber in a 4.6 kG axial magnetic field. The charged particle rms momentum resolution was $(6p/p)^2 = (0.015)^2 + (0.006p)^2$ (p in GeV/c), when tracks were constrained to come from the interaction region. Outside the drift chamber, time-of-flight (TOF) scintillation counters provided an r.m.s. timing resolution of 360 ps. for hadron tracks, somewhat degraded from

^{*.} Work supported in part by the Department of Energy, contracts
DE-ACO3-76SF00515, W-7405-ENG-48, and DE-ACO2-76ER03064.

⁽a). Present address: Universität Siegen, D-5900 Siegen 21, F. R. Germany

⁽b). Present address: LPNHE, Ecole Polytechnique, F-91128 Palaiseau, France

⁽c). Present address: Carnegie-Mellon University, Pittsburgh, PA 15213

⁽d). Present address: University of Lund, S-223 62 Lund, Sweden

⁽e). Present address: CERN, CH-1211 Geneva 23, Switzerland

⁽f). Present address: Universität Bonn, D-53 Bonn, F. R. Germany

⁽g). Present address: CEN Saclay, F-91190 Gif-sur-Yvette, France

⁽h). Present address: Institute of High Energy Physics, Academia Sinica, Beijing, P. R. China

Present address: Université de Genève, CH-1211 Geneva 4, Switzerland

the value of 315 ps. at SPEAR because of decreased scintillator attenuation length. This resolution made possible a π -K separation of greater than 1 σ time difference for tracks with a momentum p < 1.2 GeV/c.

The TOF information was insufficient to assign unambiguous particle identities to most tracks. The tracks were designated pions, kaons, and protons if their measured TOF was within 580ps. of their calculated TOF; multiple identities were allowed. If the measured TOF was outside these limits, the particle was assumed to be a pion. If the TOF scintillation counter was crossed by more than one track, or for some other reason was unusable, the particle was tried both as a kaon and as a pion.

The invariant mass of all $K^{-}\pi^{+}$ combinations is shown in Fig. 1, split into two bands of $z = 2E_D/E_{c.m.}$. Although there is no statistically significant peak around the mass of the D° (1.863 GeV/c2), mass combinations in the region 1.80 \langle M_{KT} \langle 1.93 GeV/c² were taken as D⁰ candidates. The two tracks were kinematically fit to the DO mass, and those with a poor x2 rejected. The D0 candidates were then each combined with an additional pion candidate of opposite sign charge to the kaon candidate. The $D^0\pi^+$ - D^0 mass difference spectrum is shown in Fig. 2 for the two bands of $z = 2E_D*/E_{c.m.}$. The restrictive kinematics of the D*+ decay give it a signal to background advantage over the D0 decay of two orders of magnitude, and a clear D*+ peak may be seen for z > 0.4. For 0.2 < 2 < 0.4, there is no obvious signal. At a center of mass energy of 29 GeV the kinematic range available for D*+ production is 0.14 (z < 1.0. In this experiment the efficiency for detecting p*+'s in the range 0.14 (z < 0.2 is very low, and no information could be gained in this region. The observed width of the D^{*+} ($\sigma = 1 \text{ MeV/c}^2$)

is consistent with that expected from experimental resolution alone. The D^{*+} - D^0 mass difference was determined by a maximum liklihood fit to be 145.5±0.5 MeV/c², where the error is dominated by the systematic error. This value is in good agreement with the previously reported values⁵ averaging 145.5±0.3 MeV/c².

In order to get an inclusive energy spectrum the D** events were defined to be those with a mass difference of $144-147 \text{ MeV/c}^2$, and a background subtraction and efficiency correction performed for each bin of D.2 in z. The background contribution to the D**'s was estimated by extrapolation of the data in the mass difference plot (Fig. 2) outside the D*+ mass peak, and by using two bands in the $K\pi$ mass plot outside the D^0 mass region. A total of 16 events were found with z > 0.4, where 1.0 would be expected from background processes. For 0.2 < z < 0.4 the observed events are consistent with being all due to background processes. The efficiency for D*+ detection was estimated by means of a Monte-Carlo program that produced D*+'s as the fragmentation product of charmed quarks in a standard QCD model which included initial state bremsstrahlung. The efficiency was found to be roughly constant at a value of 24% for z > 0.2. The D*+'s detected correspond to an inclusive cross section for D** and D** production of 0.32±0.16 mb., where the error comprises the statistical error, the uncertainty in the efficiency calculation, and the errors in the measured branching fractions 3, 9 (0.44±0.10 for D** \rightarrow D* π * and 0.030±0.006 for D* \rightarrow K* π *). This crosssection is surprisingly large, but has a very large uncertainty. (The cross section for production of u pairs is 0.10 mb. at this energy.) The corrected s(do/dz) spectrum for D*+ production is shown in figure 3.

Any bin to bin systematic errors introduced by the background subtraction and efficiency correction are small compared with the statistical errors of the measurement.

The average z value of the produced D**'s in the range 0.2 < z < 1.0 is found to be 0.58 ± 0.06 . In the standard model, up to 20% of the D*+ mesons may be the decay products of B mesons, but the trend of the data in Fig. 3 should closely reflect the fragmentation function of charmed quarks into mesons. Previous measurements at lower E_{c.m.} have shown a D meson production spectrum that is continually falling for z values above the kinematic limit. At SPEAR measurements were made for D* and D*O mesons of z > 0.60, and z > 0.75. However, the data presented here for D*+ mesons over the wide kinematic range of 0.2 < z < 1.0 favor a production spectrum which is peaked at an intermediate value of z. This shape is in qualitative agreement with that predicted from heavy particle kinematic considerations.

References

- Indirect evaluations have been reported from neutrino-nucleon scattering. A. Benvenuti et al., Phys. Rev. Lett. 18, 1204 (1978). N. Armenise et al., Phys. Lett. 86B, 115 (1979). J. Knobloch, Proceedings of the International Conference on Neutrino Physics and Astrophysics, Maui, Hawaii, July 1981.
- P.A. Rapidis et al., Phys. Lett. 84B 507 (1979).
- M.W. Coles et al., SLAC PUB-2916, LBL 14402 (1982), submitted to Phys. Rev. D.
- 4. R.H. Schindler et al., Phys. Rev. D24 78 (1981).
- G.J.Feldman et al., Phys. Rev. Lett. 38 1313 (1977). J. Blietschau et al., Phys. Lett. 86B, 108 (1979). V.L. Fitch et al., Phys. Rev. Lett. 46, 761 (1981).
- 6. C. Peterson et al., SLAC PUB-2912 (1982). They suggest a form;

$$\frac{d\sigma}{-} = \frac{A}{z} \left[1 - \frac{1}{z} - \frac{\epsilon}{1-z} \right]^{-2}$$

where A is a the normalization, and ϵ a parameter related to the quark masses.

Figure Captions

- 1. The $K^-\pi^+$ + $K^+\pi^-$ mass spectrum for two bands of $z=2E_D/E_{c.m.}$.
- 2. The $D^0\pi^+$ D^0 mass difference for two bands of $z=2E_D*/E_{c.m.}$. A clear D^{*+} peak may be seen for z>0.4.
- 3. The s(dg/dz) spectrum of produced D**/s. The errors shown are statistical only. There is an overall normalization uncertainty of ±42%, due to uncertainties in the efficiency calculation and branching fractions used.

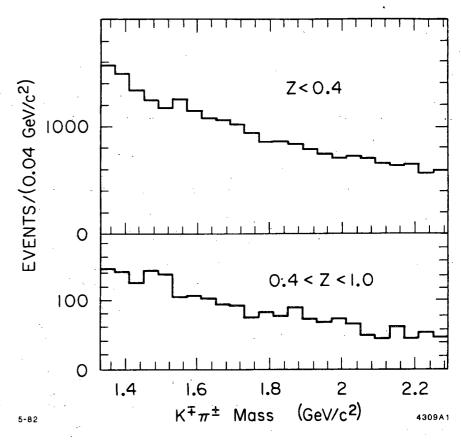


Fig. 1

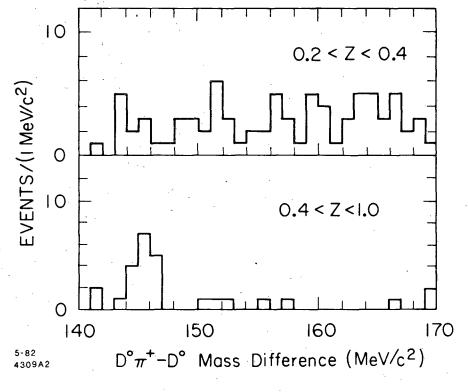


Fig. 2

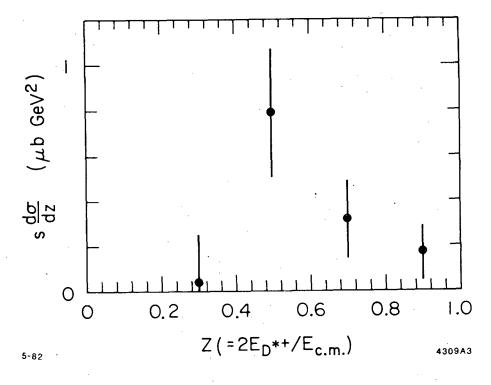


Fig. 3

This report was done with support from the Department of Energy. Any conclusions or opinions expressed in this report represent solely those of the author(s) and not necessarily those of The Regents of the University of California, the Lawrence Berkeley Laboratory or the Department of Energy.

Reference to a company or product name does not imply approval or recommendation of the product by the University of California or the U.S. Department of Energy to the exclusion of others that may be suitable.

TECHNICAL INFORMATION DEPARTMENT LAWRENCE BERKELEY LABORATORY UNIVERSITY OF CALIFORNIA BERKELEY, CALIFORNIA 94720