Lawrence Berkeley National Laboratory

LBL Publications

Title

Z-Dependent Barriers in Multifragmentation from Poissonian Reducibility and Thermal Scaling

Permalink

https://escholarship.org/uc/item/03d5z018

Authors

Moretto, L G Beaulieu, L Phair, L et al.

Publication Date

1998




ERNEST ORLANDO LAWRENCE BERKELEY NATIONAL LABORATORY

Z-Dependent Barriers in Multifragmentation from Poissonian Reducibility and Thermal Scaling

L.G. Moretto, L. Beaulieu, L. Phair, and G.J. Wozniak

Nuclear Science Division



DISCLAIMER

This document was prepared as an account of work sponsored by the United States Government. While this document is believed to contain correct information, neither the United States Government nor any agency thereof, nor the Regents of the University of California, nor any of their employees, makes any warranty, express or implied, or assumes any legal responsibility for the accuracy, completeness, or usefulness of any information, apparatus, product, or process disclosed, or represents that its use would not infringe privately owned rights. Reference herein to any specific commercial product, process, or service by its trade name, trademark, manufacturer, or otherwise, does not necessarily constitute or imply its endorsement, recommendation, or favoring by the United States Government or any agency thereof, or the Regents of the University of California. The views and opinions of authors expressed herein do not necessarily state or reflect those of the United States Government or any agency thereof or the Regents of the University of California.

Z-Dependent Barriers in Multifragmentation from Poissonian Reducibility and Thermal Scaling

L.G. Moretto, L. Beaulieu, L. Phair, and G.J. Wozniak

Nuclear Science Division
Ernest Orlando Lawrence Berkeley National Laboratory
University of California
Berkeley, California 94720

January 1998

Z-dependent Barriers in Multifragmentation from Poissonian Reducibility and Thermal Scaling.

L.G. Moretto, L. Beaulieu, L. Phair, G.J. Wozniak
Nuclear Science Division, Lawrence Berkeley National Laboratory,
Berkeley, California 94720

Abstract

We explore the natural limit of binomial reducibility in nuclear multifragmentation by constructing excitation functions for intermediate mass fragments (IMF) of a given element Z. The resulting multiplicity distributions for each window of transverse energy are Poissonian. Thermal scaling is observed in the linear Arrhenius plots made from the average multiplicity of each element. Emission barriers are extracted from the slopes of the Arrhenius plots and their possible origin is discussed.

Emission of multiple intermediate mass fragments (IMF), $3 \le Z \le 20$, is an important decay mode in heavy-ion collisions between 20A and 100A MeV [1, 2]. Despite extensive studies, the nature of the fragmentation process, whether statistical or dynamical, remains an open problem. An historic overview of low energy reactions shows that the emission probabilities and excitation functions are by far the best observables in distinguishing between statistical processes (dominated by phase space) as in the case of light particle evaporation and fission, and prompt, dynamical processes (like direct reactions) [3]. The emission probabilities seem to shed a strong light on multifragmentation as well [4, 5, 6, 7, 8, 9].

Indeed, several aspects of nuclear multifragmentation may be understood in terms of nearly independent fragment emission from multifragmenting sources with thermal-like probabilities. It was found [4, 5, 6] that the experimental Z integrated fragment multiplicity distributions P_n^m are binomially distributed in each transverse energy (E_t) window according to the binomial equation

$$P_n^m = \frac{m!}{n!(m-n)!} p^n (1-p)^{m-n}. \tag{1}$$

where n is the number of fragments and m is the number of throws. The transverse energy E_t is calculated from the kinetic energies E_i of all the charged particles in an event and their polar angles θ_i , as $E_t = \sum_i E_i \sin^2 \theta_i$.

The extracted one-fragment emission probabilities p give linear Arrhenius plots (i.e. excitation functions) when $\log 1/p$ is plotted vs $1/\sqrt{E_t}$. If the excitation energy E^* is proportional to E_t and consequently, the temperature T to $\sqrt{E_t}$, these linear Arrhenius plots suggest that p has the Boltzmann form $p \propto \exp(-B/T)$ [4, 5, 6].

Similarly, the charge distributions for each fragment multiplicity n are observed to scale according to the equation [7]

$$\log P(Z, E_t, n) \propto \frac{B(Z)}{\sqrt{E_t}} - cnZ \tag{2}$$

where c appears to be an entropy related constant associated with the constraint of charge conservation or the lack thereof [7, 8].

Also, the experimental particle-particle angular correlation is expressible in terms of the individual fragment statistical angular distributions with their standard dependencies on the relevant moments of inertia and the temperature [9] (here, as above, taken to be proportional to $\sqrt{E_t}$).

The appeal of this comprehensive picture is marred by a number of open problems. One problem, which will be dealt with here, is that the binomial decomposition has been performed on the Z-integrated fragment multiplicities, typically associated with $3 \le Z \le 20$. Thus, the Arrhenius plot generated with the resulting one fragment probability p is an average over a range of Z values. Fortunately, it has been shown that the Arrhenius plots should survive such a Z averaging, and yield an effective barrier (slope) dominated by the lowest Z value [4, 5, 6]. However, this procedure clearly implies a substantial loss of information, and renders the binomial parameters p and m difficult to interpret.

In light of the above considerations, an analysis of the multiplicities for each fragment Z value may solve many of these difficulties. Furthermore, it has been pointed out that a binomial distribution could be distorted by the averaging associated with the transformation $E^* \to E_t$ leading to possibly incorrect values of m and p [10]. However, it has been shown that while p and m separately can conceivably be distorted by the transformation, the average multiplicity $\langle n \rangle = mp$ is far more resistant to the averaging process [10, 11]. It would be useful if a way could be found of avoiding the individual extraction of p and p while retaining the possibility of constructing an Arrhenius plot.

In this letter, we analyze the experimental fragment multiplicity distributions for each individual fragment Z value. We show that they are Pois-



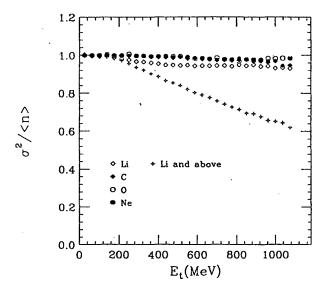


Figure 1: The ratio of the variance to the mean number of Li, C, O and Ne fragments (solid and open symbols) emitted from the reaction $^{36}\text{Ar}+^{197}\text{Au}$ at E/A=110 MeV. The star symbols show the same ratio for all IMFs (3 \leq $Z \leq$ 20).

sonian. The associated mean multiplicities for each Z give linear Arrhenius plots from which the corresponding Z dependent barriers can be extracted. The dependence of these barriers on Z may shed light on the fundamental physics associated with multifragmentation, as fission barriers have done for the fission process.

The effect of restricting the fragment definition to a single Z value is rather dramatic. In Fig. 1, ratios of the variance to the mean as a function of E_t are given for a number of Z values, and for the case $Z \geq 3$ [6]. For individual Z values the ratios are very close to one, while for the Z integrated case there is a sagging at large E_t . The explanation for these features can be found by recalling that for a binomial distribution

$$\langle n \rangle = mp, \qquad \sigma^2 = mp(1-p), \tag{3}$$

and therefore

$$\frac{\sigma^2}{\langle n \rangle} = 1 - p. \tag{4}$$

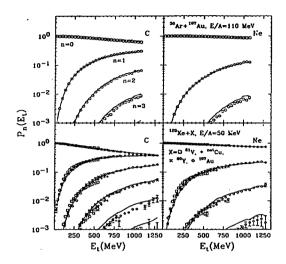


Figure 2: The excitation functions P_n for carbon emission (left column) and neon emission (right column) from the reactions $^{36}\text{Ar}+^{197}\text{Au}$ at E/A=110 MeV (top panels) and $^{129}\text{Xe}+^{51}\text{V},^{\text{nat}}\text{Cu},^{89}\text{Y},^{197}\text{Au}$ (bottom panels). The lines are Poisson fits to the gold target data.

For $p \to 0$, $\sigma^2/\langle n \rangle = 1$. This is the Poissonian limit. When extensive summation over Z is carried out, the elementary probability p increases sufficiently at the highest values of E_t so that the Poisson distribution is replaced by the more general binomial distribution. On the other hand, the restriction to any given Z value decreases the elementary probability p so dramatically that the above ratio effectively remains unity at all values of E_t and the distributions become Poissonian:

$$P_n(Z) = \frac{\langle n \rangle^n e^{-\langle n \rangle}}{n!},\tag{5}$$

where $\langle n \rangle$ is $\langle n \rangle (E_t)$. We show the quality of the Poissonian fits to the multiplicity distribution in Fig. 2. These Poissonian fits are excellent for all Z values starting from Z=3 up to Z=14 over the entire range of E_t and for all the reactions which we have studied. Thus we conclude that reducibility (we should call it now Poissonian reducibility) is verified at the level of individual Z values for many different systems.

Incidentally, for the Xe induced reactions, there is an excellent overlap of the data sets for different targets as a function of E_t . They all follow the

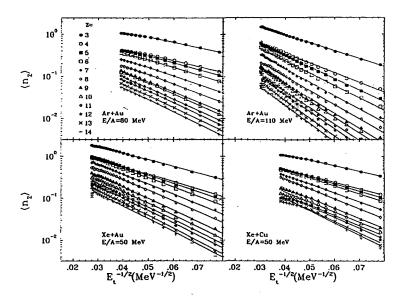


Figure 3: The average yield per event of different elements (symbols) as a function of $1/\sqrt{E_t}$ for four different reactions. The lines are linear fits to the data.

Poisson fit to the Au target data. The probabilities P_n and the range of E_t increase with the increasing target mass from V to Au, as they must if E_t is a reasonable measure of the dissipated energy.

The experimental observation of Poissonian reducibility directly implies that IMF production is dominated by a stochastic process. Of course stochasticity falls directly in the realm of statistical decay, either sequential or simultaneous (see section 5.5 of ref. [6]). It is less clear how it would fare within the framework of a dynamical model.

In order to verify thermal scaling i.e. if the emission probabilities are thermal, we generate Arrhenius plots by plotting $\log \langle n \rangle$ vs $1/\sqrt{E_t}$. It is possible to use $\langle n \rangle$ directly, instead of p, since in the Poissonian limit the parameter m is lost. Fig. 3 gives a family of these plots for four different reactions. Each family contains Z values extending from Z=3 to Z=14. The observed Arrhenius plots are strikingly linear, and their slopes increase smoothly with increasing Z value. One slight exception is the large Z (≥ 10) data for Xe+Cu. At high E_t , the data deviates from the linear dependence observed elsewhere. It is conceivable that charge conservation constraints lead to this behaviour.

The overall linear trend demonstrates that thermal scaling is also present when individual fragments of a specific Z are considered.

Even apart from the linearity of the Arrhenius plots, important information is already contained in the range covered by the yield of individual fragments over the range of E_t shown in Fig. 3. For processes not dominated by phase space (e.g. low energy direct reactions), one expects the excitation function to depend weakly upon excitation energy. Typically the cross sections vary by factors of a few. In the present data, the mean multiplicity $\langle n \rangle$ varies with E_t by one to two orders of magnitudes. This is a strong evidence for the involvement of the internal degrees of freedom typical of high barrier statistical decays.

The advantage of considering individual Z selected fragments is readily apparent. For any given reaction, both Poissonian reducibility and thermal scaling are verifiable not just once, as in the previous analysis, but for as many atomic numbers as are experimentally accessible. Take for example the Ar+Au reaction ($E/A=110 {\rm MeV}$) shown in the top right panel of Fig. 3. For this specific reaction, we can verify both reducibility and thermal scaling for 12 individual atomic numbers. Since there are 29 E_t bins, Poissonian reducibility is tested 29 times for each Z value, i.e., $12 \times 29 = 348$ times for this reaction alone. Including all the cases shown in Fig. 3, we have tested Poissonian reducibility 936 times. This is an extraordinary level of verification of the empirical reducibility and thermal scaling with the variable E_t .

Two added bonuses arise from this procedure.

- 1) The criticism has been raised that the linearity of the Arrhenius plots arises from an autocorrelation, since the complex fragments also contribute to E_t [12]. In the present analysis this criticism can be dismissed, since each individual Z contributes a vanishingly small amount to E_t . Still, to be sure that there is no autocorrelation in Fig. 3, we have repeated the analysis by: i) removing from E_t the contribution from the individual Z that we have selected; ii) by using only the E_t of the light charged particles. In both cases, the Arrhenius plots remain linear over 1 to 2 orders of magnitude. Quantitatively, the slopes so obtained from these "alternative" definitions of E_t rescale perfectly with those from the "old" E_t indicating that the rate of change of the slopes with Z is preserved regardless of the definition of E_t .
- 2) The extracted elementary probability is now $\langle n \rangle = mp$ which, contrary to p and m, is very resilient to any averaging associated with the transfor-

mation from E^* to E_t [10, 11].

It may be worth reminding the reader that this procedure does not contradict binomial reducibility. To the contrary, it represents its natural limit for small values of p, and it expands its applicability by considering each Z value individually.

In going from binomial to Poisson distributions, the price one pays is the loss of the parameter m. While in many ways this is a convenient result, it actually implies a loss of scale. In the time sequential interpretation of multifragmentation [6] this implies a loss of information about the time window during which multifragmentation occurs in units of the natural channel period, or the unit time to which the elementary probability is referred. In the spacial interpretation, one loses information about the total mass of the source [6].

Poissonian reducibility and thermal scaling do not contradict recent observations regarding the role of reaction dynamics in the formation of the hot primary sources [13, 14, 15, 16, 17, 18]. In particular, the experimental scaling is not affected by the presence of multiple sources [6] and the analysis presented here is a powerful test to establish the degree of thermalization in the late stage of the reaction. Kinematic variables seem to retain spatial-temporal information about the reaction dynamics [14, 15, 16, 17, 18, 19] while the associated emission probabilities seem to demonstrate, as verified nearly a 1000 times in the present work, the role of phase space in describing the decay of the sources.

Returning to the Arrhenius plots for individual atomic numbers, it is straightforward to obtain the values of the slopes from Fig. 3 as a function of Z. The interpretation of these slopes as emission barriers is very tempting. If we had the correct excitation energy, rather than E_t , we could obtain the actual barriers as a function of Z. Unfortunately, we are limited to our running variable E_t , and to the assumption of its proportionality to E^* . However, the many linear Arrhenius plots shown here cannot be easily explained without invoking this proportionality. Still, a plot of the barriers as a function of Z is potentially rich in information. The extracted barriers are shown in Fig. 4 (bottom panel). The barriers appear to increase linearly with Z at low Z and tend to sag below linearity at higher Z values.

One could wonder about the role of surface energy on the origin of these barriers. Fragments might be thought as forming by coalescence into a relatively cold and dense nuclear drop out of a hot diluted source. The appear-

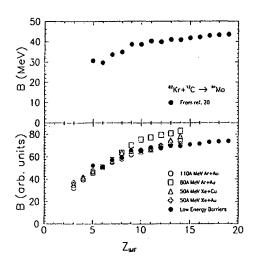


Figure 4: Top panel: Experimental emission barriers for 94 Mo from the 82 Kr+ 12 C reactions between 5.0 and 12.7 MeV/nucleon. of ref [20]. Bottom panel: The Z dependent "barriers" (the slopes of the Arrhenius plots in Fig. 3). The barriers have been scaled relative to Z=6 of the Xe+Au data. The low energy conditional barriers (black dots) have also been rescaled.

ance of a substantial surface energy for the fragment would suggest barriers proportional to $Z^{2/3}$ ($A^{2/3}$). If this were true, then one would expect the barrier for each Z to be nearly independent of the system studied. Unfortunately, since the relation between E_t and excitation energy is unknown, the absolute values of our barriers are also unknown. By normalizing all systems at Z=6 and using the Xe+Au at E/A=50 MeV as the reference, one observes barriers that are indeed fairly independent of the system.

Another possibility is to compare the dependence of the barriers on Z to that of the conditional barriers measured at low energy [20] (top panel). By normalizing the conditional barriers shown in the top panel at Z=6 in the bottom panel, their similarity with the multifragmentation barriers is dramatically illustrated. While the Coulomb-like Z dependence of these barriers is suggestive, we should remark that these are emission barriers rather than Coulomb barriers. Thus the dominance of the Coulomb term is by no means obvious.

In conclusion, Poissonian reducibility and thermal scaling of individual fragments of a given Z have been observed experimentally for several different systems at bombarding energies ranging from 50 to 110 MeV/nucleon. The high level of verification strongly supports the stochastic/statistical nature of fragment production and provides a clear signal for source(s) thermalization in the late stage of the reaction. "Emission" barriers were extracted from the Arrhenius plots. The rate of change of these barriers with Z compared to those measured at low energy, and the scaling for the different systems suggest a possible surface origin. If the physical significance of these Z dependent barriers must remain lamentably open, there is at least the hope that important physical information is contained therein. Data with isotopically resolved light charged particles and IMFs are needed to futher investigate these phenomena.

Acknowledgements

This work was supported by the Director, Office of Energy Research, Office of High Energy and Nuclear Physics, Nuclear Physics Division of the US Department of Energy, under contract DE-AC03-76SF00098. One of us (L.B) acknowledge a fellowship from the National Sciences and Engineering Research Council (NSERC), Canada.

References

- [1] B. Borderie, Ann, de Phys. 17, 349 (1992).
- [2] L.G. Moretto and G.J. Wozniak, Ann. Rev. Nucl. Part. Sci. 43, 379 (1993).
- [3] L.G. Moretto, Phys. Rev. 179, 1176 (1969).
- [4] L.G. Moretto et al., Phys. Rev. Lett. 74, 1530 (1995).
- [5] K. Tso et al., Phys. Lett. B 361, 25 (1995).
- [6] L.G. Moretto, et al., Phys. Rep. 287, 249 (1997).
- [7] L. Phair et al., Phys. Rev. Lett. 75, 213 (1995).
- [8] L.G. Moretto et al., Phys. Rev. Lett. 76, 372 (1996).

- [9] L. Phair et al., Phys. Rev. Lett 77, 822 (1996).
- [10] J. Toke et al., Phys. Rev. C 56, R1683 (1997).
- [11] L. Phair et al., to be published.
- [12] M.B. Tsang et al., Phys. Rev. Lett. 80, 1178 (1998)
- [13] C.P. Montoya et al., Phys. Rev. Lett 73, 3070 (1994).
- [14] J. Lukasik et al., Phys. Rev. C 55, 1906 (1997).
- [15] Y. Larochelle et al., Phys. Rev. C 55, 1869 (1997).
- [16] J. Toke et al., Phys. Rev. Lett. 75, 2920 (1995).
- [17] J.F. Lecolley et al., Phys. Lett. B 354, 202 (1995).
- [18] J.F. Dempsey et al., Phys. Rev. C 54, 1710 (1996).
- [19] D.R. Bowman et al., Phys. Rev. Lett 70, 3534 (1993).
- [20] K.X. Jing et al., LBNL-40779, submitted to Phys. Rev. C.

Ernest Orlando Lawrence Berkeley (National Laboratory One Gyolotron Road | Berkeley, Galifornia 947/20