# UC Santa Barbara

**UC Santa Barbara Previously Published Works** 

# Title

Quantum and Fisher information from the Husimi and related distributions

Permalink https://escholarship.org/uc/item/102203tz

**Journal** Journal of Mathematical Physics, 47(2)

**ISSN** 0022-2488

Author Slater, Paul B

Publication Date 2006-02-01

Peer reviewed

# Quantum and Fisher information from the Husimi and related distributions

# Paul B. Slater<sup>a)</sup>

ISBER, University of California, Santa Barbara, California 93106

(Received 9 November 2005; accepted 3 January 2006; published online 24 February 2006)

The two principal/immediate influences—which we seek to interrelate here—upon the undertaking of this study are papers of Życzkowski and Słomczyński [J. Phys. A 34, 6689 (2001)] and of Petz and Sudár [J. Math. Phys. 37, 2262 (1996)]. In the former work, a metric (the Monge one, specifically) over generalized Husimi distributions was employed to define a distance between two arbitrary density matrices. In the Petz-Sudár work (completing a program of Chentsov), the quantum analog of the (classically unique) Fisher information (monotone) metric of a probability simplex was extended to define an uncountable infinitude of Riemannian (also monotone) metrics on the set of positive definite density matrices. We pose here the questions of what is the specific/unique Fisher information metric for the (classically defined) Husimi distributions and how does it relate to the infinitude of (quantum) metrics over the density matrices of Petz and Sudár? We find a highly proximate (small relative entropy) relationship between the probability distribution (the quantum Jeffreys' prior) that yields quantum universal data compression, and that which (following Clarke and Barron) gives its classical counterpart. We also investigate the Fisher information metrics corresponding to the escort Husimi, positive-P and certain Gaussian probability distributions, as well as, in some sense, the discrete Wigner pseudoprobability. The comparative noninformativity of prior probability distributions—recently studied by Srednicki [Phys. Rev. A 71, 052107 (2005)]—formed by normalizing the volume elements of the various information metrics, is also discussed in our context. © 2006 American Institute of Physics. [DOI: 10.1063/1.2168125]

# **I. INTRODUCTION**

The two-level quantum systems (TLQS) are describable (nonclassically) in terms of  $2 \times 2$  density matrices ( $\rho$ )—Hermitian non-negative definite matrices of trace unity. These matrices can be parametrized by points in the unit ball [Bloch ball/sphere (Ref. 1, p. 10244)] in Euclidean 3-space. On the other hand, the TLQS can be described in a *classical* manner using a generalization of the Husimi distribution<sup>2</sup> (Ref. 3, Sec. 4.1) (cf. Refs. 4–9). "The Husimi function is a function on phase space, and takes only non-negative values while the Wigner function can be negative and is usually violently oscillating. Hence the Husimi function can be regarded as a probability distribution in phase space, and its order of delocalization can be a measure of chaoticity of quantum states."<sup>10</sup> (Note that the original Husimi distribution was defined only for density operators in *separable* Hilbert space—one which admits a countable orthonormal basis—while the distribution studied here is defined over a finite-dimensional Hilbert space.)

There is an (uncountable) *infinitude* (Ref. 11, Sec. 16.7) of (quantum monotone) Riemannian metrics that can be attached to the Bloch ball of TLQS. Contrastingly, in the classical context of the Husimi distribution, there is not an infinitude, but rather a *single* distinguished (up to a constant multiple) monotone Riemannian metric—the *Fisher information* metric.<sup>12–14</sup> ["In the

0022-2488/2006/47(2)/022104/17/\$23.00

**47**, 022104-1

© 2006 American Institute of Physics

<sup>&</sup>lt;sup>a)</sup>Electronic mail: slater@kitp.ucsb.edu

022104-2 Paul B. Slater

classical case, decision theory provides a unique monotone metric, namely, the Fisher information. In the quantum case, there are infinitely many monotone metrics on the state space" (Ref. 15, p. 2672).] So, it appears to be an question of obvious interest—which we seek to address here—of how one reconciles/deals with this phenomenon of classical uniqueness and quantum nonuniqueness, as applied to essentially the *same* objects (that is, the TLQS).

## **II. MONOTONE METRICS**

The monotone metrics are all *stochastically monotone*.<sup>15</sup> That is, geodesic distances (as well as relative entropies) between density matrices *decrease* under coarse-grainings [completely positive trace-preserving maps, satisfying the Schwarz inequality:  $T(a^*a) \ge T(a)^*T(a)$ ]. These metrics can be used for purposes of statistical distinguishability.<sup>15</sup> The monotone metrics for the TLQS have been found to be rotationally invariant over the Bloch ball, depending only on the radial coordinate *r*, that is the distance of the state in question from the origin (0,0,0)—corresponding to the fully mixed state. They are splittable into radial and tangential components of the form [Ref. 15, Eq. (3.17),

$$ds_{\text{monotone}}^{2} = \frac{1}{1 - r^{2}} dr^{2} + \left( (1 + r) f\left(\frac{1 - r}{1 + r}\right) \right)^{-1} dn^{2}.$$
 (1)

Here, using spherical coordinates  $(r, \theta_1, \theta_2)$ , one has  $dn^2 = r^2 d\theta_1^2 + r^2 \sin^2 \theta_1 d\theta_2^2$ . Further,  $f: \mathbb{R}^+ \to \mathbb{R}^+$  is an operator monotone function such that  $f(t) = tf(t^{-1})$  for every t > 0. [A function is operator monotone if the relation  $0 \le K \le H$ , meaning that H - K is nonnegative definite, implies  $0 \le f(K) \le f(H)$  for any such matrices *K* and *H* of any order.] The radial component is *independent* of the function *f*, and in the case of the Bures (minimal monotone) metric [corresponding to the particular choice  $f_{\text{Bures}}(t) = (1+t)/2$ ], the tangential component is independent of r.<sup>16</sup>

In the classical context of the Husimi distribution, there is not an infinitude, but rather a *single* distinguished (to a constant multiple) monotone metric—the *Fisher information* metric.<sup>12–14</sup> (The counterpart here to stochastic mappings—which are the appropriate morphisms in the category of quantum state spaces—are stochastic *matrices*.<sup>15</sup>) The *ij* entry of the Fisher information matrix (tensor) is the expected value with respect to the probability distribution in question of the product of the *first* derivative of the logarithm of the probability with respect to its *i*th parameter times the analogous first derivative with respect to its *j*th parameter. [Under certain regularity conditions, the Fisher information matrix is equal to the "second derivative matrix for the informational divergence (relative entropy)" (Ref. 17, pp. 455–456, Ref. 18, p. 43).] The volume element of the Fisher information metric can be considered—in the framework of Bayesian theory—as a prior distribution (Jeffreys' prior<sup>17,19,20</sup>) over, for our purposes here, the Bloch ball of TLQS.

*Fisher information metric for the Husimi distribution:* We have found (having to make use of numerical, as well as symbolic MATHEMATICA procedures in our quest) that for the Husimi distribution over the TLQS, the Fisher information metric takes the specific form [cf. (2)],

$$ds_{\text{Fisher}_{\text{Hus}}}^{2} = \frac{-2r - \ln\left(\frac{1-r}{1+r}\right)}{2r^{3}} dr^{2} + \left((1+r)f_{\text{Hus}}\left(\frac{1-r}{1+r}\right)\right)^{-1} dn^{2}.$$
 (2)

Here,

$$f_{\rm Hus}(t) = \frac{(t-1)^3}{t^2 - 2t\ln t - 1}.$$
(3)

Now, a plot (Fig. 1) shows  $f_{\text{Hus}}(t)$  to be, in fact, a *monotone* function.  $[f_{\text{Hus}}(t)$  is "almost" equal to  $(t-1)^3/(t^2-2t-1)=t-1$ .] It has a singularity at t=1, corresponding to the fully mixed state (r=0), where  $f_{\text{Hus}}(1+\Delta t) \approx 3+3\Delta t/2$ , though we have not attempted to confirm its *operator* monotonicity. Also,  $f_{\text{Hus}}(t)$  fulfills the self-adjointness condition  $f(t)=tf(t^{-1})$  of Petz and Sudár (Ref. 15, p. 2667), at least at  $t \neq 1$ . For the pure states, that is t=0, r=1, we have  $\lim_{t\to 0} f_{\text{Hus}}(t)=1$ .

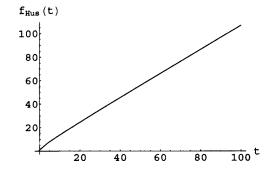


FIG. 1. The monotone function  $f_{Hus}(t)$  that yields the *tangential* component of the Fisher information metric over the trivariate Husimi probability distributions for the two-level quantum systems.

We further have the relation,

$$c_{\text{Hus}}(p,q) = \frac{1}{qf_{\text{Hus}}\left(\frac{p}{q}\right)} = \frac{q^2 - p^2 - 2pq \ln\frac{q}{p}}{(q-p)^3},$$
(4)

where  $c_{\text{Hus}}(p,q)$  is a specific "Morozova-Chentsov" function. There exist one-to-one correspondences between Morozova-Chentsov functions, monotone metrics and operator means (Ref. 21, Corollary 6). "Operator means are binary operations on positive operators which fulfill the main requirements of monotonicity and the transformer inequality."<sup>21</sup>

We can write (1) more explicitly as

$$ds_{\text{Fisher}_{\text{Hus}}}^{2} = \frac{-2r - \ln\left(\frac{1-r}{1+r}\right)}{2r^{3}}dr^{2} + \frac{2r + (1-r^{2})\ln\left(\frac{1-r}{1+r}\right)}{4r^{3}}dn^{2}.$$
 (5)

Certainly,  $ds_{\text{Fisher}_{\text{Hus}}}^2$  does not have—in terms of the radial component—the specific form (1) required of a monotone metric (cf. Ref. 22). In Fig. 2 we show both the *radial* components of (any)  $ds_{\text{monotone}}^2$  and of  $ds_{\text{Fisher}_{\text{Hus}}}^2$ . Petz (Ref. 23, p. 934) attributes the unvarying nature  $[1/(1 - r^2)]$  of the radial component of the (quantum) monotone metrics to the (classical) Chentsov uniqueness (of Fisher information) theorem.<sup>12,13</sup> "Loosely speaking, the unicity [sic] result in the [probability] simplex case survives along the diagonal and the off-diagonal provides new possibilities for the definition of a stochastically invariant metric" (Ref. 15, p. 2664).

If we (counterfactually) equate the volume element of  $ds_{\text{Fisher}_{\text{Hue}}}^2$  to that of a generic monotone

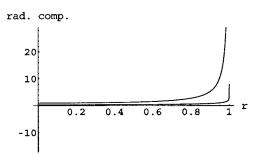


FIG. 2. The radial components of *any* monotone metric and that of the Fisher information metric derived from the family of trivariate Husimi distributions over the TLQS. The one for the (nondenumerably infinite) class  $ds^2_{monotone}$  dominates that for  $ds^2_{Fishera...}$ .

022104-4 Paul B. Slater

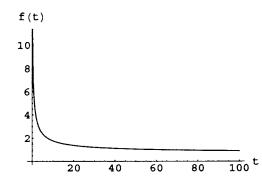


FIG. 3. Monotonically *decreasing* function  $f_{\text{counter factual}}$  obtained by equating the volume element of  $ds_{\text{Fisher}_{\text{Hus}}}^2$  to that of a generic monotone metric (1).

metric (1), and solve for f(t), we obtain a monotonically *decreasing* function (Fig. 3) (cf. Ref. 22),

$$f_{\text{counter factual}}(t) = \frac{\sqrt{2}(-1+t)^{9/2}}{t(1+t)\sqrt{(-1+t^2-2t\ln(t))^2(2-2t+(1+t)\ln(t))}}.$$
(6)

Converting to (Cartesian coordinates (x, y, z), the *trace* of  $ds_{\text{Fisher}_{\text{Hus}}}^2$  can be simply expressed as  $-\ln[(1-R)/(1+R)]/(2R)$ , where  $R = \sqrt{x^2 + y^2 + z^2}$  (cf. Refs. 14 and 24). Also, at the fully mixed state (x=y=z=0), the metric is simply *flat*, that is

$$ds_{\text{Fisher}_{\text{Hue}}}^2 = \frac{1}{3}(dx^2 + dy^2 + dz^2).$$
(7)

(The Riemann and Ricci tensors evaluated at the fully mixed state have no nonzero entries.)

Numerical evidence indicates that the Fisher information matrix for the Husimi distribution over the TLQS is bounded by the corresponding information matrices for the (quantum) monotone metrics, in the sense that the monotone metric tensors minus the Fisher-Husimi information tensor are positive definite.

We can normalize the volume element of  $ds_{\text{Fisher}_{\text{Hus}}}^2$  to a probability distribution  $p_{\text{Hus}}$  by dividing by the Fisher information metric volume  $\approx 1.39350989367660$ . If we generate a "hybridized-Husimi" (quantum<sup>15</sup>) monotone metric,  $ds_{\text{HYB}_{\text{Hus}}}^2$ , via the formula (1), using  $f_{\text{Hus}}(t)$ , then the volume of the Bloch ball of TLQS in terms of this newly generated monotone metric is  $\frac{1}{2}\pi^2(4-\pi)\approx 4.23607 > 1.39351$ . Using this as a normalization factor, we obtain a probability distribution ( $p_{\text{HYB}_{\text{Hus}}}$ ) of interest over the TLQS.

#### **III. COMPARATIVE NONINFORMATIVITIES**

Let us compare  $p_{\text{Hus}}$ —in the manner employed in Refs. 25 and 26 (cf. Refs. 27 and 28, Sec. VI)—with the prior probability distribution ( $p_{\text{Bures}}$ ). The latter is obtained by normalizing the volume element of the well-studied *minimal* monotone (Bures) metric [Ref. 29, Eq. (7)] [Ref. 30, Eq. (16)], that is,

$$p_{\rm Bures} = \frac{r^2 \sin \theta_1}{\pi^2 \sqrt{1 - r^2}},$$
(8)

generated from (1) using the operator monotone function  $f_{\text{Bures}}(t) = (1+t)/2$ . (We avoid the specific designations  $f_{\min}(t)$  and  $f_{\max}(t)$  because these are usually, confusingly, considered to generate the maximal and minimal monotone metrics, respectively [Ref. 15, Eq. (3.21)]. Our integrations of probability distributions are conducted over  $r \in [0, 1]$ ,  $\theta_1 \in [0, \pi]$  and  $\theta_2 \in [0, 2\pi]$ .)

The relative entropy (Kullback-Leibler distance) of  $p_{\text{Bures}}$  with respect to  $p_{\text{Hus}}$  [which we denote  $S_{\text{KL}}(p_{\text{Bures}}, p_{\text{Hus}})$ ]—that is, the expected value with respect to  $p_{\text{Bures}}$  of  $\ln p_{\text{Bures}}/p_{\text{Hus}}$ —is 0.130 845 "nats" of information. (We use the *natural* logarithm, and not 2 as a base, with one nat

equalling 0.531 bits.) Let us note that the Shannon entropy ( $S_{\text{Shannon}}$ ) of the Husimi distribution is the Wehrl entropy ( $S_{\text{Wehrl}}$ ) of the corresponding quantum state. Explicitly implementing [Ref. 31, Eq. (6)], we have for the TLQS,

$$S_{\text{Wehrl}} = \frac{1}{4r} \left( 2r + 4r \ln 2 + (1+r^2) \ln \left( \frac{1-r}{1+r} \right) - 2r \ln(1-r^2) \right).$$
(9)

 $S_{\text{Wehrl}}$  is always greater than the von Neumann entropy,  $S_{\text{vN}} = -\text{Tr} \rho \ln \rho$ , which for the TLQS is expressible as

$$S_{\rm vN} = \frac{1}{2} \left( 2 \ln 2 + r \ln \left( \frac{1-r}{1+r} \right) - \ln(1-r^2) \right). \tag{10}$$

[We, of course, notice the omnipresence in these last two formulas, as well as in (5) and further formulas below of the term  $W \equiv \ln[(1-r)/(1+r)]$ . The two eigenvalues  $(\lambda_1, \lambda_2=1-\lambda_1)$  of  $\rho$  are  $(1\pm r)/2$ , so W is expressible as  $\ln(\lambda_1/\lambda_2)$ .] Each monotone metric can be obtained in the form of a "contrast functional" for a certain convex subset of relative entropies.<sup>32,33</sup>

#### A. Bures prior

Now, let us convert  $p_{\text{Bures}}$  to a *posterior* probability distribution (post<sub>Bures</sub>) by assuming the performance of *six* measurements, *two* (with one outcome "up" and the other "down") in each of the *x*, *y*, and *z* directions. Normalizing the product of the prior  $p_{\text{Bures}}$  and the *likelihood* function corresponding to the six measurement outcomes (Ref. 25, p. 3),

$$\text{post}_{\text{Bures}} = \frac{192p_{\text{Bures}}(1-x^2)(1-y^2)(1-z^2)}{71},$$
(11)

we find  $S_{\text{KL}}(\text{post}_{\text{Bures}}, p_{\text{Hus}})=0.091\ 2313 < 0.130\ 845$ . [The Cartesian coordinates in (11) are transformed to the spherical ones employed in our analysis.] So, in this sense  $p_{\text{Bures}}$  is *more* noninformative than  $p_{\text{Hus}}$ , the relative entropy being *reduced* by *adding* information to  $p_{\text{Bures}}$ . On the other hand,  $p_{\text{Bures}}$ —corresponding to the *minimal* monotone metric—is itself the *least* noninformative of the monotone-metric priors ( $p_{\text{monotone}}$ ).<sup>25</sup> (Luo has established an inequality between the [monotone metric] Wigner-Yanase *skew information* and its minimal monotone counterpart.<sup>34</sup>)

Reversing the arguments of the relative entropy functional, we obtain  $S_{\text{KL}}(p_{\text{Hus}}, p_{\text{Bures}})$ =0.081 8197. But now, following the same form of posterior construction, we find  $S_{\text{KL}}(\text{post}_{\text{Hus}}, p_{\text{Bures}})$ =0.290 405>0.081 8197, further supportive of the conclusion that  $p_{\text{Bures}}$  is *more* noninformative than  $p_{\text{Hus}}$ . In some sense, then,  $p_{\text{Bures}}$  assumes *less* about the data than  $p_{\text{Hus}}$ . But this diminishability of the relative entropy is limited. If we convert  $p_{\text{Bures}}$  to a new posterior Post<sub>Bures</sub> using the *square* of the likelihood function above—that is, assuming 12 measurements, *four* (with two outcomes "up" and the other two "down") in each of the *x*, *y*, and *z* directions, giving

$$\text{Post}_{\text{Bures}} = \frac{21\ 504p_{\text{Bures}}[(1-x^2)(1-y^2)(1-z^2)]^m}{3793}, \quad m = 2, \tag{12}$$

then  $S_{\text{KL}}(\text{Post}_{\text{Bures}}, p_{\text{Hus}})=0.292\,596>0.130\,845$ . To much the same effect, if we use a likelihood based on the *optimal/nonseparable* set of measurements for *two* qubits, consisting of five possible measurement outcomes, given in Ref. 35, Eq. (8), to convert  $p_{\text{Bures}}$  to a new posterior, then the relative entropy reaches higher still, that is from 0.130 845 to 0.623 855. (Employing a likelihood based on the optimal/nonseparable set of measurements for *three* qubits, consisting of eight possible measurement outcomes [Ref. 35, Eq. (9)], the relative entropy with respect to  $p_{\text{Hus}}$  increases further to 1.513 65.) Actually, if we *formally* take  $m=\frac{1}{2}$  in Eq. (12), and renormalize to a new posterior, we obtain a superior reduction, that is, to 0.071 67 < 0.091 2313. (Further, with  $m=\frac{5}{8}$ , we get 0.070 2389 and 0.073 2039, with  $m=\frac{3}{4}$ .)

022104-6 Paul B. Slater

#### B. Morozova-Chentsov prior

In Ref. 25, it was found that the ("Morozova-Chentsov") prior distribution,

$$p_{\rm MC} = \frac{0.005\ 132\ 99 \left[\ln\left(\frac{1-r}{1+r}\right)\right]^2 \sin \theta_1}{\sqrt{1-r^2}},\tag{13}$$

that is, the normalized volume element of the monotone metric (1) based on the operator monotone function,

$$f_{\rm MC}(t) = \frac{2(t-1)^2}{(1+t)(\ln t)^2},\tag{14}$$

was apparently the *most* noninformative of those (normalizable) priors based on the operator monotone functions that had been explicitly discussed in the literature. Now,  $S_{\text{KL}}(p_{\text{MC}}, p_{\text{Hus}}) = 1.379$  91, that is, quite large. This can be reduced to 0.893 996 if, into  $p_{\text{MC}}$ , one incorporates m=6 measurements of the type described above; diminished further to 0.561 901 with m=12; and further still to 0.471 852—the greatest reduction of this type—with m=18. (For m=24, it starts to rise to 0.652 441.)

But, if we again use the likelihood based on the optimal nonseparable measurement of two qubits [Ref. 25, Eq. (8)], with just five measurements, the relative entropy of the corresponding posterior form of  $p_{MC}$  with respect to  $p_{Hus}$  is reduced to 0.342 124, which is the *smallest* we have achieved so far along these lines. (For the mentioned optimal nonseparable measurement scheme for *three* qubits, the reduction is quite minor, only to 1.334 92 nats.) We obtained intermediate-sized reductions to 0.455 24 and 0.492 979, respectively, by using for our measurements, 20 projectors oriented to the vertices (Ref. 36, Secs. 9 and 10) of a dodecahedron and of an icosahedron. (The primary measurement scheme used above, and in Ref. 25, with six measurements oriented along three orthogonal directions, is tantamount to the use of an *octahedron*.)

#### C. Hilbert-Schmidt prior

The prior distribution generated by normalizing the volume element of the Hilbert-Schmidt metric over the Bloch sphere is [Ref. 25, Eq. (10)] [Ref. 16, Eq. (31)]

$$p_{\rm HS} = 3 \frac{r^2 \sin \theta_1}{4\pi},\tag{15}$$

which is simply the uniform distribution over the unit ball. The Hilbert-Schmidt volume element can be reproduced using the formula (1) for a quantum monotone metric, making use of  $f_{\text{HS}} = (1+t)^2/\sqrt{t}$ , but this function is neither monotone increasing nor decreasing over  $t \in [0,1]$  (cf. Ref. 37).

We have that  $S_{\text{KL}}(p_{\text{Hus}}, p_{\text{HS}}) = 0.057\ 9239$  and  $S_{\text{KL}}(p_{\text{HS}}, p_{\text{Hus}}) = 0.054\ 43$ . Now, in terms of our usual posterior distributions based on six measurements,  $S_{\text{KL}}(\text{post}_{\text{Hus}}, p_{\text{HS}}) = 0.023\ 6596$  and  $S_{\text{KL}}(\text{post}_{\text{HS}}, p_{\text{Hus}}) = 0.278\ 953$ , so we can conclude that the Husimi prior  $p_{\text{Hus}}$  is more noninformative than the Hilbert-Schmidt prior  $p_{\text{HS}}$ .

## **IV. UNIVERSAL DATA COMPRESSION**

Employing  $p_{\text{Hus}}$  as a prior distribution (Jeffreys' prior) over the family (Riemannian manifold) of Husimi qubit probability distributions, the (classical) *asymptotic minimax/maximin redundancy* of universal data compression is equal to [Ref. 18, Eq. (2.4)],<sup>17</sup>

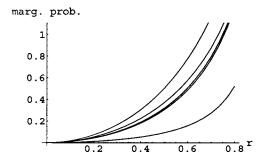


FIG. 4. Plots of one-dimensional marginal probability distributions over the radial coordinate r of  $p_{\text{Bures}}$ ,  $p_{\text{HYB}_{\text{Hus}}}$ ,  $p_{\text{GKS}}$ ,  $p_{\text{Hus}}$ , and  $p_{\text{MC}}$ . The order of dominance of the curves is  $p_{\text{Hus}} > p_{\text{Bures}} > p_{\text{GKS}} > p_{\text{HYB}_{\text{Hus}}} > p_{\text{MC}}$ . The marginal distributions of  $p_{\text{HYB}_{\text{Hus}}}$  and  $p_{\text{GKS}}$  are quite close, as reflected in their small relative entropy ( $\approx 0.0004$ ).

$$\frac{3}{2}\ln\frac{n}{2\pi e} + \ln 1.393\,509\,893\,676\,60 = \frac{3}{2}\ln\frac{n}{2\pi e} + 0.331\,826 = \frac{3}{2}\ln n - 3.924\,99,\qquad(16)$$

where *n* is the sample size (the number of qubits [TLQS]) and we used the before-mentioned volume of  $ds_{\text{Fisher}_{\text{Hus}}}^2$ . ["Suppose that *X* is a discrete random variable whose distribution is in the parametric family { $P_{\theta}$ :  $\theta \in \Theta$ } and we want to encode a block of data for transmission. It is known that a lower bound on the expected codeword length is the entropy of the distribution. Moreover, this entropy bound can be achieved, within one bit, when the distribution is known. Universal codes have expected length near the entropy no matter which member of the parametric family is true. The redundancy of a code is defined to be the difference between its expected length and its entropy" (Ref. 17, p. 459).]

For the *quantum*/nonclassical counterpart<sup>38</sup> (cf. Refs. 39–41), let us consider the use of the "Grosse-Krattenthaler-Slater" ("quasi-Bures") probability distribution [Ref. 35, Eq. (33)],

$$p_{\rm GKS} = \frac{0.083\ 2258e}{1-r^2} \left(\frac{1-r}{1+r}\right)^{1/2r} r^2 \sin \theta_1. \tag{17}$$

This is the normalized form of the monotone metric (1) associated with the (presumably operator) monotone function,

$$f_{\rm GKS}(t) = \frac{t^{t/(t-1)}}{e}.$$
 (18)

[Taking limits, we have for the fully mixed state,  $f_{GKS}(1)=1$  and for the pure states,  $f_{GKS}(0) = e^{-1}$ .] It appears<sup>42</sup> (though not yet fully rigorously established) that the (quantum) asymptotic minimax/maximin redundancy, employing  $p_{GKS}$  as a prior probability distribution over the 2×2 density matrices [and their n-fold tensor products (cf. Ref. 43)], is  $\frac{3}{2} \ln n - 1.770$  62. This is greater than the classical (Husimi-Fisher-information-based) analog (16) by 2.200 95 nats of information. It would seem that this difference is attributable to the greater dimensionality (2<sup>n</sup>) of an n-qubit Hilbert space, as opposed to a dimensionality of 3n for n trivariate Husimi probability distributions over the TLQS.

We further note that  $S_{\rm KL}(p_{\rm Bures}, p_{\rm HYB}_{\rm Hus}) = 0.006\ 360\ 46$  and  $S_{\rm KL}(p_{\rm HYB}_{\rm Hus}, p_{\rm Bures}) = 0.006\ 2714$ , both being very small. Smaller still,  $S_{\rm KL}(p_{\rm Bures}, p_{\rm GKS}) = 0.003\ 590\ 93$  and  $S_{\rm KL}(p_{\rm GKS}, p_{\rm Bures}) = 0.003\ 545\ 79$ —whence the designation  $p_{\rm quasi-Bures} \equiv p_{\rm GKS}$ . But then, even more strikingly, we computed that  $S_{\rm KL}(p_{\rm GKS}, p_{\rm HYB}_{\rm Hus}) = 0.000\ 397\ 852$  and  $S_{\rm KL}(p_{\rm HYB}_{\rm Hus}, p_{\rm GKS}) = 0.000\ 396\ 915$ . In Fig. 4 we show the *one*-dimensional marginal probability distributions over the radial coordinate *r* of the five distributions  $p_{\rm Bures}$ ,  $p_{\rm HYB}_{\rm Hus}$ ,  $p_{\rm GKS}$ , and  $p_{\rm MC}$ , with those for  $p_{\rm HYB}_{\rm Hus}$  and  $p_{\rm GKS}$ being—as indicated—particularly proximate.

Substitution of  $p_{\text{HYB}_{\text{Hus}}}$  for  $p_{\text{GKS}}$  into the quantum asymptotic (maximin) redundancy formula that has to be *maximized* over all possible prior probability distributions [Ref. 42, Eq. (4.3)],

022104-8 Paul B. Slater

$$\frac{3}{2}\ln n - \frac{1}{2} - \frac{3}{2}\ln 2 - \frac{3}{2}\ln \pi + 4\pi \int_0^1 \left( -\ln(1-r^2) + \frac{1}{2r}\ln\left(\frac{1-r}{1+r}\right) - \ln w(r)\right) r^2 w(r) dr,$$
(19)

leads to a very slightly decreased (and hence suboptimal) redundancy,  $\frac{3}{2} \ln n - 1.771 \, 01$  vs  $\frac{3}{2} \ln n$ -1.770 62. (Use of  $p_{\text{Bures}}$  as a quantum prior over the 2×2 density matrices gives us a constant term of -1.77421, use of  $p_{\text{Hus}}$ , -1.88279 and use of  $p_{\text{MC}}$ , -2.15667.) To obtain the appropriate form of w(r) to use in (19), we take our probability distributions [such as (8) and (13)], divide them by  $4\pi r^2$  and integrate the results over  $\theta_1 \in [0, \pi]$  and  $\theta_2 \in [0, 2\pi]$ . [Thus, we must have  $4\pi \int_0^1 w(r)r^2 dr = 1$ .] The minimax objective function is

$$\min_{w} \max_{0 \le r \le 1} \left( \frac{3}{2} \ln n - \frac{1}{2} - \frac{3}{2} \ln 2 - \frac{3}{2} \ln \pi - \ln(1 - r^2) + \frac{1}{2r} \ln\left(\frac{1 - r}{1 + r}\right) - \ln w(r) \right).$$
(20)

The minimax is also achieved using the w(r) formed from  $p_{GKS}$ .

We can, additionally, achieve an extremely good fit to  $p_{Hus}$  by proceeding in somewhat an opposite fashion to that above—reversing our hybridization procedure. Employing  $f_{\text{GKS}}(t)$ , rather than  $f_{\text{Hus}}(t)$  in the expression (2) for  $ds_{\text{Fisher}_{\text{Hus}}}^2$  and obtaining the corresponding normalized (dividing by 4.002 77) volume element  $(p_{\text{H}\tilde{\text{YB}}_{\text{GKS}}})$ , we find  $S_{\text{KL}}(p_{\text{H}\tilde{\text{YB}}_{\text{GKS}}}, p_{\text{Hus}}) = 0.000316927$ . (Interchanging the arguments of the relative entropy functional, we get 0.000 317 754.) It is quite surprising, then, that a joint plot of  $f_{GKS}(t)$  and  $f_{Hus}(t)$  readily shows them to be substantially different in character [for example,  $f_{\text{Hus}}(50) = 55.8161$  and  $f_{\text{GKS}}(50) = 19.9227$ ], since they have been shown here to generate two pairs of such highly similar probability distributions, one pair composed of (quantum) monotone ( $p_{\text{GKS}}$  and  $p_{\text{HYB}_{\text{Hus}}}$ ), and the other pair of (quantum) nonmonotone metrics  $(p_{p_{\text{HYB}_{GKS}}} \text{ and } p_{\text{Hus}})$ .

#### V. ESCORT-HUSIMI DISTRIBUTIONS

For the escort-Husimi distributions,<sup>44</sup> we raise the probability element of the Husimi distribution to the qth power, and renormalize to a new probability distribution. (Of course, the Husimi distribution itself corresponds to q=1. If we set  $\alpha=2q-1$ , we recover the  $\alpha$ -family of Amari.<sup>33,45,46</sup>) To normalize the qth power of the Husimi distribution, one must divide by

$$\frac{2^{-q}(-(1-r)^{1+q}+(1+r)^{1+q})}{r+qr}.$$
(21)

#### A. The case q=2

For (entropic index) q=2, the Fisher information metric takes the form

$$ds_{\text{Fisher}_{q=2}}^2 = \frac{2}{(3+r^2)^2} dr^2 + \left((1+r)f_{q=2}\left(\frac{1-r}{1+r}\right)\right) dn^2,$$
(22)

where

$$f_{q=2}(t) = \frac{t^2 + t + 1}{2(t+1)}.$$
(23)

We have  $f_{q=2}(1) = \frac{3}{4}$  and  $f_{q=2}(0) = \frac{1}{2}$ . *Relative entropies:* Further, the relative entropies  $S_{\text{KL}}(p_{\text{Hus}}, p_{\text{Esc}_{q=2}}) = 0.0114308$  and  $S_{\text{KL}}(p_{\text{Bures}}, p_{\text{Esc}_{q=2}})=0.429$  64, So, it appears that  $p_{\text{Esc}_{q=2}}$  is even less noninformative than  $p_{\text{Hus}}$  [recalling that  $S_{\text{KL}}(p_{\text{Bures}}, p_{\text{Hus}})=0.130$  845 < 0.429 64], which in turn we found above was less noninformative than the prior probabilities formed from any of the (quantum) monotone metrics. We also note that  $S_{\text{KL}}(\text{post}_{\text{Bures}}, p_{\text{Esc}_{q=2}}) = 0.125 \ 159 < 0.429 \ 64$ . If we "hybridize"  $ds_{\text{Fisher}_{q=2}}^2$  by

modifying its radial component into that required of a (quantum) monotone metric, then we find that  $S_{\text{KL}}(p_{\text{Bures}}, p_{\text{HYB}_{q=2}}) = 0.002\ 460\ 31(<(S_{\text{KL}}(p_{\text{Bures}}, p_{\text{HYB}_{\text{Hus}}}) = 0.006\ 360\ 46)$  is quite small.

#### B. The cases q>2

For the escort-Husimi probability distribution with q=3, the Fisher information metric takes the form

$$ds_{\text{Fisher}_{q=3}}^2 = \frac{3 - r^2}{(1 + r^2)^2} dr^2 + \left( (1 + r) f_{q=3} \left( \frac{1 - r}{1 + r} \right) \right) dn^2,$$
(24)

where

$$f_{q=3}(t) = \frac{t^2 + 1}{3(t+1)}.$$
(25)

Now,  $f_{q=3}(1)=f_{q=3}(0)=\frac{1}{3}$  and a plot of  $f_{q=3}(t)$  clearly manifests monotonic behavior also. (The monotonically decreasing scalar curvature of  $ds_{\text{Fisher}_{q=3}}^2$  equals  $\frac{4}{3}$  at r=0.) We have that  $S_{\text{KL}}(p_{\text{Bures}}, p_{\text{Esc}_{q=3}})=0.637\ 05>S_{\text{KL}}(p_{\text{Bures}}, p_{\text{Esc}_{q=2}})=0.429\ 64$ , so the informativity (noninformativity) of the escort-Husimi prior probabilities *appears* to increase (decrease) with q.

For q=4,

$$ds_{\text{Fisher}_{q=4}}^{2} = \frac{80(5-2r^{2}+r^{4})}{3(5+10r^{2}+r^{4})^{2}}dr^{2} + \left((1+r)f_{q=4}\left(\frac{1-r}{1+r}\right)\right)^{-1}dr^{2},$$
(26)

where

$$f_{q=4}(t) = \frac{3(t^4 + t^3 + t^2 + t + 1)}{4(t+1)(3t^2 + 4t + 3)}.$$
(27)

For q=5,

$$ds_{\text{Fisher}_{q=5}}^2 = \frac{3(5-r^2)(5+3r^4)}{(3+10r^2+3r^4)^2} dr^2 + \left((1+r)f_{q=5}\left(\frac{1-r}{1+r}\right)\right)^{-1} dn^2,$$
(28)

where

$$f_{q=5}(t) = \frac{2(t^4 + t^2 + 1)}{5(t+1)(2t^2 + t + 2)}.$$
(29)

We have (as found by Krattenthaler, making use of explicit MATHEMATICA computations of ours for  $q=2,3,\ldots,40$ ) (cf. Ref. 47, Sec. 3.2, Ref. 48),

$$f_q(t) = \frac{(q-1)\sum_{i=0}^{q} t^i}{q(t+1)\sum_{i=0}^{q-1} i(q-i)t^{i-1}}.$$
(30)

[For *odd* q some simplification in the resulting expression occurs due to cancellation by a factor of (t+1).]

In Fig. 5 we plot  $f_{q=i}(t)$ , i=1,...,30, revealing their common monotonically increasing behavior. [Of course, we have  $f_{q=1}(t) \equiv f_{\text{Hus}}(t)$ , shown already in Fig. 1. The steepness of the curves *decreases* with increasing q.]

Let us further note that in addition to  $S_{\text{KL}}(p_{\text{Bures}}, p_{\text{HYB}_{\text{Hus}}}) = 0.006\,360\,46$  and  $S_{\text{KL}}(p_{\text{Bures}}, p_{\text{HYB}_{q=2}}) = 0.002\,460\,43$ , we have  $S_{\text{KL}}(p_{\text{Bures}}, p_{\text{HYB}_{q=3}}) = 0.013\,2258$ ,  $S_{\text{KL}}(p_{\text{Bures}}, p_{\text{HYB}_{q=4}}) = 0.023\,8858$  and  $S_{\text{KL}}(p_{\text{Bures}}, p_{\text{HYB}_{q=5}}) = 0.032\,7578$ . [We have also been able to compute that

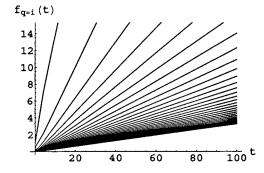


FIG. 5. The monotone functions  $f_{q=i}(t)$ , i=1, ..., 30 that yield the *tangential* components of the Fisher information metric over the escort-Husimi (q=i) probability distributions. The steepness of the graphs decreases as q increases.

 $S_{\text{KL}}(p_{\text{Bures}}, p_{\text{HYB}_{q=1000}}) = 0.096\ 9315$  and  $S_{\text{KL}}(p_{\text{GKS}}, p_{\text{HYB}_{q=1000}}) = 0.127\ 027.$ ] So, the best of these fits of  $p_{\text{Bures}}$  to the prior probabilities for the hybridized-escort-Husimi probability distributions is for q=2.

# C. Tangential components

Now, we can reexpress the formula (30) *without* summations, making use of the binomial theorem, as

$$f_q(t) = \frac{(-1+q)(-1+t)^2(-1+t^{1+q})}{q(1+t)(1-q+t+qt-t^q-qt^q-t^{1+q}+qt^{1+q})}.$$
(31)

So, we could study hybridized escort-Husimi metrics based on *non*integral q using this formula. [We note that (31), in fact, yields  $\lim_{q\to 1} f_q(t) \equiv f_{Hus}(t)$ .] For example,

$$f_{q=1/2}(t) = 6 + 6\sqrt{t} + 2t - \frac{4}{1+t}.$$
(32)

Thus, (31) gives us [following the formulation (1)] the tangential components of the escort-Husimi Fisher information metrics for arbitrary q. (Pennini and Plastino<sup>44</sup> have argued, though, that in a *quantal* regime, q can be no less than 1. Tsallis statistics with an entropic index of  $q = \frac{3}{2}$ , Beck has contended, correctly describes the small-scale statistics of Lagrangian turbulence.<sup>49</sup>)

#### **D. Radial components**

We do not have, at this point, a comparable complete formula for the *radial* components. However, Krattenthaler has shown—making use of explicit computations of ours for the cases  $q=2,3,\ldots,18$ —that the *denominators* of the functions giving the radial components are simply proportional to

$$u(q) = \left(\sum_{i=0}^{q} \frac{\text{Pochhammer}[q-2i+1,2i+1]r^{2i}}{2(2i+1)!}\right)^{2}.$$
(33)

(The Pochhammer symbol is synonymous with the rising or ascending factorial. The obtaining of comparable formulas for the *numerators* of the radial components might be possible using the "Rate.m" program available from the website of Krattenthaler [http://www.mat.univie.ac.at/kratt/], if we had available additional explicit computations beyond the q=18.) As way of illustration, the radial component of  $ds_{Fisher_{r=8}}^2$  is expressible as

$$\frac{144(21+42r^2+135r^4+28r^6+35r^8-6r^{10}+r^{12})}{7u(8)}.$$
(34)

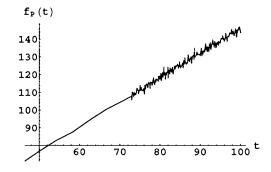


FIG. 6. Approximation to the presumed operator monotone function  $f_P(t)$  yielding the *tangential* component of  $ds_{\text{Fisher}_P}^2$  for the positive P representation over the two-level quantum systems.

#### VI. POSITIVE P-REPRESENTATION FOR TLQS

Braunstein, Caves, and Milburn focused on a specific choice of *positive P*-representation which they called the canonical form and which is always well defined [Ref. 50, Eq. (3.3)] (cf. Ref. 51, Sec. 6.4):

$$P_{\rm can}(\alpha,\beta^*) \equiv \frac{1}{4\pi^2} \exp\left(-\frac{1}{4}|\alpha+\beta|^2\right) \left\langle \frac{1}{2}(\alpha+\beta) \left| \hat{\rho} \right| \frac{1}{2}(\alpha+\beta) \right\rangle$$
$$= \frac{1}{4\pi^2} \exp\left(-\frac{1}{4}|\alpha-\beta|^2\right) Q\left(\frac{1}{2}(\alpha+\beta)\right). \tag{35}$$

"The canonical form is clearly positive, and...it is essentially the Q-function [Husimi distribution]."<sup>50</sup>

We sought to implement this model, choosing for  $\alpha$  and  $\beta$  independent two-dimensional representations of the spin- $\frac{1}{2}$  coherent states (while for the Husimi distribution or Q-function, only, say  $\alpha$ , need be employed). [The "positive *P* representation achieves [its] considerable success by doubling the number of degrees of freedom of the system, i.e., doubling the number of dimensions of the phase space" (Ref. 50, p. 1153). More typically, in the positive *P* representation,  $\alpha$  and  $\beta$  are allowed to vary independently over the *entire* complex plane.] However, then our result—using this choice of  $\alpha$  and  $\beta$ —was *not* normalized to a probability distribution in the manner indicated in (35).

We noted that Braunstein, Caves, and Milburn had commented that a "positive P representation can be defined for a large class of operators. We restrict ourselves here to those that are built up from the standard annihilation and creation operators of a harmonic oscillator. In particular, our work does not apply to generalizations of the positive P representation that include spin or pseudospin operators often used to describe a two-level atom" (Ref. 50, p. 1155). [We are not aware, however, of any specific applications reported in the literature of the positive P representation to *n*-level (finite-dimensional) quantum systems.]

We did not perceive how to exactly (re)normalize the distribution (35) for our particular choices of  $\alpha$  and  $\beta$ . So, we expanded just the exponential term of (35) into a power series in third order in the four *phase* variables and exactly normalized the product of this series with the remaining unmodified factor (the Q-function or Husimi distribution) to obtain a new (presumed) probability distribution. We then fit (numerically) the resultant tangential component of the associated Fisher information metric to the form (1) required of a monotone metric. In Fig. 6 we show what we (gratifyingly) obtained in this manner for  $f_P(t)$ . In Fig. 7 we show an approximation to the radial component of  $ds^2_{Fisher_P}$ , similarly obtained. [The positive *P* function "seems to possess some interesting properties and may deserve close inspection" (Ref. 52, p. 175).] It would be of interest to see how near the associated probability distributions ( $p_P$  and  $p_{HYB_P}$ ) would be to the probability distributions (already discussed above)  $p_{GKS}$ ,  $p_{Hus}$ ,  $p_{HYB}_{Hus}$ , and  $p_{HYB_GKS}$ . Most press-

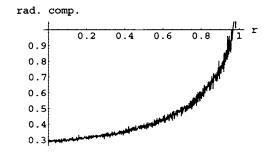


FIG. 7. Approximation to the radial component of  $ds_{\text{Fisher}_p}^2$  for the positive *P*-representation over the two-level quantum systems.

ing, though, is the question of whether or not the concept of a positive P representation does, in fact, have a meaningful and natural theoretical application to the n-level quantum systems.

#### **VII. GAUSSIAN DISTRIBUTION**

An approach quite distinct from that of the Husimi probability distributions, but still *classical* in nature, to modeling quantum systems has been presented in Refs. 4–8 (cf. Ref. 9). Here the family of probability distributions is taken as that of the Gaussian (complex multivariate normal distributions) having covariance matrix equal to the density matrix. For the TLQS, Slater [Ref. 53, Eq. (13)] [Ref. 54, Eq. (16)] derived the corresponding Fisher information metric. This is representable as

$$ds_{\text{Fisher}_{\text{Gauss}}}^2 = \frac{2(1+r^2)}{(1-r^2)^2} dr^2 + \frac{2}{1-r^2} dn^2.$$
 (36)

The tangential component can be reproduced, following the basic formula (1), by choosing  $f_{\text{Gauss}}(t) = t/(1+t)$ . This is simply *one-half* of that— $f_{\text{YL}}(t) = 2f_{\text{Gauss}}(t) = 2t/(1+t)$ —associated with the *maximal* monotone (Yuen-Lax) metric.<sup>55</sup> Like that metric, the metric (36) yields a *non*-normalizable volume element (so one cannot immediately apply—without some preliminary truncation—the comparative noninformativity/relative entropy test we have used above<sup>25,26</sup>). Of course, the radial component of (36) is also not consistent with the requirement for a monotone metric. In fact, it rises much *more* steeply than  $1/(1-r^2)$ , in opposite behavior to that for  $ds_{\text{Fisher}_{\text{Hus}}}^2$ . In Fig. 8 we show this phenomenon.

### **VIII. DISCRETE WIGNER FUNCTION FOR A QUBIT**

The discrete Wigner function (pseudoprobability) W, in the simplest case of a qubit, is defined on a 2×2 array, with four components  $W_{i,j}$ , i, j=1,2 [Ref. 56, Eqs. (14)–(17)]. The sum of  $W_{ij}$  in each "line"  $\lambda$  is the probability  $p_{ij}$  of projecting the state onto the basis vector  $|\alpha_{ij}\rangle$ , where i

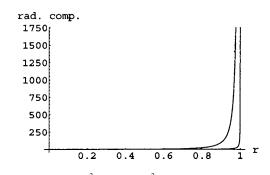


FIG. 8. Radial components of  $ds^2_{\text{monotone}}$  and  $ds^2_{\text{Fisher}_{\text{Gauss}}}$ . The latter dominates the former.




FIG. 9. Scalar curvature of the Fisher information metric for the family of Husimi distributions.

 $\in \{1,2,3\}$  indexes a set of three mutually unbiased bases (MUB) for a qubit and  $j \in \{1,2\}$  indexes the basis vector in each MUB. Choosing the MUB to be the eigenstates of the three Pauli operators, and using our cartesian coordinates, one can obtain three one-dimensional *marginal* (binomial) probability distributions over the x, y, and z axes, of the form ((1+x)/2, (1-x)/2),... (cf. Refs. 57 and 58). Now, the corresponding Jeffreys' prior for the onedimensional family of such binomial distribution is simply the *beta* distribution  $p_{\beta}(x) = 1/\pi\sqrt{1-x^2}$ . (Let us note that the one-dimensional marginal distributions obtained for  $p_{\text{Bures}}$  are of another form, that is,  $2\sqrt{1-x^2}/\pi$ .)

Let us take the product of  $p_{\beta}(x)$ ,  $p_{\beta}(y)$ , and  $p_{\beta}(z)$ , which naturally forms a (prior) probability distribution,

$$p_{\text{product}} = \frac{1}{\pi^3 \sqrt{(1 - x^2)(1 - y^2)(1 - z^2)}},$$
(37)

over the hypercube with vertices  $(\pm 1, \pm 1, \pm 1)$  and renormalize/truncate it to a probability distribution over the Bloch sphere,

$$p_{\text{Wigner}} = \frac{1}{6.61455516101\sqrt{(1-x^2)(1-y^2)(1-z^2)}}.$$
(38)

(Thus, the quantum-mechanically *inaccessible* region lying outside the Bloch ball, but within the hypercube is disregarded—assigned null measure—in the new normalization.)

Now, we found—strictly following the notation, formulas and line of argument above in Sec. III—that  $S_{\text{KL}}(p_{\text{Wigner}}, p_{\text{Hus}}) = 0.014\,9831$  and  $S_{\text{KL}}(p_{\text{Hus}}, p_{\text{Wigner}}) = 0.015\,6225$ , so these two distributions are rather close in nature. Of course,  $p_{\text{Hus}}$  is rotationally symmetric over the Bloch sphere, while  $p_{\text{Wigner}}$  is not, so it seems to make little sense to try to compute some function  $f_{\text{Wigner}}(t)$  to generate the tangential component. We found it problematical, using our usual (relative entropy) approach, to designate either  $p_{\text{Hus}}$  or  $p_{\text{Wigner}}$  as more or less noninformative. [The "Husimi function is a kind of...coarse-grained Wigner function" (Ref. 48, p. 3).]

#### **IX. SCALAR CURVATURE**

In Fig. 9, we plot the *scalar curvature* of  $ds_{Fisher_{Hue}}^2$ . The formula for this scalar curvature is

$$K_{\text{Hus}}^{n=2} = \frac{r(-6r + W(-3 + r^2))(-4r^2(-3 + r^2) + 6Wr(2 - 3r^2 + r^4) + W^2(3 - 8r^2 + 5r^4))}{(W + 2r)^2(-1 + r^2)(-2r + W(-1 + r^2))^2},$$
(39)

where  $W = \ln(1-r)/(1+r)$ . Also, expanding about r=0,

$$K_{\rm Hus}^{n=2} \approx \frac{-6r^2}{5} - \frac{138r^4}{125} - \frac{32\,094r^6}{30\,625} - \frac{154\,474r^8}{153\,125} - \frac{57\,710\,054r^{10}}{58\,953\,125}.$$
 (40)

022104-14 Paul B. Slater

The nonpositive monotonically decreasing scalar curvature (Fig. 9) has its maximum at r=0, corresponding to the fully mixed state, indicative of a *flat* metric there [cf. (7)] (and is  $-\infty$  at the pure states, r=1). For the minimal monotone (Bures) metric, the non-negative scalar curvature is constant, that is  $K_{\min}^{n=2}=6$ , over the Bloch ball, and for the  $(n^2-1)$ -dimensional convex set of  $n \times n$  density matrices, n > 2, achieves its minimum of  $K_{\min}^n = (5n^2-4)(n^2-1)/8$  at the fully mixed state [ $\rho = (1/n)I$ ].<sup>59</sup> [In Ref. 59, the metric used is one-quarter of that corresponding to (1), used here, so the results we compute here differ from those there by such a factor. For the maximal monotone metric,  $K_{\max}^{n=2} = 8(r^2-6)/(1-r^2)$ , which is monotonically decreasing as r increases, as is  $K_{\text{Hus}}^{n=2}$ .]

For the two-level quantum systems, Andai<sup>60</sup> has constructed a family of monotone metrics with *non*monotone scalar curvature, and given a condition for a monotone metric to have a local minimum at the maximally mixed state.

Metrics of constant scalar curvature: The metric  $ds_{\text{Fisher}_{q=2}}^2$  has constant scalar curvature,  $K_{q=2}^{n=2}=\frac{3}{2}$  while, as previously noted,  $K_{\min}^{n=2}=6$ . Let us note that  $K_{WY}^{n}=\frac{1}{4}(n^2-1)(n^2-2)$ , which is also  $\frac{3}{2}$  for n=2. Here, WY denotes the Wigner-Yanase metric—the only pull-back metric among the quantum monotone metrics—and  $f_{WY}(t)=\frac{1}{4}(\sqrt{t}+1)^2$ , which is the only self-dual operator monotone function.<sup>61</sup> "It is not known at the moment if there are other monotone metrics of constant sectional and scalar curvature" (Ref. 61, p. 3760). It is a theorem that the "set of two-dimensional normalized density matrices equipped with the Bures metric is isometric to one closed-half of the three-sphere with radius  $\frac{1}{2}$ ."<sup>62</sup> The WY-metric "looks locally like a sphere of radius 2 of dimension  $(n^2-1)$ " (Ref. 61, p. 3759). If we transform to spherical coordinates on the 3-sphere, then, the metric tensor for  $ds_{\min}^2$  is diagonal in character, while the two other (constant scalar curvature) metrics are not (cf. Ref. 63).

The three metrics  $ds_{\min}^2$ ,  $ds_{WY}^2$ , and  $ds_{Fisher_{q=2}}^2$  are *Einstein*. If we *scale* these metrics so that they are all of *unit* volume, <sup>64</sup> then  $K_{\min/scaled}^{n=2} = 6\pi^2 \approx 59.2176$ ,  $K_{WY/scaled}^{n=2} = 6\pi(\pi-2) \approx 21.5185$  and  $K_{q=2/scaled}^{n=2} = 4\pi^2 - 6\sqrt{3}\pi \approx 6.830$  03. The constant scalar curvatures of (unit-volume) Yamabe metrics are bounded above, and their least upper bound is a real number equal to  $n(n-1)V_n^{2/n}$ , where  $V_n$  is the volume of the standard metric on  $S^n$ , and in our (Bloch sphere) case, n=3, so the bound is  $242^{1/3}\pi^{4/3} \approx 139.13$ .<sup>64</sup>

# X. DISCUSSION

Luo<sup>24</sup> (cf. Ref. 44, Sec. 2.4 and Refs. 19, 20, and 65) has calculated the Fisher information matrix of the Husimi distribution in the Fock-Bargmann representation of the quantum harmonic oscillator with one degree of freedom. He found that the Fisher information of the position and that of the momentum move in opposite directions, and that a weighted trace of the Fisher information matrix is a constant independent of the wave function, and thus has an upper bound. (Luo did not consider the possibility of generating prior probability distributions by normalizing the volume element of the Fisher information metric.)

Gnutzmann and Życzkowski noted that one "is tempted to think of the Husimi function as a probability density on the phase space. However, the rules for calculating expectation values of some observable using the Husimi function are nonclassical" (Ref. 47, Sec. 2.1) (cf. Ref. 66, p. 548). Gardiner and Zoller remarked that the "main problem of the Q-function is that not all positive normalizable Q-functions correspond to positive normalizable density operators" (Ref. 51, p. 109).

Further, the comparison of distances between Husimi distributions for arbitrary quantum states based on the Fisher information metric with those employing the Monge distance,<sup>3</sup> might be investigated. For the TLQS studied here, the Monge distance is, in fact, "consistent with the geometry of the Bloch ball induced by the Hilbert-Schmidt or the trace distance" (Ref. 3, p. 6716). [The trace distance is monotone, but *not* Riemannian, while the Hilbert-Schmidt distance, contrastingly, is Riemannian, but *not* monotone (Ref. 67, p. 10083).<sup>37</sup>] For *n*-dimensional quantum systems (n > 2), unlike the trace, Hilbert-Schmidt or Bures distance, the Monge distance of  $\rho$  to the fully mixed state—which provides information concerning the *localization* of  $\rho$  in the classical

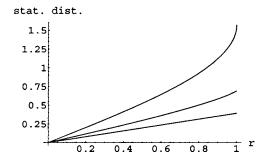


FIG. 10. Statistical distance as a function of distance from the origin of the Bloch ball—corresponding to the fully mixed state—for any monotone metric, for  $ds_{\text{Fisher}_{\text{Hus}}}^2$  and for the Monge (or equivalently, for n=2, Hilbert-Schmidt) metric. The monotone-metric curve dominates that for  $ds_{\text{Fisher}_{\text{Hus}}}^2$ , which dominates the linear curve for the Monge metric.

phase space—is *not* the same for all pure states.<sup>3</sup> The only monotone metrics for which explicit distance formulas are so-far available are the Bures (minimal monotone) and Wigner-Yanase ones.<sup>61</sup>

In Fig. 10 we show how the distance from the fully mixed state (r=0) increases as *r* increases, for any monotone metric and for  $ds_{\text{Fisher}_{\text{Hus}}}^2$ , and (linearly) for the Monge (or Hilbert-Schmidt) metric. The first-mentioned distance—taking the functional form  $\arcsin r$  (equalling  $\pi/2$  for r = 1)—dominates the second-mentioned distance (equalling  $\pi/4.555$  153 216 7057 for r=1), which in turns dominates the third [Ref. 3, Eq. (4.10)], which takes the value  $\pi/8$  for r=1.

Let us bring to the attention of the reader, a recent preprint, which introduces a concept of escort *density operators* and a related one of *generalized* Fisher information<sup>68</sup> (cf. Refs. 46 and 69).

We have been consistently able above to find (apparently operator) monotone functions to generate the tangential components of (classical) Fisher information metrics for (rotationally symmetric) probability distributions over the TLQS. We suspect the existence of some (yet not formally demonstrated) theorem to this effect. Also, it would be of interest to formally test the various monotone functions presented above for the property (requisite for a *quantum* monotone metric<sup>15,21</sup> of *operator* monotonicity.

We have "hybridized"  $ds_{Fisher_{Hus}}^2$  above to a (quantum) monotone metric  $ds_{HYB_{Hus}}^2$  by replacing its radial component by that required  $[1/(1-r^2)]$  while retaining its tangential component [formed from  $f_{Hus}(t)$ ]. But it appears that we could also convert it by appropriately scaling (a *conformal* transformation) the entire metric (tangential *and* radial components) by some suitable function. If we do so, we find that—by explicit construction—the new metric  $(ds_{conformal}^2)$  has the required radial component, while the tangential component is generated by a function

$$f_{\text{conformal}_{\text{Hus}}}(t) = f_{\text{Hus}}(t) - t - 1, \qquad (41)$$

which also appears to be operator monotone. [We note that  $f_{conformal_{Hus}}(1)=1$  and  $\lim_{t\to 0} f_{conformal_{Hus}}(t)=0$ .] But now, we have the large relative entropies  $S_{KL}(p_{GKS}, p_{conformal_{Hus}})=50.4636$  and  $S_{KL}(p_{conformal_{Hus}}, p_{GKS})=54.2601$ . At r=0,  $ds_{conformal_{Hus}}^2$  is not flat, as is  $ds_{Fisher_{Hus}}^2$ , but has a (limiting) scalar curvature of  $-\frac{24}{5}$ .

*Further questions:* Motivated by the analyses above, we would like to pose the question of whether there exists a family of trivariate *probability* distributions parametrized by the points of the Bloch ball, for which the associated [classically *unique* (up to a constant multiple)] Fisher information metric *fully*—both in terms of tangential *and* radial components—has the requisite form (1) for a monotone metric. Also, the *volume elements* (and hence associated prior probabilities) of the monotone metrics are expressible as the *product* of Haar measure and measures over the eigenvalues.<sup>16</sup> To what extent, if any, does this hold true for prior probabilities *not* arising from monotone metrics? Are there any nonmonotone metrics which give rise to prior probabilities *more* noninformative than (at the very least) the minimal monotone (Bures) one? What are suitable

counterparts to formula (1) for *n*-level quantum systems (n > 2)? Are there any monotone metrics which are flat at the fully mixed state, as is  $ds_{\text{Fisher}_{F$ 

#### **XI. SUMMARY**

In a *classical* context, for the family of Husimi probability distributions over the threedimensional Bloch ball of two-level quantum systems (TLQS), we derived the (flat-at-the-fullymixed-state) Fisher information metric  $[ds_{Fisher_{Hus}}^2$ , given by (2)]. Its tangential—but *not* its radial (r)—component conformed to that of one of the (uncountably) *infinite* class of (quantum) monotone metrics. The *prior* probability distribution  $(p_{Hus})$  formed by normalizing the volume element of  $ds_{\text{Fisher}_{\text{Hus}}}^2$  was found (Sec. III) to be considerably *less* noninformative than the priors formed from *any* of the (quantum) monotone metrics, even that ( $p_{\text{Bures}}$ ) based on the (relatively informative) minimal monotone (Bures) metric. However, if we replaced the radial component of  $ds_{\text{Fisher}_{\text{Hue}}}^2$  by that required  $[1/(1-r^2)]$  of all (quantum) monotone metrics, the resultant "hybridized-Husimi" prior probability  $(p_{HYB_{Hue}})$  became very close (in the sense of relative entropy  $\approx 0.006$  "nats") to  $p_{\text{Bures}}$ , and thus comparably informative in nature, but even nearer  $(\approx 0.0004)$  to another quantum-monotone-metric-based ("Grosse-Krattenthaler-Slater" or "quasi-Bures") probability distribution ( $p_{\text{GKS}}$ ) that has been conjectured to yield the asymptotic minimax/ maximin redundancy for universal quantum coding. The analogous (Bayesian) role in universal (classical) coding—by a well-known result of Clarke and Barron<sup>17,18</sup>—is played by Jeffreys' prior (cf. Refs. 19 and 20). This takes the specific (original, nonhybridized) form  $p_{\text{Hus}}$  for the family (manifold) of trivariate Husimi qubit probability distributions under study. We also studied the Fisher information metric for the escort-Husimi (Sec. V), positive-P (Sec. VI) and certain Gaussian probability distributions (Sec. VII), as well as, in some sense, the discrete Wigner pseudoprobability (Sec. VIII). Additionally, we applied the Clarke comparative noninformativity  $test^{25,26}$  to quantum priors (Sec. III). Evidence that this test is consistent with the recently stated criterion of "biasedness to pure states" of Srednicki<sup>27</sup> has been presented.<sup>28</sup>

#### ACKNOWLEDGMENTS

The author expresses gratitude to the Kavli Institute for Theoretical Physics (KITP) for computational support in this research and to C. Krattenthaler for deriving the expressions (30) and (33) and to M. Trott for assistance with certain MATHEMATICA computations.

- <sup>6</sup>A. Bach, Phys. Lett. **73A**, 287 (1979).
- <sup>7</sup>A. Bach, J. Math. Phys. **21**, 789 (1980).
- <sup>8</sup>A. Bach, J. Phys. A 14, 125 (1981).
- <sup>9</sup>G. W. Gibbons, J. Geom. Phys. 8, 147 (1992).
- <sup>10</sup> A. Sugita and H. Aiba, Phys. Rev. E **65**, 036205 (2002).
- <sup>11</sup>R. Penrose, The Road to Reality (A. A. Knopf, New York, 2005).
- <sup>12</sup>N. N. Chentsov, *Statistical Decision Rules and Optimal Inference* (American Mathematical Society, Providence, RI, 1982).
- <sup>13</sup>L. L. Campbell, Proc. Am. Math. Soc. **98**, 135 (1986).
- <sup>14</sup>B. R. Frieden, Science from Fisher Information: A Unification (Cambridge University Press, Cambridge, MA, 2004).
- <sup>15</sup>D. Petz and C. Sudár, J. Math. Phys. **37**, 2662 (1996).
- <sup>16</sup>M. J. W. Hall, Phys. Lett. A **242**, 123 (1998).
- <sup>17</sup>B. S. Clarke and A. R. Barron, IEEE Trans. Inf. Theory **36**, 453 (1990).
- <sup>18</sup>B. S. Clarke and A. R. Barron, J. Stat. Plan. Infer. **41**, 37 (1994).
- <sup>19</sup> P. B. Slater, J. Phys. A **29**, L601 (1996).
- <sup>20</sup>L. C. Kwek, C. H. Oh, and X.-B. Wang, J. Phys. A **32**, 6613 (1999).
- <sup>21</sup>D. Petz, Linear Algebr. Appl. **244**, 81 (1996).
- <sup>22</sup> P. B. Slater, Lett. Math. Phys. **52**, 343 (2000).
- <sup>23</sup>D. Petz, J. Phys. A **35**, 929 (2002).
- <sup>24</sup>S. Luo, J. Stat. Phys. **102**, 1417 (2001).

<sup>&</sup>lt;sup>1</sup>R. Mosseri and R. Dandoloff, J. Phys. A 34, 10243 (2001).

<sup>&</sup>lt;sup>2</sup>K. Husimi, Proc. Phys. Math. Soc. Jpn. 22, 264 (1940).

<sup>&</sup>lt;sup>3</sup>K. Życzkowski and W. Słomczyński, J. Phys. A 34, 6689 (2001).

<sup>&</sup>lt;sup>4</sup>S. Guiasu, Phys. Rev. A **36**, 1971 (1987).

<sup>&</sup>lt;sup>5</sup>R. D. Levine, J. Stat. Phys. **52**, 1203 (1988).

- <sup>25</sup> P. B. Slater, Phys. Lett. A 247, 1 (1998).
- <sup>26</sup>B. Clarke, J. Am. Stat. Assoc. **91**, 173 (1996).
- <sup>27</sup>M. Srednicki, Phys. Rev. A **71**, 052107 (2005).
- <sup>28</sup> P. B. Slater, J. Phys. A **39**, 913 (2006).
- <sup>29</sup> P. B. Slater, J. Phys. A **29**, L271 (1996).
- <sup>30</sup> P. B. Slater, J. Math. Phys. **37**, 2682 (1996).
- <sup>31</sup>F. Mintert and K. Życzkowski, Phys. Rev. A **69**, 022317 (2004).
- <sup>32</sup>A. Lesniewski and M. B. Ruskai, J. Math. Phys. **40**, 5702 (1999).
- <sup>33</sup> A. Jenčová, Int. J. Theor. Phys. **43**, 1635 (2004).
- <sup>34</sup>S. Luo, Proc. Am. Math. Soc. **132**, 885 (2003).
- <sup>35</sup> P. B. Slater, J. Phys. A **34**, 7029 (2001).
- <sup>36</sup>T. Decker, D. Janzing, and T. Beth, Int. J. Quantum Inf. 2, 353 (2004).
- <sup>37</sup>M. Ozawa, Phys. Lett. A 268, 158 (2001).
- <sup>38</sup>C. Krattenthaler and P. B. Slater, IEEE Trans. Inf. Theory 46, 801 (2000).
- <sup>39</sup> M. Hayashi and K. Matsumoto, Phys. Rev. A **66**, 022311 (2002).
- <sup>40</sup> R. Jozsa and S. Presnell, Proc. R. Soc. London, Ser. A **459**, 3061 (2003).
- <sup>41</sup>R. Jozsa, M. Horodecki, P. Horodecki, and R. Horodecki, Phys. Rev. Lett. 81, 1714 (1998).
- <sup>42</sup>H. Grosse, C. Krattenthaler, and P. B. Slater (unpublished).
- <sup>43</sup>C. M. Caves, C. A. Fuchs, and R. Schack, J. Math. Phys. **43**, 4537 (2002).
- <sup>44</sup> F. Pennini and A. Plastino, Phys. Lett. A **326**, 20 (2004).
- <sup>45</sup>S. I. Amari, Ann. Stat. **10**, 357 (1982).
- <sup>46</sup>J. Naudts, J. Inequal. Pure Appl. Math. **5**, 1 (2004).
- <sup>47</sup>S. Gnutzmann and K. Życzkowski, J. Phys. A 34, 10123 (2001).
- <sup>48</sup>A. Sugita, J. Phys. A **36**, 9081 (2003).
- <sup>49</sup>C. Beck, Phys. Lett. A 287, 240 (2001).
- <sup>50</sup>S. L. Braunstein, C. M. Caves, and G. J. Milburn, Phys. Rev. A 43, 1153 (1991).
- <sup>51</sup>C. W. Gardiner and P. Zoller, *Quantum Noise* (Springer, Berlin, 2004).
- <sup>52</sup>H. W. Lee, Phys. Rep. **259**, 147 (1995).
- <sup>53</sup> P. B. Slater, Phys. Lett. A **206**, 66 (1995).
- <sup>54</sup> P. B. Slater, Physica A **223**, 167 (1996).
- <sup>55</sup> H. P. Yuen and M. Lax, IEEE Trans. Inf. Theory **19**, 740 (1973).
- <sup>56</sup>E. F. Galvão, Phys. Rev. A **71**, 042302 (2005).
- <sup>57</sup>R. Asplund and G. Björk, Phys. Rev. A **64**, 012106 (2001).
- <sup>58</sup> M. O. T. Cunha, V. I. Man'ko, and M. O. Scully, Found. Phys. Lett. **14**, 103 (2001).
- <sup>59</sup>J. Dittmann, J. Geom. Phys. **31**, 16 (1999).
- <sup>60</sup>A. Andai, J. Math. Phys. 44, 3675 (2003).
- <sup>61</sup> P. Gibilisco and T. Isola, J. Math. Phys. 44, 3752 (2003).
- <sup>62</sup>M. Hübner, Phys. Lett. A 163, 239 (1992).
- <sup>63</sup>L. Molnár and W. Timmermann, J. Phys. A **36**, 267 (2003).
- <sup>64</sup>M. J. Gursky and C. LeBrun, Geom. Funct. Anal. 8, 965 (1998).
- <sup>65</sup> J. Twamley, J. Phys. A **29**, 3723 (1996).
- <sup>66</sup>G. Esposito, G. Marmo, and G. Sudarshan, From Classical to Quantum Mechanics (Cambridge University Press, Cambridge, MA, 2004).
- <sup>67</sup>H.-J. Sommers and K. Życzkowski, J. Phys. A **36**, 10083 (2003).
- <sup>68</sup> J. Naudts, Open Syst. Inf. Dyn. **12**, 13 (2005).
- <sup>69</sup>E. Lutwak, D. Yang, and G. Y. Zhang, IEEE Trans. Inf. Theory **51**, 473 (2005).