## Lawrence Berkeley National Laboratory

**LBL Publications** 

## Title

Neutrinoless Double-Beta Decay: Status and Prospects

**Permalink** https://escholarship.org/uc/item/1bp924w2

### Journal

Annual Review of Nuclear and Particle Science, 69(1)

**ISSN** 0066-4243

### Authors

Dolinski, Michelle J Poon, Alan WP Rodejohann, Werner

## Publication Date

2019-10-19

### DOI

10.1146/annurev-nucl-101918-023407

Peer reviewed

## Neutrinoless Double-Beta Decay: Status and Prospects

# Michelle J. Dolinski,<sup>1</sup> Alan W. P. Poon,<sup>2</sup> and Werner Rodejohann<sup>3</sup>

<sup>1</sup>Department of Physics, Drexel University, Philadelphia, Pennsylvania 19104, USA; email: dolinski@drexel.edu

<sup>2</sup>Institute for Nuclear and Particle Astrophysics, Nuclear Science Division,

Lawrence Berkeley National Laboratory, Berkeley, California 94720, USA; email: awpoon@lbl.gov

 $^{\mathbf{3}}$ Max-Planck-Institut für Kernphysik, Postfach 10 39 80, 69029 Heidelberg, Germany; email: werner.rodejohann@mpi-hd.mpg.de

Annu. Rev. Part. Sci. YYYY. AA:1–35

https://doi.org/10.1146/((please add article doi))

Copyright © YYYY by Annual Reviews. All rights reserved

#### Keywords

lepton-number violation, neutrinos, beyond the Standard Model

#### Abstract

Neutrinoless double-beta decay is a forbidden, lepton-number-violating nuclear transition whose observation would have fundamental implications for neutrino physics, theories beyond the Standard Model and cosmology. In this review, we summarize the theoretical progress to understand this process, the expectations and implications under various particle physics models, as well as the nuclear physics challenges that affect the precise predictions of the decay half-life. We will also provide a synopsis of the current and future large-scale experiments that aim at discovering this process in physically well-motivated half-life ranges.

#### Contents

1. Introduction	2
2. Particle Physics Aspects	3
2.1. Why look for Lepton-Number Violation?	3
2.2. Neutrino Mass and Neutrinoless Double-Beta Decay	
2.3. Alternative Mechanisms for Neutrinoless Double-Beta Decay	
2.4. QCD Corrections	
2.5. Alternative Processes	
3. Nuclear and Hadronic Physics Aspects	
3.1. Hadronization	
3.2. General Aspects of the Nuclear Matrix Elements	
3.3. Quenching	
3.4. Experimental Tests of the Nuclear Matrix Elements	
4. Experimental Design Criteria	
4.1. Isotope Choices	
4.2. Backgrounds	
4.3. Detection Strategies	
5. The Experimental Program	
5.1. Semiconductors	
5.2. Bolometers	
5.3. Time Projection Chambers	
5.4. Organic Scintillators	
5.5. Inorganic Scintillators	28
5.6. Tracking Calorimeters	29
6. Conclusions	29

#### 1. Introduction

The discoveries of neutrino oscillations, adiabatic lepton flavor transformation and neutrino mass (1, 2, 3, 4, 5) furnished the first evidence of physics beyond the Standard Model (SM). Much is still to be learned about the neutrinos: the mass-generation mechanism, absolute mass scale, CP-transformation properties, and the question of whether they are Majorana fermions (6). The resolution of these unknowns would extend our understanding of not only the underlying symmetries that govern leptons, but also baryogenesis and the evolution of the Universe. If the SM-forbidden neutrinoless double-beta  $(0\nu\beta\beta)$  decay process were observed, it would directly confirm lepton-number violation and the Majorana nature of neutrinos (7). Depending on the assumed mechanism, vital information on the underlying model parameters could be obtained. Interestingly, the range of possible models for  $0\nu\beta\beta$ decay extends from sub-eV neutrinos to multi-TeV heavy particles, leading to a variety of potential consequences for particle physics and cosmology. Without assuming any particular driving decay mechanism, the searches for  $0\nu\beta\beta$  decay are searches for lepton-number violation whose observation would demonstrate the breaking of a global conservation law of the SM. These fundamental implications are the motivation for the prodigious activities in the searches for experimental evidence and theoretical underpinnings of this process.

Double-beta  $(\beta\beta)$  decay is an isobaric transition from a parent nucleus (A, Z) to a daughter nucleus (A, Z + 2) two nuclear charges away. In the two-neutrino double-beta

 $(2\nu\beta\beta)$  decay mode, two electrons and two electron-type antineutrinos accompany the transition (8):

$$(A, Z) \to (A, Z+2) + 2e^- + 2\bar{\nu}_e + Q_{\beta\beta},$$
 (1)

where  $Q_{\beta\beta}$  is the energy released. It is a SM-allowed second-order weak decay with a typical half-life of >10<sup>19</sup> y. This decay mode was first deduced in a radiochemical experiment in 1950 (9), and subsequently observed in real time in a dozen nuclei since the first laboratory measurement in the late 1980s (10, 11). The readers are referred to a previous article in the Annual Review series (12) for a comprehensive review.

No neutrinos are emitted in the SM-forbidden  $0\nu\beta\beta\text{-decay}$  mode:

$$(A, Z) \to (A, Z+2) + 2e^- + Q_{\beta\beta},$$
 (2)

in which the lepton number is violated by two units ( $\Delta L = 2$ ). The experimental search for this decay is extremely challenging, and all previous attempts have returned empty-handed with the best current half-life limits of  $>10^{26}$  y. The experimental difficulties are matched by the theoretical ones; in particular, understanding the nuclear physics aspects of the decay has been a persistent challenge.

There have been a number of review articles on  $0\nu\beta\beta$  decay, e.g. Refs. (13, 14, 15, 16). Our goal in this review is to capture some of the more recent theoretical and experimental developments, as the current experiments have reached a  $0\nu\beta\beta$ -decay half-life  $(T_{1/2}^{0\nu})$  limit in the range of  $10^{25}$ – $10^{26}$  y, and a worldwide program to search for this decay with two orders of magnitude of improvement in sensitivity is being pursued.

This article is organized as follows. In Sec. 2, the particle physics motivations for the search for  $0\nu\beta\beta$  decay are provided. The discussion will focus on the association of  $0\nu\beta\beta$  decay with lepton-number violation and neutrino mass, as well as the mechanisms that could precipitate the decay. The interpretation of the observed signal would require knowledge of the nuclear transition between the initial and final states. The nuclear matrix elements and other important aspects, such as quenching, are the focus of Sec. 3. The design criteria that must be considered in a  $0\nu\beta\beta$ -decay experiment are outlined in Sec. 4. The broad range of detector technologies, as well as the experimental status and prospects, are presented in Sec. 5. Section 6 is a summary.

#### 2. Particle Physics Aspects

#### 2.1. Why look for Lepton-Number Violation?

As we stressed in the introduction, the searches for  $0\nu\beta\beta$  decay are searches for leptonnumber violation. The lepton number is an accidental global symmetry in the SM. Theories beyond the SM typically violate lepton number unless its conservation is forced by the introduction of additional symmetries.

Lepton-number violation is most often introduced via a  $\Delta L = 2$  Majorana mass term for standard or new neutrinos. Grand Unified Theories (GUTs) normally require new neutral fermions; for instance, the 16-dimensional spinorial representation of SO(10) contains all SM particles of a generation plus a right-handed neutrino. Those particles are strongly motivated by the observation of neutrino mass. Left-right symmetric theories or models that gauge the difference of the baryon and lepton numbers B - L also include right-handed neutrinos with Majorana masses, at least in their minimal formulations. Once the right-handed neutrinos are present, the gauge symmetry of the SM necessarily implies the existence of light massive Majorana neutrinos as a consequence of the seesaw mechanism. An example without any right-handed neutrinos is provided by *R*-parity-violating supersymmetry, which contains  $\Delta L = 1$  terms  $\lambda' \ell Q D^c$  that couple the lepton doublet  $\ell$ , the quark doublet Q, and the down-quark singlet D superfields in the Lagrangian. The Majorana neutrino masses are generated at the loop-level with two such vertices.

Hence, the arguments for lepton-number violation are strong and plenty. Its strength, however, is model-dependent and needs to be probed experimentally, just as the searches for baryon-number violation in proton decay and neutron-antineutron oscillation experiments. A well-motivated framework often specifies the scales that need to be tested, such as the non-zero minimal effective mass in the inverted mass ordering of light neutrinos. A typical framework with lepton-number violation would not only predict, within a more or less definite range, the particular  $0\nu\beta\beta$ -decay half-lives but also other observable quantities. Examples of such quantities include the sum of the neutrino masses (as testable in cosmology) within the standard light-neutrino paradigm, or the cross sections for *eejj* (same-sign di-electron plus di-jet) signals in the heavy-particle exchange scenarios at the Large Hadron Collider (LHC). These predictions allow for experimental checks and the differentiation of individual mechanisms.

The simple observation that there is matter in the Universe implies that some mechanism beyond the SM must exist to create matter. Neutrinoless double-beta decay is obviously a process that creates matter, and its observation is crucial for demonstrating baryogenesis ideas.

It is interesting to consider the energy scales of the physics that could be probed by lepton-number violation and proton decay. In the standard light-neutrino mechanism, the  $0\nu\beta\beta$ -decay half-life is proportional to  $\Lambda^2$ , where  $\Lambda$  is the scale of neutrino-mass generation, for example, the heavy-neutrino mass in the seesaw mechanism. If heavy physics is responsible for the decay, its half-life would be proportional to  $\Lambda^{10}$  with  $\Lambda$  being the mass of the heavy particles. On the other hand, proton decay has half-lives that are proportional to the GUT scale  $\Lambda$  in the form of  $\Lambda^4$  and  $\Lambda^5$  for non-SUSY and SUSY decay modes, respectively. These are obviously very different scales to be tested, and it is difficult to generalize them in model-independent statements.

#### 2.2. Neutrino Mass and Neutrinoless Double-Beta Decay

The observation of neutrino oscillations demonstrated that neutrinos have mass. The two main consequences from the impressive experimental progress in the last two decades are: (i) the two different mass-squared differences imply that all neutrino masses are different with at least two of them being non-zero; and (ii) lepton mixing is large.

The scalar and fermion content of the SM does not allow for neutrino masses; hence, neutrino oscillations imply physics beyond the SM. It is highly non-trivial to explain this "new physics" within a simple paradigm. In this "3-Majorana neutrino paradigm," all phenomena related to neutrino physics are generated by the neutrino mass matrix  $m_{\nu} = U \operatorname{diag}(m_1, m_2, m_3) U^T$ , where  $m_i$  are the real and positive neutrino masses and Uis the Pontecorvo-Maki-Nakagawa-Sakata (PMNS) matrix containing three mixing angles and three CP phases (one Dirac and two Majorana phases).

It is important to note that the smallest neutrino mass is not currently known, and that two options for neutrino-mass ordering exist:  $m_3 > m_2 > m_1$  (normal ordering) and  $m_2 > m_1 > m_3$  (inverted ordering). The cases in which the lightest neutrino mass is much

<sup>4</sup> Dolinski et al.

smaller than the heavier masses are denoted the normal or inverted hierarchy.

There are altogether nine physical parameters in  $m_{\nu}$ , seven of which appear in the effective mass<sup>1</sup>:

$$\langle m_{\beta\beta} \rangle = \left| U_{ei}^2 \, m_i \right| \,. \tag{3}$$

All seven, except for the two Majorana phases  $\alpha$  and  $\beta$ , can be determined by other means the absolute values of U from neutrino oscillations and the neutrino mass scale from direct kinematic searches or cosmology.

In the light-neutrino exchange model, which has hither to been the most espoused in the physics community, the  $0\nu\beta\beta$ -decay half-life is:

$$T_{1/2}^{0\nu} = \left(G \left|\mathcal{M}\right|^2 \left\langle m_{\beta\beta} \right\rangle^2\right)^{-1} \simeq 10^{27-28} \left(\frac{0.01 \,\mathrm{eV}}{\left\langle m_{\beta\beta} \right\rangle}\right)^2 \mathrm{y} \,. \tag{4}$$

In this interpretation of  $0\nu\beta\beta$  decay, it is a neutrino mass experiment under the assumption that no other mechanism contributes to lepton-number violation and that the neutrinos are Majorana particles.

In Eq. (4), the phase-space factor  $G \propto Q_{\beta\beta}^5$  is of the order of  $10^{-25}/(\text{y eV}^2)$  (17, 18). For the nuclear matrix element (NME)— $\mathcal{M}$ —the approximation  $|\mathcal{M}|^2 \sim 10$  is used. From the experimental discussion in Sec. 5, it is clear that tonne-scale experiments are needed to probe the physically interesting regime of  $T_{1/2}^{0\nu} \sim 10^{28}$  y and  $\langle m_{\beta\beta} \rangle \sim 0.01$  eV. The current limits on  $\langle m_{\beta\beta} \rangle$  are about 0.2 eV (see Tab. 2).

For the SM V-A weak interaction, it is worth noting that any observable connected to the Majorana nature of the neutrinos is suppressed by the square of the neutrino mass divided by the energy scale of the process (19). This is the reason why  $T_{1/2}^{0\nu}$  is so large compared to that in the  $2\nu\beta\beta$ -decay process.

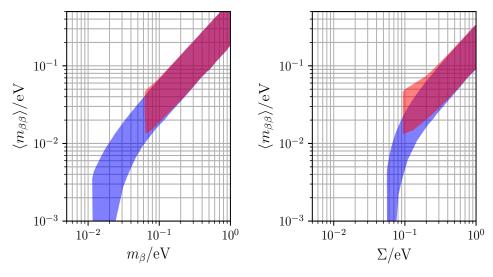
The neutrino mass can also be probed by direct kinematic searches, such as the KA-TRIN (20) and ECHo (21) experiments, as well as by cosmological observations (22). The kinematic searches and cosmological observations are sensitive to

$$m_{\beta} = \sqrt{|U_{ei}|^2 m_i^2}$$
 and  $\Sigma = m_1 + m_2 + m_3,$  (5)

respectively. While the direct kinematic searches provide the most model-independent approach to test the neutrino mass, they give the weakest limits; the projected  $m_{\beta}$  sensitivity in the KATRIN experiment is 0.2 eV.

Cosmology gives the strongest mass limits in the sum of the neutrino masses  $\Sigma$ . But they depend on the data sets that need to be combined in order to break the degeneracies of the many cosmological parameters. The limits also become weaker when one departs from the seven-parameter framework of  $\Lambda$ CDM plus neutrino mass (denoted  $\Lambda$ CDM+ $m_{\nu}$ ) to frameworks with more cosmological parameters. The neutrino mass limits in exotic models of modified gravity are difficult to quantify, but are expected to be weaker as well. The current conservative limits on  $\Sigma$  are about 0.3 eV. The readers are referred to the latest Planck data release (23) for a detailed analysis of the cosmic microwave background and other related data. It is noteworthy that a neutrino mass signal is quite likely in future observations within the  $\Lambda$ CDM+ $m_{\nu}$  framework, as well as in other moderate extensions; in particular, if the Planck data are combined with the future Euclid and Square Kilometre

<sup>&</sup>lt;sup>1</sup>Only the least-known oscillation parameters  $\theta_{23}$  and  $\delta$  do not appear.





The effective mass  $\langle m_{\beta\beta} \rangle$  versus the kinematic neutrino mass observable  $m_{\beta}$ , and the cosmological observable  $\Sigma$ . The neutrino oscillation parameters are varied within their  $3\sigma$  ranges. The blue (red) area is for the normal (inverted) mass ordering.

Array data (24, 25). This exciting prospect distinguishes the cosmological observations from other approaches<sup>2</sup>. Nevertheless, let us repeat that the limits and constraints are hard to quantify in exotic modifications of the minimal  $\Lambda \text{CDM}+m_{\nu}$  model; the combination of different data sets is prone to misinterpretations when a multitude of systematic effects are present.

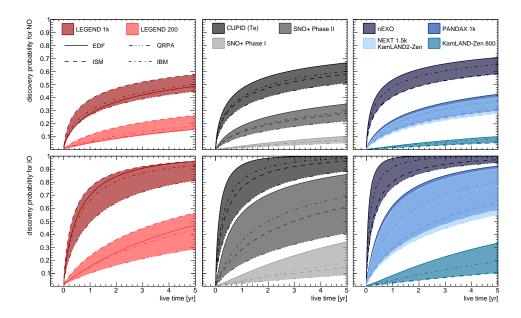
The smallest neutrino mass and the Majorana phases are not known. Varying them allows us to plot the three mass observables against each other, which illustrates nicely the complementarity of the different neutrino mass probes in Fig. 1. In the scenario of normal mass ordering with hierarchical masses,  $\langle m_{\beta\beta} \rangle$  is of the order of meV and can even vanish. In the inverted-ordering scenario, there is a minimum value of about 0.013 eV (27). This value represents a physics goal for the current and upcoming  $0\nu\beta\beta$ -decay experiments.

The current global fits of neutrino oscillation data favor the normal mass ordering over the inverted one by more than  $3\sigma$  (28). Small tensions in the values of the oscillation parameters  $\Delta m_{31}^2$  and  $\theta_{13}$  obtained from the long-baseline and the reactor experiments contribute to this preference, as does an excess of upward-going *e*-like events in the Super-Kamiokande atmospheric neutrino data. The current situation may change; nevertheless, this preference has slowly strengthened with time, as one would expect if it is indeed correct. It is important to stress that normal ordering alone does not presuppose a tiny effective mass; the smallest neutrino mass can still be sizable as normal *ordering* does not necessitate normal *hierarchy*.

Bayesian inference can be exploited to quantify the preference for mass ordering by

<sup>&</sup>lt;sup>2</sup>The Project-8 experiment has the ambitious goal of probing  $m_{\beta}$  to 40 meV, which would cover the inverted-ordering region (26).

<sup>6</sup> Dolinski et al.



#### Figure 2

Bayesian discovery probability for future experimental programs (CUPID, KamLAND-Zen, LEGEND, nEXO, NEXT, PANDA-X, SNO+) as function of running time. The upper (lower) plots are for the normal (inverted) ordering. Taken from (33).

considering the cosmological and neutrino oscillation constraints imposed on the available data (29, 30). The results depend strongly on the choices of the prior (linear or logarithmic) and the parameter space (neutrino masses, or the smallest mass and mass-squared differences, or  $\Sigma$  and mass-squared differences, etc.). Normal ordering is most strongly preferred when the sampling is performed for the three neutrino masses with logarithmic priors (31).

Insights can be gained by using oscillation and cosmology data to obtain the probability distribution for  $\langle m_{\beta\beta} \rangle$ , from which the discovery potential of future experiments can be inferred (32, 33, 34). Figure 2 shows the "Bayesian discovery probability," which corresponds to the chance of measuring a signal with a significance greater than or equal to  $3\sigma$ . The bands are due to different assumptions in the nuclear matrix elements. One can draw optimistic conclusions from these Bayesian studies. There is a better than 50% discovery probability for normal ordering and almost unity for inverted ordering for some of the future experiments.

Beyond SM neutrino physics, the presence of light sterile neutrinos—prompted by LSND, MiniBooNE, short-baseline experiments, and other anomalies—can change the picture dramatically. The additional contribution to the effective mass from sterile neutrinos,  $|U_{e4}|^2 m_4 \simeq |U_{e4}|^2 \sqrt{\Delta m_{41}^2}$ , is of the same order of magnitude as the minimal value of the effective mass in the inverted ordering of active neutrinos. It shifts the half-life distribution toward lower values (34); for normal ordering, the shift is toward larger values. The current situation on light sterile neutrinos is confusing (35); most likely, not all hints are correct. Interestingly, the additional sterile-neutrino parameters that enter the effective mass are the same ones that could be responsible for the hints of active-to-sterile oscillation in reactor antineutrinos, for which extensive experimental efforts are being committed. The readers are referred to Ref. (36) for a comprehensive review on sterile neutrinos.

#### 2.3. Alternative Mechanisms for Neutrinoless Double-Beta Decay

In the light-neutrino mechanism discussed so far,  $0\nu\beta\beta$ -decay searches are directly testing light physics. Most alternative mechanisms are short-range mechanisms<sup>3</sup>. If the light neutrino were replaced by a heavy neutrino (i.e. with a mass  $M_{\nu}$  larger than the  $0\nu\beta\beta$  scale of |q| = 100 MeV), the propagator would become

$$\frac{M_{\nu}}{M_{\nu}^2 - q^2} \simeq \frac{1}{M_{\nu}} \ll \frac{1}{\sqrt{|q^2|}} \,. \tag{6}$$

In fact, if only heavy particles mediate the decay, the amplitude of the process would be  $\mathcal{A}_{\text{heavy}} \sim c/M^5 = (\tilde{c}/M)^5$ , where the mass scale  $M^5$  is generally a combination of different particle masses. The corresponding amplitude for the standard one is  $\mathcal{A}_{\text{st}} \sim G_F^2 \langle m_{\beta\beta} \rangle/q^2$ . The current limit of  $\langle m_{\beta\beta} \rangle$  yields  $\mathcal{A}_{\text{st}} \sim (0.3 \text{ TeV})^{-5}$ , demonstrating that lepton-number-violating TeV-scale physics would generate  $0\nu\beta\beta$ -decay half-lives corresponding to the current limits. This simple but illustrative and reasonably accurate estimate is the basis of many works on testing alternative  $0\nu\beta\beta$ -decay diagrams with the same-sign di-lepton processes (38)  $pp \rightarrow eejj$  at the LHC, or similar processes at other colliders.

Modifying Eq. (4), we can express the half-life for heavy physics mechanisms very approximately (i.e. with much wider spread than the light-neutrino expression) as

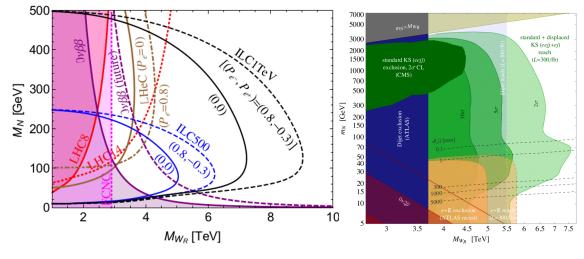
$$T_{1/2}^{\text{heavy}} \sim 10^{27-28} \left(\frac{\tilde{c}/M}{\text{TeV}}\right)^{10} \text{y} \,.$$
 (7)

A typical LHC test would work via the resonant production of a vector boson and a Majorana fermion causes the subsequent lepton-number violation. The new particles in the  $0\nu\beta\beta$ -decay diagram are not required to have the same or similar mass. The fermion could be much lighter than the vector boson, in which case the leptons and jets would be of low energy and would escape detection in the analysis. Displaced-vertex searches, as those shown in Fig. 3, are helpful in such instances (39, 40, 41). Future  $e^+e^-$  or ep colliders have different characteristics in particle kinematics, allowing experiments to probe different areas in the parameter space. Moreover, the polarization of the initial-state fermions can help disentangle the chiral nature of the underlying process (42, 43). Recent reviews on the tests of neutrino mass models and lepton-number violation at colliders can be found in Refs. (44, 45).

As an example, there are left-right symmetric theories that contain heavy right-handed neutrinos  $N_R$  and gauge bosons  $W_R$  with mass  $M_{W_R}$ . Several diagrams for  $0\nu\beta\beta$  decay arise in those theories (46, 47, 48); for instance, purely right-handed ones with  $N_R$  and  $W_R$ exchange, or mixed diagrams with light-neutrino exchange in which one of the currents is right-handed. The electrons in these latter diagrams are emitted with different helicities, which affect their angular distribution. The energy distribution of the individual electrons is also different, which in principle would allow the driving mechanisms to be distinguished if the electrons can be tracked. Such an analysis has been performed in the SuperNEMO project (49).

<sup>&</sup>lt;sup>3</sup>See Ref. (37) for a recent discussion of alternative long-range mechanisms.

<sup>8</sup> Dolinski et al.



#### Figure 3

Several examples of constraining and testing alternative  $0\nu\beta\beta$ -decay mechanisms. Left: a comparison of various projected limits from future collider experiments on the right-handed neutrino and gauge boson mass; taken from Ref. (43). Right: the effects of displaced-vertex analysis on the same parameters; taken from Ref. (41).

A natural question to ask is whether  $0\nu\beta\beta$  decay or collider limits will provide better constraints on the relevant model parameters. The answer depends on the various corrections that have not been studied for all mechanisms. As an example, a model with a Y=1 $SU(2)_L$  doublet scalar and a singlet fermion was discussed in Refs. (50, 51). Including various experimental and theoretical corrections, it was shown (51) that  $0\nu\beta\beta$  decay would provide better reach in the search for TeV-scale lepton-number-violating interactions. The size of many theoretical corrections is however not completely understood and is a subject of debate. Nevertheless, LHC and  $0\nu\beta\beta$ -decay searches are complementary approaches that provide a consistency check in case of a discovery.

Lepton-number violation observed at TeV scale has interesting cosmological implications. It is possible to translate an observed cross section of a lepton-number-violating process at the LHC into lepton-number-violating "washout" processes in the early Universe (52, 53). Any lepton asymmetry generated by standard high-scale leptogenesis would typically be washed out, making this baryogenesis mechanism ineffective. With TeV-scale lepton-number violation, there is not really a need for standard high-scale leptogenesis; nevertheless, the interesting consequences of a TeV-scale observation of a  $0\nu\beta\beta$ -like process are obvious.

The black-box, or Schechter-Valle theorem (7), states that any diagram causing  $0\nu\beta\beta$  decay will generate a Majorana mass term for light neutrinos, which renders them Majorana particles. However, this is generally a mass term generated by a four-loop diagram that leads to a minuscule mass (54) of the order of  $\epsilon/(8\pi^2)^4 G_F^2 m_q^6/m_p \lesssim 10^{-29}$  eV, where we have used  $m_q = 5$  MeV and  $\epsilon \lesssim 10^{-7}$  (see below). In certain models, the connection of the  $0\nu\beta\beta$  operator to a Majorana mass may be more direct. Examples are diagrams in which the particles that generate  $0\nu\beta\beta$  decay are the same ones that generate the neutrino mass in one-loop mechanisms.

One can write down a general Lagrangian responsible for  $0\nu\beta\beta$  decay via short-range

mechanisms (55):

$$\mathcal{L}_{\text{short}} = \frac{G_F^2}{2m_p} \left\{ \epsilon_1^X J J j + \epsilon_2^X J^{\mu\nu} J_{\mu\nu} j + \epsilon_3^X J^{\mu} J_{\mu} j + \epsilon_4^X J^{\mu} J_{\mu\nu} j^{\nu} + \epsilon_5^X J^{\mu} J j_{\mu} \right\}, \qquad (8)$$

where  $J = \bar{u}(1 \pm \gamma_5)d$ ,  $j = \bar{e}(1 \pm \gamma_5)e^c$ ,  $J_{\mu\nu} = \bar{u}\frac{i}{2}[\gamma_{\mu}, \gamma_{\nu}](1 \pm \gamma_5)d$ ,  $J_{\mu} = \bar{u}\gamma_{\mu}(1 \pm \gamma_5)d$ , and  $j_{\mu} = \bar{e}\gamma_{\mu}(1 \pm \gamma_5)e^c$ . The chirality of the operators is encoded in X = abc, where a, b, c is L or R. If some heavy physics generates lepton-number violation at a scale  $\Lambda$ , one can generate effective operators as in Eq. (8), where  $\epsilon$  decreases with  $\Lambda$ . The product of three fermion currents illustrates that  $0\nu\beta\beta$  decay in the short-range scenario can be described by dimension-9 operators. While there are 24 independent operators (56), only a few of them appear in non-exotic theories beyond the SM. The limits on the various  $\epsilon^X$  are around  $10^{-7}$  to  $10^{-10}$  (56, 57). An example within a well-known extension of the SM is a diagram with heavy right-handed bosons  $W_R$  and right-handed neutrinos mediating the decay. In this case,  $\epsilon_3^{RR} = V_{ei}^2 m_p (m_W/M_{W_R})^4/M_i$ , where V is the right-handed lepton mixing matrix and  $M_i$  is the masses of the heavy neutrinos.

Finally, we should mention that several mechanisms for  $0\nu\beta\beta$  decay may be present at the same time. They could even interfere with each other (58) as long as the helicities of the emitted electrons allow for that.

#### 2.4. QCD Corrections

QCD corrections to  $0\nu\beta\beta$ -decay diagrams are important (48, 51, 59, 60, 61, 62, 63). Naively, the effect is of order  $\alpha_s/(16\pi^2) \log \Lambda^2/q^2 \simeq 0.1$ , where  $\Lambda$  is the scale of the mechanism and  $q^2 \simeq (100 \text{ MeV})^2$  is the scale of the nuclear process. However, a Fierz transformation might be needed to generate a color-singlet final state that can be sandwiched between finalstate nucleons. This procedure generates operators with different Lorentz structures, which can have drastically different nuclear matrix elements, and so generates sizable corrections. The standard light-neutrino exchange diagram does not generate additional operators after applying the Fierz transformation to the QCD-corrected one; thus, it is not significantly affected by QCD corrections. Applying QCD corrections (as electroweak corrections are much smaller) (51, 60, 59), the operators in Eq. (8) are supposed to be run down to the scale of  $0\nu\beta\beta$  decay of about 100 MeV. Below 1 GeV, the strong coupling becomes too large for applying perturbative techniques. There are ideas to cover this regime, but their numerical impact is not clear yet. QCD corrections to the long-range mechanisms are expected to be smaller than the nuclear matrix element uncertainties (64).

#### 2.5. Alternative Processes

There have been suggestions of other decay modes to probe low-energy lepton-number violation, to identify the neutrino mass nature, or to entail both, over the years; Ref. (19) is a recent summary. The observation of these modes typically require either non-relativistic neutrinos (65, 66, 67) or new interactions (68, 69). For heavier neutrinos, the effects are observable only in certain mass ranges, such as in meson or W decays (70).

Neutrinoless double-electron capture (71),  $(A, Z)+2e^- \rightarrow (A, Z-2)$  was of interest as an attractive alternative to  $0\nu\beta\beta$  decay, since there was the possibility of a resonant enhancement if the initial and final-state energies are close to degenerate (72). However, precise measurements of the involved nuclear masses disfavor this option (73, 74). In addition, the decay to excited states, neutrinoless double-positron decay, or various combinations of

<sup>10</sup> Dolinski et al.

electron capture and beta or positron decay suffer from very low rates. Their observation would be a consistency check of the underlying mechanism of lepton-number violation and could provide useful information on the nuclear physics in neutrino-accompanied processes. Neutrinoless double-beta decay remains the most optimistic channel to answer the pressing questions of lepton-number violation and the neutrino nature.

#### 3. Nuclear and Hadronic Physics Aspects

The nuclear matrix element for  $0\nu\beta\beta$  decay can be written formally as

$$\langle \text{final} | \mathcal{L}_{\ell-N} | \text{initial} \rangle$$
 (9)

What is needed for its evaluation are nuclear structure calculations for the final and initial nuclear states, as well as a proper transition from the fundamental lepton-quark Lagrangian to the lepton-nucleon one  $\mathcal{L}_{\ell-N}$ . Both problems are essentially independent from each other. Determining the accuracy and uncertainties of the various possible nuclear matrix elements can be considered as the most challenging theoretical problem that hinders precision studies of  $0\nu\beta\beta$  decay in the event of a discovery.

#### 3.1. Hadronization

While the fundamental  $0\nu\beta\beta$ -decay Lagrangian is written at the quark level, hadrons are present in the nucleus. Moreover, operators need to be run from the fundamental high lepton-number-violating scale down to the nuclear scale, and then matched to the operators built from the hadronic degrees of freedom. A problem is that the hadronic operators are often phenomenologically written in terms of the form factors when the transition between quarks and nucleons is made, as in  $\langle p|\bar{u}(1-\gamma_5)d|n\rangle = e^{-i(p-p')x}\bar{u}(p)(F_S(q^2) +$  $F_{PS}(q^2)\gamma_5)u(p') \equiv J_{S-P}$ . In this example, u(p) and u(p') are the spinors for the initial and final-state neutron, and p' - p = q. The  $q^2$ -dependence of several form factors (particularly for scalar and pseudoscalar) is unknown, as is their normalization (particularly for tensor). The induced currents are also important, as one can see by considering the following nucleon matrix element that is particularly relevant for light-neutrino exchange:

$$\langle p|\bar{u}\gamma^{\mu}(1-\gamma_{5})d|n\rangle \equiv J^{\mu}_{V-A}(x)$$
  
=  $\bar{u}(p)\left(F_{V}(q^{2})\gamma^{\mu}-iF_{W}(q^{2})/(2m_{p})\sigma^{\mu\nu}q_{\nu}-F_{A}\gamma^{\mu}\gamma_{5}+F_{P}(q^{2})/(2m_{p})\gamma_{5}q_{\mu}\right)u(p')e^{iqx}.$ 
(10)

The normalization factors  $F_i(q^2 = 0)$  are the coupling constants;  $F_V(q^2 = 0) = g_V$  and  $F_A(q^2 = 0) = g_A$  are the vector and axial-vector coupling constants.

One can use the language of chiral symmetry (48, 51, 63, 75, 76) and effective field theory (77) to identify the necessary, i.e. the ones with the same symmetry structure under chiral symmetry, and leading hadronic operators. In chiral power counting, the  $\pi\pi$  ee operator is the leading one, corresponding to a pseudoscalar interaction (two neutrons exchange a pion, which converts from a  $\pi^-$  to a  $\pi^+$ ). There is an ongoing effort from the lattice QCD community to provide pion-level nuclear matrix elements and the necessary low-energy coupling constants of the operators (78, 79, 80). In general, pion exchange implies a long-range interaction, which overcomes the usual suppression of the short-range diagrams. In mechanisms that induce pseudoscalar operators at the tree level, such as *R*-parity-violating SUSY, pion exchange can be expected to dominate (81, 82). A general effective field theory framework that connects a chain of effective field theories through various scales, including those at lepton-number violation, electroweak-symmetry breaking, chiral-symmetry breaking and  $m_{\pi}$ , has been formulated recently in Ref. (48).

The induced pseudoscalar current that is proportional to  $F_P$  in Eq. (10) is also connected to pion exchange. It has been argued (82) that the correction to the leading Gamov-Teller matrix element is of the order  $q^2/(q^2 + m_{\pi}^2) \sim 30\%$  in the light-neutrino case. Recently, the short-range contributions to the light-neutrino mechanism have been revisited using the chiral language mentioned above in Refs. (83, 84). Diagrams with  $\pi\pi ee$  couplings generate ultraviolet divergences in the  $nn \to pp \, ee$  amplitude, which can be cured by a counter term in the form of a nucleon-nucleon contact term. Recent lattice calculations also identified a possibly important short-distance contribution (79). While leading in chiral power counting, its size is currently not determined well and its impact is not clear.

#### 3.2. General Aspects of the Nuclear Matrix Elements

Focusing on the most-referenced light-neutrino mechanism, we consider the quark-level current  $J^{\mu} = \bar{u}\gamma^{\mu}(1-\gamma_5)d$ . As a second-order process, a time-ordered integration is needed:

$$\int d^4x \, d^4y \, \langle f|T\{J^{\mu}(x)J^{\nu}(y)\}|i\rangle \propto \sum_n \frac{\langle f|J^{\mu}(\vec{q})|n\rangle \, \langle n|J^{\nu}(-\vec{q})|i\rangle}{|\vec{q}|(E_n+|\vec{q}|+E_{e2}-E_i)} + (e2 \to e1, \mu \leftrightarrow \nu), \quad (11)$$

which implies the introduction of a complete set of intermediate states of energy  $E_n$ . All states up to about 100 MeV contribute<sup>4</sup>. The impulse approximation for the nuclear current  $J_{V-A}^{\mu}$  in Eq. (10) sums over the individual free-nucleon matrix elements, i.e. only one nucleon experiences the weak decay without interference from the surrounding nuclear medium. The form factors (see Sec. 3.1) need to be properly expanded in a non-relativistic form. Various other approximations would then lead to the general formula in Eq. (4).

The nuclear matrix element (NME) is

$$\mathcal{M} = \mathcal{M}_{GT} - \frac{g_V^2}{g_A^2} \mathcal{M}_F + \mathcal{M}_T, \qquad (12)$$

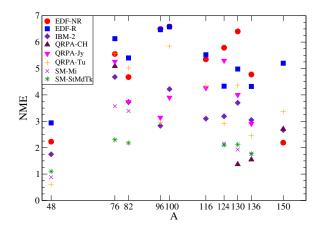
where the Fermi matrix element  $\mathcal{M}_F$  depends on the integral over  $|\vec{q}|$  of  $F_V(\vec{q}^2)$  in its nonrelativistic approximation, whereas the Gamov-Teller matrix element  $\mathcal{M}_{GT}$  depends on the corresponding integrals over linear combinations of  $F_{A,P,W}(\vec{q}^2)$ ; see Refs. (85, 56) for the explicit expressions. The tensor matrix element  $\mathcal{M}_T$  can be neglected. As an example, the Gamov-Teller matrix element, which is the leading one, can be written as

$$\mathcal{M}_{GT} = g_A^2 \frac{2R}{\pi} \int_0^\infty d|\vec{q}| \, |\vec{q}| \langle f| \sum_{a,b} \frac{j_0(|\vec{q}| r_{ab}) \, h_{GT}(|\vec{q}| \vec{\sigma}_a \cdot \vec{\sigma}_b)}{|\vec{q}| + \bar{E} - (E_i + E_f)/2} \tau_a^+ \tau_b^+ |i\rangle, \tag{13}$$

where R is the nuclear radius of  $1.2A^3$  fm,  $j_0$  is the Bessel function,  $h_{GT}$  is a combination of  $F_{A,P,W}$  properly expanded, and  $\vec{r}_{ab}$  is the distance between the two decaying nucleons. Short-range correlations may be important, particularly for short-range mechanisms. The repulsion at short distances can be phenomenologically described by the UCOM, Jastrow, Argonne or Bonn potentials, with which the operators in the nuclear matrix elements are multiplied.

<sup>&</sup>lt;sup>4</sup>In contrast, the SM-allowed  $2\nu\beta\beta$  decay has only 1<sup>+</sup> intermediate states (as two real neutrinos are emitted) with energies up to  $Q_{\beta\beta}$  of a few MeV.

<sup>12</sup> Dolinski et al.



#### Figure 4

A representative compilation of nuclear matrix element calculations with an unquenched  $g_A = 1.27$  for different isotopes. See Ref. (85) for details and references.

The difficulty of NME calculations is to know the initial and final-state nuclear wave functions, a many-body problem that has no exact solution. Several approaches to the problem exist, and are summarized in recent reviews (85, 86, 87). The status of NME calculations for the different approaches is depicted in Fig. 4. We summarize the main approaches in the following.

The energy-density functional (EDF) and the generator coordinate methods (GCM) mix many mean fields with different properties (88, 89, 90), whereas the other methods use simple mean fields that the states and orbitals feel. Minimization of the energy functional finds the ground states. A large number of single-particle states are included and their collective motion is treated, but only a few selected correlations are used, possibly leading to an overestimation of the NME. The Projected Hartree-Fock-Bogoliubov Method (PHFB) is a related approach (91).

The nuclear shell model (NSM) does not use the full Hilbert space of the nucleon states, but only those in a "valence space" near the Fermi surface (92, 93). The limited number of active nucleons and oscillator shells means that the low-lying states can be well-described and reproduced, although the effects of pairing correlations may not be fully captured and may lead to an underestimation of the NME. Indeed, enlarging the configuration space would increase the matrix elements (94).

The interacting boson model (IBM) features nucleon pairs represented as bosons with certain quantum numbers and features a truncation of the full shell-model space to a subspace. More shells are used than in the NSM, but with fewer correlations (95, 96, 97). The description is typically more phenomenological than the other methods, and relies more on adjusting the model parameters to match the observables.

The quasi-particle random-phase approximation (QRPA) contains few correlations but a large number of single-particle orbits (98, 99, 100). The proton-neutron interaction quantified by a parameter  $g_{pp}$  should equal 1 in an exact calculation and diagonalization; it is fixed to a value that reproduces the measured  $2\nu\beta\beta$ -decay half-lives. Also the particle-hole coupling parameter can be fixed by observables.

The "ab initio" methods are a recent and promising line of development. All nucleons

are taken as degrees of freedom and interactions are fitted from the data involving nucleons or small nucleon systems. These approaches are currently limited by the availability of computing power. However, the recent results within the NSM for light isotopes (101) and the  $0\nu\beta\beta$ -decay candidate <sup>48</sup>Ca are encouraging (102).

All approaches miss certain features. Naively one expects the lack of configurations underestimates the NME, while the lack of correlations overestimates them, which is what the distribution in Fig. 4 seems to confirm. There is hope that the calculations will converge as their respective shortcomings are overcome by future improvements. We refer the readers to the authoritative nuclear physics review in Ref. (85), which discusses those attempts in detail.

The uncertainties in the nuclear matrix elements are difficult to quantify. Some effects would shift all matrix elements, for example, the possible quenching of  $g_A$  (see Sec. 3.3); while others are only applicable to certain models, such as the particle-particle coupling within QRPA. Although it is possible to study the effects by varying the nuclear model parameters (103), it is less clear how to quantify the shortcomings of the models in a systematic way. These desperately needed studies are underway as the associated uncertainties are expected to be larger than those from varying the model parameters. A multi-isotope  $0\nu\beta\beta$ -decay program would surely help quantify and understand the current discrepancies.

#### 3.3. Quenching

With the Gamov-Teller matrix element  $\mathcal{M}_{GT}$  the leading one in the light-neutrino exchange case, the nuclear matrix element is to a good approximation proportional to  $g_A^2$ , and  $T_{1/2}^{0\nu}$  is proportional to  $g_A^{-4}$ . Quenching denotes the reduction of  $g_A$  that is necessary to reproduce the observable quantities of nuclear decays (104), particularly  $\beta$  and  $2\nu\beta\beta$  decays; see Ref. (105) for a review. In addition, low-energy forward-angle charge-exchange reaction tests of the Ikeda sum rule confirm a reduced Gamov-Teller strength (106), as do the spectral measurements of forbidden  $\beta$  decays (107). A reduced  $g_A$  implies a longer  $T_{1/2}^{0\nu}$ , which is undesirable for experimental searches (96, 97, 108). Other alternative  $0\nu\beta\beta$ -decay mechanisms would also be affected by quenching, though possibly to a lesser extent as  $\mathcal{M}_{GT}$ may not be the leading element.

It is important to stress that there is no "theory" of quenching. The value of  $g_A$  is used as an adjustment to bring observations in agreement with calculations. When the strength of the Gamov-Teller operator needs to be reduced, one reduces the axial coupling constant from its free nucleon value of 1.27. Possible origins of quenching are nuclear-medium effects, many-body currents, or the inherent shortcomings of the nuclear many-body models. A possibly important observation is that  $\beta$  and  $2\nu\beta\beta$  decays have energy scales of order MeV, i.e. much smaller than the  $0\nu\beta\beta$  scale of order 100 MeV. Low-energy processes may require more quenching as the missing particle-hole excitations in the models may shift the Gamow-Teller strength to higher energies. Thus, less or no quenching might be needed in  $0\nu\beta\beta$ decay. However, conflicting statements in the literature exist. The dependence of quenching on the nuclear calculations can be demonstrated by analyzing the  $2\nu\beta\beta$  electron-energy spectra (109), which allows the extraction of the sub-leading higher-order contributions to the matrix elements (110).

Non-nucleon degrees of freedom or many-nucleon currents may also shed light on the issue (111, 112, 113). In  $\beta$  and  $2\nu\beta\beta$  decays, long-range pion exchange reduces the matrix elements significantly, whereas a reduction of only 10-30% was observed in  $0\nu\beta\beta$  decay (as

pion exchange contributes less at higher momenta). There are also indications that muon capture on nuclei requires less quenching, which again implies an energy dependence of the effect.

To sum up, recent studies indicate that there is less quenching necessary (not more than 20-30%) in processes with large momentum transfer such as  $0\nu\beta\beta$  decays. This reduction would correspond to an increase of  $T_{1/2}^{0\nu}$  by a factor of about 2-3. However, there is not yet consensus in the literature on this issue, and further experimental inputs and improvements in the calculations are desperately needed.

#### 3.4. Experimental Tests of the Nuclear Matrix Elements

Hadronic charge-exchange reactions, whose transition matrix elements<sup>5</sup> (related to the products of two beta-decay Gamow-Teller matrix elements) can be accessed through reactions in the  $\beta^-$  and  $\beta^+$  directions (114), provide a good test for the matrix elements in  $2\nu\beta\beta$ decay. The neutrinoless mode and its NME problem can benefit from such nuclear structure measurements. For instance, the determination of the neutron occupancies in (p, t)two-nucleon transfer experiments (115) has significantly influenced the QRPA calculations of the NMEs (116). One is normally interested in the Gamow-Teller operators, and has to choose reactions with small momentum transfer at the forward angles. By properly choosing the kinematics, charge-exchange reactions can also probe the transition strengths to the intermediate states beyond 1<sup>+</sup>, although no relative phase information can be accessed.

The NUMEN collaboration provides a new approach recently (117). The goal is to use heavy-ion-induced double charge-exchange reactions to test the second-order isospin response. Even at the forward angles, sizable momenta are transferred. Other similarities to  $0\nu\beta\beta$  decay include complex nuclear medium effects and off-shell intermediate states of the reaction<sup>6</sup>. The first measurements of the <sup>40</sup>Ca(<sup>18</sup>O,<sup>18</sup>Ne)<sup>40</sup>Ar reaction were performed (120) to demonstrate the experimental principle. Work is underway to probe reactions that involve the isotopes in  $0\nu\beta\beta$ -decay searches. Apart from various nuclear structure information, the quenching issue can also be addressed. The latter is also possible in muon-capture reactions (121).

#### 4. Experimental Design Criteria

The observables in direct searches of  $0\nu\beta\beta$  decay are the kinematic parameters of the two emitted electrons. A typical experiment measures the total energy (E) of the two electrons, and may have the capability of reconstructing the individual electron paths (tracking) to reject backgrounds based on event topology. The observed  $0\nu\beta\beta$ -decay signal is a monoenergetic peak at  $Q_{\beta\beta}$  as there are no antineutrinos emitted in the decay. Since  $Q_{\beta\beta}$  is well-measured, usually in high precision atomic traps, the signal search can be performed over a narrow energy window around  $Q_{\beta\beta}$ ; the width of this "region of interest" (ROI) is selected based on the energy resolution of the detector. The number of candidate events N

 $<sup>^{5}</sup>$ While the charge-exchange reactions are mediated by nuclear to the same spin, isospin and multipole operators. Thus, they can be used as tests of the weak interaction; in particular, as tests of the isospin response.

<sup>&</sup>lt;sup>6</sup>Measurements of the double Gamow-Teller giant resonance are suggested to have a linear correlation to the  $0\nu\beta\beta$ -decay matrix element (118); see however Ref. (119).

Isotope	Natural abundance (%)	$Q_{\beta\beta}$ (MeV)
<sup>48</sup> Ca	0.187	4.263
$^{76}\mathrm{Ge}$	7.8	2.039
$^{82}$ Se	8.7	2.998
$^{96}\mathrm{Zr}$	2.8	3.348
$^{100}\mathrm{Mo}$	9.8	3.035
$^{116}\mathrm{Cd}$	7.5	2.813
$^{130}\mathrm{Te}$	34.08	2.527
$^{136}\mathrm{Xe}$	8.9	2.459
$^{150}$ Nd	5.6	3.371

Table 1 Characteristics of commonly used  $\beta\beta$ -decay isotopes. The isotopic abundances are obtained from Ref. (122).

observed in the ROI is:

$$N = \ln(2) \frac{N_{\rm A}}{W} \left( \frac{a \varepsilon M t}{T_{1/2}^{0\nu}} \right),\tag{14}$$

where  $N_A$  is the Avogadro's number, W is molar mass of the source, a is the isotopic abundance of the parent isotope,  $\varepsilon$  is the detection efficiency of the signal in the ROI, and t is the measurement time. The last factor of this expression captures the choices that an experimenter can make in designing an experiment.

The sensitivity to the half-life obviously would depend on the total number of counts in the ROI, some of which may be background events:

$$(T_{1/2}^{0\nu}) \propto \begin{cases} a \, M \, \varepsilon \, t & \text{background free,} \\ a \, \varepsilon \, \sqrt{\frac{M \, t}{B \, \Delta E}} & \text{with background,} \end{cases}$$
(15)

where  $\Delta E$  is the detector energy resolution, and B is the background index, normalized to the width of the ROI, source mass, and measurement time, e.g. in units of (keV kg y)<sup>-1</sup>. This expression shows clearly the advantage of a background-free experiment, as the  $T_{1/2}^{0\nu}$ sensitivity would scale linearly with t as opposed to  $\sqrt{t}$  in the presence of backgrounds. In this section, we will discuss some of the design considerations in a  $0\nu\beta\beta$ -decay experiment, including the choice of isotopes, sources of backgrounds, as well as their mitigation and elimination.

#### 4.1. Isotope Choices

There are 35 isotopes capable of  $\beta\beta$  decay (123), but not all of them are suitable as a candidate isotope for direct searches of  $0\nu\beta\beta$  decays. Table 4.1 lists the characteristics of some of the isotopes that have been deployed in experiments. Given Eq. (15), an ideal isotope should have a high isotopic abundance (large *a*), can be deployed in large quantity (large *M*) as high resolution detectors (small  $\Delta E$ ) under low-background conditions (small *B*). Unfortunately, such an isotope does not exist and experimenters have to make design choices to optimize a subset of these parameters.

The most critical consideration is the potential sources of backgrounds. An irreducible background to  $0\nu\beta\beta$ -decay search is the  $2\nu\beta\beta$ -decay electrons; they are indistinguishable

from those in the  $0\nu\beta\beta$ -decay mode in the ROI. One way to mitigate this background is to deploy an isotope with a long  $2\nu\beta\beta$ -decay half-life. The ratio of the  $0\nu\beta\beta$ -decay signal to the  $2\nu\beta\beta$ -decay background, S/B, is approximately (14):

$$\frac{S}{B} \propto \left(\frac{Q_{\beta\beta}}{\Delta E}\right)^6 \frac{T_{1/2}^{2\nu}}{T_{1/2}^{0\nu}},\tag{16}$$

which indicates the importance of an excellent detector energy resolution for isotopes that have shorter  $2\nu\beta\beta$ -decay half-lives.

Primordial radioisotopes from the U and Th chains are ubiquitous in the detector construction materials. The most troublesome one is  $^{208}$ Tl. Its 2615-keV  $\gamma$ -ray line lies above  $Q_{\beta\beta}$  for a number of  $\beta\beta$ -decay isotopes, and can deposit energy extraneously within the ROI. Another problematic background comes from <sup>222</sup>Rn, whose progeny <sup>214</sup>Bi emits a  $\beta$  electron with an energy up to 3270 keV. An ideal  $0\nu\beta\beta$ -decay isotope candidate would have a  $Q_{\beta\beta}$  high enough to avoid these backgrounds.

The detection efficiency of the  $0\nu\beta\beta$ -decay signal can be significantly enhanced if the source material is integrated as the detector medium. As the path lengths of the two signal electrons are much shorter than the size of the active medium in such a coalesced configuration, calorimetry with excellent energy resolution is possible. When the source material is external to the detector, the probability of at least one of the two electrons escaping detection or with degraded energy increases due to self-absorption. The main advantage of this external-source configuration is the possibility of superior tracking and effective background rejection, but at the expense of energy resolution.

To reduce the cost of an experiment, an ideal source material should be readily available in its natural form and the candidate isotope within it should have a high natural abundance. The cost of isotope enrichment typically depends on the isotopic abundance of the starting material—the higher the natural abundance, the lower the cost. If the natural abundance is high enough, isotope enrichment may be unnecessary as has been demonstrated in the case of <sup>130</sup>Te (124). Reference (12) provides a succinct summary of the enrichment of  $\beta\beta$ -decay isotopes.

#### 4.2. Backgrounds

The  $T_{1/2}^{0\nu}$  discovery potential would shrink substantially in the scenario of a non-vanishing background index. For the next generation of experiments to reach a discovery potential of  $T_{1/2}^{0\nu}\sim 10^{28}$  y, an extremely stringent background index of <0.1 count/(FWHM t y), where FWHM is the full width at half maximum of the detector resolution at  $Q_{\beta\beta}$ , is necessary. The readers are referred to a comprehensive review of backgrounds in sensitive underground experiments in Refs. (125, 126). The following is a brief introduction.

As we have discussed above, a careful choice of target isotope and detector technology could diminish the impact of the irreducible  $2\nu\beta\beta$ -decay background on the discovery potential. Similarly for the omnipresent solar neutrinos, their impact can be mitigated by a high mass loading of the decaying isotope in the target medium to improve the ratio of the signal to the neutrino-electron elastic scattering background. This is particularly important for large (kilotonne scale) liquid scintillator detectors.

In  $0\nu\beta\beta$ -decay experiments, there are several types of backgrounds that can be controlled through careful design and vigilant implementation. Trace amount of radioisotopes from the natural U and Th chains must be kept to a minimum in any materials close to active detector volume. Other pervasive natural radioactivities, such as <sup>3</sup>H, <sup>14</sup>C and <sup>40</sup>K, have lower decay energies and do not impinge on  $0\nu\beta\beta$ -decay searches. The techniques to produce radiopure materials for mechanical support are constantly being explored and refined; for example, electroformed copper and alloys (127, 128), and polymers (129). Radioassay results from prior generations of low-background experiments (130, 131, 132) are now readily accessible as online databases (133) to aid the material selection process for future experiments. Even when intrinsically radiopure construction materials have been identified, extreme care to maintain their cleanliness is essential. For example, exposure to <sup>222</sup>Rn would result in increased  $\alpha$  and  $\beta$  emitter backgrounds on the surface or in the bulk of the unprotected components.

Natural radioactivities far away from the active detector volume, including  $\gamma$  rays from the primordial chains and neutrons from  $(\alpha, n)$  reactions originated from the rock wall of the underground laboratory, can be blocked by passive shielding with clean lead or copper, water or liquid cryogen. The latter two options may also allow the shielding medium to serve as an active veto to reject cosmic rays.

Cosmic-ray muons ( $\mu$ ) can induce several types of backgrounds in a  $0\nu\beta\beta$ -decay experiment. For experiments at deep underground laboratories, prompt muon interactions in the detectors do not usually pose any background concerns. These interactions typically deposit a large amount of energy and can be vetoed easily. The activation of long-lived isotopes and the production of secondary neutrons are the main worries. Muons can induce these backgrounds via different mechanisms:  $\mu^-$  capture in nuclei (134, 135, 136);  $\mu$ -nucleon quasi-elastic scattering; electromagnetic showers; and photo-neutron production through virtual photon exchange. High-energy neutrons produced in inelastic neutron scattering  $(n, n'\gamma)$  are also a source of background in  $0\nu\beta\beta$ -decay experiments (137, 138).

Numerous theoretical and experimental studies have been performed to determine the production yield of these radioisotopes in materials commonly used in dark matter and  $\beta\beta$ -decay searches have been exposed to cosmic rays at or above the Earth's surface; see e.g. Refs. (139, 140, 141, 142) on target materials, and Refs. (143, 144, 145) on construction materials. There are two strategies to mitigate these activated backgrounds: to minimize the exposure to cosmic rays on surface and to let the materials "cool down" underground after such exposure. However, it would be impractical to wait for certain long-lived radioisotopes to decay to an acceptable activity.

The backgrounds from cosmogenic production of radioisotopes in situ during the experiment are difficult to identify as their decays could occur long after the initial muons. Although this is an irreducible background, its impacts can be mitigated by simply deploying the experiment at a greater depth. This type of backgrounds is of particular concern to experiments in which the  $\beta\beta$ -decay isotopes are dissolved in a large volume of host medium (e.g. liquid scintillator (146)) given the large mass and the broad energy spectrum of the activated products. Experiments with tracking or event position reconstruction capabilities can reject these backgrounds by temporal and spatial correlations; see e.g. Ref. (147).

#### 4.3. Detection Strategies

As with any search for new physics, the primary goal of the detector design is to discriminate between signal and backgrounds effectively while maintaining high signal detection efficiency. The most common way to achieve this discrimination is via energy resolution, which is generally intrinsic to the detection medium. For the next generation of experi-

ments, it will also be essential to maximize the discovery potential. This means actively showing that any observed signal is not only consistent with the expected  $0\nu\beta\beta$ -decay signal but also inconsistent with the measured backgrounds. The pitfall of relying on energy alone to make a discovery claim is illustrated by Ref. (148).

Neutrinoless double-beta decay has a characteristic event topology with the emission of two ~MeV electrons. Low-density-gas tracking detectors can in principle resolve the two electron tracks, leaving only the irreducible background from  $2\nu\beta\beta$  decay. For detectors with higher density, such as discrete detectors or liquid scintillator detectors, these electrons deposit their energy within a few millimeters, allowing a less powerful but still useful discrimination between "compact" signal-like events and  $\gamma$  rays, which are likely to scatter and deposit energy at multiple sites. The difference may be resolved through discriminating between the "single-site" and "multi-site" events by pulse-shape discrimination or reconstructed event topology, depending on the position resolution, as well as the size and type of a given detector. Some detectors are capable of particle discrimination through multiple detection channels, e.g. scintillation and ionization. This could allow for the identification of  $\alpha$  backgrounds.

Timing is yet another key variable for distinguishing signal from backgrounds. For example, in the aforementioned <sup>222</sup>Rn chain, the particularly troublesome <sup>214</sup>Bi progeny decays in coincidence with <sup>214</sup>Po  $\alpha$  decay, which has a 160- $\mu$ s half-life. For some detectors, this timing coincidence can be used to identify <sup>214</sup>Bi decays both in the bulk material and on the surfaces.

The spatial distribution of background events can be quite different from that of the signal events. The  $0\nu\beta\beta$ -decay events will be uniformly distributed throughout the source material, as will background events from  $2\nu\beta\beta$  decay and other uniformly distributed radioactive sources. However, additional backgrounds will come from the mechanical support materials and localized detector components. Background events will be concentrated close to those non-active materials. In experiments with discrete detectors, each detector may serve as a veto for other detectors in the system; multiple-scattered background  $\gamma$  rays or  $\beta\gamma$  decays are likely to deposit energy in more than one detector. In monolithic detectors, these background events may be rejected by an optimized fiducial volume cut. This configuration also allows the measurement of these backgrounds with high statistics, which can in turn be used as a constraint in the  $0\nu\beta\beta$ -decay analysis.

Many experiments use multiple variables to distinguish between signal and backgrounds. While this can be accomplished with hard cuts or a multi-dimensional fit, another option is to create an optimized discriminator variable based on machine learning techniques. In future searches, deep learning methods may also be applied to the problem of signal-tobackground optimization (149).

Another technique that can distinguish  $0\nu\beta\beta$  decay from all backgrounds other than  $2\nu\beta\beta$  decay is the identification of the decay daughter on an event-by-event basis. The prototypical isotope for this technique is <sup>136</sup>Xe (150). The  $\beta\beta$  decay of <sup>136</sup>Xe results in an ionized Ba daughter. This has been an intriguing system, with efforts by both the nEXO (151, 152) and NEXT (153) collaborations to identify single Ba ions with high efficiency. This technique still presents significant challenges to implementation, but the implication for positive identification of a  $\beta\beta$  decay and the background rejection capabilities are significant enough to motivate continued development for deployment in future experiments.

Table 2  $T_{1/2}^{0\nu}$  and  $\langle m_{\beta\beta} \rangle$  limits (90% C.L.) from the most recent measurements, sorted by the mass number. The  $\langle m_{\beta\beta} \rangle$  limits are listed as reported in refereed publications. Other unpublished preliminary results are described in the text.

Isotope	$T_{1/2}^{0\nu} (\times 10^{25} \text{ y})$	$\langle m_{\beta\beta} \rangle ~(\mathrm{eV})$	Experiment	Reference
$^{48}$ Ca	$> 5.8 \times 10^{-3}$	< 3.5 - 22	ELEGANT-IV	(157)
$^{76}\mathrm{Ge}$	> 8.0	< 0.12 - 0.26	GERDA	(158)
	> 1.9	< 0.24 - 0.52	Majorana Demonstrator	(159)
$^{82}$ Se	$> 3.6 \times 10^{-2}$	< 0.89 - 2.43	NEMO-3	(160)
$^{96}\mathrm{Zr}$	$> 9.2 \times 10^{-4}$	< 7.2 - 19.5	NEMO-3	(161)
$^{100}\mathrm{Mo}$	$> 1.1 \times 10^{-1}$	< 0.33 - 0.62	NEMO-3	(162)
$^{116}\mathrm{Cd}$	$> 1.0 \times 10^{-2}$	< 1.4 - 2.5	NEMO-3	(163)
$^{128}$ Te	$> 1.1 \times 10^{-2}$	_		(164)
$^{130}\mathrm{Te}$	> 1.5	< 0.11 - 0.52	CUORE	(124)
$^{136}$ Xe	> 10.7	< 0.061 - 0.165	KamLAND-Zen	(165)
	> 1.8	< 0.15 - 0.40	EXO-200	(166)
$^{150}\mathrm{Nd}$	$> 2.0 \times 10^{-3}$	< 1.6 - 5.3	NEMO-3	(167)

#### 5. The Experimental Program

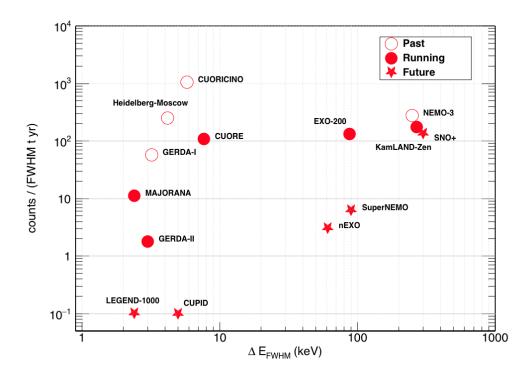
Since the first direct searches for  $0\nu\beta\beta$  decays (154, 155, 156) in the 1960s, the experiments have grown from deploying grams to hundreds of kilograms of decay isotopes. As these detectors become more sophisticated—from reducing the overall backgrounds to improving the signal detection efficiency—the  $T_{1/2}^{0\nu}$  limit has also improved from  $\lesssim 10^{20}$  y to  $\gtrsim 10^{26}$  y.

Much experimental progress has been made since the publication of the last  $0\nu\beta\beta$ -decay review in this Annual Review series (14). Table 2 summarizes the current lower limits in  $T_{1/2}^{0\nu}$ and  $\langle m_{\beta\beta} \rangle$  for the different  $\beta\beta$ -decay isotopes. It should be kept in mind that there are many possible mechanisms for  $0\nu\beta\beta$  decay (Sec. 2.3); only the  $\langle m_{\beta\beta} \rangle$  limits in the light-neutrino model are summarized in the table. Figure 5 shows two influential detector parameters (Eq. 15), energy resolution and background index, for some of the past, current and future experiments. We have witnessed a tremendous amount of progress in background reduction, but formidable challenges to improve further lie ahead. In the rest of this section, we will discuss the detector technologies and the experimental program that are being pursued for the discovery of  $0\nu\beta\beta$ -decay.

#### 5.1. Semiconductors

Among the different semiconductor detector technologies, <sup>76</sup>Ge-enriched high-purity germanium (HPGe) detectors are one of the most auspicious for scaling to a tonne-scale experiment. The advent of using HPGe detectors in  $\gamma$ -ray spectroscopy and the network of commercial manufacturers have propelled this technology to a mature state. Other semiconductor technologies, e.g. CdZnTe (168) or a recent idea of a complementary metaloxide-semiconductor (CMOS) pixel array (169), are still in an early feasibility study stage and are unlikely to be realized as a next-generation tonne-scale experiment.

There are several advantages of using HPGe detectors in  $0\nu\beta\beta$ -decay searches. They



#### Figure 5

The background index as a function of full-width-at-half-maximum energy resolution for selected past, current and future experiments with <sup>76</sup>Ge, <sup>100</sup>Mo, <sup>130</sup>Te, and <sup>136</sup>Xe as target. Note that large homogeneous detectors like SNO+, KamLAND-Zen, and nEXO are not well characterized by a single background index.

are intrinsically clean as impurities are removed in the detector crystal growing process. They can be fabricated with <sup>76</sup>Ge-enriched materials; this source-as-detector configuration enhances the signal detection efficiency. They have superior energy resolution; in fact, an energy resolution of 0.12% (FWHM) at  $Q_{\beta\beta}$  has been attained (159). However, HPGe detectors must be fabricated and installed individually, which complicates the scaling up to a larger array.

There have been a number of advances in HPGe detector design since the last generation of <sup>76</sup>Ge experiments, Heidelberg-Moscow (170) and IGEX (171). The current generation of experiments—GERDA (172) and MAJORANA DEMONSTRATOR (173)—uses point-contacttype HPGe detectors (174, 175) that have good discrimination power between single-site signal and multi-site background events. These detectors also have very low capacitance, allowing sensitive probe of new physics, such as dark matter searches, at energies much lower than  $Q_{\beta\beta}$  (176).

**5.1.1.** <sup>76</sup>**Ge: GERDA.** The GERmanium Detector Array (GERDA) experiment (172) is located at the Laboratori Nazionali del Gran Sasso (LNGS) in LAquila, Italy. Bare 86%-enriched <sup>76</sup>Ge HPGe detectors are immersed in a liquid-argon cryostat to minimize the amount of nearby mechanical components and high-Z shielding. In its first phase, GERDA-

I, 17.8 kg of the enriched coaxial detectors from the Heidelberg-Moscow and IGEX experiments were initially deployed, and were augmented by 3.63 kg in five "Broad Energy Ge" (BEGe) p-type point-contact detectors about halfway through data taking. After accumulating an exposure of 21.6 kg y of data from late 2011 to mid-2013, the GERDA-I results (177) refuted the controversial claim of a  $4.2\sigma$  significance of observing  $0\nu\beta\beta$  decay in <sup>76</sup>Ge (148). An upgrade (178) prior to the second phase GERDA-II improved the radioactivity backgrounds and their rejection, as well as increasing the total enriched detector mass to 35.8 kg, out of which BEGe detectors comprised 20 kg. The background improvements include the installation of a scintillating nylon shroud to shield the detectors from <sup>42</sup>K in the liquid argon; <sup>42</sup>K is a progeny of <sup>42</sup>Ar and has a maximum  $\beta$  energy of 3525 keV (179).

An efficient active veto, coupled with effective pulse-shape discrimination algorithms (180, 181) to reject multi-site and  $\alpha$  background events enabled GERDA-II to achieve an unprecedentedly low background index of  $(1.0^{+0.6}_{-0.4}) \times 10^{-3}$  count/(keV kg y) (158). Combining the results from both phases, GERDA achieved a lower limit of  $T^{0\nu}_{1/2}$  at 8.0 ×  $10^{25}$  y (90% C.L.). The median sensitivity assuming null signal was  $5.8 \times 10^{25}$  y.

In mid-2018, further improvements to the scintillation-light detection efficiency and the overall performance of the HPGe detectors were implemented. The collaboration installed five enriched "inverted coax point-contact" (ICPC) detectors (182) with a total mass of 9 kg; these ICPC detectors are a promising candidate for future <sup>76</sup>Ge  $0\nu\beta\beta$ -decay experiments.

**5.1.2.** <sup>76</sup>**Ge**: MAJORANA DEMONSTRATOR. The MAJORANA DEMONSTRATOR (MJD) experiment (173) is operating 29.7 kg of 88%-enriched <sup>76</sup>Ge and 14.4 kg of natural p-type point-contact detectors at the 4850-ft level of the Sanford Underground Research Facility (183) in Lead, SD, USA.

Unlike the GERDA experiment, the MJD experiment opted for a traditional arrangement that the detectors are installed in two copper vacuum cryostats, which are encapsulated in a graded shield consisting of layers of copper, lead, an active muon veto, polyethylene and borated polyethylene. The whole setup is enclosed in a radon exclusion box. The experiment relied on using ultra-clean materials and process control (184) to reach the background objectives. For example, the copper used in the cryostat, small parts near the detectors and the innermost copper shield were electroformed (127) and machined in the underground cleanroom to prevent contamination and cosmogenic activation.

The MJD experiment has been taking data since 2015 when only the first of two cryostats was populated with enriched detectors and the construction of the graded shield was just beginning. The construction was fully complete by early 2017. The collaboration has released the  $0\nu\beta\beta$ -decay search results for these different experimental configurations. With an integrated exposure of 26 kg y in the latest data release, the MJD collaboration obtained a lower limit of  $T_{1/2}^{0\nu}$  at  $2.7 \times 10^{25}$  y (90% C.L.) with the median sensitivity of  $4.8 \times 10^{25}$  y (185). The measured energy resolution is  $2.53 \pm 0.08$  keV (FWHM), and the background index in the lowest-background experimental configuration is  $(4.7 \pm 0.8) \times 10^{-3}$  count/(keV kg y). Similar to the GERDA analysis, pulse-shape discrimination techniques to identify and reject multi-site events (186) and  $\alpha$  backgrounds (187) were implemented.

**5.1.3.** <sup>76</sup>**Ge: LEGEND.** The GERDA and MJD results have demonstrated the technical feasibility to build a large-scale <sup>76</sup>Ge-based  $0\nu\beta\beta$ -decay experiment with ultra-low background and superior energy resolution. The Large Enriched Germanium Experiment for

Neutrinoless double-beta Decay (LEGEND) collaboration was recently formed to pursue a tonne-scale  $^{76}$ Ge-based experiment (188). The project will combine the strengths of the two operating experiments—low-Z shielding and scintillating veto for background suppression from GERDA, and ultra-pure materials and components from MJD—to attempt a  $T_{1/2}^{0\nu}$  discovery sensitivity of  $\sim 10^{28}$  y in a phased program.

In the first phase, LEGEND-200, the GERDA experimental infrastructure at LNGS will be modified and repurposed to accommodate up to about 200 kg of <sup>76</sup>Ge-enriched detectors. The  $T_{1/2}^{0\nu}$  discovery potential for LEGEND-200 is expected to be  $\sim 10^{27}$  y with a background index of 0.6 count/(FWHM t y), a factor of  $\sim 5$  reduction from that in GERDA. As of this writing, LEGEND-200 has been nearly fully funded and the operation is anticipated to start in 2021. To reach the ultimate discovery potential at  $T_{1/2}^{0\nu} \sim 10^{28}$  y, the background index in the 1,000 kg of detectors in the subsequent phase, LEGEND-1000, needs to be further reduced to  $\leq 0.1 \text{ count}/(\text{FWHM t y})$ .

#### 5.2. Bolometers

The bolometric technique was first proposed for  $0\nu\beta\beta$ -decay search in 1984 (189). Bolometers are cryogenic calorimeters that operate at temperatures of ~10 mK. An absorber is connected to a low-temperature thermal bath via a weak thermal link, and the temperature is read out by a sensitive thermometer.

Bolometer absorbers can be grown from a wide variety of materials, including multiple  $\beta\beta$ -decay isotopes. Examples of these crystals include TeO<sub>2</sub> (natural or enriched in <sup>130</sup>Te), <sup>116</sup>CdWO<sub>4</sub>, Zn<sup>82</sup>Se, <sup>40</sup>Ca<sup>100</sup>MoO<sub>4</sub>, Zn<sup>100</sup>MoO<sub>4</sub>, and Li<sup>100</sup>MoO<sub>4</sub>. Like semiconductor detectors, crystalline bolometers can be intrinsically low in radioactivity because of the crystal growth process. The readers are referred to a comprehensive review of the use of bolometers in  $\beta\beta$ -decay experiments in Ref. (190).

The typical rise in temperature is of the order of ~0.1 mK per MeV of deposited energy. Highly sensitive thermometers such as neutron-transmutation-doped (NTD) germanium or silicon, transition edge sensors (TES), metallic magnetic calorimeters (MMC), and kinetic inductance detectors (KID) are used for reading out such minuscule temperature changes. The NTD Ge thermistors are the most widely used in  $0\nu\beta\beta$ -decay searches. In future bolometer-based experiments, the TES and KID devices will become more important as they can be used to detect the Cherenkov or scintillation light due to radioactive backgrounds in the crystals; thus, allowing the associated event to be rejected.

Excellent counting statistics in the phonon channel imply that bolometers should have comparable energy resolution to semiconductor detectors. They are inherently segmented arrays of crystals, like the semiconductor detectors, and therefore do not benefit dramatically from self shielding as detector size increases. The challenge of working at extreme low temperature increases the technical difficulty of building large detectors.

**5.2.1.** <sup>130</sup>**Te: CUORE.** The Cryogenic Underground Observatory for Rare Events (CUORE) experiment is located at LNGS. It consists of a close-packed array of 988  $5 \times 5 \times 5$  cm<sup>3</sup>, 750-g TeO<sub>2</sub> absorber crystals arranged into 19 towers and cooled to 7 mK by a powerful dilution refrigerator. Like the MiDBD and Cuoricino (191), and CUORE-0 (192) experiments that preceded it, the CUORE experiment uses unenriched Te, taking advantage of the large natural abundance of <sup>130</sup>Te (193). The absorbers are instrumented with NTD Ge thermistors that are read out continuously. Each crystal is also outfitted with

a heater for thermal gain stabilization, and further calibration is provided by  $\gamma$ -ray sources deployed between the towers. The array is surrounded by layers of  $\gamma$ -ray and neutron shielding, including low-background ancient Roman lead shields in the cryogenic volume. Additional lead, borated polyethylene, and boric acid are located outside the cryostat for additional shielding.

The first  $0\nu\beta\beta$ -decay search results from the CUORE experiment, based on two month-long runs for a total exposure of 24.0 kg y of <sup>130</sup>Te, set a limit of  $T_{1/2}^{0\nu} >$  $1.3 \times 10^{25}$  y (90% C.L.) with the median sensitivity of  $7.0 \times 10^{24}$  y (124). In combination with the previous results from Cuoricino and CUORE-0, the limit becomes  $T_{1/2}^{0\nu} > 1.5 \times 10^{25}$  y (90% C.L.). The experiment has achieved an energy resolution of  $7.7 \pm$ 0.5 keV (FWHM), or 0.30%, at  $Q_{\beta\beta}$  and a background of  $0.014 \pm 0.002$  count/(keV kg y). The projected sensitivity of the CUORE experiment is  $9 \times 10^{25}$  y after five years of running (194).

**5.2.2.**  ${}^{82}$ **Se**/ ${}^{100}$ **Mo**/ ${}^{130}$ **Te: CUPID.** While the CUORE detector reads out a single energy signal and therefore has minimal background discrimination capabilities, the CUORE Upgrade with Particle IDentification (CUPID) collaboration is exploring bolometer development to improve background rejection through active particle discrimination (195), particularly the rejection of the dominant  $\alpha$  backgrounds in CUORE (196). One approach is to detect the small Cherenkov-light signal in TeO<sub>2</sub> (197). The use of  ${}^{130}$ Te-enriched bolometers would further extend the reach of this CUPID configuration.

Another approach is to deploy scintillating bolometers, such as the Zn<sup>82</sup>Se crystals in CUPID-0 (198), or the Zn<sup>100</sup>MoO<sub>4</sub> and Li<sub>2</sub><sup>100</sup>MoO<sub>4</sub> crystals in the LUMINEU experiment (199, 200). CUPID-Mo, an experiment evolved from LUMINEU, has been running twenty <sup>100</sup>Mo-enriched 0.2-kg Li<sub>2</sub><sup>100</sup>MoO<sub>4</sub> crystals in the cryogenic setup of the EDELWEISS dark matter experiment at Laboratoire Souterrain de Modane (LSM) in the Fréjus Tunnel near Modane, France (200). Additional detectors will be deployed in the CUPID-0 setup at LNGS in 2019. The outcome of these research and development efforts will decide the best technology for the tonne-scale CUPID program that has the goals of a background index of ~0.1 count/ROI t y and  $T_{1/2}^{0\nu} > 10^{27}$  y (201).

**5.2.3.** <sup>100</sup>**Mo: AMORE.** The Advanced Molybdenum based Rare process Experiment (AMORE) is a <sup>100</sup>Mo-based experiment at the Yangyang Underground Laboratory (Y2L) in South Korea. It comprises calcium molybdate scintillating crystals that are depleted to ~0.002% in <sup>48</sup>Ca but enriched to ~95% in <sup>100</sup>Mo (202). Metallic magnetic calorimeter sensors are used to read out the phonon signals. One of the two MMC sensors on each crystal is coupled to a gold film on a germanium wafer. The phonons generated from the light absorbed in the wafer are collected by the gold film and measured by the attached sensor via a superconducting quantum interference device (SQUID). AMORE-Pilot, the pilot phase of the project, has been operatince 2015. AMORE-I and AMORE-II, the next phases of the project with ~5 kg of <sup>48</sup>depl. Ca<sup>100</sup>MoO<sub>4</sub> crystals and ~200 kg of <sup>100</sup>Mo-based crystals, are projected to reach a  $T_{1/2}^{0\nu}$  sensitivity of ~10<sup>25</sup> y and ~5 × 10<sup>26</sup> y, respectively (203).

#### 5.3. Time Projection Chambers

The time projection chamber (TPC) is an attractive detector technology for  $0\nu\beta\beta$ -decay searches because of a combination of mass scalability and access to multiple background

discrimination variables. A TPC takes advantage of a detection medium that produces two energy channels: ionization and scintillation. The combination of these two signals allows the reconstruction of event topology, position, and energy. The ionization-to-scintillation ratio provides convenient particle discrimination between  $\alpha$  particles (high recombination leading to low ionization to scintillation) and  $\gamma$  rays or  $\beta$  electrons (low recombination leading to relatively high ionization to scintillation). For  $0\nu\beta\beta$ -decay searches, <sup>136</sup>Xe-enriched xenon is a convenient source and detection medium. Xenon TPCs can be built for both gas and liquid phases. By operating high-pressure gas-phase xenon TPCs in electroluminescent mode, an energy resolution of better than 0.5% FWHM at  $Q_{\beta\beta}$  can be achieved (204).

Liquid-phase xenon TPCs offer maximum source density. Two-phase liquid-xenon detectors are popular for dark matter searches. These experiments—LUX-ZEPLIN (205) and XENON-nT (206) that are under construction, and the future DARWIN (207) project might have the capability to search for  $0\nu\beta\beta$  decay. In fact, DARWIN aims at a  $T_{1/2}^{0\nu}$ sensitivity of  $8.5 \times 10^{27}$  y (90% C.L.) for a natural xenon exposure of 140 t y, which is comparable to dedicated tonne-scale  $0\nu\beta\beta$ -decay experiments.

Rather than optimizing for a low energy threshold as in dark matter detectors, liquidphase xenon TPCs for  $0\nu\beta\beta$ -decay searches are optimized for low-radioactive-background construction and energy resolution, resulting in the choice of single-phase detectors. The achievable energy resolution is somewhat worse than that of the gas-phase detectors. While scattering prevents the resolution of the two  $\beta$  tracks, multi-site background and spatial distribution discrimination work well with position resolution achievable at the few-mm level.

**5.3.1.** <sup>136</sup>Xe: **EXO-200**. EXO-200 (208), a prototype of the Enriched Xenon Observatory (EXO) project, was located at the Waste Isolation Pilot Plant near Carlsbad, NM, USA. The cylindrical single-phase liquid-xenon TPC was filled with an active mass of 110 kg of xenon, enriched to 80.6% in <sup>136</sup>Xe, at a temperature of 167 K (208). EXO-200 employed a central cathode with detector planes at both ends consisting of crossed-wire grids for ionization collection and large-area avalanche photodiodes for scintillation collection. The low-mass copper vessel for xenon containment was surrounded by HFE-700 cooling and shielding fluid within a double-walled copper cryostat, which was in turn inside 25 cm of low-background lead shielding with an active muon veto. An extensive screening program was undertaken to select detector materials (130, 131). In addition, EXO-200 analysis employs a multi-dimensional approach to background discrimination, including spatial and topological information, as well as particle discrimination.

EXO-200 data taking proceeded in two phases. Phase I began taking data with enriched xenon in 2011 and reported the first observation of  $2\nu\beta\beta$  decay in <sup>136</sup>Xe (209). EXO-200 has produced a precision measurement of the  $2\nu\beta\beta$ -decay half-life, demonstrating the power of the liquid-xenon TPC technique (210). Phase I ended because of an unrelated fire and radiation release at the experimental site in early 2014. The experiment was upgraded with a radon suppression system and low-noise electronics. Data taking restarted for Phase II in 2016 and completed in 2018. The first results from Phase II gave a  $T_{1/2}^{0\nu}$  limit of  $1.8 \times 10^{25}$  y (90% C.L.) (166). The current EXO-200 detector performance displays energy resolution of 2.90% (FWHM) at  $Q_{\beta\beta}$  and a background index of  $(1.6 \pm 0.2) \times 10^{-3}$  /(keV kg y) in the  $\pm 2\sigma$  ROI. Final analysis of the full EXO-200 dataset is in progress.

**5.3.2.** <sup>136</sup>Xe: **nEXO**. nEXO is a planned tonne-scale single-phase liquid-xenon TPC based on the success of EXO-200 (211). The TPC will contain 5000 kg of xenon enriched to 90% in <sup>136</sup>Xe. With lower noise silicon photomultipliers (SiPMs) for scintillation collection, the expected energy resolution will be 2.4% (FWHM) at  $Q_{\beta\beta}$ . Multiple underground locations for hosting the nEXO experiment have been studied, including the SNOLAB Cryopit (212). The projected  $T_{1/2}^{0\nu}$  sensitivity for the experiment is approximately  $10^{28}$  y with a  $3\sigma$  discovery potential of 5.7 ×  $10^{27}$  y (213). At this sensitivity and with the projected energy resolution, the  $2\nu\beta\beta$ -decay background is negligible. The power of this detector comes from having a large monolithic source volume, good energy resolution, and the background discrimination capabilities of a TPC. The low-background materials and construction techniques needed to achieve this sensitivity are not beyond what has already been demonstrated by current experiments.

**5.3.3.** <sup>136</sup>**Xe: NEXT.** The Neutrino Experiment with a Xenon TPC (NEXT) is a planned high-pressure gas-phase xenon TPC that employs amplification via electroluminescence to achieve an energy resolution of <1% (FWHM) at  $Q_{\beta\beta}$  (214). NEXT-100, which will deploy 100 kg of enriched xenon at 15 bar, will be located at the Laboratorio Subterráneo de Canfranc (LSC) in Spain. At this pressure, individual  $\beta$  tracks can be resolved, including increased energy deposition at the end of the track where the electron becomes non-relativistic. This distinctive topological signature for  $\beta\beta$ -decay events can be used to reject other sources of background.

An array of photomultiplier tubes (PMTs) detects both the primary scintillation light and the secondary scintillation light to reconstruct the event energy, and a second array of SiPMs located near the amplification region is used for track reconstruction. Tracking allows background rejection through the identification of individual  $\beta$  energy depositions in the detector. Initial studies estimate that a signal efficiency of 28% and a background rate of  $4 \times 10^{-4}$  count/(keV kg y) are achievable. The NEXT-100 detector is projected to reach a  $T_{1/2}^{0\nu}$  sensitivity of  $2.8 \times 10^{25}$  y (90% C.L.) after three years of running.

**5.3.4.** <sup>136</sup>Xe: PandaX-III. The Particle and Astrophysical Xenon Experiment III (PandaX-III), located at the China Jinping Underground Laboratory II (CJPL-II), is a high-pressure gas-phase TPC for  $0\nu\beta\beta$ -decay search in <sup>136</sup>Xe (215). Its first phase will feature one 200-kg TPC module operated at a pressure of 10 bar. The next phase will comprise five upgraded modules, bringing the experiment to tonne scale. Charges are read out by microbulk micromegas (MM) modules (216) that line the end caps of the cylindrical vessel. The expected energy resolution and background index for the 200-kg module are 3% (FWHM) at  $Q_{\beta\beta}$  and  $\sim 10^{-4}$  count/(keV kg y) in the ROI, respectively. The projected  $T_{1/2}^{0\nu}$  sensitivity is  $10^{26}$  y after three years of running. With an improved energy resolution of 1% (FWHM) and a lower background index of  $\sim 10^{-5}$  count/(keV kg y), the tonne-scale PandaX-III would reach a  $T_{1/2}^{0\nu}$  sensitivity of  $10^{27}$  y after three years.

#### 5.4. Organic Scintillators

Although organic scintillators do not have superior energy resolution, their main appeal as a  $0\nu\beta\beta$ -decay detector is the mass scalability. Unlike other  $0\nu\beta\beta$ -decay experiments with solid targets, contaminants in the liquid scintillator may be removed online. The  $\beta\beta$ -decay isotope can be removed during circulation as well, allowing possible systematic checks of

rate scaling in the event of a discovery.

There are typically two components in liquid scintillators: solvents that form the bulk, and fluors with an emission spectrum that better matches the response of the photodetectors as a dopant. The popular choices of solvents in previous large-scale neutrino experiments were pseudocumene and dodecane, e.g. KamLAND used a 20:80 by volume mix of the two solvents. A solvent that is gaining popularity in recent years is linear alkylbenzene (LAB) (217). This solvent has a high flash point, low toxicity, high compatibility with most materials, and low cost. A common choice for fluor in  $\beta\beta$ -decay experiments is PPO (2,5-diphenyloxazole). Both KamLAND-Zen (<sup>136</sup>Xe) and SNO+ (<sup>130</sup>Te) experiments use this wavelength-shifting agent.

As we discussed in Sec. 4.2, the irreducible background of solar neutrinos scattering off atomic electrons is problematic for large liquid scintillator detectors. These elastic scattering events have strong directionality and are correlated to the Sun's direction. The key to mitigate this background is to separate the directional Cherenkov light emitted by the relativistic electrons from the isotropic scintillation light that has a much higher intensity. In bench measurements, the CHESS (218) and FlatDot (219) experiments have recently demonstrated the separability of the prompt Cherenkov and the delayed scintillation light through timing in LAB-based scintillators. These encouraging results could lead to the realization of much larger detectors for  $0\nu\beta\beta$ -decay searches, such as the proposed 50kilotonne THEIA detector (220).

5.4.1. <sup>136</sup>Xe: KamLAND-Zen and KamLAND2-Zen. Using the KamLAND ("Kamioka Liquid scintillator AntiNeutrino Detector") infrastructure at the Kamioka Observatory in the Gifu prefecture in Japan, the KamLAND-Zen ("Zero neutrino") experiment searches for  $0\nu\beta\beta$  decay in <sup>136</sup>Xe. Various amounts of <sup>136</sup>Xe, enriched to 90%, were at different times loaded in a liquid scintillator cocktail of 82% decane and 18% pseudocumene by volume, along with 2.7 g/l of PPO as fluor. This xenon-loaded liquid scintillator (Xe-LS) is contained in a 25-µm-thick nylon "mini-balloon," suspended in liquid scintillator at the center of the 13-m-diameter main balloon. The main balloon is installed in a 18-m-diameter stainless steel spherical vessel, which is filled with a non-scintillating buffer oil. On the vessel, 1,879 17-inch and 20-inch PMTs, combined to a photocathode coverage of 34%, are mounted. A 3.2-kt cylindrical water-Cherenkov detector outside the containment vessel serves as a muon veto.

In phase I of KamLAND-Zen 400, 320 kg of enriched xenon was loaded. A dominant background from <sup>110m</sup>Ag  $\beta$  decay, believed to be the fallout from the Fukushima incident in 2011, limited the sensitivity of the experiment (221). The Xe-LS was subsequently purified over 1.5 years and the contamination was reduced by an order of magnitude successfully prior to the commencement of phase II. Various event selection criteria, including Bi-Po time coincidence and a fudicial volume limited to the radial distance of 2 m from the center of the detector, were used to improve the signal-to-noise ratio in the signal region of interest. With 380 kg of enriched xenon and a total exposure of 504 kg y in phase II, the KamLAND-Zen 400 experiment obtained a  $T_{1/2}^{0\nu}$  lower limit of  $1.07 \times 10^{26}$  y (90% C.L.) and a median sensitivity of  $5.6 \times 10^{25}$  y (165).

Detailed background studies in phase II identified contaminations on the surface of the mini-balloon, as well as residual <sup>110m</sup>Ag in the liquid scintillator. An arduous effort to purify the liquid scintillator and to remake the balloon ensued at the end of phase-II running. The collaboration has completed the installation of a new mini-balloon, and will load 750 kg of

enriched xenon in this new phase of KamLAND-Zen 800 experiment imminently.

In the longer term, the KamLAND-Zen collaboration plans to deploy over a tonne of enriched xenon and to reduce the  $2\nu\beta\beta$ -decay background in the signal region of interest by improving the detector resolution in the KamLAND2-Zen experiment. The research and development of various strategies to increase the amount of detected scintillation light—from increasing the light yield with a different liquid scintillator, to increasing the light concentrators and improving the detection efficiency with PMTs that have higher quantum efficiency—are being conducted. Background reduction and rejection studies, involving the development of new techniques in <sup>10</sup>C rejection and the fabrication of a scintillating mini-balloon, are in progress as well. If the goal to improve the energy resolution by a factor of two were reached, KamLAND2-Zen may reach a  $T_{1/2}^{0\nu}$  sensitivity of  $\sim 2 \times 10^{27}$  y after five years of running.

5.4.2. <sup>96</sup>Zr: ZICOS. The Zirconium COmplex in liquid Scintillator (ZICOS) experiment (222) is a new effort to dissolve a high concentration of tetrakis (isopropyl acetoacetato) zirconium (Zr(iprac)<sub>4</sub>) in liquid scintillator. The collaboration is investigating the properties of the liquid scintillator, including the ability to separate the Cherenkov and scintillation light from <sup>208</sup>Tl  $\beta - \gamma$  decay. Preliminary design studies indicate that ~45 kg of <sup>96</sup>Zr enriched to 50% can potentially reach a  $T_{1/2}^{0\nu}$  lower limit of  $2 \times 10^{26}$  y; the ability to reject <sup>208</sup>Tl  $\beta - \gamma$  background in situ would improve the limit to ~10<sup>27</sup> y.

#### 5.5. Inorganic Scintillators

With a high  $Q_{\beta\beta}$  of 4.27 MeV, inorganic CaF<sub>2</sub> scintillators have been receiving interests from experimenters since the early days of  $0\nu\beta\beta$ -decay searches. The  $\beta\beta$ -decay isotope <sup>48</sup>Ca is amalgamated in the scintillator crystal growing process. The primary background in a <sup>48</sup>Ca experiment is no longer the 2615-keV  $\gamma$  ray from <sup>208</sup>Tl; instead, the more penetrating  $\gamma$  rays from  $(n, \gamma)$  radiative capture in the containment vessel and the rock surrounding the crystals are the most significant (223). These high-energy  $\gamma$  rays can either be shielded by passive shielding or identified by a an active veto, or both. The most challenging aspect of a <sup>48</sup>Ca experiment is to find a cost effective process to enrich the isotope, whose natural abundance is only 0.187%. A recent table-top experiment has demonstrated a significant enrichment ratio using multi-channel counter-current electrophoresis (224); this breakthrough has the promise to produce significant quantities of <sup>48</sup>Ca at a much lower cost than other traditional enrichment techniques.

5.5.1. <sup>48</sup>Ca: CANDLES. The CANDLES series (225) of  $0\nu\beta\beta$ -decay searches in <sup>48</sup>Ca is being carried out at the Kamioka Observatory. In the latest CANDLES-III setup, 96 natural CaF<sub>2</sub> scintillator crystals with a total mass of 305 kg are suspended from the roof of a 2 m<sup>3</sup> liquid scintillator vessel. Scintillation light from both the inorganic crystals and the liquid scintillator is observed by 62 PMTs via light pipes. The PMTs are mounted in a 3m diameter, 4-m tall cylindrical water tank. The experiment recently reported preliminary results from 131 live days of data (224). Contamination from Th up to ~60  $\mu$ Bq/kg was observed in some of the crystals. For those crystals with a Th contamination of <10  $\mu$ Bq/kg, there is no candidate event in the signal region of interest, resulting in a  $T_{1/2}^{0\nu}$  lower limit of  $6.2 \times 10^{22}$  y (90% C.L.) and a median sensitivity of  $3.6 \times 10^{22}$  y.

#### 5.6. Tracking Calorimeters

Tracking calorimeters take a multi-layered detection approach. Rather than distributing the source throughout the detector volume, tracking calorimeters like NEMO-3 (226) and SuperNEMO (49) use a thin foil of source material in the center of a sandwich configuration, surrounded first by a low-pressure gas tracking layer to track the two  $\beta$  particles and then a calorimetric layer to measure the energy. This type of detectors provides superior topological information and is the only detector technology capable of measuring the opening angle between the two  $\beta$ s—one observable that can distinguish certain underlying mechanisms for  $0\nu\beta\beta$  decay (Sec. 2.3). In addition, many different isotopes can be formed into foils and studied in the same detector configuration. Background discrimination is excellent, but the thin source foils are difficult to scale up to large exposure.

5.6.1. <sup>82</sup>Se and others: SuperNEMO. SuperNEMO (227, 228) is a next-generation detector based on the technology demonstrated by NEMO-3 (226), which successfully studied multiple  $0\nu\beta\beta$  isotopes including <sup>100</sup>Mo. The NEMO program is unique in that the  $\beta\beta$ decay source material is distinct from the detection medium, allowing multiple isotopes to be studied with a single detector configuration. A demonstrator module for SuperNEMO is under construction at the Laboratoire Souterrain de Modane. This module contains 6.3 kg of <sup>82</sup>Se in 34 foils, surrounded by a tracking detector made up of drift cells operating in Geiger mode. Operating in a magnetic field of 25 G, the tracking detector allows for the identification of the two  $\beta$  particles for both background rejection and the measurement of angular correlations. The tracking detector is surrounded on four sides by calorimetry planes consisting of blocks of scintillator read out by PMTs. The planned energy resolution of the detector is 4% (FWHM) at 3 MeV, the  $Q_{\beta\beta}$  of <sup>82</sup>Se. The demonstrator module will reach a  $T_{1/2}^{0\nu}$  sensitivity of >5.85 × 10<sup>24</sup> y (90% C.L.) after 2.5 years of running. For a full SuperNEMO detector consisting of 20 modules, the sensitivity to the half-life of <sup>82</sup>Se is projected to be  $1.2 \times 10^{26}$  y.

#### 6. Conclusions

We have described the most recent theoretical and experimental development in  $0\nu\beta\beta$  decay. If discovered, this lepton-number-violating process would have profound implications for our understanding of the evolution of the Universe and the fundamental theory of elementary particles.

In the light-neutrino exchange mechanism, neutrino mass limits approaching the projected mass-scale sensitivity of the KATRIN experiment are around the corner. Tests of the inverted-ordering regime are crucial for the standard neutrino paradigm, and those in the range of normal ordering are even more so. Beyond the light-neutrino regime, there are various plausible mechanisms spanning a multitude of energy scales, including those accessible at present and future colliders, that could mediate  $0\nu\beta\beta$  decay. This implies interesting tests of the mechanisms and investigations of the "inverse problem" of the decay, i.e. identifying the origin of the decay once it is observed. The nuclear and hadronic aspects of  $0\nu\beta\beta$  decay remain the complications for precise physics extraction from an experimental limit or a possible signal. In the development of new theoretical approaches, new aspects of these problems are being routinely discovered. These are signs of a vibrant field, and give hope that those uncertainties will become much smaller in the near future.

On the experimental side, this is an exciting time to search for  $0\nu\beta\beta$  decay, the only

realistic direct probe for lepton-number violation. Since the first direct searches in the 1960s, the  $T_{1/2}^{0\nu}$  limit has improved by six orders of magnitude, reaching  $\gtrsim 10^{26}$  y in the current generation of experiments. These experiments feature the deployment of different  $\beta\beta$ -decay isotopes and detector technologies, enabling numerous advancements in isotope preparation, clean-material development, radioactivity mitigation, signal detection, and analysis.

Well-motivated half-life predictions are within experimental reach. The next-generation of  $0\nu\beta\beta$ -decay searches has the potential of a discovery at  $T_{1/2}^{0\nu}$  exceeding  $10^{28}$  y. To realize this goal, these experiments will have to be able to achieve the formidable background index of  $\leq 0.1 \text{ count}/(\text{FWHM t y})$  in a robust tonne-scale detector that is expected to operate with a high duty cycle for a decade or longer. Despite these challenges, international teams are spearheading efforts to mount at least one of these experiments projecting to reach the intermediate  $T_{1/2}^{0\nu}$  discovery potential of  $\sim 10^{27}$  y in the coming decade.

#### **DISCLOSURE STATEMENT**

The authors are not aware of any affiliations, memberships, funding, or financial holdings that might be perceived as affecting the objectivity of this review.

#### ACKNOWLEDGMENTS

We thank Brian Fujikawa, Wick Haxton, Martin Hirsch, and Tadafumi Kishimoto for helpful discussions. We are grateful for Ralph Massarczyk's help in producing Fig. 5. MD is partially supported by the U.S. Department of Energy (DOE), Office of Science, Office of Nuclear Physics under Award No. de-sc0014517 to Drexel University. WR is supported by the DFG with grant RO 2516/7-1 in the Heisenberg Programme. Lawrence Berkeley National Laboratory (LBNL) is operated by The Regents of the University of California (UC) for the U.S. DOE under Federal Prime Agreement DE-AC02-05CH11231.

#### LITERATURE CITED

- 1. Fukuda Y, et al. Phys. Rev. Lett. 81:1562 (1998)
- 2. Ahmad QR, et al. Phys. Rev. Lett. 89:011301 (2002)
- 3. Eguchi K, et al. Phys. Rev. Lett. 90:021802 (2003)
- 4. Kajita T. Rev. Mod. Phys. 88:030501 (2016)
- 5. McDonald AB. Rev. Mod. Phys. 88:030502 (2016)
- 6. Majorana E. Nuovo Cim. 14:171 (1937)
- 7. Schechter J, Valle JWF. Phys. Rev. D25:2951 (1982)
- 8. Goeppert-Mayer M. Phys. Rev. 48:512 (1935)
- 9. Inghram MG, Reynolds JH. Phys. Rev. 78:822 (1950)
- 10. Elliott SR, Hahn AA, Moe MK. Phys. Rev. Lett. 59:2020 (1987)
- 11. Moe M. Ann. Rev. Nucl. Part. Sci. 64:247 (2014)
- 12. Saakyan R. Ann. Rev. Nucl. Part. Sci. 63:503 (2013)
- 13. Moe M, Vogel P. Ann. Rev. Nucl. Part. Sci. 44:247 (1994)
- 14. Elliott SR, Vogel P. Ann. Rev. Nucl. Part. Sci. 52:115 (2002)
- 15. Rodejohann W. Int. J. Mod. Phys. E20:1833 (2011)
- 16. Dell'Oro S, Marcocci S, Viel M, Vissani F. Adv. High Energy Phys. 2016:2162659 (2016)
- 17. Kotila J, Iachello F. Phys. Rev. C85:034316 (2012)
- 18. Stoica S, Mirea M. Phys. Rev. C88:037303 (2013)
- 19. Baha Balantekin A, Kayser B. Ann. Rev. Nucl. Part. Sci. 68:313 (2018)
- 30 Dolinski et al.

- Parno D. Talk at XXVIII International Conference on Neutrino Physics and Astrophysics, 4-9 June 2018, Heidelberg, Germany (https://doi.org/10.5281/zenodo.1287933)
- Gastaldo L. Talk at XXVIII International Conference on Neutrino Physics and Astrophysics, 4-9 June 2018, Heidelberg, Germany (https://doi.org/10.5281/zenodo.1286949)
- 22. Lattanzi M, Gerbino M. Front.in Phys. 5:70 (2018)
- 23. Aghanim N, et al. arXiv:1807.06209 [astro-ph.CO] (2018)
- 24. Sprenger T, et al. arXiv:1801.08331 [astro-ph.CO] (2018)
- 25. Brinckmann T, et al. arXiv:1808.05955 [astro-ph.CO] (2018)
- 26. Ashtari Esfahani A, et al. J. Phys. G44:054004 (2017)
- 27. Pascoli S, Petcov ST. Phys. Lett. B544:239 (2002)
- 28. Esteban I, et al. arXiv:1811.05487 [hep-ph] (2018)
- 29. Hannestad S, Schwetz T. JCAP 1611:035 (2016)
- 30. Schwetz T, et al. arXiv:1703.04585 [astro-ph.CO] (2017)
- 31. Gariazzo S, et al. JCAP1803:011 (2018)
- 32. Caldwell A, Merle A, Schulz O, Totzauer M. Phys. Rev. D96:073001 (2017)
- 33. Agostini M, Benato G, Detwiler J. Phys. Rev. D96:053001 (2017)
- 34. Ge SF, Rodejohann W, Zuber K. Phys. Rev. D<br/>96:055019 $\left(2017\right)$
- Maltoni M. Talk at XXVIII International Conference on Neutrino Physics and Astrophysics, 4-9 June 2018, Heidelberg, Germany (https://doi.org/10.5281/zenodo.1287015)
- 36. Giunti C, Lasserre T arXiv:1901.08330 [hep-ph] (2019)
- 37. Helo JC, Hirsch M, Ota T.  $J\!H\!E\!P$ 06:006 (2016)
- 38. Keung WY, Senjanovic G. Phys. Rev. Lett. 50:1427 (1983)
- Helo JC, Hirsch M, Kovalenko S. Phys. Rev. D89:073005 (2014), [Erratum: Phys. Rev.D93,no.9,099902(2016)]
- 40. Antusch S, Cazzato E, Fischer O. Int. J. Mod. Phys. A32:1750078 (2017)
- 41. Nemevek M, Nesti F, Popara G. Phys. Rev. D97:115018 (2018)
- 42. Lindner M, Queiroz FS, Rodejohann W, Yaguna CE. JHEP 06:140 (2016)
- 43. Biswal SS, Dev PSB. Phys. Rev. D95:115031 (2017)
- 44. Deppisch FF, Bhupal Dev PS, Pilaftsis A. New J. Phys. 17:075019 (2015)
- 45. Cai Y, Han T, Li T, Ruiz R. Front. in Phys. 6:40 (2018)
- 46. Hirsch M, Klapdor-Kleingrothaus HV, Panella O. Phys. Lett. B374:7 (1996)
- 47. Barry J, Rodejohann W. JHEP 09:153 (2013)
- 48. Cirigliano V, et al. JHEP 12:097 (2018)
- 49. Arnold R, et al. Eur. Phys. J. C70:927 (2010)
- 50. Helo JC, Hirsch M, Pas H, Kovalenko SG. Phys. Rev. D88:073011 (2013)
- 51. Peng T, Ramsey-Musolf MJ, Winslow P. Phys. Rev. D93:093002 (2016)
- 52. Frere JM, Hambye T, Vertongen G. JHEP 01:051 (2009)
- 53. Deppisch FF, Harz J, Hirsch M. Phys. Rev. Lett. 112:221601 (2014)
- 54. Duerr M, Lindner M, Merle A. JHEP 06:091 (2011)
- 55. Pas H, Hirsch M, Klapdor-Kleingrothaus HV, Kovalenko SG. Phys. Lett. B498:35 (2001)
- 56. Graf L, Deppisch FF, Iachello F, Kotila J. Phys. Rev. D98:095023 (2018)
- 57. Deppisch FF, Hirsch M, Pas H. J. Phys. G39:124007 (2012)
- 58. Meroni A, Petcov ST, Simkovic F. JHEP 02:025 (2013)
- Gonzlez M, Hirsch M, Kovalenko SG. Phys. Rev. D93:013017 (2016), [Erratum: Phys. Rev.D97,no.9,099907(2018)]
- 60. Mahajan N. Phys. Rev. Lett. 112:031804 (2014)
- 61. Arbelez C, Gonzlez M, Kovalenko S, Hirsch M. Phys. Rev. D96:015010 (2017)
- 62. Gonzlez M, Hirsch M, Kovalenko S. Phys. Rev. D97:115005 (2018)
- 63. Cirigliano V, et al. JHEP 12:082 (2017)
- Arbelez C, Gonzlez M, Hirsch M, Kovalenko S. Phys. Rev. D94:096014 (2016), [Erratum: Phys. Rev.D97,no.9,099904(2018)]

www.annualreviews.org • Neutrinoless Double-Beta Decay 31

- 65. Long AJ, Lunardini C, Sabancilar E. JCAP 1408:038 (2014)
- 66. Berryman JM, de Gouva A, Kelly KJ, Schmitt M. Phys. Rev. D98:016009 (2018)
- 67. Yoshimura M. Phys. Lett. B699:123 (2011)
- 68. Rosen SP. Phys. Rev. Lett. 48:842 (1982)
- 69. Rodejohann W, Xu XJ, Yaguna CE. JHEP 05:024 (2017)
- 70. Dib CO, Kim CS. Phys. Rev. D92:093009 (2015)
- 71. Winter RG. Phys. Rev. 100:142 (1955)
- 72. Bernabeu J, De Rujula A, Jarlskog C. Nucl. Phys. B223:15 (1983)
- 73. Eliseev SA, Novikov YuN, Blaum K. J. Phys. G39:124003 (2012)
- 74. Eliseev S, Novikov YN, Blaum K. Annalen Phys. 525:707 (2013)
- 75. Graesser ML. JHEP 08:099 (2017)
- 76. Cirigliano V, Dekens W, Graesser M, Mereghetti E. Phys. Lett. B769:460 (2017)
- 77. Prezeau G, Ramsey-Musolf M, Vogel P. Phys. Rev. D68:034016 (2003)
- 78. Nicholson A, et al. PoS LATTICE2016:017 (2016)
- 79. Shanahan PE, et al. Phys. Rev. Lett. 119:062003 $\left(2017\right)$
- 80. Nicholson A, et al. Phys. Rev. Lett. 121:172501 (2018)
- 81. Faessler A, Kovalenko S, Simkovic F, Schwieger J. Phys. Rev. Lett. 78:183 (1997)
- 82. Simkovic F, Pantis G, Vergados JD, Faessler A. Phys. Rev. C60:055502 (1999)
- 83. Cirigliano V, et al. Phys. Rev. Lett. 120:202001 (2018)
- 84. Wang LJ, Engel J, Yao JM. Phys. Rev. C98:031301 (2018)
- 85. Engel J, Menendez J. Rept. Prog. Phys. 80:046301 (2017)
- 86. Vergados JD, Ejiri H, Simkovic F. Rept. Prog. Phys. 75:106301 (2012)
- 87. Vergados JD, Ejiri H, Simkovic F. Int. J. Mod. Phys. E25:1630007 (2016)
- 88. Rodriguez TR, Martinez-Pinedo G. Phys. Rev. Lett. 105:252503 (2010)
- 89. Lopez Vaquero N, Rodriguez TR, Egido JL. Phys. Rev. Lett. 111:142501 (2013)
- 90. Yao JM, et al. Phys. Rev. C91:024316 (2015)
- 91. Rath PK, et al. Phys. Rev. C82:064310 (2010)
- 92. Menendez J, Poves A, Caurier E, Nowacki F. Nucl. Phys. A818:139 (2009)
- 93. Horoi M, Neacsu A. Phys. Rev. C93:024308 (2016)
- 94. Iwata Y, et al. Phys. Rev. Lett. 116:112502 (2016), [Erratum: Phys. Rev. Lett.117,no.17,179902(2016)]
- 95. Barea J, Iachello F. Phys. Rev. C79:044301 (2009)
- 96. Barea J, Kotila J, Iachello F. Phys. Rev. C87:014315 (2013)
- 97. Barea J, Kotila J, Iachello F. Phys. Rev. C91:034304 (2015)
- 98. Fang DL, Faessler A, Simkovic F. Phys. Rev. C92:044301 (2015)
- 99. Mustonen MT, Engel J. Phys. Rev. C87:064302 (2013)
- 100. Jokiniemi L, Ejiri H, Frekers D, Suhonen J. Phys. Rev. C98:024608 (2018)
- 101. Pastore S, et al. Phys. Rev. C97:014606 (2018)
- 102. Yao JM, et al. Phys. Rev. C98:054311 (2018)
- 103. Faessler A, et al. Phys. Rev. D79:053001 (2009)
- 104. Deppisch FF, Suhonen J. Phys. Rev. C94:055501 (2016)
- 105. Suhonen J. Front. in Phys. 5:55 (2017)
- 106. Frekers D, Puppe P, Thies JH, Ejiri H. Nucl. Phys. A916:219 (2013)
- 107. Bodenstein-Dresler L, et al. arXiv:1806.02254 [nucl-ex] (2018)
- 108. Dell'Oro S, Marcocci S, Vissani F. Phys. Rev. D90:033005 (2014)
- 109. Gando A, et al. arXiv:1901.03871 [hep-ex] (2019)
- 110. Simkovic F, Dvornicky R, Stefanik D, Faessler A. Phys. Rev. C97:034315 (2018)
- 111. Menendez J, Gazit D, Schwenk A. Phys. Rev. Lett. 107:062501 (2011)
- 112. Engel J, Simkovic F, Vogel P. Phys. Rev. C89:064308 (2014)
- 113. Ekstrom A, et al. Phys. Rev. Lett. 113:262504 (2014)
- 114. Frekers D, Alanssari M. Eur. Phys. J. A54:177 (2018)

- 115. Freeman SJ, et al. Phys. Rev. C75:051301 (2007)
- 116. Menendez J, Poves A, Caurier E, Nowacki F. Phys. Rev. C80:048501 (2009)
- 117. Cappuzzello F, et al.  $Eur.\ Phys.\ J.$  A54:72 (2018)
- 118. Shimizu N, Menendez J, Yako K. Phys. Rev. Lett. 120:142502 (2018)
- 119. Simkovic F, Smetana A, Vogel P arXiv:1808.05016 [nucl-th] (2018)
- 120. Cappuzzello F, et al. Eur. Phys. J. A51:145 (2015)
- 121. Hashim IH, et al. Phys. Rev. C97:014617 (2018)
- 122. Berglund M, Wieser ME. Pure Appl. Chem. 83:397 (2011)
- 123. Tretyak VI, Zdesenko YG. Atom. Data Nucl. Data Tabl. 80:83 (2002)
- 124. Alduino C, et al. Phys. Rev. Lett. 120:132501 (2018)
- 125. Heusser G. Ann. Rev. Nucl. Part. Sci. 45:543 (1995)
- 126. Formaggio JA, Martoff CJ. Ann. Rev. Nucl. Part. Sci. 54:361 (2004)
- 127. Hoppe EW, et al. Nucl. Instrum. Meth. A764:116 (2014)
- 128. Suriano AM, et al. AIP Conf. Proc. 1921:080001 (2018)
- 129. Majorovits B, et al. AIP Conf. Proc. 1921:090001 (2018)
- 130. Leonard DS, et al. Nucl. Instrum. Meth. A591:490  $\left(2008\right)$
- 131. Leonard DS, et al. Nucl. Instrum. Meth. A871:169 (2017)
- 132. Abgrall N, et al. Nucl. Instrum. Meth. A828:22 (2016)
- 133. Loach JC, et al. Nucl. Instrum. Meth. A839:6 $\left(2016\right)$
- 134. Suzuki T, Measday DF, Roalsvig JP. Phys. Rev. C35:2212 (1987)
- 135. Macdonald B, Diaz JA, Kaplan SN, Pyle RV. Phys. Rev. 139:B1253 (1965)
- 136. Heisinger B, et al. Earth Planet.Sci.Lett. 200:357 (2002)
- 137. Boswell MS, et al. Phys. Rev. C87:064607 (2013)
- 138. Negret A, Borcea C, Plompen AJM. Phys. Rev. C88:027601 (2013)
- 139. Wang BS, et al. Phys. Rev. C92:024620 (2015)
- 140. Baudis L, Kish A, Piastra F, Schumann M. Eur. Phys. J. C75:485 (2015)
- 141. Armengaud E, et al. Astropart. Phys. 91:51 (2017)
- 142. Ma JL, et al. Sci. China Phys. Mech. Astron. 62:11011 (2019)
- 143. Heisinger B, et al. Earth and Planet. Sci. Lett. 200:345 (2002)
- 144. Cebrián S. Int. J. Mod. Phys. A32:1743006 (2017)
- 145. Zhang C, Mei DM, Kudryavtsev VA, Fiorucci S. Astropart. Phys. 84:62 (2016)
- 146. Abe S, et al. Phys. Rev. C81:025807 (2010)
- 147. Albert JB, et al. JCAP 1604:029 (2016)
- 148. Klapdor-Kleingrothaus HV, Krivosheina IV, Dietz A, Chkvorets O. *Phys. Lett.* B586:198 (2004)
- 149. Renner J, et al. JINST 12:T01004 (2017)
- 150. Moe MK. Phys. Rev. C44:931 (1991)
- 151. Green M, et al. Phys. Rev. A 76:023404 (2007)
- 152. Chambers C, et al. arXiv:1806.10694 [physics.ins-det] (2018)
- 153. McDonald AD, et al. Phys. Rev. Lett. 120:132504 (2018)
- 154. der Mateosian E, Goldhaber M. Phys. Rev. 146:810 (1966)
- 155. Lazarenko VR, Luk'yanov SY. Soviet Physics JETP 22:521 (1966)
- 156. Fiorini E, et al. Phys. Lett. 25B:602 (1967)
- 157. Umehara S, et al. Phys. Rev. C78:058501 (2008)
- 158. Agostini M, et al. Phys. Rev. Lett. 120:132503 (2018)
- 159. Aalseth CE, et al. Phys. Rev. Lett. 120:132502 (2018)
- 160. Barabash AS, Brudanin VB. Phys. Atom. Nucl. 74:312 (2011)
- 161. Argyriades J, et al. Nucl. Phys. A847:168  $\left(2010\right)$
- 162. Arnold R, et al. Phys. Rev. D92:072011 (2015)
- 163. Arnold R, et al. Phys. Rev. D95:012007 (2017)
- 164. Arnaboldi C, et al. Phys. Lett. B557:167 (2003)

www.annualreviews.org • Neutrinoless Double-Beta Decay 33

- 165. Gando A, et al. Phys. Rev. Lett. 117:082503 (2016), [Addendum: Phys. Rev. Lett.117,no.10,109903(2016)]
- 166. Albert JB, et al. Phys. Rev. Lett. 120:072701 (2018)
- 167. Arnold R, et al. Phys. Rev. D94:072003 (2016)
- 168. Ebert J, et al. Phys. Rev. C94:024603 (2016)
- 169. Chavarria AE, Galbiati C, Li X, Rowlands JA. JINST 12:P03022 (2017)
- 170. Klapdor-Kleingrothaus HV, et al. Eur. Phys. J. A12:147 (2001)
- 171. Aalseth CE, et al. Phys. Rev. D65:092007 (2002)
- 172. Ackermann KH, et al. Eur. Phys. J. C73:2330 (2013)
- 173. Abgrall N, et al. Adv. High Energy Phys. 2014:365432 (2014)
- 174. Luke PN, Goulding FS, Madden NW, Pehl RH. IEEE Trans. Nucl. Sci. 36:926 (1989)
- 175. Barbeau PS, Collar JI, Tench O. JCAP 0709:009 (2007)
- 176. Abgrall N, et al. Phys. Rev. Lett. 118:161801 (2017)
- 177. Agostini M, et al. Phys. Rev. Lett. 111:122503 (2013)
- 178. Agostini M, et al. Eur. Phys. J. C78:388 (2018)
- 179. Lubashevskiy A, et al. Eur. Phys. J. C78:15 (2018)
- 180. Agostini M, et al. Eur. Phys. J. C73:2583 (2013)
- 181. Budjas D, et al. JINST 4:P10007 (2009)
- 182. Cooper R, et al. Nucl. Instrum. Meth. A665:25 (2011)
- 183. Lesko KT. Phys. Procedia 61:542 (2015)
- 184. Christofferson CD, et al. AIP Conf. Proc. 1921:060005 (2018)
- 185. Alvis SI, et al. arXiv:1902.02299 [nucl-ex] (2019)
- 186. Alvis SI, et al. arXiv:1901.05388 [physics.ins-det] (2019)
- 187. Gruszko J, et al. J. Phys. Conf. Ser. 888:012079 (2017)
- 188. Abgrall N, et al. AIP Conf. Proc. 1894:020027 (2017)
- 189. Fiorini E, Niinikoski TO. Nucl. Instrum. Meth. A224:83 (1984)
- 190. Poda D, Giuliani A. Int. J. Mod. Phys. A32:1743012 (2017)
- 191. Arnaboldi C, et al. Phys. Lett. B584:260 (2004)
- 192. Alduino C, et al. JINST 11:P07009 (2016)
- 193. Arnaboldi C, et al. Nucl. Instrum. Meth. A518:775 (2004)
- 194. Alduino C, et al. Eur. Phys. J. C77:532 (2017)
- 195. Artusa DR, et al. Phys. Lett. B767:321 (2017)
- 196. Wang G, et al. arXiv:1504.03599 [physics.ins-det] (2015)
- 197. Battistelli ES, et al. Eur. Phys. J. C75:353 (2015)
- 198. Azzolini O, et al. Phys. Rev. Lett. 120:232502 (2018)
- 199. Barabash AS, et al. Eur. Phys. J. C74:3133 (2014)
- 200. Poda DV. AIP Conf. Proc. 1894:020017 (2017)
- Ouellet J. Talk at XXVIII International Conference on Neutrino Physics and Astrophysics, 4-9 June 2018, Heidelberg, Germany (https://doi.org/10.5281/zenodo.1286904)
- 202. Lee JY, et al. IEEE Trans. Nucl. Sci. 65:2041 (2018)
- 203. Kim S. Talk at XXVIII International Conference on Neutrino Physics and Astrophysics, 4-9 June 2018, Heidelberg, Germany (https://doi.org/10.5281/zenodo.1300715)
- 204. Alvarez V, et al. JINST 7:T06001 (2012)
- 205. Akerib DS, et al. arXiv:1509.02910 [physics.ins-det] (2015)
- 206. Aprile E, Xenon Collaboration. 2017. In APS April Meeting Abstracts
- 207. Aalbers J, et al. JCAP 1611:017 (2016)
- 208. Auger M, et al. JINST 7:P05010 (2012)
- 209. Ackerman N, et al. Phys. Rev. Lett. 107:212501 (2011)
- 210. Albert JB, et al. Phys. Rev. C 89:015502 (2014)
- 211. Kharusi SA, et al. arXiv:1805.11142 [physics.ins-det] (2018)
- 212. Duncan F, Noble AJ, Sinclair D. Ann. Rev. Nucl. Part. Sci. 60:163 (2010)
- 34 Dolinski et al.

- 213. Albert JB, et al. Phys. Rev. C 97:065503 (2018)
- 214. Martin-Albo J, et al. JHEP 05:159 (2016)
- 215. Han K. 15th International Conference on Topics in Astroparticle and Underground Physics, 24-28 July, 2017, Sudbury, Canada
- 216. Andriamonje S, et al.  $J\!I\!NST$  5:P02001 (2010)
- 217. O'Keeffe HM, O'Sullivan E, Chen MC. Nucl. Instrum. Meth. A640:119 (2011)
- 218. Caravaca J, et al. Phys. Rev. C95:055801 (2017)
- 219. Gruszko J, et al. arXiv:1811.11144 [physics.ins-det] (2018)
- 220. Orebi Gann GD arXiv:1504.08284 [physics.ins-det] (2015)
- 221. Gando A, et al. Phys. Rev. Lett. 110:062502 (2013)
- 222. Fukuda Y. J. Phys. Conf. Ser. 718:062019 (2016)
- 223. Nakajima K, et al. Astropart. Phys. 100:54 (2018)
- 224. Kishimoto T. International Workshop on Double Beta Decay and Underground Science (DBD 2018), 21-23 October, 2018, Waikoloa, HI, USA
- 225. Umehara S, et al. Phys. Proceedia 61:283 (2015)
- 226. Arnold R, et al. Nucl. Instrum. Meth. A536:79 (2005)
- 227. Barabash AS, et al. Nucl. Instrum. Meth. A868:98 (2017)
- 228. Patrick C. International Workshop on Double Beta Decay and Underground Science (DBD 2018), 21-23 October, 2018, Waikoloa, HI, USA

 $www.annual reviews.org \bullet Neutrinoless \ Double-Beta \ Decay \qquad 35$