UC Davis UC Davis Previously Published Works

Title

The need of an environmental justice approach for wastewater based epidemiology for rural and disadvantaged communities: A review in California

Permalink

https://escholarship.org/uc/item/1d29z5kp

Authors

Medina, Clara Y Kadonsky, Krystin F Roman, Fernando A <u>et al.</u>

Publication Date

2022-06-01

DOI

10.1016/j.coesh.2022.100348

Copyright Information

This work is made available under the terms of a Creative Commons Attribution License, available at https://creativecommons.org/licenses/by/4.0/

Peer reviewed



Since January 2020 Elsevier has created a COVID-19 resource centre with free information in English and Mandarin on the novel coronavirus COVID-19. The COVID-19 resource centre is hosted on Elsevier Connect, the company's public news and information website.

Elsevier hereby grants permission to make all its COVID-19-related research that is available on the COVID-19 resource centre - including this research content - immediately available in PubMed Central and other publicly funded repositories, such as the WHO COVID database with rights for unrestricted research re-use and analyses in any form or by any means with acknowledgement of the original source. These permissions are granted for free by Elsevier for as long as the COVID-19 resource centre remains active.





The need of an environmental justice approach for wastewater based epidemiology for rural and disadvantaged communities: A review in California

Clara Y. Medina¹, Krystin F. Kadonsky¹, Fernando A. Roman Jr. ¹, Arianna Q. Tariqi¹, Ryan G. Sinclair², Patrick M. D'Aoust³, Robert Delatolla³, Heather N. Bischel⁴ and Colleen C. Naughton¹

Abstract

Amid the 2019 coronavirus disease pandemic (COVID-19), the scientific community has a responsibility to provide accessible public health resources within their communities. Wastewater based epidemiology (WBE) has been used to monitor community spread of the pandemic. The goal of this review was to evaluate the need for an environmental justice approach for COVID-19 WBE starting with the state of California in the United States. Methods included a review of the peer-reviewed literature, governmentprovided data, and news stories. As of June 2021, there were twelve universities, nine public dashboards, and 48 of 384 wastewater treatment plants monitoring wastewater for SARS-CoV-2 within California. The majority of wastewater monitoring in California has been conducted in the urban areas of Coastal and Southern California (34/48), with a lack of monitoring in more rural areas of Central (10/48) and Northern California (4/48). Similar to the access to COVID-19 clinical testing and vaccinations, there is a disparity in access to wastewater testing which can often provide an early warning system to outbreaks. This research demonstrates the need for an environmental justice approach and equity considerations when determining locations for environmental monitoring.

Addresses

¹ Department of Civil and Environmental Engineering, University of California Merced, Merced, CA, USA

 ² School of Public Health, Loma Linda University, Linda, California, USA
 ³ Department of Civil Engineering, University of Ottawa, Ottawa, Ontario, CA, USA

⁴ Department of Civil and Environmental Engineering, University of California Davis, Davis, CA, USA

Corresponding author: Naughton, Colleen C (cnaughton2@ucmerced.edu)

Current Opinion in Environmental Science & Health 2022, 27:100348

This review comes from a themed issue on Occupational Safety and Health 2022: COVID-19 in environment: Treatment, Infectivity, Monitoring, Estimation

Edited by Manish Kumar, Ryo Honda, Prosun Bhattacharya, Dan Snow and Payal Mazumder

For complete overview of the section, please refer to the article collection - Occupational Safety and Health 2022: COVID-19 in environment: Treatment, Infectivity, Monitoring, Estimation

https://doi.org/10.1016/j.coesh.2022.100348

2468-5844/© 2022 The Author(s). Published by Elsevier B.V. This is an open access article under the CC BY license (http://creativecommons.org/licenses/by/4.0/).

Keywords

Equity, SARS-CoV-2, COVID-19, Public health, Environmental surveillance, Geospatial analysis.

Introduction

Equitable access to environmental and public health resources is needed for the fairness and advancement of all groups. Both rural [1,2] and urban communities in the U.S [3,4]. experience COVID-19 disparities. The Center for Disease Control (CDC) published a report revealing populations at risk of COVID-19 infection, hospitalization, and death by race/ethnicity on July 16, 2021 [5]. Black or African American communities were 1.1 times at risk of contraction [6], 2.8 times at risk of hospitalization [7], and 2.0 times at risk for death [8]. American Indian or Alaska Native populations resulted in 1.7 times at risk of contraction [6], 3.4 times at risk of hospitalization [7], and 2.4 times at risk of death [8]. Hispanic/Latino communities were 1.9 times at risk of contraction [6], 2.8 times at risk of hospitalization [7], and 2.3 times at risk of death [8].

To further understand community transmission, scientists have turned to wastewater based epidemiology (WBE) [9]. WBE involves the examination of wastewater for traces of SARS-CoV-2 RNA, the virus that causes the COVID-19 disease, to analyze the prevalence of community viral load. WBE can serve as a lower cost tool to support individual testing in communities [10], and optimize resources within a specific testing site, such as a university campus [11]. One wastewater sample can represent the disease burden of hundreds and even millions of people depending on the location of the wastewater treatment sample (treatment facilities, pumping stations, manholes, and other sewer locations), and thus allow for more widespread, equitable, and less invasive testing [12]. Despite this ability, wastewater monitoring has not been deployed equitably globally, but primarily in high income countries like the U.S. [13]. Even within the U.S. there may be testing disparities similar to access to clinical testing and vaccinations [14].

The purpose of this review of California WBE efforts is to assess the need for an environmental justice approach to COVID-19 monitoring efforts. Environmental justice [15] is defined by the U.S. Environmental Protection Agency (EPA) as "... the fair treatment and meaningful involvement of all people regardless of race, color, national origin, or income with respect to the development, implementation and enforcement of environmental laws, regulations and policies". The pandemic has shed light on areas that need improvement within the nation's public health systems in both rural and urban communities. Equity of wastewater monitoring efforts for SARS-CoV-2 is a principal component to consider.

An environmental justice evaluation of California's COVID-19 wastewater monitoring efforts The COVIDPoops19 framework for the State of

The COVIDPoops19 framework for the State of California

The COVIDPoops19 global dashboard was created in 2020 from publicly-accessible data from six different data sources (literature searches, the COVID-19 WBE website, webinars, Google Form submissions, Twitter keyword searches, and Google keyword searches) [13]. The dashboard serves as a compilation of monitoring efforts of SARS-CoV-2 in wastewater to aid researchers and the public to identify where testing is occurring in their area. COVIDPoops19 literature and news sources were filtered on June 8, 2021 for this review.

After filtering the COVIDPoops19 dashboard data for the state of California, the site names, along with the corresponding latitude and longitude were extracted for each location. The data was then uploaded to ArcGIS Online as individual points portraying the known wastewater treatment plants (WWTPs) in California [16–23], the sites (universities and WWTPs) monitoring their wastewater for SARS-CoV-2 [24–39], and public dashboards [29] that display COVID-19 wastewater data.

In the state of California in June 2021, there were 384 wastewater treatment facilities and 48 (12.5%) of those facilities monitor SARS-CoV-2 in their influent wastewater [40]. There were 12 known universities publishing WBE efforts from their campuses and communities, along with nine public dashboards throughout the state displaying their public health efforts through wastewater monitoring in their local facilities.

Urban and rural review

A key component of equity is access for both rural and urban areas. Rural areas often lack access to health care and education resources [41]. In addition, rural areas typically consist of smaller treatment plants spread out between communities compared to urban areas, and this provides economic and logistical challenges to wastewater monitoring [42]. Initially rural areas were not hard hit by COVID-19 potentially due to the lower population densities, but eventually the pandemic spread to many of these areas and overloaded their limited hospital capacities [43]. Figure 1 displays the map of WWTPs in rural, urban, and frontier communities in California and those monitoring SARS-CoV-2 [46]. From the three layers, urban communities in California currently comprise 41 out of the 48 (85%) total WWTPs monitoring SARS-CoV-2 throughout the state. Rural communities comprise 7/48 (15%), and there are no wastewater treatment plants monitoring in frontier communities.

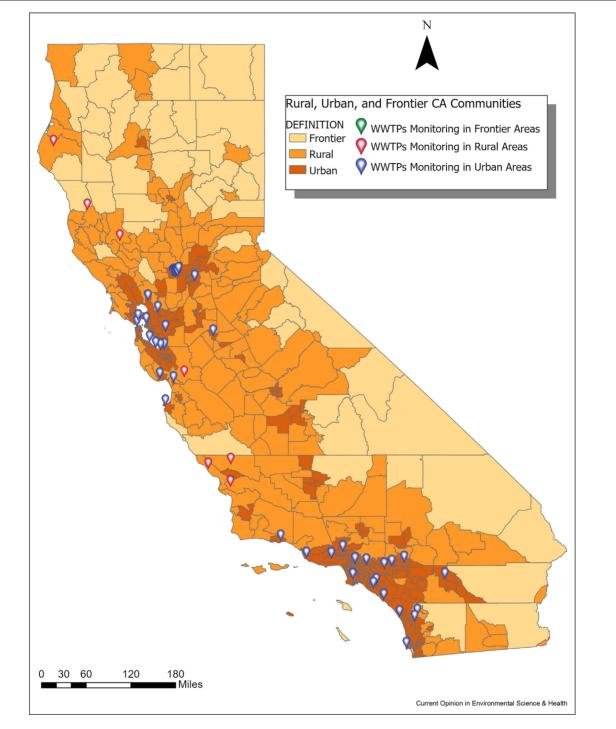
Regional equity of California's wastewater monitoring

In addition to rural and urban representation, regional equity must also be considered for states and country monitoring efforts. Figure 2 shows the WWTPs monitored for SARS-CoV-2 in California over the major regions of California (Central, Coastal, Southern, Northern) [44,48]. There are 10 WWTPs monitored in the Central region, 18 in the Coastal region, 16 in the Southern region, and four in the Northern region (see Figure 2).

The total treatment plants per region in California include: the North (79 treatment plants), South (75 treatment plants), Central (122 treatment plants), and Coastal (102 treatment plants) [44]. Central (10/122, 8.2%) and Northern California (4/79, 5.1%) lack access to COVID-19 wastewater monitoring efforts [44] compared to Coastal (18/102, 18%) and Southern (16/75, 21%) California (see Figure 2).

Map of WBE efforts over environmental justice layers in California

The California Office of Environmental Health Hazard Assessment (OEHHA) classifies Disadvantaged Communities (DAC) [45] as communities that may include, but are not limited to: "areas disproportionately affected by environmental pollution and other hazards that can lead to negative public health effects, exposure, or environmental degradation, and areas with concentrations of people that are of low-income, high unemployment, low levels of home ownership, high rent burden, sensitive populations, or low levels of educational attainment". A higher percentile value for a county signifies greater environmental, economic, and/or educational disparities. CalEnviroScreen [45] defines a DAC as the top 25% scoring areas with high levels of pollution and smaller populations. Figure 3 displays WWTPs in DACs [45] in California compared to the WWTPs monitoring for SARS-CoV-2 throughout the state.



Map of wastewater treatment plants monitored for SARS-CoV-2 in rural, urban, and frontier communities [46] in California.

There are 2022 DAC communities out of 8035 total communities throughout the state of California (25%) [45]. Out of the 48 WWTPs monitoring throughout California, 10 of them are located within DAC communities (21%) [45]. There are 90 total WWTPs located in DAC communities, and 10 of these are monitoring for

SARS-CoV-2 (11%) [45]. This indicates a lack of wastewater monitoring for SARS-CoV-2 within DACs located throughout the State of California. Comparatively, 38 treatment plants were monitoring in non-DACs of 294 non-DAC wastewater treatment plants (12.9%). Though the percent monitoring in DACs and



4 Occupational Safety and Health 2022: COVID-19 in environment: Treatment, Infectivity, Monitoring, Estimation

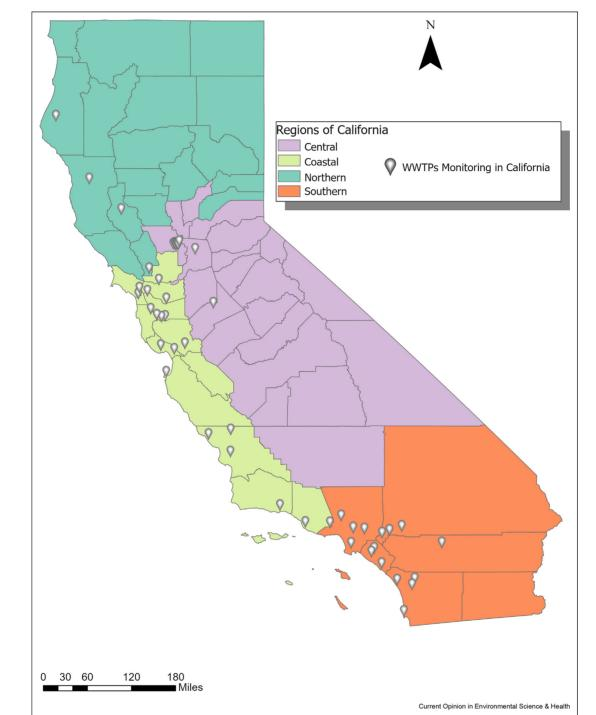


Figure 2

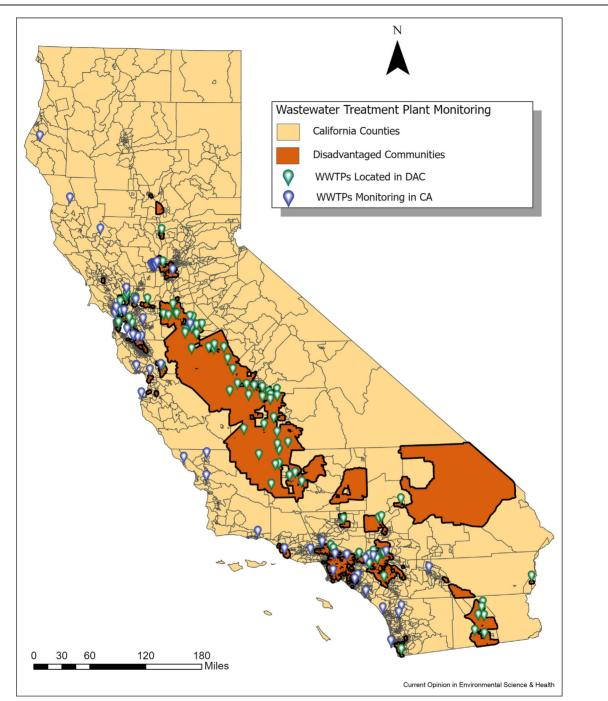
Map of wastewater treatment plants monitoring for SARS-CoV-2 in California compared to the major regions of California [44,48].

non-DACs is relatively similar (11.1%–12.9% respectively), DACs have higher COVID-19 cases, hospitalizations, and deaths and have less access to public health resources as well as other environmental health burdens and need greater access to wastewater monitoring.

COVID-19 case proportion to population and wastewater monitoring in California

Another component of equity to consider is whether WBE monitoring of COVID-19 is occurring in the areas of highest COVID-19 prevalence and need. Figure 4





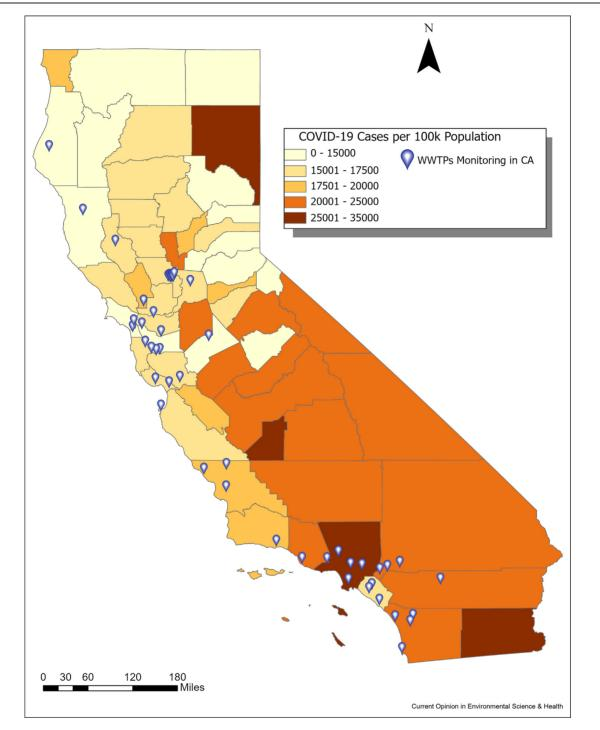
Map of wastewater treatment plants in Disadvantaged Communities (DACs) [45] in California compared to the wastewater treatment plants monitoring for SARS-CoV-2 throughout the state.

overlays WWTPs monitored for SARS-CoV-2 in California and the cumulative COVID-19 case counts, from March 3, 2020 to February 8, 2022, [47,49] per 100,000 population by county [48,50]. The highest ranking counties with COVID-19 cases per 100,000 population are Lassen (north), Kings (central), Los Angeles

(south), and Imperial (south) counties. Out of these counties, Los Angeles has the highest number of wastewater treatment plants monitoring in the area. Central and Southern California counties experience moderate-high levels of COVID-19 cases per 100,000 population with little access to wastewater monitoring.







Map of wastewater treatment plants monitoring for SARS-CoV-2 in California compared to the cumulative COVID-19 case counts [47,49] per 100,000 population distributed by county [48,50].

Conclusions and recommendations

The world can utilize WBE as a public health tool to inform communities of potential outbreaks and use the data for localized solutions. WBE can additionally serve as a lower cost tool for COVID-19 testing and help focus resources to support individual testing efforts [13]. Mapping testing disparities like our review of COVID-19 wastewater monitoring efforts in California demonstrates the need for an environmental justice approach for WBE efforts overall. The application of WBE provides opportunities for equitable public health initiatives through systematic data collection. We encourage the expansion of wastewater testing to areas of need in California and globally particularly in Low and Middle Income Countries. Providing greater access to COVID-19 WBE will require improved [51] and innovative sampling methods such as sensors [52] especially for areas without centralized wastewater systems.

Credit author statement

Clara Medina: Conceptualization, Methodology, Formal Analysis, Writing - Original Draft **Krystin Kadonsky:** Data Curation, Writing -Review & Editing, Visualization **Fernando Roman:** Data Curation, Writing -Review & Editing, Visualization **Arianna Tariqi:** Data Curation, Writing -Review & Editing, Visualization **Ryan Sinclair:** Writing -Review & Editing **Patrick D'Aoust:** Writing -Review & Editing **Robert Delatolla:** Writing -Review & Editing **Heather Bischel:** Writing -Review & Editing **Colleen Naughton:** Conceptualization, Methodology, Writing -Review & Editing, Supervision, Project Administration.

Declaration of competing interest

The authors declare that they have no known competing financial interests or personal relationships that could have appeared to influence the work reported in this article.

Acknowledgements

This work was funded by the National Science Foundation Grant #2037834, the Bill and Melinda Gates Foundation, the Center for Information Technology in the Interest of Society (CITRIS), Healthy Yolo Together (HYT) Initiative based at UC Davis, and the University of California's Leadership Excellence through Advanced DegreeS (UC LEADS) funded by the University of California's Office of the President (UCOP).

References

Papers of particular interest, published within the period of review, have been highlighted as:

- * of special interest
- ** of outstanding interest
- Ranscombe P: Rural areas at risk during COVID-19 pandemic. Lancet 2020, 20, https://doi.org/10.1016/S1473-3099(20)30301-7.
- D'Aoust P, Towhid S, Mercier E, Hegazy N, Tian X, Bhatnagar K, Zhang Z, Naughton C, MacKenzie A, Graber T, et al.: COVID-19 wastewater surveillance in rural communities: comparison of lagoon and pumping station samples. Sci Total Environ 2021, 801:2-3, https://doi.org/10.1016/j.scitotenv.2021.149618.
- Paul R, Arif A, Adeyemi O, Ghosh S, Han D: Progression of COVID-19 from urban to rural areas in the United States: a spatiotemporal analysis of prevalence rates. *J Rural Health* 2020, 36:1–11, https://doi.org/10.1111/jrh.12486.
 This study reported the prevalence of COVID-19 cases in comparison

This study reported the prevalence of COVID-19 cases in comparison to the county-level determinants in urban and rural areas over the span of three weeks. Findings concluded higher prevalence of COVID-19 presence in counties with higher black populations, smoking rates, and obesity rates and is of special interest due to its connection with testing disparities in disadvantaged communities.

Mueller J, McConnell K, Burow P, Pofahl K, Merdjanoff A,
 Farrell J: Impacts of the COVID-19 pandemic on rural America.

Proc Natl Acad Sci Unit States Am 2021, 118:1–6, https://doi.org/ 10.1073/pnas.2019378118.

This study performs a statistical analysis to provide more insight on the impacts of COVID-19 on individuals living in rural communities throughout America.

 COVID-NET: Risk for COVID-19 Infection, Hospitalization, and *beath By Race/Ethnicity*. CDC; July 16, 2021. URL: https://www. cdc.gov/coronavirus/2019-ncov/covid-data/investigations-discov-ery/hospitalization-death-by-race-ethnicity.html.

This report from the CDC portrays vital information on differing racial and ethnic groups in the United States, and their risk of COVID-19 infection, hospitalization, and death. Minority groups have an increased risk of COVID-19 infection, hospitalization, and death.

- Annual estimates of the resident population for the United States, regions, states, and Puerto Rico: April 1, 2020 to July 1, 2019 (NST-EST2019-02). U.S. Census Bur; URL: https://www.census.gov/ data/tables/time-series/demo/popest/2010s-national-total.html.
- COVID-NET: Hospitalization rates. CDC; URL: https://www.cdc. gov/coronavirus/2019-ncov/covid-data/covid-net/purposemethods.html.
- National Center for Health Services: Provisional COVID-19 deaths: distribution of deaths by race and Hispanic origin. CDC; URL: https://data.cdc.gov/NCHS/Provisional-COVID-19-Deaths-Distribution-of-Deaths/pj7m-y5uh.
- Waterborne disease & outbreak surveillance reporting. Wastewater Surveillance. CDC; June 23, 2021. URL: www.cdc.gov/ healthywater/surveillance/wastewater-surveillance/wastewatersurveillance.html.
- Whitney O, Kennedy L, Fan V, Hinkle A, Kantor R, Greenwald H, Crits-Christoph A, Al-Shayeb B, Chaplin M, Maurer A, *et al.*: Sewage, salt, silica, and SARS-CoV-2 (4S): an economical kitfree method for direct capture of SARS-CoV-2 RNA from wastewater. ACS 2021, 55:4880–4888, https://doi.org/10.1021/ acs.est.0c08129.
- Harris-Lovett S, Nelson K, Beamer P, Bischel H, Bivins A, Bruder A, Butler C, Cemenisch T, De Long S, Karthikeyan S, et al.: Wastewater surveillance for SARS-CoV-2 on college campuses: initial efforts, lessons learned and research needs. NIH 2021, https://doi.org/10.1101/2021.02.01.21250952.
- Wong J, Tan J, Lim Y, Arivalan S, Hapuarachchi H, Mailepessov D, Griffiths J, Jayarajah P, Setoh Y, Tien W, et al.: Non-intrusive wastewater surveillance for monitoring of a residential building for COVID-19 cases. Sci Total Environ 2021:786, https://doi.org/10.1016/j.scitotenv.2021.147419.
- Naughton CC, Roman Jr F, Alvarado A, Tariqi A, Deeming M, Bibby K, Bivins A, Rose J, Medema G, Ahmed W, et al.: Show us the data: global COVID-19 wastewater monitoring efforts, equity, and gaps. medRxiv 2021, 1:1–15, https://doi.org/ 10.1101/2021.03.14.21253564.
- Escobar G, Adams A, Liu V, Soltesz L, Chen Y, Parodi S, Ray G, Myers L, Ramaprasad, Dlott R, et al.: Racial disparities in COVID-19 testing and outcomes: retrospective cohort study in an integrated health system. Ann Intern Med 2021, 174, https://doi.org/10.7326/M20-6979.
- 15. Learn about environmental justice. US EPA; URL: https://www. epa.gov/environmentaljustice/learn-about-environmental-justice.
- Town of discovery bay community services district, wastewater treatment plant, Contra Costa county. Cen Val Water Board; URL: https://www.waterboards.ca.gov/rwqcb5//board_decisions/ tentative_orders/1406/23_discoverybay/1_discoverybay_buff.pdf.
- Department of Toxic Substances Control: California environmental quality act initial study. CA EPA; URL: https://files.ceqanet.opr.ca. gov/256468-2/attachment/fzt8f1DrAAMC0DrV2PTYEASZy_QK_ jeUB1f3y2Ezlp17qm8Kpy1ncm5Tzci7DQPd-YVG1-Z7MYEE6Hj40.
- State Water Resources Control Board: Facility at-a-glance report -Calaveras. CA EPA; URL: https://ciwqs.waterboards.ca.gov/ ciwqs/readOnly/CiwqsReportServlet? reportName=facilityAtAGlance&placeID=235798.
- City of Gridley, Gridley wastewater treatment plant, Butte County. CSPA; URL: https://www.waterboards.ca.gov/rwqcb5//

board_decisions/tentative_orders/0612/gridley/gridley-wwtpbuff.pdf.

- State Water Resources Control Board: Facility at-a-glance report - Amador. CA EPA; URL: https://ciwqs.waterboards.ca. gov/ciwqs/readOnly/CiwqsReportServlet?inCommand= drilldown&reportName=facilityAtAGlance&placeID=226847 &reportID=9515435.
- 21. Wastewater system: collection, treatment & disposal. Bear Val Water Dis; URL: https://bvwd.ca.gov/treatment.aspx.
- Allen, B: City and county of San Francisco, Sunol Valley golf course, Sunol, Alameda County - rescission of water reclamation requirements order no. 88-037. Reg Water Qua Con Board; URL: https://www.waterboards.ca.gov/sanfranciscobay/board_info/ agendas/2017/May/5e_ssr.pdf.
- Kolodzie, K: Dublin-San Ramon WWTF 2012 clean watershed needs survey. US EPA; URL: https://cwns.epa.gov/cwns2012/ factsheets/06002006001.pdf.
- COVID 19 resource links. BACWA; URL: https://bacwa.org/ general/covid-19-resources-updated-april-2020/.
- Melitas, N: LA county sanitation district testing wastewater for coronavirus. California Water News Daily; URL: http:// californiawaternewsdaily.com/industry/la-county-sanitationdistrict-testing-wastewater-for-coronavirus/.
- Sewer Coronavirus Alert Network (SCAN): Wastewater treatment plant sites. Stanford University; URL: https://suwater.stanford. edu/wastewater-overview.
- Ibarra, N, Pickett, M: They're testing your what? Wastewater plays growing role in search for COVID-19 countywide. Lookout Santa Cruz; URL: https://lookout.co/santacruz/coronavirus/ story/2021-01-17/santa-cruz-county-search-covid-19wastewater.
- LA wastewater tells a story of monitoring COVID-19: how LA county tracks COVID-19 surges in wastewater. Zymo Research; URL: https://www.zymoresearch.com/blogs/blog/la-wastewatertells-a-story-of-monitoring-covid-19.
- 29. California wastewater utilities participating in COVID sewer surveillance. CWEA; URL: https://www.cwea.org/news/ california-wastewater-utilities-participating-in-covid-19-sewersurveillance/.
- Papanek, M: Wastewater testing reveals COVID-19 spike in Rio Dell, city officials say. KRCR 7; URL: https://krcrtv.com/northcoast-news/eureka-local-news/wastewater-testing-reveals-covid-19-spike-in-rio-dell-city-officials-say.
- McCrohan, D: Researchers hunt for coronavirus in Tiburon Peninsula sewage. The Ark; URL: https://www.thearknewspaper. com/single-post/2020/11/18/researchers-hunt-for-coronavirus-intiburon-peninsula-sewage.
- Healthy Yolo Together: Neighborhood Wastewater Data. UC Davis; URL: https://healthydavistogether.org/wastewater-testing/ #/central-davis/recent.
- Degan, R: Central San teams up with UC Berkeley for COVID-19 wastewater research project. Danville San Ramon; URL: https:// www.nacwa.org/news-publications/news-detail/2021/01/22/ central-san-teams-up-with-uc-berkeley-for-covid-19-wastewaterresearch-project.
- La Plante, M: Researchers turn to human waste to study COVID-19 in Santa Clara County. Palo Alto Online; URL: https:// paloaltoonline.com/news/2020/12/29/researchers-turn-to-humanwaste-to-study-covid-19-in-santa-clara-county.
- CDM Smith partners with US Department of Veterans Affairs for COVID wastewater testing at 8 community living centers. CDM Smith; URL: https://cdmsmith.com/en/News/Veterans-Affairs-COVID-Wastewater-Testing.
- Lin II, RG, Money, L: Skyrocketing coronavirus levels in California sewage point to rapid spread of virus. Los Angeles Times; URL: https://www.latimes.com/california/story/2020-12-17/ skyrocketing-levels-of-covid-in-california-sewage-points-to-rapidspread-of-virus-this-fall.

- San Diego starts monitoring wastewater for virus. NBC San Diego; URL: https://www.nbcsandiego.com/news/local/san-diegostarts-monitoring-wastewater-for-virus/2472229/.
- Olalde, M: COVID-19 virus in Palm Springs' wastewater surged more than 700% in November, report says. Palm Springs Desert Sun; URL: https://www.desertsun.com/story/news/health/2020/ 12/10/covid-19-virus-palm-springs-wastewater-skyrocketednovember/3881377001/.
- Lin, S: 'Increased' levels of COVID-19 found in Davis neighborhood wastewater. KCRA 3; URL: https://www.kcra.com/article/increasedlevels-covid-davis-neighborhood-wastewater/36069041.
- Medina, C: Equity of wastewater monitoring in CA of SARS-CoV-2. ArcGIS Online; URL: https://www.arcgis.com/apps/ dashboards/aaa7e1780d70414a9c35923d98db13fb.
- Harrington R, Califf R, Balamurugan A, Brown N, Benjamin R, Braund W, Hipp J, Konig M, Sanchez E, Maddox K: Call to action: rural health: a presidential advisory from the American heart association and American stroke association. *Circulation* 2020, 141:615–644, https://doi.org/10.1161/ CIR.00000000000753.
- Farkas K, Hillary Luke, Malham Shelagh, McDonald James, Jones David: Wastewater and public health: the potential of wastewater surveillance for monitoring COVID-19. Curr Opin Environ Sci Health 2020, 17:14–20, https://doi.org/10.1016/ j.coesh.2020.06.001.

of outstanding interest, this was one of the early papers in the COVID-19 pandemic to review the potential public health importance of wastewater surveillance. This paper further showcases the methodology involved for wastewater surveillance of SARS-CoV-2, the challenges, need for further research, and how implementation of a surveillance system is well-suited for urban communities.

 Soria A, Galimberti S, Lapadula G, Visco F, Ardini A,
 * Valsecchi MG, Bonfanti P: The high volume of patients admitted during the SARS-CoV-2 pandemic has an independent harmful implant on in-hospital mortality from COVID-19. *PLoS One* 2021. https://doi.org/10.1371/journal.pone.0246170

PLoS One 2021, https://doi.org/10.1371/journal.pone.0246170. This study is of special interest because it reveals the independent impact that the high volume of COVID-19 patient influx has on hospitals and patient mortality rates. It presents a solid statistical analysis on the distribution of inpatients over time taking into account variables that stress the hospitals' resource availabilities.

- 44. California regions. California Census; 2020. URL: https://census. ca.gov/regions/. Accessed 30 August 2021.
- California Office of environmental health hazard assessment (OEHHA); URL: https://oehha.ca.gov/calenviroscreen/report/ calenviroscreen-30 (accessed August 30, 2021).
- Medical Service Study Areas. California state geoportal; URL: https://gis.data.ca.gov/datasets/CHHSAgency::medical-servicestudy-areas/about (accessed August 30, 2021).
- California coronavirus map: what do the trends mean for you?. Mayo Clinic; URL: https://www.mayoclinic.org/coronavirus-covid-19/map/california (accessed August 30, 2021).
- California County Boundaries. California Department of Technology; URL: %%https://gis.data.ca.gov/datasets/CALFIRE-Forestry::california-county-boundaries/explore?location=34. 263626%2C-118.940734%2C5.00.
- Tracking COVID-19 in California. California for All. California Department of Public Health; URL https://covid19.ca.gov/statedashboard/#location-california.
- Population of Counties in California: World population review. 2022. URL, https://worldpopulationreview.com/us-counties/states/ ca. Accessed 13 February 2022.
- Barcelo D: Wastewater-Based Epidemiology to monitor COVID-19 outbreak: present and future diagnostic methods to be in your radar. CSCEE 2020, 2, https://doi.org/10.1016/ j.cscee.2020.100042.
- 52. Hui Q, Pan Y, Yang Z: Paper-based devices for rapid diagnostics and testing sewage for early warning of COVID-19 outbreak. CSCEE 2020, 2, https://doi.org/10.1016/j.cscee.2020.100064.