# **UC Irvine**

# **UC Irvine Previously Published Works**

# **Title**

Switching treatment to cipaglucosidase alfa plus miglustat positively affects patientreported outcome measures in patients with late-onset Pompe disease.

# **Permalink**

https://escholarship.org/uc/item/1h223514

# **Journal**

Journal of Patient-Reported Outcomes, 8(1)

# **Authors**

Kishnani, Priya Byrne, Barry Claeys, Kristl et al.

# **Publication Date**

2024-11-13

# DOI

10.1186/s41687-024-00805-w

Peer reviewed

# RESEARCH Open Access



# Switching treatment to cipaglucosidase alfa plus miglustat positively affects patient-reported outcome measures in patients with late-onset Pompe disease

Priya S. Kishnani<sup>1</sup>, Barry J. Byrne<sup>2</sup>, Kristl G. Claeys<sup>3,4\*</sup>, Jordi Díaz-Manera<sup>5,6,7</sup>, Mazen M. Dimachkie<sup>8</sup>, Hani Kushlaf<sup>9</sup>, Tahseen Mozaffar<sup>10</sup>, Mark Roberts<sup>11</sup>, Benedikt Schoser<sup>12</sup>, Noemi Hummel<sup>13</sup>, Agnieszka Kopiec<sup>14</sup>, Fred Holdbrook<sup>15</sup>, Simon Shohet<sup>16</sup>, Antonio Toscano<sup>17</sup> and on behalf of the PROPEL Study Group

# **Abstract**

**Background** Late-onset Pompe disease (LOPD), a rare autosomal recessive multisystemic disorder, substantially impacts patients' day-to-day activities, outcomes, and health-related quality of life (HRQoL). The PROPEL trial compared cipaglucosidase alfa plus miglustat (cipa+mig) with alglucosidase alfa plus placebo (alg+pbo) in adult patients with LOPD over 52 weeks and showed improved motor and respiratory function in patients switching treatment from standard-of-care enzyme replacement therapy (ERT) to cipa+mig at baseline. This study evaluated the impact of cipa+mig on patient-reported outcomes (PROs), including HRQoL in ERT-experienced patients, using data from PROPEL.

**Methods** PROs evaluated included the Subject's Global Impression of Change (SGIC), Patient-Reported Outcomes Measurement Information System (PROMIS) Physical Function Short Form 20a, PROMIS Fatigue Short Form 8a, Raschbuilt Pompe-specific Activity (R-PAct), and European Quality of Life-5 Dimensions 5 Response Levels (EQ-5D-5L). The proportions of responders in the cipa+mig arm and the alg+pbo arm were compared via chi-squared or Fisher's exact test (patient-level responder analysis), and least squares (LS) mean differences were calculated for change from baseline at Week 52 of the PRO measures (group-level analysis).

**Results** At Week 52, patient-level SGIC responder and group-level SGIC analyses favored cipa+mig compared with alg+pbo across all SGIC domains (e.g. 90 vs. 59% responders in the cipa+mig vs. the alg+pbo group for SGIC ability to move around; P = 0.0005; and LS mean difference 0.385; P = 0.02). Similarly, PROMIS Physical Function and Fatigue domains numerically favored cipa+mig in both analyses (e.g. 50 vs. 40% responders in the cipa+mig vs. alg+pbo arm for PROMIS Physical Function; P = 0.37; and LS mean difference 3.1; P = 0.11). R-PAct for both treatment groups was similar in the patient-level responder analysis, but numerically favored alg+pbo in the group-level analysis (35% responders in both arms; P = 0.95; and LS mean difference -0.8; P = 0.48). Self-care, usual activities, and depression/

\*Correspondence: Kristl G. Claeys Kristl.Claeys@uzleuven.be

Full list of author information is available at the end of the article



anxiety domains of EQ-5D-5L numerically favored cipa+mig in both analyses (e.g. 20 vs. 12% responders in the cipa+mig vs. alg+pbo arm for EQ-5D-5L self-care; P = 0.54; and LS mean difference -0.108; P = 0.52).

**Conclusions** Overall, switching treatment from alglucosidase alfa to cipa+mig positively impacted PRO measurements during the double-blind period of PROPEL.

**Trial registration** NCT03729362; Registration date: November 1, 2018; https://clinicaltrials.gov/study/NCT03729362

# **Plain English summary**

Late-onset Pompe disease (LOPD) is a rare, multisystemic inherited genetic disease that causes glycogen accumulation in muscles and other body organs, leading to muscle weakness and respiratory insufficiency. LOPD significantly impacts patients' day-to-day life. Enzyme replacement therapies (ERT) have greatly improved the lives of patients with LOPD. The first approved ERT for LOPD was alglucosidase alfa (alg). To evaluate the effects of a new treatment (cipaglucosidase alfa+miglustat [cipa+mig]) in adult patients with LOPD, two-thirds of patients were switched from alg to cipa+mig and the remaining patients continued receiving alg (alg+placebo [alg+pbo]). We used patient-reported outcome (PRO) questionnaires (asking patients how they feel) to assess changes in patient health. Groups were similar at baseline. Analyses showed that patients improved following cipa+mig treatment for all domains of the PROs Subject's Global Impression of Change (SGIC; overall physical well-being, effort of breathing, muscle strength, muscle function, ability to move around, activities of daily living, energy level, level of muscular pain) and the Patient-Reported Outcomes Measurement Information System (PROMIS; Physical Function, Fatigue) compared with when treated with alg+pbo. Rasch-built Pompe-specific Activity (R-PAct), a survey evaluating daily activities and social life of patients living with Pompe disease, showed that patients felt similar after cipa+mig and alg+pbo. European Quality of Life-5 Dimensions-5 Response Levels (EQ-5D-5L), a measure of health covering five dimensions, favored cipa+mig in the self-care, usual activities, pain/discomfort and depression/anxiety areas, and alg+pbo for mobility. Overall, changing treatment from alg to cipa+mig positively affects PROs and the patient's general well-being.

**Keywords** Pompe disease, Patient-reported outcomes, Patient-reported Outcome Measurement Information System, Health-related quality of life

# **Background**

Pompe disease, a rare autosomal recessive multisystemic disorder caused by the deficiency of the lysosomal glycogen-hydrolyzing enzyme, acid alpha-glucosidase (GAA), causes glycogen buildup in the lysosomes [1–3]. Based on the presence or absence of cardiomyopathy in the first year of life, the disease is broadly classified as severe infantile-onset and chronically progressive lateonset Pompe disease (LOPD), respectively; both forms of the disease can lead to irreversible damage to muscle function [4, 5]. LOPD primarily affects skeletal muscles, leading to progressive muscle weakness, respiratory difficulties, reduced mobility, and fatigue [6, 7].

A cornerstone treatment for LOPD is enzyme replacement therapy (ERT) with a recombinant human GAA (rhGAA), alglucosidase alfa, which has significantly improved the clinical outcomes in patients [8–11]. Although alglucosidase alfa has substantially improved the symptoms and slowed the progression of the disease, studies have shown that the response to alglucosidase alfa plateaus or declines over time, and the disease progresses in a vast majority of patients [12–15]. Consequentially, treatment options with sustained efficacy were required to improve the lives of patients with Pompe disease. Recently, two new treatments have been approved for Pompe disease (avalglucosidase alfa and cipaglucosidase

alfa plus miglustat [cipa+mig]), both evaluated in headto-head trials against alglucosidase alfa [16, 17]. Cipaglucosidase alfa, an rhGAA, administered along with a small-molecule enzyme stabilizer, miglustat, is a novel, two-component therapy for Pompe disease [17, 18]. Cipaglucosidase alfa in combination with miglustat was recently approved in the European Union, United Kingdom, and United States of America for treating adults with LOPD [19-21]. The efficacy and safety of cipa+mig have been evaluated in the phase 3, randomized, doubleblind, placebo-controlled, PROPEL trial (NCT03729362) in adult patients with LOPD who were either ERT naïve or had received the standard-of-care ERT, alglucosidase alfa, for ≥2 years (ERT experienced) [17]. The results of the study showed that switching treatment from the standard of care to cipa+mig in ERT-experienced patients statistically favored key endpoints (6-minute walk distance [6MWD] and % predicted forced vital capacity [FVC]), and numerically favoured other secondary outcomes that assessed for motor, pulmonary, and muscle functions, and Patient-reported Outcome Measurement Information System (PROMIS) Physical Function and Fatigue scores, compared with alglucosidase alfa plus placebo (alg+pbo) [17].

Chronic and debilitating conditions such as LOPD significantly impact the day-to-day activities, outcomes, and

health-related quality of life (HRQoL) of patients, and the clinical signs and symptoms such as muscle weakness and atrophy, fatigue, and pain affect patients' physical, emotional, and social well-being [22]. Patients with LOPD require increased medical care and support with daily activities, and many limit or cease their employment [23–26]. Patient-reported outcomes (PRO) measures are important endpoints to assess the impact of disease and therapeutic outcomes on patients' lives [27, 28]. The Rasch-built Pompe-specific Activity (R-PAct) scale, a PRO instrument designed to evaluate disease progression in LOPD, explicitly assesses the limitations patients face in their daily activities and social participation [29]. Moreover, physical disability and fatigue are among the important symptoms experienced by patients with LOPD [30], and hence, PROMIS tools are also useful in assessing the experiences of patients living with LOPD [22, 31]. The European Quality of Life-5 Dimensions 5 Response Levels (EQ-5D-5L) [32], a multi-attribute health measure less commonly used in LOPD, is a valid and reliable instrument that has been reported to have good psychometric properties [33]. EQ-5D-5L was used to estimate health-state utilities for LOPD in a vignette study in the United Kingdom using the PROPEL trial data [34]. The Subject's Global Impression of Change (SGIC) evaluates the difference between the patient's current and previous health state and asks if the overall well-being or a specific health area improved, stayed the same, or worsened. The SGIC has been validated, e.g. in fibromyalgia [35]. Since switching treatment from standard of care to cipa+mig improved motor, respiratory, and muscle function in ERT-experienced patients in the PROPEL trial, we evaluated whether there was an impact of switching treatment on several PRO measures by exploring data from the PROPEL study.

## **Methods**

This study evaluated the PROs in ERT-experienced patients using data from the PROPEL study. Patients enrolled in the PROPEL study were randomized 2:1 to receive either cipa+mig (n=85) or alg+pbo (n=38) for 52 weeks (double-blind period). They had either never been treated with an ERT before (i.e., ERT naïve) or had received the standard-of-care ERT, 20 mg/kg alglucosidase alfa, once every other week for  $\geq$ 2 years (i.e., ERT experienced). PROPEL was approved by independent ethics committees and institutional review boards at each study site and was conducted according to international guidelines for clinical studies, such as the Declaration of Helsinki and Good Clinical Practice Guidelines. Additional details of the study protocol have been detailed elsewhere [17].

**Table 1** Baseline characteristics of ERT-experienced patients treated with cipa+mig or alg+pbo

Parameters	Cipa+mig (n=65)	Alg+pbo (n=30)
Age (years), median (range)	48.0 (21–74)	46.5 (24–66)
Age at diagnosis (years), median (range)	39.0 (1–63)	39.0 (7–62)
Males, n (%)	28 (43.1)	14 (46.7)
Race, n (%)		
Asian	3 (4.6)	1 (3.3)
Japanese	2 (3.1)	4 (13.3)
American Indian or Alaska Native	0	1 (3.3)
Black or African American	0	1 (3.3)
White	55 (84.6)	22 (73.3)
Other	5 (7.7)	1 (3.3)
ERT duration (years), median (Q1–Q3)	7.6 (4.3-10.2)	7.1
		(3.8-10.4)

There were no statistically significant differences in baseline characteristics between the two treatment groups

Alg+pbo alglucosidase alfa plus placebo, cipa+mig cipaglucosidase alfa plus miglustat, ERT enzyme replacement therapy, n subset population, Q quartile

## **Data collection**

We analyzed the following PRO measures, which reflect self-reported changes of quality of life; see also Table 1.

- (i) The SGIC [17, 35–37] consists of eight items (overall physical well-being, effort of breathing, muscle strength, muscle function, ability to move around, activities of daily living, energy level, and level of muscular pain). Each of the eight items is scored on a 7-point rating scale, with answers as follows: 1 = very much worse; 2 = worse; 3 = somewhat worse; 4 = no change; 5 = somewhat improved; 6 = improved; and 7 = very much improved. For the analysis, patients with SGIC item scores ≥4 at Week 52 were classified as 'responders'.
- (ii) PROMIS Physical Function Short Form 20 (v2.0) [17, 38, 39] consists of 20 questions. The first 14 questions are scored on a scale of 1 to 5 with responses as follows: 1 = unable to do; 2 = with much difficulty; 3 = with some difficulty; 4 = with a little difficulty; and 5 = without any difficulty. The next six questions are scored on a scale of 1 to 5 and have the following responses: 1 = cannot do; 2 = quite a lot; 3 = somewhat; 4 = very little; and 5 = not at all. The total score ranges between 20 and 100, with a higher score indicating better physical functioning. For the analyses, patients with a change from baseline >0 in PROMIS Physical Function scores at Week 52 were classified as 'responders'.
- (iii) PROMIS Fatigue Short Form 8a consists of eight questions, scored on a scale of 1 to 5 as follows: 1 = not at all; 2 = a little bit; 3 = somewhat; 4 = quite a bit; and 5 = very much. Two questions each are

scored on a 1 to 5 scale with responses as follows: 1 = never; 2 = rarely; 3 = sometimes; 4 = often; and 5 = always [17]. The total score ranges between 8 and 40, with lower scores indicating less fatigue. Patients with a change from baseline <0 in PROMIS Fatigue scores at Week 52 were classified as 'responders' in the analysis.

- (iv) R-PAct [29] questionnaire is designed to evaluate the effect of Pompe disease on the patient's daily activities and social life. It consists of 18 questions scored on a scale from 0 to 2 with 0 = no; 1 = yes, but with difficulty; 2 = yes, without difficulty. The total R-PAct score is based on the summed-up score across 18 items, which ranges from 0 to 36, with higher scores indicating less impact of the disease on the muscles. In the analysis, patients with a change from baseline >0 in R-PAct scores were classed as 'responders'.
- (v) EQ-5D-5L is a health status measure consisting of the EQ-5D descriptive system and the EQ-visual analogue scale (VAS). The EQ-5D descriptive system covers five dimensions (mobility, self-care, usual activities, pain/discomfort, and depression/ anxiety) with five categorical responses as follows: Level 1 = indicating no problem; Level 2 = indicating slight problems; Level 3 = indicating moderate problems; Level 4 = indicating severe problems; Level 5 = indicating extreme problems for pain and anxiety or indicating 'unable to' for mobility, selfcare, and activity [17, 32]. Patients were classified as responders if the change from baseline to Week 52 was <0 for a dimension or if a patient scored 1 at both baseline and Week 52 for a dimension. The EQ-VAS is a quantitative measure of health outcome that reflects the patient's self-rated health on a vertical VAS from 0 to 100, where the endpoints are labeled 'The worst health you can imagine' and 'The best health you can imagine,' respectively. Patients were classified as responders if the change in EQ-VAS at Week 52 was ≥10%.
- (vi) The EQ-5D-5L index value is a single summary number that reflects how good or bad a health state (5-digit code from the EQ-5D descriptive system) is according to the preferences of the general population of a country or region. The index value is calculated by attaching single weights to each of the five levels in each of the five dimensions and subtracting the resulting weight from one, the value for the state of full health (i.e., the state 11111) [40]. Patients were classified as responders if the change in EQ-5D-5L index value was >0.

# Statistical analysis

For all PRO measures, patient-level responder analyses compared the proportion of patients satisfying literature-based responder thresholds in cipa+mig versus alg+pbo groups from baseline to Week 52 using chi-squared or Fisher's exact tests. The group-level analyses for the PRO outcomes were based on the between-group differences (cipa+mig vs. alg+pbo) for change from baseline to Week 52 using analysis of covariance (ANCOVA) adjusted for the baseline value (as a continuous covariate), as well as baseline age, sex, height, and weight. Nominal p-values were calculated, not adjusting for multiple comparisons.

## **Results**

#### **Baseline characteristics**

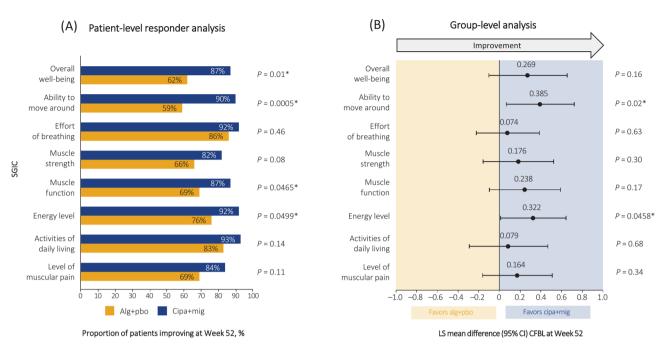
Overall, most patients (77.2%) enrolled in the PROPEL study (n=123) had received ERT with alglucosidase before the study entry [17]. The baseline characteristics of the ERT-experienced patients who received cipa+mig or alg+pbo are shown in Table 1. The median (Q1–Q3) duration of ERT in the cipa+mig group was 7.6 years (4.3–10.2), and that of the alg+pbo group was 7.1 years (3.8–10.4).

# SGIC in ERT-experienced patients after cipa+mig or alg+pbo treatment

The patient-level responder analysis showed that, at Week 52, a higher proportion of the ERT-experienced patients in the cipa+mig group had improved SGIC from baseline across all domains compared with the alg+pbo group (Fig. 1A). A similar trend was observed for the group-level analysis where all SGIC domains favored cipa+mig compared with alg+pbo treatment (Fig. 1B). In the patient-level responder analysis, a nominal statistical significance was achieved across four domains (overall physical well-being [P=0.01], ability to move around [P=0.0005], muscle function [P=0.0465], and energy level [P=0.0499]) and across two domains (ability to move around [P=0.02] and energy level [P=0.0458]) in the group-level analysis.

# Effect of cipa+mig or alg+pbo on PROMIS Physical Function and Fatigue domains, and R-PAct outcomes

The patient-level responder analysis showed that a higher proportion of the ERT-experienced patients in the cipa+mig group had improved PROMIS Physical Function and Fatigue scores compared with the alg+pbo group (Fig. 2A). Both PROMIS Physical Function and Fatigue domains numerically favored cipa+mig in group-level analyses (Fig. 2B). However, the proportion of ERT-experienced patients with improved R-PAct outcomes was the same for both cipa+mig and alg+pbo (35%) in the patient-level responder analysis (Fig. 2A). The R-PAct outcome



(2024) 8:132

**Fig. 1** Patient-level responder analysis (**A**) and group-level analysis (**B**) of SGIC in ERT-experienced patients. Patients with item scores ≥4 at Week 52 were classified as 'responders' in the SGIC analysis. \*Indicates nominal significance not adjusted for multiplicity. *Alg* alglucosidase alfa; *CFBL* change from baseline; *CI* confidence interval; *cipa* cipaglucosidase alfa; *ERT* enzyme replacement therapy; *LS* least squares; *mig* miglustat; *pbo* placebo; *SGIC* Subject's Global Impression of Change

was similar for both groups and favored alg+pbo in the group-level analysis (Fig. 2B).

# The impact of cipa+mig or alg+pbo on EQ-5D-5L in ERTexperienced patients

In the EQ-5D-5L descriptive system, four out of five domains (self-care, usual activities, pain/discomfort, and depression/anxiety) favored cipa+mig in the patient-level responder analysis (Fig. 3A). Self-care, pain/discomfort, and depression/anxiety domains favored cipa+mig, whereas mobility and usual activities domains favored alg+pbo in the group-level analyses (Fig. 3B). EQ-5D-5L mobility and EQ-5D-VAS favored alg+pbo for patient-level responder as well as group-level analysis, whereas EQ-5D index value favored cipa+mig in both analyses (Fig. 3A and B).

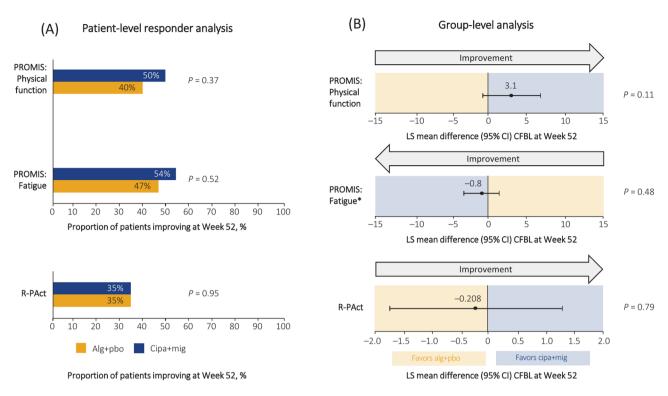
# Discussion

The results of our study demonstrate that during the double-blind phase of PROPEL, cipa+mig led to an overall improvement of PROs in ERT-experienced patients with LOPD, i.e. in patients switching to cipa+mig at the baseline of PROPEL. All SGIC domains favored cipa+mig vs. alg+pbo for patient-level responder and group-level analyses, with nominal statistical significance for four domains in the patient-level responder analysis, and two domains in the group-level analysis. The SGIC item 'effort of breathing' showed a non-significant advantage of cipa+mig over alg+pbo, while FVC results significantly favored cipa+mig in the PROPEL study [17]. Differences

between subjective patient-reported symptoms (e.g. breathlessness) and objective measures (e.g. FVC) have been observed in other disease areas such as idiopathic pulmonary fibrosis [41]. These observations suggest that these types of measures capture different information and both should be used in order to provide complementary insights into a treatment's impact. PROMIS domains numerically favored cipa+mig in both the patient-level responder and group-level analyses. R-PAct outcomes were similar for both cipa+mig and alg+pbo. Four out of five EQ-5D-5L domains favored cipa+mig in the patient-level responder analysis, and measurements were evenly balanced in the group-level analysis.

Alglucosidase alfa, the first available ERT for LOPD for well over a decade, has significantly improved the symptoms and clinical outcomes in patients with LOPD. However, the effect of alglucosidase alfa diminishes within a few years of therapy, resulting in a sustained secondary decline in several clinical outcome measures and impacting the long-term course of the disease [9, 12, 13]. However, switching treatment from alglucosidase alfa to cipa+mig at the baseline of the PROPEL trial showed an improvement in the overall well-being of those ERT-experienced patients as reflected in the PRO measures assessed in this study.

Among the various PRO measures used in this study, PROMIS Physical Function 20a is an important tool for measuring physical function in patients with LOPD and has previously shown validity for use in LOPD [31].



**Fig. 2** Patient-level responder analysis (**A**) and group-level analysis (**B**) of PROMIS physical and fatigue domains and R-PAct outcomes in ERT-experienced patients. Patients with a change from baseline >0 in PROMIS Physical Function or R-PAct, or <0 for PROMIS Fatigue, were classed as 'responders.' \*For the Fatigue endpoint, a negative change from the baseline value indicated a better health outcome. *alg* alglucosidase alfa, *CFBL* change from baseline, *CI* confidence interval, *cipa* cipaglucosidase alfa, *ERT* enzyme replacement therapy, *LS* least squares, *mig* miglustat, *pbo* placebo, *PROMIS* Patient-Reported Outcome Measurement Information System, *R-Pact* Rasch-built Pompe-specific Activity

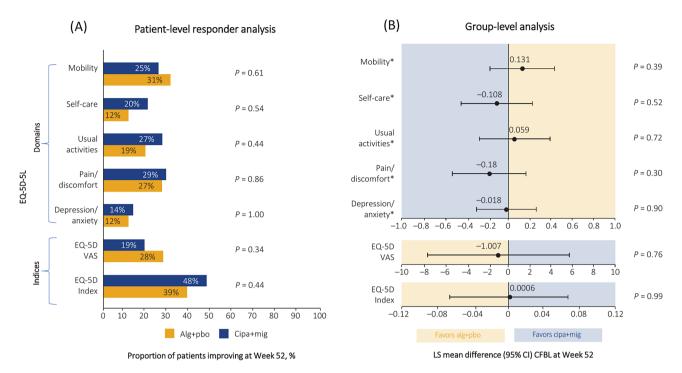
## Limitations of the study

The PROPEL trial was not powered to compare cipa+mig and alg+pbo concerning PROs, and therefore, the analyses presented in this manuscript should be regarded as secondary, exploratory, post hoc analyses. No adjustment for multiple testing was applied due to the exploratory nature of this analysis. However, the advantage of using PROPEL data was that we could evaluate the PROs in a well-sized cohort, considering the rarity of LOPD. Of the PROs evaluated in this study, SGIC has not yet been validated for Pompe disease, but has been used as a measure of patient-relevant changes in other recent Pompe disease clinical trials [16]. Moreover, it was considered a patient-relevant endpoint to assess morbidity in LOPD by the German Federal Joint Committee [42]. Another

limitation is the follow-up time of PROPEL of only one year, and future studies are needed to confirm the long-term positive impact of cipa+mig on patient-reported outcomes, including HRQoL.

# **Conclusions**

These analyses demonstrate that switching treatment from alg+pbo to cipa+mig has a positive impact on PRO measurements, suggesting that cipa+mig is an important new treatment option for managing LOPD. Cipa+mig benefits HRQoL and highlights the importance of capturing the patient's perspective in LOPD. Continued research will elucidate the long-term and real-world impact of cipa+mig on patients' quality of life.



**Fig. 3** Patient-level responder analysis (**A**) and group-level analysis (**B**) of impact of treatment on EQ-5D-5L in ERT-experienced patients. Patients were classed as responders if the change from baseline to Week 52 was <0 for EQ-5D-5L item scores or if a patient scored 1 at both baseline and Week 52 for an item, if the change in EQ-5D-5L index value was >0, or if the change in EQ-5D-5L VAS at Week 52 was  $\geq$  10%. \*For these endpoints, a negative CFBL value indicated a better result. *Alg* alglucosidase alfa, *CFBL* change from baseline, *CI* confidence interval, *cipa* cipaglucosidase alfa, *ERT* enzyme replacement therapy, *EQ-5D-5L* EuroQol 5 Dimensions-5 Levels instrument, *LS* least squares, *miq* miglustat, *pbo* placebo, *VAS* visual analogue scale

#### **Abbreviations**

6MWD 6-minute walk distance alg+pbo Alglucosidase alfa plus placebo ANCOVA Analysis of covariance

cipa+mig Cipaglucosidase alfa plus miglustat

EQ-5D-5L European Quality of Life-5 Dimensions 5 Response Levels

ERT Enzyme replacement therapy
FVC Forced vital capacity
GAA Acid alpha-glucosidase
HRQoL Health-related quality of life
LOPD Late-onset Pompe disease
LS Least squares

PRO Patient-reported outcome

PROMIS Patient-Reported Outcomes Measurement Information System

rhGAA Recombinant human GAA

R-PAct Rasch-built Pompe-specific Activity
SGIC Subject's Global Impression of Change

VAS Visual analogue scale

# Supplementary information

The online version contains supplementary material available at https://doi.org/10.1186/s41687-024-00805-w.

Supplementary Material 1

#### Acknowledgements

The authors thank the patients, their families, and Pompe disease patient organizations, as well as the ATB200-03 study investigators. The authors also thank Syed Raza and Yasmine Wasfi for their comments and feedback on this manuscript. Professional medical writing support was provided by Shereen Cynthia D'Cruz, Ph.D., of Certara Synchrogenix, under the direction of the authors in accordance with Good Publication Practice guidelines (*Ann Intern Med* 2022; 175: 1298–1304) and was funded by Amicus Therapeutics.

PROPEL Study Group Agnes Sebok, Alan Pestronk, Aleksandra Dominovic-Kovacevic, Aneal Khan, Blaž Koritnik, Celine Tard, Christopher Lindberg, Colin Quinn, Crystal Eldridge, Cynthia Bodkin, David Reyes-Leiva, Derralynn Hughes, Ela Stefanescu, Emmanuelle Salort-Campana, Ernest Butler, Francoise Bouhour, Gee Kim, George Konstantinos Papadimas, Giancarlo Parenti, Halina Bartosik-Psujek, Hashiguchi Akihiro, Heather Lau, Helio Pedro, Henning Andersen, Hernan Amartino, Hideaki Shiraishi, Hiroshi Kobayashi, Ivaylo Tarnev, Jaime Vengoechea, Jennifer Avelar, Jin-Hong Shin, Jonathan Cauci, Jorge Alonso-Pérez, Jozsef Janszky, Julie Berthy, Cornelia Kornblum, Kristina Gutschmidt, Maria Judit Molnar, Marie Wencel, Mark Tarnopolsky, Michel Tchan, Miriam Freimer, Nicola Longo, Nuria Vidal-Fernandez, Olimpia Musumeci, Ozlem Goker-Alpan, Patrick Deegan, Paula R Clemens, Richard Roxburgh, Robert Henderson, Robert Hopkin, Sabrina Sacconi, Simona Fecarotta, Shahram Attarian, Stephan Wenninger, Stephanie Dearmey, Tarekegn Hiwot, Thomas Burrow, Tobias Ruck, Tomo Sawada, Vescei Laszlo, Wolfgang Löscher, Yin-Hsiu Chien.

#### **Author contributions**

SS, NH, BS and PSK contributed to study conception, design and methodology. PSK, BJB, KGC, JD-M, MMD, HK, TM, MR, BS, and AT contributed to data collection. AK and FH contributed to curation and analysis of the data. NH contributed to data validation and drafted the initial manuscript. All authors contributed to writing, reviewing, and editing of the manuscript and approved the final version.

# **Funding**

This study was funded by Amicus Therapeutics, Inc. Employees of the funder had a role in study design, collection, analysis, and interpretation of data, and writing of the manuscript.

#### Data availability

Data sharing proposals and requests for data from the PROPEL study will be reviewed on a case-by-case basis. Requests for data should be addressed to Nick Rees at nrees@amicusrx.com. Requests will be reviewed by a medical steering committee.

#### **Declarations**

#### Ethics approval and consent to participate

PROPEL was approved by the appropriate independent ethics committees and institutional review boards at each study site and was conducted according to international guidelines for clinical studies, such as the Declaration of Helsinki and Good Clinical Practice Guidelines. All participants provided written informed consent before participating in the study.

#### Consent for publication

Not applicable.

# Competing interests

KGC received research funding from Alnylam, Biogen, Pfizer, Roche, Sanofi Genzyme; advisory board member honoraria from Alexion, Alnylam, Amicus Therapeutics, Inc., argenx, Biogen, Ipsen, Janssen Pharmaceutics, Lupin, Pfizer, Roche, Sanofi Genzyme and UCB; and is Chairholder of the Emil von Behring Chair for Neuromuscular and Neurodegenerative Disorders by CSL Behring. BJB reports consultant/advisory board membership for Pfizer, Amicus Therapeutics, Inc., and Sanofi; and owns stocks in Lacerta Therapeutics. JD-M reports consulting fees/honoraria from Sarepta, Sanofi, Audentes; has received grant support from Sanofi, Spark and Boehringer Ingelheim; and payment for speaking from Sanofi, Sarepta and Lupin. MMD serves or recently served as a consultant for Abata/Third Rock, Abcuro, Amicus Therapeutics, Inc., argenx, Astellas, Cabaletta Bio, Catalyst, CNSA, Covance/ Labcorp, CSL Behring, Dianthus, Horizon, EMD Serono/Merck, Ig Society, Inc, Janssen Pharmaceuticals, Medlink, Octapharma, Priovant, Sanofi Genzyme, Shire Takeda, TACT/Treat NMD, UCB Biopharma, Valenza Bio and Wolters Kluwer Health/UpToDate; and has received research grants or contracts, or educational grants from Alexion/AstraZeneca, Alnylam Pharmaceuticals, Amicus Therapeutics, Inc., argenx, Bristol-Myers Squibb, Catalyst, CSL Behring, FDA/OOPD, GlaxoSmithKline, Genentech, Grifols, Mitsubishi Tanabe Pharma, MDA, NIH, Novartis, Octapharma, Orphazyme, Ra Pharma/UCB, Sanofi Genzyme, Sarepta Therapeutics, Shire Takeda, Spark Therapeutics, The Myositis Association, and UCB Biopharma/RaPharma. PSK has received research/grant support from Sanofi Genzyme and Amicus Therapeutics, Inc., and has received consulting fees and honoraria from Sanofi Genzyme, Amicus Therapeutics, Inc., JCR Pharmaceuticals, Bayer and Asklepios Biopharmaceutical, Inc. (AskBio). She is a member of the Pompe and Gaucher Disease Registry Advisory Board for Sanofi Genzyme, Pompe Disease Advisory Board for Amicus Therapeutics, Inc., and Advisory Board for Baebies. She has held equity in Asklepios Biopharmaceuticals and may receive milestone payments related to that equity in the future. HK served as a consultant for Alexion AstraZeneca Rare disease, argenx, UCB, Immunovant, Sanofi, and has received research grants or educational grants from Sanofi, MDA, and Healey ALS platform trial. TM has participated in an advisory capacity for Abbvie, Alexion, Amicus Therapeutics, Inc., Annji, argenx, Arvinas, Audentes, Cabaletta, Maze Therapeutics, Momenta, Ra Pharmaceuticals, Sanofi Genzyme, Sarepta, Spark Therapeutics, and UCB. He is a member of the medical advisory board for the Myositis Association, Neuromuscular Disease Foundation, Myasthenia Gravis Foundation of California and Myasthenia Gravis Foundation of America. He has received research funding from the Myositis Association, the Muscular Dystrophy Association, the NIH and from the following sponsors: Alexion, Amicus Therapeutics, Inc., Annji, argenx, Audentes, Bristol-Myers Squib, Cabaletta, Cartesian Therapeutics, Grifols, Momenta, Ra Pharmaceuticals, Sanofi Genzyme, Spark Therapeutics, UCB, and Valerion. He is a member of the data safety monitoring board for Acceleron, Applied Therapeutics, Sarepta, and the NIH. MR has received honoraria for educational symposia from Sanofi Genzyme and Amicus Therapeutics, Inc., and for participation on advisory boards for Sanofi, and Amicus Therapeutics, Inc. BS has received unrestricted research grants from Amicus Therapeutics, Inc., Astellas, Roche, Marigold Foundation, AMDA Foundation and speaker's honoraria from Amicus Therapeutics, Inc., Alexion, Kedrion, and Sanofi. He has participated as a scientific adviser for Amicus Therapeutics, Inc., argenx, Astellas, Bayer, Maze, Pepgen, Sanofi, and Spark. He declares no stocks or shares. NH and AK are employees of Certara, which is a paid consultant to Amicus Therapeutics, Inc. FH and SS are employees of and hold stock in Amicus Therapeutics, Inc. AT has received honorarium for educational talks from Sanofi Genzyme and Amicus Therapeutics, Inc. and for participation on advisory boards for Sanofi, Amicus Therapeutics, Inc., Aro and Spark. He is a member of the European Reference Network for Neuromuscular Disorders (EU-NMD) – Project ID 739543.

#### **Author details**

<sup>1</sup>Duke University Medical Center, Durham, NC, USA

<sup>2</sup>University of Florida, Gainesville, FL, USA

<sup>3</sup>Department of Neurology, University Hospitals Leuven, Leuven, Belgium <sup>4</sup>Laboratory for Muscle Diseases and Neuropathies, Department of Neurosciences, KU Leuven, Leuven, Belgium

<sup>5</sup>John Walton Muscular Dystrophy Research Centre, Newcastle University, Newcastle upon Tyne, UK

<sup>6</sup>Neuromuscular Disorders Unit, Neurology Department, Hospital de la Santa Creu I Sant Pau, Barcelona, Spain

<sup>7</sup>Centro de Investigación en Red en Enfermedades Raras (CIBERER), Barcelona, Spain

<sup>8</sup>Department of Neurology, University of Kansas Medical Center, Kansas City, KS, USA

<sup>9</sup>Department of Neurology & Rehabilitation Medicine, University of Cincinnati College of Medicine, Cincinnati, OH, USA

<sup>10</sup>Department of Neurology, University of California, Irvine, CA, USA

<sup>11</sup>Salford Royal NHS Foundation Trust, Salford, UK

<sup>12</sup>Friedrich-Baur-Institute at the Department of Neurology, LMU University Hospital, LMU Munich, Munich, Germany

<sup>13</sup>Certara GmbH, Lörrach, Germany

<sup>14</sup>Certara, Krakow, Poland

<sup>15</sup>Amicus Therapeutics, Inc., Princeton, NJ, USA

<sup>16</sup>Amicus Therapeutics Ltd, Marlow, UK

<sup>17</sup>ERN-NMD Center for Neuromuscular Disorders of Messina, Department of Clinical and Experimental Medicine, University of Messina, Messina, Italy

# Received: 5 April 2024 / Accepted: 26 October 2024 Published online: 13 November 2024

#### References

- Hers HG (1963) Alpha-Glucosidase deficiency in generalized glycogenstorage disease (Pompe's disease). Biochem J 86(1):11–16
- Lim JA, Li L, Raben N (2014) Pompe disease: from pathophysiology to therapy and back again. Front Aging Neurosci 6:177
- van der Ploeg AT, Reuser AJ (2008) Pompe's disease. Lancet 372(9646):1342–1353
- Cupler EJ, Berger KJ, Leshner RT, Wolfe GI, Han JJ, Barohn RJ, et al (2012) Consensus treatment recommendations for late-onset Pompe disease. Muscle Nerve 45(3):319–333
- Kishnani PS, Howell RR (2004) Pompe disease in infants and children. J Pediatr 144(5 Suppl):S35–S43
- Toscano A, Rodolico C, Musumeci O (2019) Multisystem late onset Pompe disease (LOPD): an update on clinical aspects. Ann Transl Med 7(13):284
- 7. Teener JW (2012) Late-onset Pompe's disease. Semin Neurol 32(5):506–511
- Kishnani PS, Corzo D, Nicolino M, Byrne B, Mandel H, Hwu WL, et al (2007) Recombinant human acid [alpha]-glucosidase: major clinical benefits in infantile-onset Pompe disease. Neurology 68(2):99–109
- Schoser B, Stewart A, Kanters S, Hamed A, Jansen J, Chan K, et al (2017)
   Survival and long-term outcomes in late-onset Pompe disease following alglucosidase alfa treatment: a systematic review and meta-analysis. J Neurol 264(4):621–630
- van der Ploeg AT, Clemens PR, Corzo D, Escolar DM, Florence J, Groeneveld GJ, et al (2010) A randomized study of alglucosidase alfa in late-onset Pompe's disease. N Engl J Med 362(15):1396–1406
- van der Ploeg AT, Kruijshaar ME, Toscano A, Laforet P, Angelini C, Lachmann RH, et al (2017) European consensus for starting and stopping enzyme replacement therapy in adult patients with Pompe disease: a 10-year experience. Eur J Neurol 24(6):768–e731
- Gutschmidt K, Musumeci O, Diaz-Manera J, Chien YH, Knop KC, Wenninger S, et al (2021) STIG study: real-world data of long-term outcomes of adults with Pompe disease under enzyme replacement therapy with alglucosidase alfa. J Neurol 268(7):2482–2492
- Harlaar L, Hogrel JY, Perniconi B, Kruijshaar ME, Rizopoulos D, Taouagh N, et al (2019) Large variation in effects during 10 years of enzyme therapy in adults with Pompe disease. Neurology 93(19):e1756–e1767
- 14. Semplicini C, De Antonio M, Taouagh N, Behin A, Bouhour F, Echaniz-Laguna A, et al (2020) Long-term benefit of enzyme replacement therapy with

- alglucosidase alfa in adults with Pompe disease: prospective analysis from the French Pompe Registry. J Inherit Metab Dis 43(6):1219–1231
- Stockton DW, Kishnani P, van der Ploeg A, Llerena Jr J, Boentert M, Roberts M, et al (2020) Respiratory function during enzyme replacement therapy in lateonset Pompe disease: longitudinal course, prognostic factors, and the impact of time from diagnosis to treatment start. J Neurol 267(10):3038–3053
- Diaz-Manera J, Kishnani PS, Kushlaf H, Ladha S, Mozaffar T, Straub V, et al (2021) Safety and efficacy of avalglucosidase alfa versus alglucosidase alfa in patients with late-onset Pompe disease (COMET): a phase 3, randomised, multicentre trial. Lancet Neurol 20(12):1012–1026
- Schoser B, Roberts M, Byrne BJ, Sitaraman S, Jiang H, Laforet P, et al (2021) Safety and efficacy of cipaglucosidase alfa plus miglustat versus alglucosidase alfa plus placebo in late-onset Pompe disease (PROPEL): an international, randomised, double-blind, parallel-group, phase 3 trial. Lancet Neurol 20(12):1027–1037
- 18. Blair HA (2023) Cipaglucosidase alfa: first approval. Drugs 83(8):739-745
- FDA (2023) Pombiliti and Opfolda. https://www.accessdata.fda.gov/scripts/opdlisting/oopd/detailedIndex.cfm?cfgridkey=601617. Accessed 10 Jan 2024
- EMA (2023) Pombiliti. https://www.ema.europa.eu/en/medicines/human/EP AR/pombiliti. Accessed 10 Jan 2024
- EMA (2023) Opfolda. https://www.ema.europa.eu/en/medicines/human/EPA R/opfolda. Accessed 10 Jan 2024
- Harfouche M, Kishnani PS, Krusinska E, Gault J, Sitaraman S, Sowinski A, et al (2020) Use of the patient-reported outcomes measurement information system (PROMIS(R)) to assess late-onset Pompe disease severity. J Patient Rep Outcomes 4(1):83
- Gungor D, de Vries JM, Hop WC, Reuser AJ, van Doorn PA, van der Ploeg AT, et al (2011) Survival and associated factors in 268 adults with Pompe disease prior to treatment with enzyme replacement therapy. Orphanet J Rare Dis 6:34
- Iolascon G, Vitacca M, Carraro E, Chisari C, Fiore P, Messina S, et al (2020)
   Adapted physical activity and therapeutic exercise in late-onset Pompe disease (LOPD): a two-step rehabilitative approach. Neurol Sci 41(4):859–868
- Hagemans ML, Laforet P, Hop WJ, Merkies IS, Van Doorn PA, Reuser AJ, et al (2007) Impact of late-onset Pompe disease on participation in daily life activities: evaluation of the Rotterdam Handicap Scale. Neuromuscul Disord 17(7):537–543
- Yuan M, Andrinopoulou ER, Kruijshaar ME, Lika A, Harlaar L, van der Ploeg AT, et al (2020) Positive association between physical outcomes and patientreported outcomes in late-onset Pompe disease: a cross sectional study. Orphanet J Rare Dis 15(1):232
- Hamed A, An Haack K, Gwaltney C, Baranowski E, Stewart A, Krupnick R, et al (2021) Qualitative interviews to improve patient-reported outcome measures in late-onset Pompe disease: the patient perspective. Orphanet J Rare Dis 16(1):428
- 28. Deshpande PR, Rajan S, Sudeepthi BL, Abdul Nazir CP (2011) Patient-reported outcomes: a new era in clinical research. Perspect Clin Res 2(4):137–144
- van der Beek NA, Hagemans ML, van der Ploeg AT, van Doorn PA, Merkies IS (2013) The Rasch-built Pompe-specific activity (R-PAct) scale. Neuromuscul Disord 23(3):256–264
- Hagemans ML, van Schie SP, Janssens AC, van Doorn PA, Reuser AJ, van der Ploeg AT (2007) Fatigue: an important feature of late-onset Pompe disease. J Neurol 254(7):941–945

- 31. Kishnani PS, Shohet S, Raza S, Hummel N, Castelli JP, Sitaraman Das S, et al (2024) Validation of the Patient-Reported Outcomes Measurement Information System (PROMIS\*) physical function questionnaire in late-onset Pompe disease using PROPEL phase 3 data. J Patient Rep Outcomes 8(1):13
- 32. EuroQol G (1990) EuroQol–a new facility for the measurement of health-related quality of life. Health Policy 16(3):199–208
- Feng YS, Kohlmann T, Janssen MF, Buchholz I (2021) Psychometric properties of the EQ-5D-5L: a systematic review of the literature. Qual Life Res 30(3):647–673
- Hubig L, Sussex AK, MacCulloch A, Hughes D, Graham R, Morris L, et al (2023)
   Quality of life with late-onset Pompe Disease: qualitative interviews and general public utility estimation in the United Kingdom. J Health Econ Outcomes Res 10(1):41–50
- Rampakakis E, Ste-Marie PA, Sampalis JS, Karellis A, Shir Y, Fitzcharles MA (2015) Real-life assessment of the validity of patient global impression of change in fibromyalgia. RMD Open 1(1):e000146
- Dodick DW, Silberstein S, Saper J, Freitag FG, Cady RK, Rapoport AM, et al (2007) The impact of topiramate on health-related quality of life indicators in chronic migraine. Headache 47(10):1398–1408
- Liu H, Tan AD, Qin R, Sargent DJ, Grothey A, Buckner JC, et al (2015) Comparing and validating simple measures of patient-reported peripheral neuropathy for oncology clinical trials: NCCTG N0897 (Alliance) a pooled analysis of 2440 patients. SOJ Anesthesiol Pain Manag 2(2)
- Cella D, Riley W, Stone A, Rothrock N, Reeve B, Yount S, et al (2010) The Patient-Reported Outcomes Measurement Information System (PROMIS) developed and tested its first wave of adult self-reported health outcome item banks: 2005-2008. J Clin Epidemiol 63(11):1179–1194
- Health Measures (2022) PROMIS Short Form v2.0 Physical Function 20a. https://www.healthmeasures.net/index.php?ltemid=992. Accessed 5 Nov 2023
- van Hout B, Janssen MF, Feng YS, Kohlmann T, Busschbach J, Golicki D, et al (2012) Interim scoring for the EQ-5D-5L: mapping the EQ-5D-5L to EQ-5D-3L value sets. Value Health 15(5):708–715
- Swigris JJ, Kuschner WG, Jacobs SS, Wilson SR, Gould MK (2005) Healthrelated quality of life in patients with idiopathic pulmonary fibrosis: a systematic review. Thorax 60(7):588–594
- 42. Federal Joint Committee– Gemeinsamer Bundesausschuss (2024) Resolution of the Federal Joint Committee on an Amendment of the Pharmaceuticals Directive: annex XII– benefit Assessment of Medicinal Products with New Active Ingredients according to Section 35a (SGB V) Cipaglucosidase alfa (Pompe disease, combination with miglustat). https://www.g-ba.de/downloads/39-1464-6454/2024-02-01\_AM-RL-XII\_Cipaglucosidase-alfa\_D-964\_EN.pdf. Accessed 29 Aug 2024

# **Publisher's Note**

Springer Nature remains neutral with regard to jurisdictional claims in published maps and institutional affiliations.