Lawrence Berkeley National Laboratory

LBL Publications

Title

Bicontinuous structured liquids with sub-micrometre domains using nanoparticle surfactants

Permalink

https://escholarship.org/uc/item/1wg0h320

Journal

Nature Nanotechnology, 12(11)

ISSN

1748-3387

Authors

Huang, Caili Forth, Joe Wang, Weiyu et al.

Publication Date

2017-11-01

DOI

10.1038/nnano.2017.182

Peer reviewed

Bicontinuous structured liquids with sub-micrometre domains using nanoparticle surfactants

Caili Huang^{1,2,3}, Joe Forth¹, Weiyu Wang⁴, Kunlun Hong⁴, Gregory S. Smith³, Brett A. Helms^{1,5} and Thomas P. Russell^{1,2,6,7*}

Bicontinuous jammed emulsions (or bijels) are tortuous, interconnected structures of two immiscible liquids, kinetically trapped by colloidal particles that are irreversibly bound to the oil-water interface^{1,2}. A wealth of applications has been proposed for bijels in catalysis, energy storage and molecular encapsulation³⁻⁵, but large domain sizes (on the order of 5 μ m or larger) and difficulty in fabrication pose major barriers to their use⁶⁻⁸. Here, we show that bijels with sub-micrometre domains can be formed via homogenization, rather than spinodal decomposition. We achieve this by using nanoparticle surfactants: polymers and nanoparticles of complementary functionality (for example, ionpairing) that bind to one another at the oil-water interface^{9,10}. This allows the stabilization of the bijel far from the demixing point of the liquids, with interfacial tensions on the order of 20 mN m⁻¹. Furthermore, our strategy is extremely versatile, as solvent, nanoparticle and ligand can all be varied.

In response to a change in temperature¹¹ or chemical composition^{7,12}, certain liquids de-mix by spinodal decomposition, forming two continuous, interconnected domains with a single characteristic length scale. If colloidal particles that wet both liquids are included in this system, they can adsorb onto the oilwater interface during the demixing process. The energy cost of removing these particles from the interface is typically extremely large and can exceed thermal energy by several orders of magnitude depending on the size of the particles, the oil-water, oil-particle and water-particle surface tensions, and the line tension of the three-phase contact line ^{13,14}. As the system coarsens, the areal density of the particles increases and, provided the particles are adsorbed irreversibly to the oil-water interface, the particle assembly eventually jams, arresting further coarsening of the system and locking in its structure^{3,15}. Remarkably, if the surface chemistry of the particles is tuned such that they wet both liquids equally, the particles impose no curvature on the system and an interconnected network of liquid domains known as a 'bijel' (bicontinuous jammed emulsions) is formed^{1,2,16}. This requires that a number of rather rigid criteria be fulfilled, meaning that bijels are extremely difficult to produce^{4,5,17}. Furthermore, the lower bound of the resultant domain size is typically rather large (\sim 5 μ m), limiting their potential for energy storage and catalysis applications.

Reducing particle size to the nanoscale regime is a promising solution to many of these limitations. Owing to their smaller size and hence greater diffusion coefficient, nanoparticles are known to adsorb onto liquid–liquid interfaces more rapidly below a critical




Figure 1 | Formation of bijel structures. a, Schematic showing the formation of bijels formed by the jamming of nanoparticle surfactants at the oil-water interface. **b**, Emulsions stabilized by a single molecular weight of PDMS-NH₂ in toluene (1.61 mmol Γ^{-1}). (i) $M_{\rm W}$ = 1,000 g mol⁻¹. (ii) $M_{\rm W}$ = 3,000 g mol⁻¹; water contains 1 mg ml⁻¹ nanoparticles. (iii) A liquid bicontinuous system stabilized by nanoparticle surfactants consisting of an equimolar mixture of 1,000 g mol⁻¹ and 3,000 g mol⁻¹ PDMS-NH₂ (1.61 mmol Γ^{-1}) and nanoparticles (0.5 mg ml⁻¹).

size of \sim 5 µm (refs 13,18). Furthermore, a nanoparticle dispersion will stabilize a greater surface area at a given volume fraction, as there will be greater particle cross-sectional area per unit volume¹³. However, ensuring uptake and irreversible binding of nanoparticles to the oil–water interface has proven to be difficult, as has producing the promised reduction in domain size¹⁹. Applying the binding of

¹Materials Sciences Division, Lawrence Berkeley National Laboratory, One Cyclotron Road, Berkeley, California 94720, USA. ²Polymer Science and Engineering Department, University of Massachusetts, 120 Governors Drive, Conte Center for Polymer Research, Amherst, Massachusetts 01003, USA. ³Neutron Science Directorate, Oak Ridge National Laboratory, Tennessee 37831, USA. ⁴Center for Nanophase Materials Sciences, Oak Ridge National Laboratory, Oak Ridge, Tennessee 37831, USA. ⁵The Molecular Foundry, Lawrence Berkeley National Laboratory, One Cyclotron Road, Berkeley, California 94720, USA. ⁶Beijing Advanced Innovation Center for Soft Matter Science and Engineering, Beijing University of Chemical Technology, Beijing 100029, China. ⁷WPI-Advanced Institute for Materials Research (WPI-AIMR), Tohoku University, 2-1-1 Katahira, Aoba, Sendai 980-8577, Japan. *e-mail: russell@mail.pse.umass.edu

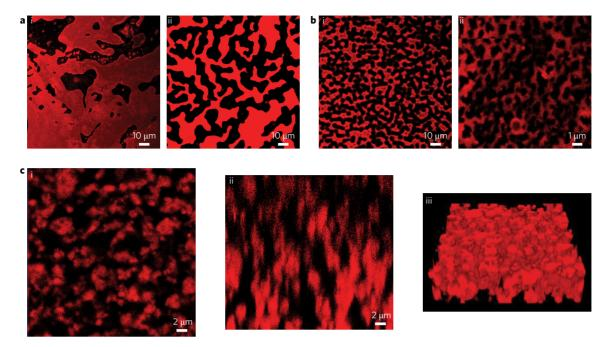


Figure 2 | Impact of altering the particle concentration and molar ratio of functional polymer upon system morphology and its three-dimensional bicontinuous structure. **a**, Liquid bicontinuous systems formed by nanoparticle surfactants with a nanoparticle concentration of (i) 0.1 and (ii) 0.5 mg ml⁻¹ at a fixed concentration of PDMS-NH₂ (1.61 mmol l⁻¹). **b**, Bicontinuous morphologies formed by nanoparticle surfactants at constant particle concentration (1 mg ml⁻¹) with varying concentration of PDMS-NH₂ from (i) 0.161 to (ii) 16.1 mmol l⁻¹. **c**, Cross-sections of a confocal *z* stack of the bijels taken (i) parallel and (ii) normal to the focal plane and (iii) the reconstructed three-dimensional morphology of the system formed by nanoparticle surfactants with a nanoparticle concentration of 5 mg ml⁻¹ and PDMS-NH₂ of 16.1 mmol l⁻¹.

nanoparticles and functional polymers of complementary functionality at the oil-water interface to form elastic nanoparticle surfactant films^{9,10} allows us to stabilize bijels using liquids far from their demixing point (that is, with an interfacial tension on the order of 10-30 mN m⁻¹). These interfacial films consist of hydrophilic, carboxylic acid-functionalized polystyrene (PS-CO₂H) nanoparticles dispersed in water and hydrophobic, amine-functionalized polydimethylsiloxane (PDMS-NH₂) in oil (for example, toluene). A schematic of the system, showing the locations of the components and the resultant structures they stabilize against coalescence, is presented in Fig. 1a. There are many benefits to using such a system. Using colloidal particles alone requires extremely careful modification of the surface chemistry of the particle to achieve neutral wetting conditions. The requirement that the system undergo liquid-liquid phase separation limits the choices of fluids available and makes it challenging to generate large volumes of bicontinuous materials. Until now, nanoparticles (diameter <50 nm) have been of limited use in bijel stabilization owing to their comparatively low binding energies to the oil-water interface, especially at the low surface tensions present in bijels. The binding of the functional polymers to the particle surface increases this binding energy, trapping the nanoparticle surfactants at the interface despite their small size.

We began by studying a system of two different molecular weights of PDMS-NH $_2$ containing a single amine group (molecular weight, $M_{\rm w}=1,000$ and 3,000 g mol $^{-1}$) in toluene and 16.5 nm PS-CO $_2$ H nanoparticles in water. When agitated by shaking, equal-volume mixtures of oil and water form emulsions with a characteristic diameter on the micrometre scale. Low-molecular-weight PDMS-NH $_2$ (1,000 g mol $^{-1}$) tends to form either oil-in-water-in-oil double emulsions (Fig. 1b,i) or water-in-oil emulsions (Supplementary Fig. 5), while high-molecular-weight PDMS-NH $_2$ (3,000 g mol $^{-1}$) tends to form water-in-oil emulsions (Fig. 1b,ii), suggesting that the relative size of the hydrophobic moiety of the functional polymer imposes a curvature upon the system. In both instances droplets are aspherical, demonstrating the interfacial elasticity of the system. We have also found that nanoparticle surfactant

formation results in the spontaneous emulsification of toluene in a macroscopic water droplet (Supplementary Fig. 4). If a mixture of high- and low-molecular-weight functional polymers in toluene is used and the system is agitated in a vortex mixer, extended domains of oil and water form, creating a bijel. These regions have a characteristic channel diameter, of 10 μm or less, but extend far beyond the field of view accessible on a single micrograph, suggesting that the system is homogeneous, as shown in Fig. 1b,iii.

Insight into the formation mechanism and structure of these bijels is given by studying the parameters that govern their stability, structure and domain size. The particles alone are not interfacially active, and the functional polymers alone do not impart the system with the interfacial elasticity necessary to arrest coalescence. This synergistic stabilization mechanism means that reducing the concentration of either the functional polymers or the particles will increase the domain size of the system. At low particle concentrations of 0.1 mg ml⁻¹, the system coalesces extensively (Fig. 2a,i). Increasing the particle concentration to 0.5 mg ml⁻¹ results in the stabilization of a bijel (Fig. 2a,ii). Varying the functional polymer concentration by two orders of magnitude, from 0.161 to 16.1 mmol l⁻¹, has the effect of reducing the domain size by an order of magnitude from 10 to 1 µm (Fig. 2b,i and ii). We have also extensively probed the effect of using different mixtures of polymers of different molecular weights. We have successfully formed liquid-bicontinuous systems using a wide range of molecular weights of functional polymer $(M_w = 1-10 \text{ kg mol}^{-1})$, a range of molar ratios of nanoparticles to polymer, and a broad scope of volumetric ratio between water and oil (Supplementary Figs 6-8). We find that the only necessary condition for the formation of these bijel structures is the use of a mixture of molecular weights of polymer, and a sufficiently high concentration of particles.

Three-dimensional laser scanning confocal microscopy demonstrates the interconnected nature of the structures. A fluorescence confocal z stack of the bijels was taken; Fig. 2c,i shows a single slice of this. An orthogonal slice of this z stack, in which




Figure 3 | Probing the homogeneity of a small-domain bijel. a, Confocal micrographs of a bijel made using high concentrations of particles (10 mg ml⁻¹) and PDMS-NH₂ (16.1 mmol l⁻¹) at increasing (left to right) depths within the sample. Red, toluene; black, water. **b**, Magnification of the images in **a**, generated by oversampling. **c**, Inversion of the vial containing the sample imaged in **a** and **b**.




Figure 4 | Generalization of the bijel system. a-c, Confocal fluorescence images of liquid bicontinuous systems formed by nanoparticle surfactants consisting of silica- CO_2H nanoparticles (25 mg ml⁻¹, aqueous dispersion) and PDMS- NH_2 ($M_w = 1,000$ and 3,000 g mol⁻¹, 16.1 mmol l⁻¹, in toluene) (**a**); PS- CO_2H nanoparticles (10 mg ml⁻¹, aqueous dispersion) and PS- NH_2 ($M_w = 1,000$ and 5,000 g mol⁻¹, 16.1 mmol l⁻¹, in toluene) (**b**); PS- CO_2H nanoparticles (10 mg ml⁻¹, aqueous dispersion) and PDMS- NH_2 ($M_w = 1,000$ and 3,000 g mol⁻¹, 16.1 mmol l⁻¹, in decane) (**c**). Insets: Vials containing the sample imaged in **a-c** show that the systems do not flow upon inversion.

we image 100 μ m into the system, is shown in Fig. 2c,ii. A three-dimensional reconstruction of the confocal z stacks is presented in Fig. 2c,iii. Several videos showing rotations of these three-dimensional reconstructions, of various sample thicknesses, are shown in the Supplementary Information; these clearly show the interconnected and bicontinuous nature of the structure.

Bijels are formed via arrested spinodal decomposition, yielding structures with approximately zero mean curvature²⁰; this is achieved by using particles that wet both liquids equally and thus do not impose any curvature upon the system^{16,17}. By contrast, our liquidbicontinuous systems are produced using high shear rates and therefore during the initial stages of formation will consist of droplets. The bicontinuous structure of the system can be attributed to the coarsening processes that the system undergoes after being sheared—a combination of varying local curvature being imposed by the different molecular weights of functional polymer and a limited coalescence process in which the system coarsens until it reaches a critical interfacial density of particles that arrests further coalescence²¹. Increasing the molecular weight of the functional polymer reverses the sign of both principal radii of curvature of the nanoparticle surfactant stabilized emulsions (that is, it causes phase inversion from an oil-in-water to a water-in-oil emulsion) (Fig. 1a). The bicontinuous system in Figs 1b,iii, 2 and 3, in which mixtures of functional polymer of different $M_{\rm w}$ are used, clearly shows regions in which the domains have both the same and differing signs of principal radii of curvature, which we attribute to the presence of the different molecular weights of polymers used (illustrated in the schematic in Fig. 1a). We believe that the different molecular weights of polymer give rise to different effective contact angles for the particles in our system, with the larger-molecular-weight polymer giving rise to effectively hydrophobic particles. This effect is not entirely unlike that described in ref. 22, in which appropriately chosen mixtures of hydrophilic and hydrophobic particles also give rise to the formation of bicontinuous structures, albeit via spinodal decomposition. The spatial distribution of particles with contact angles above and below 90°, both within the bijels of ref. 22 and the shear-produced bijels shown here, is an open question and clearly one of great relevance given the results shown in our work.

Increasing the concentration of both functional polymers and particles in the system allows us to probe the smallest length scale that can be produced in our liquid bicontinuous systems. In emulsions and bijels, the domain size d (for example, droplet diameter and channel width) scales with emulsifier concentration c as $d \sim c^{-1}$ (refs 2,3,23,24). Accordingly, using 10 mg ml⁻¹ PS-CO₂H nanoparticles

and 16.1 mmol l⁻¹ PDMS-NH₂ yields a bijel structure with remarkably small domains. Imaging the system by sampling above the diffraction limit adds no information, but clarifies the image significantly, showing that the channel width in the system is ~500 nm (Fig. 3b), roughly twice the diffraction limit of the objective used. This represents a reduction in domain size of over an order of magnitude relative to the current state of the art¹⁹. Significant further reductions in channel diameter could be achieved by using more energetic homogenization methods (for example, a rotor–stator or ultrasonic probe), and we are currently investigating this by hard and soft X-ray and neutron scattering methods. If the material is a gel, it cannot flow. When inverted for one week (Fig. 3c), this fully liquid system remains intact, demonstrating the presence of a yield stress, which is further indicative of the bicontinuous nature of the system.

In comparison with bijels produced via spinodal decomposition, which require the fulfilment of several stringent criteria for successful preparation, we can readily produce bijels structures using a range of chemistries. We show that, if a mixture of molecular weights of functional polymers is used to synthesize the system, the solvents, particles and functional polymers can all be changed. We have successfully synthesized bijel structures using silica-CO₂H nanoparticles (Fig. 4a), PS-CO₂H nanoparticles and PS-NH₂ functional polymer (Fig. 4b) and decane as the non-polar phase (Fig. 4c). In previous work we have shown that nanoparticles^{9,10}, graphene sheets²⁵ and carbon nanotubes²⁶ can all be used to form nanoparticle surfactants that impart an interfacial rigidity upon liquid–liquid systems, suggesting potential for the facile generation of bijels with functionalized interfaces, tailored to a desired application.

In conclusion, nanoparticles have been successfully applied to generate bijel structures with sub-micrometre domains, bringing them into the realm of nanotechnology. This is an essential first step in formulating them for specific industrial applications, with homogenization (or stirring, in the case of highly viscous liquids)²⁷ providing a pathway to scale-up. We have shown that the benefits are manifold: bijel generation is greatly simplified, more versatile chemistries can be used, and domain size is reduced by over an order of magnitude. We foresee diverse applications for these systems as multiphase microreactors, microfluidic devices, membrane contactors and multiscale porous materials. Furthermore, the use of stimulus-responsive nanoparticle surfactants has the potential for the generation of reconfigurable liquid bicontinuous systems that can be reshaped by an external field on demand.

Methods

Methods and any associated references are available in the online version of the paper.

Received 18 March 2017; accepted 21 July 2017; published online 25 September 2017

References

- Stratford, K., Adhikari, R., Pagonabarraga, I., Desplat, J.-C. & Cates, M. E. Colloidal jamming at interfaces: a route to fluid-bicontinuous gels. Science 309, 2198–2201 (2005).
- Herzig, E. M., White, K. A., Schofield, A. B., Poon, W. C. K. & Clegg, P. S. Bicontinuous emulsions stabilized solely by colloidal particles. *Nat. Mater.* 6, 966–971 (2007).
- Cates, M. E. & Clegg, P. S. Bijels: a new class of soft materials. Soft Matter 4, 2132–2138 (2008).
- Lee, M. N. & Mohraz, A. Bicontinuous macroporous materials from bijel templates. Adv. Mater. 22, 4836–4841 (2010).
- Tavacoli, J. W., Thijssen, J. H. J., Schofield, A. B. & Clegg, P. S. Novel, robust, and versatile bijels of nitromethane, ethanediol, and colloidal silica: capsules, subten-micrometer domains, and mechanical properties. *Adv. Funct. Mater.* 21, 2020–2027 (2011).
- Lee, M. N., Thijssen, J. H. J., Witt, J. A., Clegg, P. S. & Mohraz, A. Making a robust interfacial scaffold: bijel rheology and its link to processability. Adv. Funct. Mater. 23, 417–423 (2013).

- Haase, M. F., Stebe, K. J. & Lee, D. Continuous fabrication of hierarchical and asymmetric bijel microparticles, fibers, and membranes by solvent transferinduced phase separation (STRIPS). Adv. Mater. 27, 7065–7071 (2015).
- Rumble, K. A., Thijssen, J. H. J., Schofield, A. B. & Clegg, P. S. Compressing a spinodal surface at fixed area: bijels in a centrifuge. Soft Matter 12, 4375–4383 (2016).
- Cui, M., Emrick, T. & Russell, T. P. Stabilizing liquid drops in nonequilibrium shapes by the interfacial jamming of nanoparticles. Science 342, 460–463 (2013).
- Huang, C. et al. Structured liquids with pH-triggered reconfigurability. Adv. Mater. 28, 6612–6618 (2016).
- 11. Hijnen, N., Cai, D. & Clegg, P. S. Bijels stabilized using rod-like particles. *Soft Matter* 11, 4351–4355 (2015).
- Haase, M. F., Sharifi-Mood, N., Lee, D. & Stebe, K. J. In situ mechanical testing of nanostructured bijel fibers. ACS Nano 10, 6338–6344 (2016).
- Binks, B. P. & Horozov, T. S. Colloidal Particles at Liquid Interfaces (Cambridge Univ. Press, 2008).
- 14. Wi, H. S., Cingarapu, S., Klabunde, K. J. & Law, B. M. Nanoparticle adsorption at liquid-vapor surfaces: influence of nanoparticle thermodynamics, wettability, and line tension. *Langmuir* 27, 9979–9984 (2011).
- Clegg, P. S. et al. Emulsification of partially miscible liquids using colloidal particles: nonspherical and extended domain structures. *Langmuir* 23, 5984–5994 (2007).
- Kralchevsky, P. A., Ivanov, I. B., Ananthapadmanabhan, K. P. & Lips, A. On the thermodynamics of particle-stabilized emulsions: curvature effects and catastrophic phase inversion. *Langmuir* 21, 50–63 (2005).
- 17. Jansen, F. & Harting, J. From bijels to Pickering emulsions: a lattice Boltzmann study. *Phys. Rev. E* **83**, 1–11 (2011).
- 18. Forth, J. & Clegg, P. S. Using a molecular stopwatch to study particle uptake in Pickering emulsions. *Langmuir* **32**, 6387–6397 (2016).
- Reeves, M., Brown, A. T., Schofield, A. B., Cates, M. E. & Thijssen, J. H. J. Particle-size effects in the formation of bicontinuous Pickering emulsions. *Phys. Rev. E* 92, 032308 (2015).
- Reeves, M., Stratford, K. & Thijssen, J. H. J. Quantitative morphological characterization of bicontinuous Pickering emulsions via interfacial curvatures. Soft Matter 12, 4082–4092 (2016).
- Arditty, S., Whitby, C. P., Binks, B. P., Schmitt, V. & Leal-Calderon, F. Some general features of limited coalescence in solid-stabilized emulsions. *Eur. Phys. J.* E 11, 273–281 (2003).
- Cai, D. & Clegg, P. S. Stabilizing bijels using a mixture of fumed silica nanoparticles. *Chem. Commun.* 51, 16984–16987 (2015).
- Binks, B. P. & Lumsdon, S. O. Pickering emulsions stabilized by monodisperse latex particles: effects of particle size. *Langmuir* 17, 4540–4547 (2001).
- Tcholakova, S., Denkov, N. D. & Lips, A. Comparison of solid particles, globular proteins and surfactants as emulsifiers. *Phys. Chem. Chem. Phys.* 10, 1608–1627 (2008).
- Sun, Z., Feng, T. & Russell, T. P. Assembly of graphene oxide at water/oil interfaces: tessellated nanotiles. *Langmuir* 29, 13407–13413 (2013).
- Feng, T., Hoagland, D. A. & Russell, T. P. Assembly of acid-functionalized singlewalled carbon nanotubes at oil/water interface. *Langmuir* 30, 1072–1079 (2014).
- Cai, D., Clegg, P. S., Li, T., Rumble, K. A. & Tavacoli, J. W. Bijels formed by direct mixing. Soft Matter 13, 4824–4829 (2017).

Acknowledgements

This work was supported by the US Department of Energy (DOE), Office of Science, Basic Energy Sciences, Materials Sciences and Engineering Division under contract no. DE-AC02-05-CH11231 within the Adaptive Interfacial Assemblies Towards Structuring Liquids programme (KCTR16). PDMS-NH₂ polymers were synthesized and characterized at the Molecular Foundry, which is a DOE Office of Science User Facility supported by the Office of Science, Office of Basic Energy Sciences, under contract no. DE-AC02-05CH11231. B.A.H. acknowledges additional support from the Office of Science, Office of Basic Energy Sciences, US DOE, under the same contract. Portions of this work, including the synthesis and characterization of PS-NH₂ polymers, were conducted at the Center for Nanophase Materials Sciences, which is a DOE Office of Science User Facility. The Research at Oak Ridge National Laboratory's Spallation Neutron Source was sponsored by the Scientific User Facilities Division, Office of Basic Energy Sciences, US DOE.

Author contributions

C.H., J.F., B.A.H. and T.P.R. designed the study, discussed the results and commented on the manuscript. C.H. performed all the experiments and analysed all the data. C.H. and B.A.H. synthesized and characterized the PDMS-NH $_2$. C.H., W.W., K.H. and G.S.S. synthesized and characterized the PS-NH $_2$. All authors contributed to manuscript completion and revision.

Additional information

Supplementary information is available in the online version of the paper. Reprints and permissions information is available online at www.nature.com/reprints. Publisher's note: Springer Nature remains neutral with regard to jurisdictional claims in published maps and institutional affiliations. Correspondence and requests for materials should be addressed to T.P.R.

Competing financial interests

The authors declare no competing financial interests.

Methods

Materials. Crosslinked PS-CO₂H nanoparticles (diameter, 16.5 nm) and silica-CO₂H nanoparticles (diameter, 25 nm) were obtained as an aqueous dispersion from Microspheres-Nanospheres. The pH of the aqueous dispersions was adjusted to ~6 using 1.0 M NaOH or HCl. Monoamino-terminated polydimethylsiloxanes (PDMS-NH₂, $M_{\rm w}$ = 1,000, 3,000, 5,000 or 10,000 g mol⁻¹) were synthesized using organocatalytic ring-opening polymerization with a procedure reported in our previous work²⁸. Monoamino-terminated polystyrenes (PS-NH₂, $M_w = 1,000$ or 5,000 g mol⁻¹) were synthesized via living anionic polymerization in a sealed glass apparatus under high-vacuum conditions (10⁻⁷ torr). Styrene, 1-(3-bromopropyl)-2,2,5,5-tetramethyl-1-aza-2,5-disilacyclopentane, 2-chlorobutane, benzene, hexane and diphenylethylene were purchased from Sigma Aldrich and purified under highvacuum conditions²⁹. Lithium, n-butyl lithium, tetrabutylammonium fluoride (1.0 M in THF) and Nile red were purchased from Sigma Aldrich and used as received. Sec-butyl lithium was prepared by reacting 2-chlorobutane with lithium metal under vacuum³⁰. Chloroform and hexanes were purchased from Fisher Scientific and used as received. Deionized water was obtained from a Milli-Q water purification system.

Characterization. Proton nuclear magnetic resonance (1 H NMR) was carried out on a Varian VNMRS 500 instrument. Samples were dissolved in deuterated chloroform (CDCl₃). Number-average molecular weights (M_n) and polydispersity (PDI) were measured by size exclusion chromatography in THF (1 ml min⁻¹) at 40 °C using a Waters Alliance 2695 separations module, three Polymer Labs PLgel 5 μ m mixed C columns in series, a Wyatt DAWN HELEOS II ambient 18-angle light-scattering detector, and a Wyatt Optilab T-rEX differential refractive index detector. Matrix-assisted laser desorption/ionization—time of flight spectroscopy (MALDI—TOF MS) measurements were obtained on a Bruker Reflex III instrument equipped with a nitrogen laser (λ = 337 nm) in reflection mode. The matrix was dithranol (>99%, Sigma Aldrich). The ratio of matrix to sample was 10:1 (in mg ml⁻¹), with silver trifluoroacetate (>99%, Sigma Aldrich) used as the cation source. Confocal

microscopy morphologies were obtained using a Zeiss LSM 710 confocal laser scanning microscope with a Plan-Apochromat \times 63, 1.40 oil-immersion objective. Three-dimensional reconstructions of the confocal z stacks were generated using the 3D Viewer plug-in for Image]³¹.

Preparation of emulsions and bicontinuous liquids. Nile red (0.1 mg ml $^{-1}$) was introduced to the toluene solution for fluorescent labelling. Emulsions or bicontinuous liquids were prepared by mixing the organic solvent phase (toluene containing PDMS-NH $_2$ in different concentrations and/or molecular weight, or containing PS-NH $_2$; or decane containing PDMS-NH $_2$) and the aqueous phase (deionized water containing PS-CO $_2$ H nanoparticles in different concentrations, or containing silica-CO $_2$ H nanoparticles) in different volumetric ratios and stirring vigorously by vortex at 3,200 r.p.m.

Data availability. The data that support the findings of this study are available from the corresponding author upon reasonable request.

References

- Huang, C. et al. Self-regulation of nanoparticle surfactant structure and assembly at liquid/liquid interfaces: a route to adaptive structuring of liquids. Langmuir 33, 7994–8001 (2017).
- Uhrig, D. & Mays, J. W. Experimental techniques in high-vacuum anionic polymerization. J. Polym. Sci. Polym. Chem. 43, 6179–6222 (2005).
- Wang, W. et al. High temperature thermoplastic elastomers synthesized by living anionic polymerization in hydrocarbon solvent at room temperature. Macromolecules 49, 2646–2655 (2016).
- Schmid, B., Schindelin, J., Cardona, A., Longair, M. & Heisenberg, M. A high-level 3D visualization API for Java and ImageJ. *BMC Bioinformatics* 11, 274 (2010).