# Lawrence Berkeley National Laboratory

**Climate & Ecosystems** 

## Title

Methodological uncertainty in estimating carbon turnover times of soil fractions

## Permalink

https://escholarship.org/uc/item/2bs246x8

## Authors

Feng, Wenting Shi, Zheng Jiang, Jiang <u>et al.</u>

## **Publication Date**

2016-09-01

## DOI

10.1016/j.soilbio.2016.06.003

Peer reviewed

# Methodological uncertainty in estimating carbon turnover times of soil fractions

Author links open overlay

panel<u>WentingFeng&ZhengShi&JiangJiang&JianyangXia&JunyiLiang&JizhongZhou&YiqiLuo</u>& Show more

https://doi.org/10.1016/j.soilbio.2016.06.003Get rights and content

## Highlights

•

C turnover times of soil fractions differ significantly among estimate methods.

C turnover times of soil fractions generally follow the order: incubation  $< {}^{13}C < {}^{14}C$ .

C turnover times of soil fractions: <sup>14</sup>C conventional model > <sup>14</sup>C bomb model.

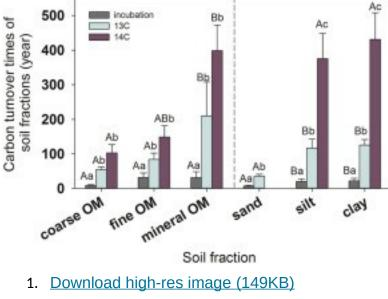
All methods show C turnover times of soil fractions rise with decreasing particle size.

## Abstract

Improving predictions of soil organic carbon (SOC) dynamics by multi-compartment models requires validation of turnover times of different SOC pools. Techniques such as laboratory incubation and isotope analysis have been adopted to estimate C turnover times, yet no studies have systematically compared these techniques and assessed the uncertainties associated with them. Here, we tested whether C turnover times of soil fractions were biased by methodology, and how this changed across soil particle sizes and ecosystems. We identified 52 studies that quantified C turnover times in different soil particles fractionated either according to aggregate size (e.g., macro-versus microaggregates) or according to soil texture (e.g., sand versus silt versus clay). C turnover times of these soil fractions were estimated by one of three methods: laboratory incubation (16 studies),  $\delta^{13}$ C shift due to C<sub>3</sub>–C<sub>4</sub> vegetation change (25 studies), and  $^{14}$ C dating (19 studies). All methods showed that C turnover times of soil fractions generally increase with decreasing soil particle size. However, estimates of C turnover times within soil fractions differed significantly among methods, with incubation estimating the shortest turnover times and <sup>14</sup>C the longest. The short C turnover times estimated by incubation are likely due to optimal environmental conditions for microbial

decomposition existing in these studies, which is often a poor representation of field conditions. The <sup>13</sup>C method can only be used when documenting a successive C<sub>3</sub>versus C<sub>4</sub> vegetation shift. C turnover times estimated by <sup>14</sup>C were systematically higher than those estimated by <sup>13</sup>C, especially for fine soil fractions (*i.e.*, silt and clay). Overall, our findings highlight methodological uncertainties in estimating C turnover times of soil fractions, and correction factors should be explored to account for methodological bias when C turnover times estimated from different methods are used to parameterize soil C models.

Graphical abstract



- 2. Download full-size image
- Previous article in issue
- Next article in issue

Keywords

Soil organic carbon

Turnover

<sup>13</sup>C

 ${}^{14}C$ 

Incubation

Fraction

1. Introduction

Uncertainty in predicting carbon-climate feedbacks largely stems from poor representation of soil organic carbon (SOC) pools. This is an important consideration as SOC is the largest C pool in terrestrial ecosystems and perturbation of it strongly modulates climate change(Todd-Brown et al., 2013, Koven et al., 2015, Luo et al., <u>2016</u>). SOC is heterogeneous in terms of composition, structure, location, and stabilization mechanism (Stevenson, 1994, Sollins et al., 1996, Schmidt et al., 2011, Lehmann and Kleber, 2015). Conventional soil C models classify SOC into multiple conceptual pools with different turnover times based on their resistance to microbial decomposition (Jenkinson and Rayner, 1977, Parton et al., 1987). A growing body of research calls for mechanistic representations of SOC processes in Earth System Models, such as protection by physical isolation and mineral sorption(Sulman et al., 2014, Wieder et al., 2014, Tang and Riley, 2015). Therefore, attention should be paid to physically fractionated SOC fractions which are measurable and could represent soil organic matter (SOM) protection mechanisms (Christensen, 1996, von Lützow et al., 2007, Schmidt et al., 2011). Quantifying C turnover times of these soil fractions is important for models which integrate explicit mineral protection processes. Until now there has been no consensus on the turnover times of various measurable SOC fractions, due to various methodologies being used to estimate C turnover times. There are three commonly used methods for assessing SOC turnover times: the laboratory incubation (Christensen, 1987), shifts in natural <sup>13</sup>C abundance after C<sub>3</sub>-C₄ vegetation change (Balesdent et al., 1987), and <sup>14</sup>C dating (O'Brien and Stout, 1978, Trumbore, 2000). The laboratory incubation directly quantifies biological decomposition of isolated soil fractions under controlled optimal conditions. This method is easy to conduct and has been widely used. In contrast, the <sup>13</sup>C and <sup>14</sup>C methods trace C isotopes during decomposition and stabilization processes to estimate C turnover times (O'Brien and Stout, 1978, Balesdent et al., 1990). The 13C method can only be used in studies where there are  $\delta^{13}$ C shifts after years of successive C<sub>3</sub>–C<sub>4</sub> vegetation change and requires careful C inventory measurements of disturbed and undisturbed soils (Balesdent et al., 1987, Zhang et al., 2015). The 14C dating method assumes that SOC fractions are at equilibrium between input and decay, and that all the C inputs to soils enter the system at the same time or are constant (Trumbore, 1993, Bruun et al., 2005). These assumptions are often not met in reality and soil <sup>14</sup>C is expensive to measure. Due to these differences in methodology, the three methods likely generate different estimates of SOC turnover times. For instance, the turnover times of mineral associated organic matter (MOM) at 0-10 cm depth has been reported to be 8-43 years using the laboratory incubation method (Rabbi et al., 2014), 53-63 years using the <sup>13</sup>C

abundance after C<sub>3</sub>–C<sub>4</sub> vegetation change (<u>Dalal et al., 2013</u>, <u>Liang et al., 2014</u>), and 52–381 years when using <sup>14</sup>C dating (<u>Budge et al., 2011</u>).

Bulk soil can be separated into soil fractions using the physical, chemical, density, and combined <u>fractionation</u> methods, among which the physical fractionation is able to generate soil fractions with distinct C turnover times (Christensen, 2001, Mikutta et al., 2006, von Lützow et al., 2007). Variation in C turnover times results from different SOC protection mechanisms associated with soil particles as well as inconsistent methods used to estimate C turnover times (Bird et al., 2002, Tan et al., 2013, Yonekura et al., 2013, Beniston et al., 2014). Physically fractionated soil particles are often obtained according to <u>soil aggregate</u>size or <u>soil texture</u>. According to soil aggregates size, C in macro-aggregates (*i.e.*, coarse organic matter, COM) turns over fast, while C in the micro-aggregates (*i.e.*, fine organic matter, FOM) and MOM is supposed to represent C that is primarily protected by physical isolation and mineral matrix, respectively (Six et al., 1998, Baldock and Skjemstad, 2000, von Lützow et al., 2007). According to soil texture, C in the sand fraction has a short turnover time and C associated with the silt and clay fractions is considered as mineral associated OM in models (Parton et al., 1987, Beniston et al., 2014, Tang and Riley, 2015, Wieder et al., <u>2014</u>). However, we still do not know whether different classifications to separate soil fractions can differentiate their C turnover times.

By synthesizing published studies, we compared C turnover times of physically fractionated soil particles (*i.e.*, COM – FOM – MOM or sand – silt – clay) across ecosystems. We aimed to test whether C turnover times of soil fractions estimated using the laboratory incubation, <sup>13</sup>C, and <sup>14</sup>C were different, and how this changed with soil particle size and ecosystems. We predicted that C turnover times estimated using the laboratory incubation would be shorter than those using the C isotope methods, and that C turnover times based on soil fractions would increase with decreasing particle size.

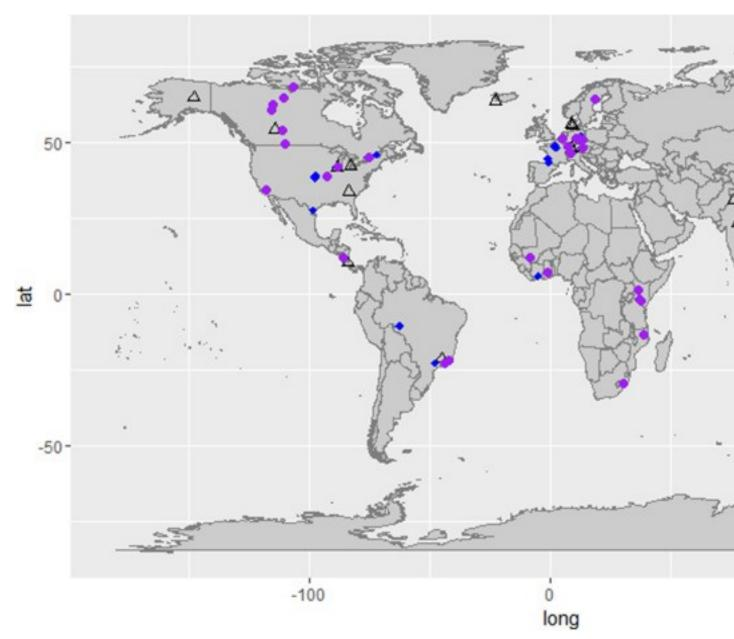
## 2. Material & methods

## 2.1. Data sources

We searched the literature to find information that included: (1) at least one of the following physically fractionated soil particles as study materials: <u>macro-aggregates</u> (coarse organic matter, COM, 250–2000  $\mu$ m), <u>micro-aggregates</u> (fine organic matter, FOM, 20/53/63–250  $\mu$ m), MOM (<20/53/63  $\mu$ m), sand (20/53/63–2000  $\mu$ m), silt (2–20/53/63  $\mu$ m), and clay (<2  $\mu$ m), and (2) CO<sub>2</sub> flux measured multiple times over the time course of laboratory incubations, or C turnover rates or times

assessed based on the  $\delta^{13}$ C difference after years of successive C<sub>3</sub>–C<sub>4</sub> vegetation change, or mean residence times estimated based on  $\Delta^{14}$ C activity. Detailed information of the selected studies can be found in <u>Table 1</u> and the supplementary materials (<u>Supplementary Material Table S1</u>). We extracted information on 537 soil fractions from 52 studies around the world (<u>Fig. 1</u>). For all the studies identified, we also gathered the information regarding soil fraction classification used, the coordinates, climate, soil depth, <u>soil type</u>, vegetation at <u>soil sampling</u> sites, and the mass proportion and organic C concentration or content of each soil fraction (<u>Supplementary Material Table S1</u>). Table 1. Study sites and data distribution of C turnover times of soil fractions estimated by the laboratory incubation,  $\delta^{13}$ C after successive C<sub>3</sub>–C<sub>4</sub> vegetation change, and the <sup>14</sup>C <u>dating methods</u>. COM: coarse organic matter, 250–2000 µm; FOM: fine organic matter, 20/53/63–250 µm; MOM, mineral associated organic matter, <20/53/63 µm; sand: 20/53/63–2000 µm; silt: 2–20/53/63 µm; clay: <2 µm.

Methods	Fraction	Location (latitude, longitude)	Sample size	C turnover times			
				Mean	Min	Max	CV
Incubation	COM	-30.47-64.87°, -147.72-151.65°	28	8.6	0.5	51	140%
	FOM	-30.47-54.20°, -114.13-151.65°	31	31.5	3.6	342	227%
	MOM	-30.47-64.87°, -147.72-151.65°	37	30.9	3.8	662	347%
	Sand	-40.38-56.08°, -82.73-175.6°	16	6.8	1.6	38	130%
	Silt	-40.38-56.08°, -82.73-175.6°	16	17.9	4.7	123	159%
	Clay	-40.38-56.08°, -82.73-175.6°	16	24.0	6.2	122	118%
<sup>13</sup> C	COM	-28.67-51.87°, -98.20-153.33°	50	54.1	3.0	278	108%
	FOM	-24.81-51.87°, -98.20-149.8°	38	83.9	6.0	429	133%
	MOM	-24.81-48.36°, 4.40-33.10°	36	210.0	29.0	3124	260%
	Sand	-22.72-48.35°, -88.31-13.18°	15	35.4	9.0	80	62%
	Silt	-10.50-51.87°, -75.35-117.93°	28	116.8	8.0	677	117%
	Clay	-22.72-51.87°, -75.35-117.93°	28	125.4	24.0	357	67%
$^{14}\mathrm{C}$	COM	-30.44-68.10°, -115.30-152.69°	30	286.8	23.0	1265	114%
	FOM	-34.32-68.10°, -115.30-149.98°	28	646.3	42.0	2585	116%
	MOM	-34.32-64.47°, -75.35-149.98°	40	1179.7	26.0	6905	133%
	Sand						
	Silt	34.18–68.10°, -117.77–117.65°	37	415.0	18.0	1660	92%
	Clay	-29.37-68.10°, -117.77-117.65°	55	708.7	8.0	4745	131%



## 1. Download high-res image (455KB)

## 2. Download full-size image

Fig. 1. <u>Geographic locations</u> of <u>soil sampling</u> sites to determine C turnover times of soil fractions. Triangles represent sampling sites for the laboratory incubation, circles for the <sup>13</sup>C method, and diamonds for the <sup>14</sup>C method.

## 2.2. Carbon turnover estimate

For the studies using laboratory incubations to estimate C turnover time, we generated a sub-dataset that included the following data for each soil fraction: the date of measurement, initial organic C concentration or content, and CO<sub>2</sub> respiration rate or

cumulative  $CO_2$  respiration at each time point. We used the two-pool rather than onepool exponential decomposition model to estimate C turnover times of soil fractions, because C in soil fractions is not homogeneous and so the two-pool model could more accurately describe decomposition than the one-pool model (Derrien and Amelung, 2011). For comparison, we converted values of cumulative  $CO_2$  respiration from the original unit (mg  $CO_2$ -C g<sup>-1</sup> sample) to mg  $CO_2$ -C per gram of initial organic C concentration of a sample.

## $(1)Ct=fl\times(1-e-kl\times t)+(1-fl)\times(1-e-ks\times t)$

was used to estimate C turnover times of soil fractions, where  $C_i$  is the cumulative  $CO_2$  respired,  $f_i$  is the proportion of labile SOC pool, and  $k_i$  and  $k_s$  are the decomposition constants of labile and stable SOC pools. The turnover times of labile ( $\tau_i$ ) and stable ( $\tau_s$ ) SOC are the reciprocal of  $k_i$  and  $k_s$ , respectively. Given that stable SOC accounts for a large proportion of total SOC and  $\tau_i$  is similar for the studied soil fractions from a variety of ecosystems, using  $\tau_s$  instead of  $\tau_i$  is much more representative to characterize C turnover of the entire SOC. Therefore,  $\tau_s$  values of soil fractions were used to compare whether the three methods provide different C turnover times values. Parameters in the two-pool model were estimated using probabilistic inversion approach (Xu et al., 2006, Weng and Luo, 2011), which was performed using the Metropolis-Hastings (M-H) algorithm – a Markov Chain Monte Carlo (MCMC) technique (Metropolis et al., 1953, Hastings, 1970). Rationale and details about this technique can be seen in Schädel et al. (2013).

For the studies using  $\delta^{13}$ C after C<sub>3</sub>–C<sub>4</sub> vegetation change to estimate C turnover time, we collected the data of turnover time ( $\tau$ , year) or decomposition constant (k, year<sup>-1</sup>) for all of the six soil fractions (*i.e.*, COM-FOM-MOM and sand-silt-clay). In the studies where neither *k*nor  $\tau$  were reported, we calculated *k* using Equation (2), (3) according to the data available in selected studies.

(2)k=-Inproportion of old CperiodofC3-C4vegetationchange

(3)At=A0×e-k×t

where  $A_0$  is the initial SOC stock of soil fraction, and  $A_t$  is old C stock of soil fraction at time *t*in years since C<sub>3</sub>–C<sub>4</sub> vegetation change (<u>Balesdent et al., 1987</u>).

Logarithmic transformation of Equation (3) is essentially the same as Equation (2). But when studies only measure  $\delta^{13}$ C twice before and after the C<sub>3</sub>–C<sub>4</sub> vegetation change, we necessarily used Equation (2) to calculate *k*. When studies measure  $\delta^{13}$ C multiple times after the C<sub>3</sub>–C<sub>4</sub> vegetation change, *k* was assessed using Equation (3), due to higher confidence in estimates obtained with this equation. This is due to the fact that calculations of *k* using Equation (2) overestimates when using  $\delta^{13}$ C measured at an

early stage after the C<sub>3</sub>–C<sub>4</sub> vegetation change, and underestimates when measuring  $\delta^{13}$ C at a late stage after the vegetation change (<u>Skjemstad et al., 1990</u>, <u>Liao et al.,</u> <u>2006</u>, <u>Derrien and Amelung</u>, <u>2011</u>). Calculating *k* according to Equation (<u>2</u>) is the twopoint <sup>13</sup>C method, and the calculation according to Equation (<u>3</u>) is the multi-point <sup>13</sup>C method. According to these two calculation methods, we separated studies that report *k* or  $\tau$  values to two groups, to test whether these two calculations generate different *k* estimates.

For studies that use <sup>14</sup>C dating techniques, there are also two distinct approaches to estimate C turnover times of soil fractions - the conventional <sup>14</sup>C model and the bomb <sup>14</sup>C model. The conventional <sup>14</sup>C method assumes that all C atoms in a sample entered soils at the same time and the measured SOC fraction is in steady state between input and decay (Talma and Vogel, 1993, Bruun et al., 2005), and calculates C turnover time ( $\tau$ ) by (4) $\tau$ =1 $\lambda$ ln(AabsAt)

 $\lambda$  is the <u>decay rate</u> constant of <sup>14</sup>C, and  $A_{abs}$  is defined as 95% of the activity in 1950 of an <u>oxalic acid</u> standard,  $A_t$  is the <sup>14</sup>C activity of soil sample. But the assumptions in the conventional <sup>14</sup>C dating are mostly untrue for modern soils except for buried <u>paleosols</u>. Meanwhile, the bomb <sup>14</sup>C model uses the natural decay of atmospheric <sup>14</sup>C activity generated in the 1950s and 1960s bomb tests to estimate C turnover times (<u>O'Brien</u> <u>and Stout</u>, 1978, <u>Trumbore</u>, 1993, <u>Rabbi et al.</u>, 2013). This model assumes that SOC decomposition follows the first order law and is at steady state, where C turnover time is described by

## (5)C14t=C14atmt-lag×k+C14t-1×(1-k- $\lambda$ )

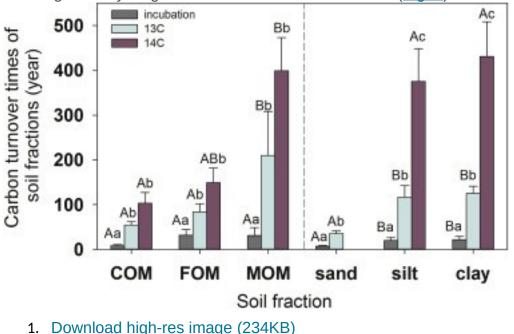
where <sup>14</sup>*C*<sub>*t*</sub> and <sup>14</sup>*C*<sub>*t*-1</sub> are the  $\Delta$ <sup>14</sup>C activities at years *t* and *t*-1, <sup>14</sup>Catm<sub>*t*-lag</sub> is the  $\Delta$ <sup>14</sup>C of the atmosphere, *k* is the decomposition constant, and  $\lambda$  is the <sup>14</sup>C decay constant. Here, we grouped studies into those that used the conventional <sup>14</sup>C model or those that used the bomb <sup>14</sup>C model, aiming to find whether these two methods provide different C turnover times of soil fractions.

## 2.3. Statistical analysis

Multiple comparison was used to examine whether the laboratory incubation, <sup>13</sup>C, and <sup>14</sup>C methods generated different C turnover times for each of the six soil fractions, and to test whether C turnover times estimated by the same method are significantly different among COM, FOM, and MOM, and among the sand, silt, and clay fractions. In the multiple comparison to examine whether C turnover times estimated by the three methods were different, C turnover estimated by the two-point and multi-point <sup>13</sup>C methods were compiled, but only the estimates by the bomb <sup>14</sup>C model were used, since the two-point and multi-point <sup>13</sup>C methods did not generate significantly different estimates, but the conventional <sup>14</sup>C dating showed remarkably longer C turnover times compared to the bomb <sup>14</sup>C model. Since C turnover times were not normally distributed, a Mann-Whitney rank test was used for the multiple comparison by using the nparcomp R package (Konietschke et al., 2015). All differences were tested at the significance level of 0.05.

## 3. Results

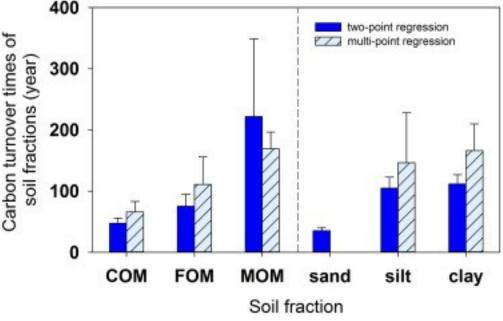
**Carbon turnover** times differed with soil fractions and method used (Fig. 2). When <u>bulk</u> soils were separated into the COM, FOM, and MOM fractions, C turnover times estimated by the <sup>13</sup>C and <sup>14</sup>C methods were significantly longer than those using the laboratory incubation, but the estimates by the former two methods showed no significant difference (Fig. 2). The results of the laboratory incubation show that turnover times of stable SOC pool (mean ± SE) were significantly longer in the FOM (31.5 ± 12.9 yr) and MOM (30.9 ± 17.6 yr) fractions than in the COM fraction (8.6 ± 2.3 yr). C turnover times were significantly longer in the MOM (31.5 ± 12.9 yr) fraction than in the FOM and COM fractions when using the <sup>13</sup>C and <sup>14</sup>C methods (Fig. 2). When bulk soils were separated to the sand, silt, and clay fractions, C turnover times estimated by the three methods were significantly different from each other, following the order: incubation < <sup>13</sup>C < <sup>14</sup>C (Fig. 2). Regardless of estimate methods, C turnover times of the silt and clay fractions were similar to each other, both of which were significantly longer than those of the sand fraction (Fig. 2).



## 2. Download full-size image

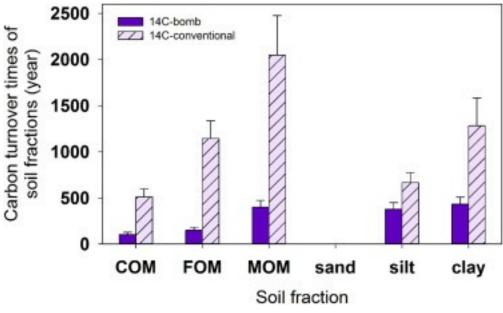
Fig. 2. <u>Carbon turnover</u> times of soil fractions estimated by the laboratory incubation and the <sup>13</sup>C and <sup>14</sup>C methods. COM: coarse organic matter, 250–2000 µm; FOM: fine organic matter, 20/53/63–250 µm; MOM, mineral associated organic matter, <20/53/63 µm; sand: 20/53/63–2000 µm; silt: 2–20/53/63 µm; clay: <2 µm. Data are mean ± SE. Different uppercase letters indicate that C turnover times estimated by the same method significantly differ among soil fractions, and different lowercase letters mean significantly different C turnover times among methods.

Using the <sup>13</sup>C after C<sub>3</sub>–C<sub>4</sub> vegetation change, *t*-test results show that the multi-point and two-point calculation methods generated similar C turnover times of soil fractions, although estimates by the two-point method tended to be slightly lower (Fig. 3). Using the <sup>14</sup>C dating method, the two calculation methods (*i.e.*, <sup>14</sup>C conventional and <sup>14</sup>C bomb) provided significantly different values of C turnover times of soil fractions (Fig. 4). C turnover times of small soil particles (*i.e.*, FOM-MOM and silt-clay) estimated by the  $\Delta^{14}$ C conventional method were 665–2047 years, compared to 149–431 years estimated by using the  $\Delta^{14}$ C bomb model (Fig. 4).



- 1. Download high-res image (228KB)
- 2. Download full-size image

Fig. 3. <u>Carbon turnover</u> times of soil fractions estimated by using the two-point and multi-point calculations based on  $\delta_{13}$ C shift after C<sub>3</sub>–C<sub>4</sub> vegetation change. COM: coarse organic matter, 250–2000 µm; FOM: fine organic matter, 20/53/63–250 µm; MOM, mineral associated organic matter, <20/53/63 µm; sand: 20/53/63–2000 µm; silt: 2–20/53/63 µm; clay: <2 µm. Data are mean ± SE.



1. Download high-res image (196KB)

## 2. Download full-size image

Fig. 4. <u>Carbon turnover</u> times of soil fractions estimated by using the conventional <sup>Δ</sup>C model and the bomb <sup>Δ</sup>C model. COM: coarse organic matter, 250–2000 μm; FOM: fine organic matter, 20/53/63–250 μm; MOM, mineral associated organic matter, <20/53/63 μm; sand: 20/53/63–2000 μm; silt: 2–20/53/63 μm; clay: <2 μm. Data are mean ± SE. \* means values are statistically different between estimate methods.

## 4. Discussion

Estimations of C turnover times of measurable soil fractions are important for incorporation into newly emerging soil C models that explicitly include interactions between <u>organic matter and soil</u> minerals. Our study shows that C turnover times of physically fractionated soil particles generally increase with decreasing particle size, following the order: COM  $\approx$  FOM < MOM and sand < silt  $\approx$  clay (Fig. 2), suggesting that fine soil fractions (*i.e.*, FOM-MOM and silt-clay) allow a higher organic C preservation. These results agree with the reported range of C turnover times of these soil fractions: 3–203 years for the COM fraction, 1.2–374 years for the FOM fraction, 63–125 years for the MOM fraction, 8–1660 years for the silt fraction, and 33–4409 years for the clay fraction (Feller and Beare, 1997, Six et al., 2002, von Lützow et al., 2007). Although other studies have addressed C turnover times across soil fractions (Christensen, 1987, Feller and Beare, 1997, Bird et al., 2002, Six et al., 2002, von Lützow et al., 2007, Rabbi et al., 2014), this study has the advantage of including a large sample size for each of the six soil fractions and for each C turnover estimate method

(Fig. 1; Table 1). Moreover, these soil fractions are from a wide variety of ecosystem types and span a substantial latitudinal gradient (68.10° N to 40.38° S (Fig. 1)). Although the patterns of how C turnover times change with soil particle size is similar regardless of the estimate methods, the laboratory incubation, the <sup>13</sup>C method, and the <sup>14</sup>C dating method provide different mean values of C turnover times of soil fractions (Fig. 2), in the order: incubation  $< {}^{13}C < {}^{14}C$ . This difference highlights methodological uncertainties in estimating C turnover times of soil fractions. Special attention should be paid when parameterizing soil C turnover times to simulate SOC dynamics. Short C turnover times estimated via laboratory incubation might be due to microbial decomposition rates at optimal temperature and moisture, unrealistic under climatic limitations present in natural systems. Sieving and rewetting soils, that routinely occurs before incubation, has been found to increase C mineralization (Fierer and Schimel, 2002, Miller et al., 2005), and thus could lead to the underestimate of C turnover times. In contrast, the <sup>13</sup>C and <sup>14</sup>C methods estimates SOC in the field where the climate likely constrains microbial decomposition. Another reason for short C turnover times of soil fractions estimated by the laboratory incubation could be that soils used in incubations are often from top soil layers, and C in shallow soils has shorter turnover times than deeper soils (Rumpel et al., 2002, Mathieu et al., 2015). Additionally, the fractionation procedure may redistribute C in different soil particles and accelerate C decomposition (Christensen, 1987, Parfitt and Salt, 2001, Benbi et al., 2014). So, C turnover times of soil particles estimated by the <sup>13</sup>C and <sup>14</sup>C methods are likely more representative of actual values in field. However, laboratory incubations are still useful to elucidate how factors other than climate might affect C turnover. When using the <sup>13</sup>C method to estimate C turnover times of soil fractions, the two-point and the multi-point calculations generate similar values, although the former method

estimates were slightly shorter C turnover times than the latter (Fig. 3). This finding demonstrates that the repeatability is high when using the <sup>13</sup>C method to estimate C turnover times of soil fractions (Fig. 2). The multi-point <sup>13</sup>C method is recommended to calculate soil C turnover, because it generates results with higher confidence. Derrien and Amelung (2011) also found that multiple-time measurements of  $\delta^{13}$ C are better for estimating C turnover times, because this method can assess C turnover times at both steady and non-steady states while the two time-point measurements cannot. This study suggests that when multiple-time point measurements of  $\delta^{13}$ C of soil fractions are not available, two time-point measurements can be used as a substitute to give reasonable estimates of C turnover times.

Using  $\Delta^{14}$ C to estimate C turnover times of soil fractions, caution should be exercised concerning the calculation approach used. We found that C turnover times of all studied soil fractions estimated by the conventional <sup>14</sup>C model were 4–5 folds longer than those by the bomb <sup>14</sup>C model (Fig. 4), and were also longer than the values used in current multi-compartment soil C models (Jenkinson and Rayner, 1977, Parton et al., 1987). Thus, C turnover times of soil fractions estimated by the bomb 14C model are recommended when simulating SOC dynamics by using multi-compartment models. This estimate divergence probably results from different assumptions of these two models. The conventional <sup>14</sup>C model assumes that C in different soil fractions are formed directly from external C sources with the age of zero, but C in some soil particles (*e.g.*, the silt and clay sized particles) may be formed from the transfer of C in coarse soil particles with the age older than zero (Trumbore, 1993, Bruun et al., 2005). The bomb 14C model that considers continuous C inputs to soils is more realistic, because it uses abundant <sup>14</sup>C derived from the 1950s bomb test as a tracer and the numerical solution to estimate C turnover times are more accurate when compared to the conventional <sup>14</sup>C method (Trumbore, 1993, Bruun et al., 2005). However, the steady state assumption may underestimate the turnover times of SOC fractions which need a long time to reach equilibrium (Bruun et al., 2005).

Even using the same estimate method, C turnover times of the same soil fraction still vary greatly (Fig. 2). This is likely because soils come from a variety of environments, where climate, vegetation, microbial community, and soil mineralogy and depth likely influence C turnover times in soils. Among these factors, soil depth is important in impacting C turnover time of soil fractions. We observed that at the same site, C turnover times of a given soil fraction generally increase with depth, regardless of the estimate method used (Skjemstad et al., 1990, Schöning and Kögel-Knabner, 2006, Yonekura et al., 2013, Dalal et al., 2013, Beniston et al., 2014, Liang et al., 2014). This finding is consistent with other studies (Rumpel et al., 2002, Rumpel and Kögel-Knabner, 2011, Mathieu et al., 2015). We did not observe longer C turnover times of soil fractions at high latitude than at low latitude. It is likely that local environments at studied sites, such as SOM chemistry and soil properties, cause large variations of C turnover times of soil fractions, which masks the influences of latitude and associated climate on C turnover times. The reason might also be that there is not sufficient data on C turnover times along a latitude gradient to generalize patterns of how it changes with climate.

Although our study has used soil fractions from locations worldwide to estimate C turnover times by the laboratory incubation, the  $\delta^{13}$ C after C<sub>3</sub>–C<sub>4</sub> vegetation change, and

the <sup>14</sup>C dating (Fig. 1), we are aware that these soil fractions used for estimation by these three methods are not the same or well paired. So, we cannot attribute the variations of C turnover times of soil fractions solely to different <u>estimation methods</u>. Other factors, such as temperature, precipitation, soil depth, and <u>soil texture</u>, that has been found to influence C turnover times of <u>bulk soil</u> might impact C turnover times of soil fractions as well (<u>Carvalhais et al., 2014</u>, <u>Mathieu et al., 2015</u>, Xu et al., 2016). To parameterize soil C turnover times in the multi-compartment models, we highly recommend studies that assess C turnover times of the same physically fractionated soil particles by using different methods.

This synthesis study compared C turnover times of physically fractionated soil fractions estimated using three methods: (1) laboratory incubation, (2)  $\delta^{13}$ C after C<sub>3</sub>–C<sub>4</sub> vegetation change, and (3) <sup>14</sup>C dating. We found that estimated C turnover times of soil fractions differed significantly among methods. We suggested that the relatively fast soil C turnover time found by the incubation studies under optimal environmental conditions are likely an overestimate of C turnover rates under field conditions, as soil moisture and temperature are not always at optimum levels in nature. Estimates derived from  $\delta^{13}$ C and  $\Delta^{14}$ C are likely closer to actual C turnover rates found in the field. However, the <sup>13</sup>C method can only be used when there are detectable changes in  $\delta^{13}$ C after years of successive C<sub>3</sub> versus C<sub>4</sub>vegetation change, and <sup>14</sup>C dating could more accurately estimate C turnover of soil fractions when soils are under steady-state conditions or 14C inputs derived from atmosphere and vegetation are well documented. It is noticeable that when using the 14C dating method the presence of black C in soils could bias C turnover times of coarse organic matter, which is considered to be labile and has short turnover times (Baisden et al., 2002, Leifeld, 2008, Leifeld et al., 2015). Overall, these findings suggest that consideration should be given to methodological differences when using C turnover data to inform and parameterize soil C models.

## Acknowledgements

We would like to thank Dr. Kevin Wilcox and two anonymous reviewers for their insightful comments and suggestions on this article. This research is financially supported by the United States Department of Energy, <u>Terrestrial</u> <u>Ecosystem</u> Sciences grant <u>DESC0008270</u>, and Biological Systems Research on the Role of <u>Microbial Communities</u> in <u>Carbon</u> <u>CyclingProgram grants DESC0004601</u> and <u>DE-SC0010715</u>.

Appendix A. Supplementary data

The following are the supplementary data related to this article:

Download Word document (20KB)Help with docx files

Download spreadsheet (25MB)Help with xlsx files

Download spreadsheet (15KB)Help with xlsx files

## References

#### Baisden et al., 2002

W.T. Baisden, R. Amundson, A.C. Cook, D.L. Brenner**Turnover and storage of C and N in five density fractions from California annual grassland surface soils** 

Glob. Biogeochem. Cycles, 16 (2002), pp. 61-64

#### Baldock and Skjemstad, 2000

J.A. Baldock, J.O. SkjemstadRole of the soil matrix and minerals in protecting natural organic materials against biological attack

Org. Geochem., 31 (2000), pp. 697-710

ArticleDownload PDFView Record in Scopus

Balesdent et al., 1990

J. Balesdent, A. Mariotti, D. BoisgontierEffect of tillage on soil organic carbon mineralization estimated from <sup>13</sup>C abundance in maize fields

J. Soil Sci., 41 (1990), pp. 587-596

CrossRefView Record in Scopus

#### Balesdent et al., 1987

J. Balesdent, A. Mariotti, B. Guillet**Natural C-13 abundance as a tracer for studies of soil** organic matter dynamics

Soil Biol. Biochem., 19 (1987), pp. 25-30

ArticleDownload PDFView Record in Scopus

#### <u>Benbi et al., 2014</u>

D.K. Benbi, A.K. Boparai, K. BrarDecomposition of particulate organic matter is more sensitive to temperature than the mineral associated organic matter

Soil Biol. Biochem., 70 (2014), pp. 183-192

ArticleDownload PDFView Record in Scopus

#### Beniston et al., 2014

J.W. Beniston, S.T. Dupont, J.D. Glover, R. Lal, J.J. Dungait**Soil organic carbon dynamics 75** years after land-use change in perennial grassland and annual wheat agricultural systems Biogeochemistry, 120 (2014), pp. 37-49

CrossRefView Record in Scopus

#### Bird et al., 2002

M. Bird, H. Santruckova, J. Lloyd, E. Lawson**The isotopic composition of soil organic carbon** on a north-south transect in western Canada

Eur. J. Soil Sci., 53 (2002), pp. 393-403 CrossRefView Record in Scopus

#### Bruun et al., 2005

S. Bruun, J. Six, L.S. Jensen, K. Paustian**Estimating turnover of soil organic carbon fractions based on radiocarbon measurements** Radiocarbon, 47 (2005), pp. 99-113 <u>CrossRefView Record in Scopus</u>

#### Budge et al., 2011

K. Budge, J. Leifeld, E. Hiltbrunner, J. FuhrerAlpine grassland soils contain large proportion of labile carbon but indicate long turnover times
 Biogeosciences, 8 (2011), pp. 1911-1923
 CrossRefView Record in Scopus

#### Carvalhais et al., 2014

N. Carvalhais, M. Forkel, M. Khomik, J. Bellarby, M. Jung, M.U.M. Migliavacca, S.Saatchi, M. San toro, M. Thurner, U. Weber, B. Ahrens, C. Beer, A. Cescatti, J.T. Randerson, M.Reichstein**Global covariation of carbon turnover times with climate in terrestrial ecosystems** Nature, 514 (2014), pp. 213-217

CrossRefView Record in Scopus

#### Christensen, 1996

B.T. ChristensenMatching measurable soil organic matter fractions with conceptual pools in simulation models of carbon turnover: revision of model structure

D. Powlson, P. Smith, J. Smith (Eds.), Evaluation of Soil Organic Matter Models, Springer Berlin Heidelberg (1996)

Christensen,

<u>1987</u>

B.T. Christensen**Decomposability of organic matter in particle size fractions from field soils with straw incorporation** Soil Biol. Biochem., 19 (1987), pp. 429-435

ArticleDownload PDFView Record in Scopus

Christe

<u>nsen,</u>

<u>2001</u>

B.T. Christensen**Physical fractionation of soil and structural and functional complexity in** organic matter turnover

Eur. J. Soil Sci., 52 (2001), pp. 345-353 CrossRefView Record in Scopus

> <u>D</u> <u>a</u>

> > I

Ī <u>e</u> t \_ <u>a</u> Ţ Ξ. 1 \_ <u>2</u> <u>0</u> 1 <u>3</u> R.C. Dalal, C.M. Thornton, B.A. Cowie**Turnover of organic carbon and nitrogen in soil** assessed from  $\delta^{13}$ C and  $\delta^{15}$ N changes under pasture and cropping practices and estimates of greenhouse gas emissions Sci. Total Environ., 465 (2013), pp. 26-35 ArticleDownload PDFView Record in Scopus

	Derrien_
	and
	<u>Amelun</u>
	<u>g, 2011</u>
D. Derrien, W. AmelungComputing the mean residence time of soil carbon fractions using	
stable isotopes: impacts of the model framework	
Eur. J. Soil Sci., 62 (2011), pp. 237-252	
CrossRefView Record in Scopus	
	Feller and
	<u>Beare, 1997</u>
C. Feller, M.H. BearePhysical control of soil organic matter dynamics in the tropics	
Geoderma, 79 (1997), pp. 69-116	
ArticleDownload PDFView Record in Scopus	
	Fierer and Schim
	<u>2002</u>
N. Fierer, J.P. SchimelEffects of drying-rewetting frequency on soil carbon and nitrogen	
transformations	
Soil Biol. Biochem., 34 (2002), pp. 777-787	
ArticleDownload PDFView Record in Scopus	

Hastings, 1970

<u>a</u>

W.K. Hastings**Monte-Carlo sampling methods using Markov chains and their applications** Biometrika, 57 (1970), pp. 97-107 <u>CrossRefView Record in Scopus</u>

D.S. Jenkinson, J.H. Rayner**Turnover of soil organic matter in some of Rothamsted classical** experiments Soil Sci., 123 (1977), pp. 298-305 <u>CrossRefView Record in Scopus</u>

F. Konietschke, M. Placzek, F. Schaarschmidt, L.A. Hothorn**Nparcomp: an R software package** for nonparametric multiple comparisons and simultaneous confidence intervals J. Stat. Softw., 64 (2015), pp. 1-17 <u>View Record in Scopus</u>

C.D. Koven, J.Q. Chambers, K. Georgiou, R. Knox, R. Negron-Juarez, W.J. Riley, V.K. Arora, V. Brovkin, P. Friedlingstein, C.D. Jones**Controls on terrestrial carbon feedbacks by productivity** versus turnover in the CMIP5 Earth System Models Biogeosciences, 12 (2015), pp. 5211-5228 <u>CrossRefView Record in Scopus</u>

J. Lehmann, M. Kleber**The contentious nature of soil organic matter** Nature, 528 (2015), pp. 60-68 <u>View Record in Scopus</u>

J. LeifeldBiased **\*C-derived organic carbon turnover estimates following black carbon input to soil: an exploration with RothC** Biogeochemistry, 88 (2008), pp. 205-211 <u>CrossRefView Record in Scopus</u>

Leifeld et al., 20: J. Leifeld, M. Heiling, I. Hajdas**Age and thermal stability of particulate organic matter** fractions indicate the presence of black carbon in soil Radiocarbon, 57 (2015), pp. 99-107 <u>CrossRefView Record in Scopus</u>

A. Liang, S. Chen, X. Zhang, X. ChenShort-term effects of tillage practices on soil organic carbon turnover assessed by  $\delta^{13}$ C abundance in particle-size fractions of black soils from northeast China

Sci. World J., 2014 (2014), p. 514183, 10.1155/2014/514183

Liao et al., 2006

Liang et al., 2014

Jenkinson and F

Konietschke et a

Koven et al., 201

Lehmann and Kl

Leifeld, 2008

J.D. Liao, T.W. Boutton, J.D. JastrowOrganic matter turnover in soil physical fractions following woody plant invasion of grassland: evidence from natural <sup>13</sup>C and <sup>15</sup>N Soil Biol. Biochem., 38 (2006), pp. 3197-3210 ArticleDownload PDFView Record in Scopus

Y. Luo, A. Ahlström, S.D. Allison, N.H. Batjes, V. Brovkin, N. Carvalhais, A. Chappell, P. Ciais, E.A . Davidson, A. Finzi, K. Georgiou, B. Guenet, O. Hararuk, J.W. Harden, Y. He, F. Hopkins, L. Jian g, C.Koven, R.B. Jackson, C.D. Jones, M.J. Lara, J. Liang, A.D. McGuire, W. Parton, C. Peng, J. T.Randerson, A. Salazar, C.A. Sierra, M.J. Smith, H. Tian, K.E.O. Todd-Brown, M. Torn, K.J. van Groenigen, Y.P. Wang, T.O. West, Y. Wei, W.R. Wieder, J. Xia, X. Xu, X. Xu, T. ZhouToward more realistic projections of soil carbon dynamics by Earth system models Glob. Biogeochem. Cycles, 30 (2016), pp. 40-56

CrossRefView Record in Scopus

J.A. Mathieu, C. Hatté, J. Balesdent, É. ParentDeep soil carbon dynamics are driven more by soil type than by climate: a worldwide meta-analysis of radiocarbon profiles Glob. Change Biol. (2015), pp. 4278-4292 CrossRefView Record in Scopus

N. Metropolis, A.W. Rosenbluth, M.N. Rosenbluth, A.H. Teller, E. TellerEquation of state calculations by fast computing machines J. Chem. Phys., 21 (1953), pp. 1087-1092 CrossRefView Record in Scopus

R. Mikutta, M. Kleber, M.S. Torn, R. JahnStabilization of soil organic matter: association with minerals or chemical recalcitrance? Biogeochemistry, 77 (2006), pp. 25-56 CrossRefView Record in Scopus

A.E. Miller, J.P. Schimel, T. Meixner, J.O. Sickman, J.M. Melack Episodic rewetting enhances carbon and nitrogen release from chaparral soils Soil Biol. Biochem., 37 (2005), pp. 2195-2204 ArticleDownload PDFView Record in Scopus

B.J. O'Brien, J.D. StoutMovement and turnover of soil organic matter as indicated by carbon isotope measurements Soil Biol. Biochem., 10 (1978), pp. 309-317 ArticleDownload PDFView Record in Scopus

Mathieu et al., 20

Metropolis et al.,

Mikutta et al., 20

Miller et al., 2005

O'Brien and Stor

## Luo et al., 2016

R.L. Parfitt, G.J. Salt**Carbon and nitrogen mineralisation in sand, silt, and clay fractions of** soils under maize and pasture Soil Res., 39 (2001), pp. 361-371 <u>CrossRefView Record in Scopus</u>

W.J. Parton, D.S. Schimel, C.V. Cole, D.S. OjimaAnalysis of factors controlling soil organic matter levels in Great Plains grasslands
Soil Sci. Soc. Am. J., 51 (1987), pp. 1173-1179
CrossRefView Record in Scopus

Rabbi et al., 201 S.M.F. Rabbi, Q. Hua, H. Daniel, P.V. Lockwood, B.R. Wilson, I.M. Young**Mean residence time** of soil organic carbon in aggregates under contrasting land uses based on radiocarbon measurements Radiocarbon, 55 (2013), pp. 127-139 CrossRefView Record in Scopus Rabbi et al., 201

S.M.F. Rabbi, B.R. Wilson, P.V. Lockwood, H. Daniel, I.M. Young**Soil organic carbon** mineralization rates in aggregates under contrasting land uses Geoderma, 216 (2014), pp. 10-18 <u>ArticleDownload PDFView Record in Scopus</u>

C. Rumpel, I. Kögel-Knabner**Deep soil organic matter-a key but poorly understood component of terrestrial C cycle** Plant Soil, 338 (2011), pp. 143-158 <u>CrossRefView Record in Scopus</u>

C. Rumpel, I. Kögel-Knabner, F. Bruhn**Vertical distribution, age, and chemical composition of** organic carbon in two forest soils of different pedogenesis Org. Geochem., 33 (2002), pp. 1131-1142 <u>ArticleDownload PDFView Record in Scopus</u>

C. Schädel, Y. Luo, R.D. Evans, S. Fei, S.M. Schaeffer**Separating soil CO₂ efflux into C-poolspecific decay rates via inverse analysis of soil incubation data** Oecologia, 171 (2013), pp. 721-732 <u>CrossRefView Record in Scopus</u>

Schmidt et al., 2

Rumpel and Kög

Rumpel et al., 20

Schädel et al., 2

Parton et al., 198

M.W.I. Schmidt, M.S. Torn, S. Abiven, T. Dittmar, G. Guggenberger, I.A. Janssens, M.Kleber, I. Kö gel-Knabner, J. Lehmann, D.A.C. Manning, P. Nannipieri, D.P. Rasse, S. Weiner, S.E.Trumbor e**Persistence of soil organic matter as an ecosystem property** 

Nature, 478 (2011), pp. 49-56 CrossRefView Record in Scopus

I. Schöning, I. Kögel-Knabner**Chemical composition of young and old carbon pools throughout Cambisol and Luvisol profiles under forests** Soil Biol. Biochem., 38 (2006), pp. 2411-2424 ArticleDownload PDFView Record in Scopus

J. Six, E.T. Elliott, K. Paustian, J.W. Doran**Aggregation and soil organic matter accumulation in cultivated and native grassland soils** Soil Sci. Soc. Am. J., 62 (1998), pp. 1367-1377 <u>CrossRefView Record in Scopus</u>

J. Six, C. Feller, K. Denef, S.M. Ogle, J.C.D. Sa, A. Albrecht**Soil organic matter, biota and** aggregation in temperate and tropical soils - effects of no-tillage Agronomie, 22 (2002), pp. 755-775 <u>CrossRefView Record in Scopus</u>

J.O. Skjemstad, R.P. Lefeuvre, R.E. Prebble**Turnover of soil organic matter under pasture as** determined by C-13 natural abundance Aust. J. Soil Res., 28 (1990), pp. 267-276 <u>CrossRefView Record in Scopus</u>

P. Sollins, P. Homann, B.A. Caldwell**Stabilization and destabilization of soil organic matter:** mechanisms and controls Geoderma, 74 (1996), pp. 65-105 ArticleDownload PDFView Record in Scopus

Stevenson, 1994

Schöning and Ke

Six et al., 1998

Six et al., 2002

Skjemstad et al.,

Sollins et al., 199

F.J. StevensonHumus Chemistry: Genesis, Composition, Reactions

John Wiley & Sons, New York (1994)

#### <u>Sulman et al., 2014</u>

B.N. Sulman, R.P. Phillips, A.C. Oishi, E. Shevliakova, S.W. Pacala**Microbe-driven turnover** offsets mineral-mediated storage of soil carbon under elevated CO<sub>2</sub> Nat. Clim. Change, 4 (2014), pp. 1099-1102

CrossRefView Record in Scopus

#### Talma and Vogel, 1993

A.S. Talma, J.C. Vogel**A simplified approach to calibrating <sup>14</sup>C dates** Radiocarbon, 35 (1993), pp. 317-322 <u>CrossRefView Record in Scopus</u>

#### Tan et al., 2013

W. Tan, L. Zhou, K. LiuSoil aggregate fraction-based C-14 analysis and its application in the study of soil organic carbon turnover under forests of different ages

Chin. Sci. Bull., 58 (2013), pp. 1936-1947

#### CrossRefView Record in Scopus

#### Tang and Riley, 2015

J. Tang, W.J. RileyWeaker soil carbon-climate feedbacks resulting from microbial and

#### abiotic interactions

Nat. Clim. Change, 5 (2015), pp. 56-60

#### CrossRefView Record in Scopus

#### Todd-Brown et al., 2013

K.E.O. Todd-Brown, J.T. Randerson, W.M. Post, F.M. Hoffman, C. Tarnocai, E.A.G.Schuur, S.D. A llison**Causes of variation in soil carbon simulations from CMIP5 Earth system models and comparison with observations** 

Biogeosciences, 10 (2013), pp. 1717-1736

CrossRefView Record in Scopus

#### <u>Trumbore, 2000</u>

S.E. TrumboreAge of soil organic matter and soil respiration: radiocarbon constraints on belowground C dynamics

Ecol. Appl., 10 (2000), pp. 399-411

#### CrossRefView Record in Scopus

#### Trumbore, 1993

#### S.E. TrumboreComparison of carbon dynamics in tropical and temperate soils using

#### radiocarbon measurements

Glob. Biogeochem. Cycles, 7 (1993), pp. 275-290

CrossRefView Record in Scopus

#### von Lützow et al., 2007

M. von Lützow, I. Kögel-

Knabner, K. Ekschmitt, H. Flessa, G. Guggenberger, E.Matzner, B. Marschner**SOM fractionation methods: relevance to functional pools and to stabilization mechanisms** 

Soil Biol. Biochem., 39 (2007), pp. 2183-2207

ArticleDownload PDFView Record in Scopus

#### Weng and Luo, 2011

E. Weng, Y. LuoRelative information contributions of model vs. data to short- and long-term forecasts of forest carbon dynamics

Ecol. Appl., 21 (2011), pp. 1490-1505

CrossRefView Record in Scopus

Wieder et al., 2014

W.R. Wieder, A.S. Grandy, C.M. Kallenbach, G.B. BonanIntegrating microbial physiology and physio-chemical principles in soils with the MIcrobial-MIneral Carbon Stabilization (MIMICS) model

Biogeosciences, 11 (2014), pp. 3899-3917

CrossRefView Record in Scopus

#### Xu et al., 2006

T. Xu, L. White, D. Hui, Y. Luo**Probabilistic inversion of a terrestrial ecosystem model:** analysis of uncertainty in parameter estimation and model prediction Glob. Biogeochem. Cycles, 20 (2006), p. GB2007

#### Xu et al., 2016

X. Xu, Z. Shi, D. Li, A. Rey, H. Ruan, J.M. Craine, J. Liang, J. Zhou, Y. Luo**Soil properties control decomposition of soil organic carbon: results from data-assimilation analysis** Geoderma, 262 (2016), pp. 235-242

ArticleDownload PDFView Record in Scopus

#### Yonekura et al., 2013

Y. Yonekura, S. Ohta, Y. Kiyono, D. Aksa, K. Morisada, N. Tanaka, I. Tayasu**Soil organic matter** dynamics in density and particle-size fractions following destruction of tropical rainforest and the subsequent establishment of Imperata grassland in Indonesian Borneo using stable carbon isotopes

Plant Soil, 372 (2013), pp. 683-699

CrossRefView Record in Scopus

#### Zhang et al., 2015

K. Zhang, H. Dang, Q. Zhang, X. Cheng**Soil carbon dynamics following land-use change** varied with temperature and precipitation gradients: evidence from stable isotopes Glob. Change Biol., 21 (2015), pp. 2762-2772

CrossRefView Record in Scopus