UC Davis UC Davis Previously Published Works

Title

Ecological Processes Shaping Bulk Soil and Rhizosphere Microbiome Assembly in a Long-Term Amazon Forest-to-Agriculture Conversion

Permalink

https://escholarship.org/uc/item/2m59z55q

Journal Microbial Ecology, 79(1)

ISSN

0095-3628

Authors

Goss-Souza, Dennis Mendes, Lucas William Rodrigues, Jorge Luiz Mazza <u>et al.</u>

Publication Date

2020

DOI

10.1007/s00248-019-01401-y

Peer reviewed

Ecological Processes Shaping Bulk Soil and Rhizosphere Microbiome Assembly in a Long-Term Amazon Forest-to-Agriculture Conversion

Dennis Goss-Souza^{1,2,3} & Lucas William \mathbf{M} endes¹ Tsai¹

& Jorge Luiz Mazza Rodrigues^{2,4} & Siu Mui

Abstract

Forest-to-agriculture conversion has been identified as a major threat to soil biodiversity and soil processes resilience, although the

consequences of long-term land use change to microbial community assembly and ecological processes have been often neglected. Here, we combined metagenomic approach with a large environmental dataset, to (i) identify the microbial assembly patterns and,(ii) to evaluate the ecological processes governing microbial assembly, in bulk soil and soybean rhizosphere, along a long-term forest-to-agriculture conversion chronosequence, in Eastern Amazon. We hypothesized that (i) microbial communities in bulk soil and rhizosphere have different assembly patterns and (ii) the weight of the four ecological processes governing assembly differs between bulk soil and rhizosphere and along the chronosequence in the same fraction.

Community assembly in bulk soil fitted most the zero-sum multinomial (ZSM) neutral-based model, regardless of time. Low to intermediate dispersal was observed. Decreasing influence of abiotic factors was counterbalanced by increasing influence of biotic factors, as the chronosequence advanced. Undominated ecological processes of dispersal limitation and variable selection governing community assembly were observed in this soil fraction. For soybean rhizosphere, community assembly fitted most the lognormal niche-based model in all chronosequence areas. High dispersal and an increasing influence of abiotic factors coupled with a decreasing influence of biotic factors were found along the chronosequence. Thus, we found a dominant role of dispersal process governing microbial assembly with a secondary effect of homogeneous selection process, mainly driven by decreasing aluminum and increased cations saturation in soil solution, due to long-term no-till cropping.

Together, our results indicate that long-term no-till lead community abundances in bulk soil to be in a transient and conditional state, while for soybean rhizosphere, community abundances reach a periodic and permanent distribution state. Dominant dispersal process in rhizosphere, coupled with homogeneous selection, brings evidences that soybean root system selects microbial taxa via trade-offs in order to keep functional resilience of soil processes.

Keywords Metagenomics · Microbial dispersal · Neutral theory · Selection · Soybean rhizosphere

Introducti

on

of São Paulo, Piracicaba, SP 13400-970, Brazil

- ² Department of Land, Air and Water Resources, University of California – Davis, Davis, CA 95616, USA
- ³ Present address: Department of Soils and Natural Resources, Santa Catarina State University, Lages, SC 88523-000, Brazil
- ⁴ Environmental Genomics and Systems Biology Division, Lawrence Berkeley National Laboratory,

Lucas William
Mendes
lucaswmendes@gmai
l.com

¹ Center for Nuclear Energy in Agriculture, University

Berkeley, CA 94720, USA

Forest-to-agriculture conversion often leads to loss of soil mi- crobial diversity and biotic homogenization [1-3]. Otherwise, it is widely known that long-term no-till ameliorate soil phys- icochemical characteristics, such as soil structure, porosity, organic carbon, and nutrient availability [4]. What is yet to know is whether those benefits for physicochemical parame- ters reflect in changes in microbial community assembly and if those communities can reach a new stable state [5] after soil disturbance caused by deforestation [6]. Some studies have raised the hypothesis that, in spite of a general loss of soil biodiversity due forest-to-agriculture conversion, plants can specific microbiome select a in the rhizosphere, in order to guarantee the functional resilience in the soil ecosystem [7, 8]. Thus, microbial community structure and composition in

rhizosphere can differ from bulk soil, which may result in divergent assembly patterns [9].

The emphasis in microbial ecology is mostly on the diver- sity, structure, and composition patterns rather than processes governing community assembly and diversification process [10-12]. Most of the studies connecting those patterns and processes are, in general, based on selection, which is recognized as an important process modulating microbial communitv evolution and diversification [13, 14]. Selection is evalu- ated through deterministic interactions among sets of popula- tions in a certain community and between the community and environmental factors that can modulate diversification process, composition, and abundance of species in a certain eco- system [15–17]. In summary, selection is a result of biotic and abiotic effects that combined determines fitness differences among species and individuals from the same species. The outcome of interactions between biotic (e.g., plant genotype) and abiotic (e.g., soil properties) can result in variable or homogeneous selection [18]. Most of the ecological models based on selection were primarily developed for interactions among two or a few species [19, 20]. The challenge in work- ing with complex and species-rich environments, such as soils, lies in the fact that the possible assembly configurations among species or sets of populations are almost limitless [12, 21]. Those differences in microbial structure and composition in rhizosphere of several plants could be a result of selection process, modulated by the plant root system [9, 22-24].

Although selection could explain, in a certain way, the differences in microbial community assembly and diversifica- tion, empirical and theoretical models have shown that that not only selection but also drift and dispersal could be interacting processes with diversification [14], resulting in differential assembly patterns across soil types, soil fractions, time, and host plant species [25-28]. However, those processes have been often neglected in ecology studies. The variation in mi- crobial assembly related to spatial distance between sites, apart from environment influence, is an indicative of drift process. Furthermore, drift can be interpreted as part of that residual variation, unexplained by the model. Drift is referred as the dominant ecological process when residual variation is higher than the explained variation (R^2 residue 50%) [14]. Dispersal refers to the predisposition of individuals of certain community to migrate [29, 30]. It can interact with selection and drift at the regional and local scales, modulating microbial dynamics [14]. Recently, emphasis has been given to the role of these processes on shaping microbial communities in dif- ferent ecosystems [13, 18, 25], such as agricultural soils [27] and the soilrhizosphere interface [7]. Evaluating microbial community assembly at the light of ecological processes could make it easier to have a comprehensive picture about the boundless amount of patterns arrangements [31] and the inter- play between deterministic and neutral processes governing those patterns [32, 33]. In this study, we hypothesized that (i)

microbial communities in bulk soil and rhizosphere have dif- ferent assembly patterns and (ii) the weight of the four ecological processes governing assembly differs between bulk soil and rhizosphere and along the chronosequence in the same fraction. Then, we aimed (i) to identify the microbial assembly patterns and, (ii) to evaluate the ecological processes governing microbial assembly, in bulk soil and soybean rhizosphere, along a long-term forest-toagriculture conversion chronosequence, in Eastern Amazon.

Material and Methods

Soil Sampling, Mesocosms Experiment, and Environmental Analyses

The dataset used here is the same as in [34], such that we provide a brief summary of methods used to generate those data. In order to evaluate long-term effects of forestagriculture conversion on microbial toassembly and ecological process, we analyzed bulk soil and soybean rhizosphere microbial communities found in а chronosequence of amazon soils as follow: first-year of cultivation after deforestation (1year) to tenth (10-year) and twentieth (20year) year of con- secutive cultivation in notill cropping system, with succes- sive rotation of cultures, always with soybean as the main summer culture. In order to test the influence of soybean root system on modulating microbial assembly, we collected the soil samples when soybean was in the fields, at V6 vegetative stage. A total of 18 bulk soil samples were collected in January 2013, from the 0-20 cm profile. Soil samples were used to grow soybean (Glycine max, BRS 232 cultivar) in a greenhouse mesocosms experiment. The experiment was car- ried out with 36 vases, consisting in 18 vases with plant, to evaluate the rhizosphere effect and, 18 vases with no-plant, to evaluate the bulk soil effect (3 areas \times 2 soil fractions \times 6 replicates). The experiment was conducted until stage R1 (50% flowering plants), comprising the 65th day after sowing. After harvest, roots were briefly shaken to separate bulk from rhizosphere soil. The soil that remained attached to the roots was defined as rhizosphere soil and extracted from the roots with the aid of a sterile brush. Soil samples from the control vases-with noplant—were collected and considered as bulk soil. After harvest, we collected 500 g of soil and 200 g of straw for environmental analyses. We measured or calculated 54 environmental variables, being 27 soil physicochemical attributes, 19 straw characteristics, five soil microbial enzy- matic activities and three geographical coordinates (used as constraining variables for statistical analyses). Soil and physicochemical straw analyses were performed at the Soil and Vegetal Tissue Analysis Laboratory, University of São Paulo, Piracicaba. Brazil, following routine methodology [35-39]. Soils enzymes activities were measured at the

Biogeochemistry Laboratory, São Paulo State University, Jaboticabal, Brazil, following routine methodology compiled by [40]. Detailed information regarding environmental analyses, can be found as Supplementary Material, joining the elec- tronic version of this manuscript.

DNA Extraction, Sequencing and Bioinformatics

Microbial communities were characterized through high throughput metagenomics sequencing with the Illumina MiSeq V2 kit in a MiSeg Desktop Sequencer (Illumina Inc.). DNA Sequences were processed in the Illumina MiSeg software, merged with FLASH version 1.2.11 FLASH [41] and trimmed using Phred algorithm with SegyClean script [42]. The sequences were annotated with Metagenomics Rapid Annotation (MG-RAST) pipeline ver- sion 3.6 [43]. Taxonomic profiles were generated by matches to the M5nr Database, using best hit classification [44] while functional profiles were generated by matches to the SEED Database using hierarchical subsystems classification [45]. We used "metagenomeseg R package [46] to normalize the abundances. For details regarding DNA library preparation, sequencing procedure, and metagenome annotation see [27] (detailed information can also be found in Supplementary Material). Shotgun metagenome data are available at MG- RAST server under the project ID 7830.

Statistical Approach

To depict the variation in diversification in bulk soil and rhi- zosphere samples along the chronosequence, Sørensen beta diversity indices were calculated using the "beta.pair" (incidence-based function pair-wise dissimilarities) of "betapart'" package on R software, version 3.5.1 [47]. Additionally, we performed a partitioning of Sørensen beta diversity (β_{SOR}) into the value of the turnover component, measured as Simpson dissimilarity (β_{SIM}) and the value of the nestedness component, measured as the nestedness-resultant fraction of Sørensen dissimilarity (β_{SNE}) [48]. In order to evaluate how pairwise beta diversities of neighbor communities are distrib- uted in relation to the mean β_{SOR} , we built histograms of pairwise diversity distributions. From beta each histogram output matrix, we obtained the standard deviation (SD) of each pairwise dissimilarity value of β_{SOR} . We further calculated the effect size (ES), dividing the mean value of Sørensen beta diversity (β_{SOR}) by the standard deviation of pairwise beta diversity distributions (β_{SOR} -SD) in each soil fraction and chronosequence (ES = β_{SOR}/β_{SOR} -SD). The effect size refers to the deviation of observed pairwise β_{SOR} distributions in relation to the observed value of β_{SOR} , which indicates the distance from null expectation in a certain community.

To test whether stochastic or deterministic processes were governing microbial community assembly of the microbial

community, we calculated rank abundance distributions and immigration rates. In order to accomplish that, we used the taxonomic matrix at genus level. Species rank abundances for each metagenomic sample were fitted to five different theoret- ical assembly models: the zero-sum multinomial (ZSM) and the broken stick (null model), which regard to neutral assem- bly and the pre-emption, the log-normal and the Zipf models, related to niche-based assembly. Broken stick, pre-emption, log-normal, and Zipf models were calculated using the script "radfit" from Vegan package on R software, version 3.5.1. The ZSM model and the dispersal rates (related to dispersal process) for each sample were calculated on TeTame software [49], version 1.9. The models were compared based on the Akaike information criterion (AIC). AIC values for generated models were calculated based on the equation AIC = $-2 \log$ -likelihood + 2 × npar, where npar represents the number of parameters in the fitted model [7, 50]. The lowest the AIC value for each sample indicates the best fitted model [51]. The dispersal rates were calculated through Etienne's formula [52].

In order to calculate the proportion of the variation in $\ensuremath{\mathsf{mi}}\xspace$

crobial assembly explained by environmental biotic and abi- otic drivers (selection process), we performed a variation partitioning of redundancy analysis (p-RDA) with principal coordinates of neighbor matrices (PCNM). The possible sin- gle and combined effects of environmental variables on the variation of microbial taxonomic assembly along the chronosequence and between bulk soil and rhizosphere were tested. In order to accomplish that, a forward selection was applied. From a set of 54 possible explanatory variables, only non-co-linear (inflation factor < 20) and significant variables (P < 0.05) were selected, using the Canoco software, version 5 [53]. Latitude and longitude were used as constraining spatial coordinates in the model. The resultant not explained variation from p-RDA was considered as residue + some degree of drift process.

Results

Taxonomic and Functional Profiling of Microbial Metagenomes bulk soil and rhizosphere along the chronosequence, but along time in the same soil fraction, with samples from 1-year being less ($H'_{bulk-1-year} = 5.2 \pm 0.1$; $H'_{rhizosphere-1-year} = 5.1 \pm 0.1$) di- verse than samples from 10-($H'_{bulk-10-year} = 5.4 \pm 0.1$; $H'_{rhizosphere-10-year} = 5.4 \pm 0.1$) and 20-year ($H'_{bulk-20-year} =$

5.4 \pm 0.1; $H'_{\text{rhizosphere-20-year}} = 5.3 \pm$ 0.1), with no differ-

ences between 10- and 20-year no till. Looking to taxonom- ic dynamics (Supplementary Table S1), all phyla that sig- nificantly shifted, presented lower relative abundances in

rhizosphere than in the bulk soil, along the chronosequence, except for Proteobacteria and Bacteroidetes, which had higher abundances in rhizosphere 1-year. Along the chronosequence in the bulk soil, abundances of Acidobacteria and Firmicutes significantly decreased after 10-year no-till cropping. significant decrease Α on Acidobacteria and Actinobacteria abundances was ob- served after 20-year no till. Despite that, several phyla abun- dances increased in long-term no-till, such as Proteobacteria, Planctomycetes, and Gemmatimonadetes. In rhizosphere, long-term no till led phyla abundances to increase, except for Acidobacteria and Proteobacteria. In summary, main taxonomic shifts in bulk soil occurred from 1- to 10-year, while shifts in rhizosphere occurred mainly from 10- to 20year. Depicting the variability of the phylum Proteobacteria at class level, we noticed that Alpha- and Betaproteobacteria presented higher abundances in rhizo- sphere, while Delta- and Gammaproteobacteria abundances were higher ion bulk soil. Relative abundance of Alphaproteobacteria reduced along time, while relative abundances of Beta-, Delta-, and Gammaproteobacteria increased, in both bulk soil and rhizosphere. Although, Alphaproteobacteria was always the most abundant Proteobacteria class, regardless time and soil fraction— 53.7% of sequences inside Proteobacteria and 23.5% of the total number of sequences followed by Betaproteobacteria (18.8% and 8.2% respectively). We also investigated the changes in microbial functional categories along the chronosequence in bulk soil and rhizosphere (Supplementary Table S2). No significant shifts were found for any category, when comparing the relative abundances in bulk soil and rhizosphere metagenomes, but for "stress response" functional category that was higher in rhizo- sphere after 1 year. Along the chronosequence, several functional categories shifted in bulk soil, but just a few in rhizosphere. In bulk soil, the number of functional catego- ries that varied from 1 to 10 years (11) was higher than from 10 to 20 years (3), resulting in a decrease of functional categories that changed due long-term no-till (10). Functional categories related to "aminoacids and derivatives" and "nu- cleosides and nucleotides" metabolism increased along the time. Meanwhile, "respiration", "virulence, disease, and de- fense" and "potassium metabolism" decreased. In rhizo- sphere, a

few functional categories shifted with long-term no till. No differences in functional categories were found from 1- to 10-year no-till. From 10 to 20 years, functions related to "respiration" and "virulence, disease, and de- fense" decreased while functions related to "clustering- based systems" increased. Overall, from 1- to 20year chronosequence, only functions related to "potassium me- tabolism" have shifted, decreasing with long-term no till cropping. Details regarding taxonomic and functional profiling of microbial metagenomes can be found in [34].

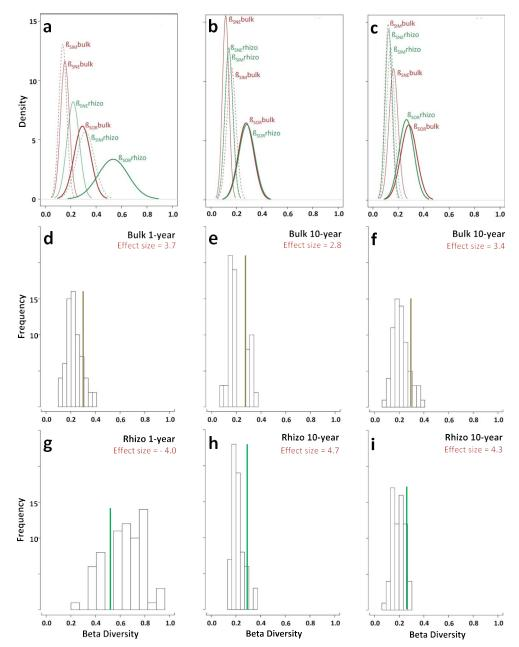
Microbial Community Beta Diversity Partitioning in Bulk Soil and Rhizosphere

Overall Sørensen beta diversity was higher in rhizosphere ($\beta_{SOR} = 0.72$) than in bulk soil ($\beta_{SO_R} = 0$. 5 6) (Supplementary Fig. S1). When calculating β_{SOR} along the chronosequence (Fig. 1a), we only found differences in 1- year, where beta diversity in rhizosphere was higher ($\beta_{SOR} = 0.53$) than in bulk soil ($\beta_{SOR} = 0.29$). In 10 years (Fig. 1b), values of beta diversity were similar (bulk soil $\beta_{SOR} = 0.27$; rhizosphere $\beta_{SOR} = 0.28$), the same as found for 20-year no- till (Fig. 1c) (bulk soil $\beta_{SOR} = 0.28$; rhizosphere $\beta_{SOR} =$ 0.26). We noticed that beta diversity in bulk soil did not vary along the chronosequence while it decreased in rhizosphere from 1 to 10 years, with no differences between 10- and 20-year no- till cropping. As we previously found [34] shifts in abundance for several taxa for both bulk soil and rhizosphere along the chronosequence, we depicted the Sørensen beta diversity into turnover (β_{SIM}) and nestedness-resultant dissimilarity (β_{SNE}) components, in order to explain those shifts. For bulk soil, in 1-year no-till (Fig. 1a), turnover and nestedness components of beta diversity were similar ($\beta_{SIM} = 0.14$; $\beta_{SNE} =$ 0.15). In 10 years (Fig. 1b), the turnover component ($\beta_{SIM} = 0.16$) was higher than nestedness component ($\beta_{SNE} = 0.11$). Yet in 20- year no-till (Fig. 1c), the turnover was lower ($\beta_{SIM} = 0.12$) than the nestedness (β_{SNE} = 0.16). When depicting beta diver- sity in found rhizosphere, we the turnover component higher ($\beta_{\text{SIM}} = 0.31$) than the nestedness component ($\beta_{SNE} = 0.22$) in 1-year no-till. In 10 years, turnover and nestedness compo- nents were similar ($\beta_{SIM} = 0.14$; $\beta_{SNE} =$ 0.14), the same as found for 20-year no-till $(\beta_{SIM} = 0.14; \beta_{SNE} = 0.12)$. All areas had beta diversity significantly different from beta pairwise distributions (Fig. 1d-i), as shown by the high effect sizes in all cases. We also noticed that the effect sizes in rhizosphere were always higher than in bulk soil, along the chronosequence.

Community Assembly and Dispersal Rates

Since we found different patterns of beta diversities distribu- tions between bulk soil and rhizosphere communities and also along time in the same soil fractions, we sought to investigate how those observations would reflect in the outcome of theo- retical models explaining microbial assembly. In order to accomplish that, we calculated rank abundance distribution models based on Akaike information Criterion (AIC) (Table 1). In bulk soil, 14 samples fitted to zero sum model (ZSM), which is consistent with neutral theory and four to lognormal, which is consistent to niche-based theory. In rhi- zosphere, the predominant best fitted model was lognormal, with 16 samples, while two samples fitted ZSM model. There were no differences in assembly along the chronosequence in the same soil fraction. The samples of bulk soil presented, in

Fig. 1 Distributions of Sørensen beta diversities between microbial communities, based on taxonomic profiles at genus level (M5nr database). Distributions of observed community dissimilarities within bulk soil (brown lines) and rhizosphere (green lines) are presented as probability Kernel densities (a-c). Sørensen beta diversity distributions (β_{SOR}) is presented in bold lines. Beta diversity is decomposed in the turnover component-Simpson dissimilar- ity $(\beta_{SIM}; thick lines)$ and the nestedness component (β_{sne}; dashed lines). Histogram of ob- served community pairwise β_{SOR} distributions are presented (d-i). Histograms show the observed pairwise BSOR frequency distri- bution of microbial communities compared to the observed mean β SOR in bulk soil (brown line) and rhizosphere (green line), along the chronosequence



general, low to intermediate rates of dispersal (average = 0.41), while samples of rhizosphere presented high rates of dispersal (average = 0.69), which means more predisposition to migration from members of rhizosphere community, com- pared with those from bulk soil community.

We performed a variation partitioning of RDA (p-RDA), gen- erated by principal coordinates of neighbor matrices (PCNM), in order to depict the role of each set of variables in structuring microbial profiles (Fig. 2), and also the contribution of selec- tion and drift (part of the residue) processes in explaining

Environmental Variation Partitioning

assembly variation. In order to accomplish of 54 that. from а set variables (Supplementary Tables S3, S4, S5, and S6), we forward selected non-collinear and significant variables (P < 0.05) in the model. We noticed that, as no-till cropping advanced from 20-year no-till cropping, 1to be- tween correlations physicochemical variables (abiotic factors) and taxo- nomic structures decreased in bulk soil and increased in rhi- zosphere. Differently, in the same period, correlations between straw and enzyme activities (biotic factors) with microbial assembly increased for bulk soil and decreased for rhizo- sphere. On the average of three chronosequence periods (1-, 10-, and 20-year no-till), we found more explanation of the total variation in PCNM axes of pRDA owing environmental

through d Sample	lispersal rate Source	Time	Dispersal rate ^ь	Akaike information criterion (AIC) ^a					
				Neutral		Niche- based			
				Broken stick	ZSM	Lognormal	Preemption	Zipf	
bPA1	Bulk soil	1-year	0.33	1874.4	1629	1633.0	1782.6	1716	
bPA2	Bulk soil	1-year	0.46	1701.5	.0 1549	1562.3	1646.7	.7 1612	
bPB1	Bulk soil	1-year	0.63	2065.7	.2 1708	1717.9	1925.8	.6 1857	
bPB2	Bulk soil	1-year	0.50	1521.8	.2 1450	1468.8	1498.4	.2 1478	
bPC1	Bulk soil	1-year	0.52	1759.9	.9 1599	1593.8	1694.2	.4 1663	
bPC2	Bulk soil	1-year	0.60	1561.7	.7 1473	1490.0	1530.9	.6 1507	
bSA1	Bulk soil	10-	0.33	2013.1	.3 1700	1710.8	1880.9	.8 1865	
bSA2	Bulk soil	year 10-	0.09	1966.6	.1 1698	1711.9	1839.4	.5 1862	
bSB1	Bulk soil	year 10-	0.52	2094.1	.4 1716	1739.6	1937.3	.8 1916	
bSB2	Bulk soil	year 10-	0.28	3293.2	.0 2011	2262.0	2662.0	.2 2767	
bSC1	Bulk soil	year 10-	0.37	1963.2	.3 1693	1699.5	1847.5	.5 1837	
bSC2	Bulk soil	year 10-	0.31	1902.7	<i>.8</i> 1678	1674.3	1805.7	.2 1792	
bTA1	Bulk soil	year 20-	0.47	2084.0	.4 1745	1770.1	1937.3	.4 1938	
bTA2	Bulk soil	year 20-	0.46	1776.0	.5 1607	1612.8	1707.0	.5 1699	
bTB1	Bulk soil	year 20-	0.32	1775.9	.7 1617	1605.2	1708.1	.7 1687	
bTB2	Bulk soil	year 20-	0.30	1966.6	.5 1692	1694.1	1851.9	.4 1830	
bTC1	Bulk soil	year 20-	0.36	2560.2	.4 1899	1996.5	2250.6	.1 2283	
bTC2	Bulk soil	year 20-	0.53	1631.7	.8 1544	1529.1	1594.2	.1 1580	
rPA1	Rhizosphere	year 1-year	1	1452.9	.5 1402	1387.6	1432.3	.6 1406	
rPA2	Rhizosphere	1-year	1	1402.3	.1 1371	1358.4	1386.1	.1 1373	
rPB1	Rhizosphere	1-year	1	1648.0	.5 1529	1522.6	1597.7	.9 1570	
rPB2	Rhizosphere	1-year	1	1176.1	.7 1178	1163.8	1173.3	.6 1167	
rPC1	Rhizosphere	1-year	1	1230.4	.8 1226	1211.7	1226.0	.1 1217	
rPC2	Rhizosphere	1-year	1	1264.8	.2 1253	1237.9	1257.6	.1 1245	
rSA1	Rhizosphere	10-	0.73	1726.3	.3 1586	1571.6	1664.5	.0 1649	
rSA2	Rhizosphere	year 10-	0.49	1979.8	.4 1695	1704.8	1852.8	.9 1833	
rSB1	Rhizosphere	year 10-	0.50	1644.0	.9 1549	1538.2	1594.6	.4 1594	
rSB2	Rhizosphere	year 10-	0.78	2023.3	.7 1736	1720.2	1887.4	.7 1874	
rSC1	Rhizosphere	year 10-	0.40	2323.6	.5 1798	1838.2	2096.3	.8 2060	

Table 1 Samples fitting to theoretical ecological models, based on Akaike information criterion (AIC) for rank abundance distribution at genus level, based on M5nr database. The tendency to migration was also calculated,

		year			.3			.9
rSC2	Rhizosphere	10- year	0.27	1889.0	1668 .2	1665.9	1784.3	1775 .2
rTA1	Rhizosphere	20- year	0.63	1906.0	1674 .0	1668.8	1804.0	1790 .8
rTA2	Rhizosphere	20- year	0.21	1962.0	1687 .4	1686.2	1843.8	1813 .3
rTB1	Rhizosphere	20- year	0.23	2005.2	1703 .4	1697.2	1875.2	1847 .3
rTB2	Rhizosphere	20- year	0.85	1728.0	1585 .0	1576.8	1667.0	1650 .4
rTC1	Rhizosphere	20- year	0.67	1612.4	1532 .9	1519.7	1575.7	1566 .7
rTC2	Rhizosphere	20- year	0.79	1596.9	1524 .1	1508.9	1563.7	1549 .0

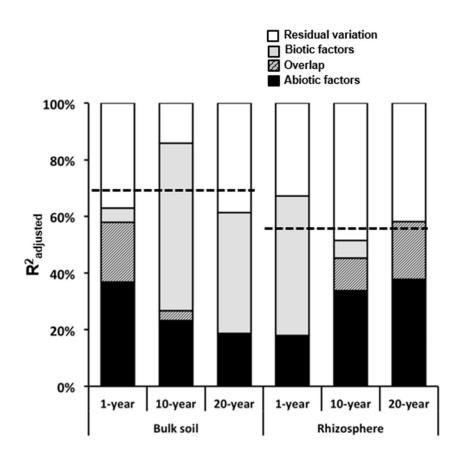
^a Rank abundance models based on corrected AIC value from Poisson distributions using maximum likelihood estimation. The lowest AIC value for each sample represented the best-fitted model for general community's assembly. AIC-corrected values were calculated by the Radfit function on Vegan R Package, with exception of zero-sum model distribution, which was calculated using TeTame Software. Best-fitted models were calculated by the general equation AIC = $-2\log$ -likelihood + $2 \times npar$

^b Dispersal rate were calculated by Etienne's formula, using TeTame Software. Values of dispersal are between 0 and 1, where 0 means no tendency to migration and 1 means total tendency to migration in a certain community. Values of dispersal \geq 0.4 were highlighted in italics

For AIC, italics emphasize the best-fitted model in each metagenomic sample

ZSM zero sum multinomial

Fig. 2 Variation partitioning of redundancy analysis (pRDA) generated by principal coordi- nates of neighbor matrices (PCNM) with forward selection of explanatory variables generat- ed from Euclidean distance ma- trices, with 1000 Monte-Carlo permutations and corrected by Benjamini-Hochberg false discovery rate approach (FDR). Data show the adjusted coefficient of multiple determination (R^2) , P adjusted ≤ 0.05 , from simple ef- fects of abiotic (black) and biotic factors (light gray), and their in- teractions (overlap, dashed gray). Latitude and longitude were used as constraining spatial coordi- nates in the model



variables (abiotic + biotic) in $_{avera} = 69.8\%)$ bulk soil (R^2 than in rhizosphere $_{avera} = 57.5\%$). samples (R^2 Consequently, residual variation was lower for bulk $_{avera}$ = soil (R² 30.2%). compared with rhizosphere ($R^{2}_{average} = 42.5\%$). However, the relative importance of abiotic and biotic factors differed between bulk soil and rhizosphere and also, along time for the same fraction (Table 2). In 1-year bulk soil, the variation ex- plained by abiotic factors (R^2 = 36.9%; P = 0.022) was higher than that explained by biotic factors ($R^2 = 5.0\%$; P =0.150). The abiotic factor that most contributed to the pRDA expla- nation was SOC. The interaction between abiotic and biotic factors explained 21% (P = 0.010) of total variation in micro- bial assembly, with no dominant explanatory variable. In 10- year bulk soil, the variation explained by abiotic factors ($R^2 = 23.2\%$; P = 0.019) was lower than that explained by biotic factors ($R^2 = 59.1\%$; P

owing to P concentration was lower than that explained by

biotic factors ($R^2 = 49.2\%$; P = 0.011), modulated by β -

glucosidase activity. The interaction between abiotic and biot-

= 0.008). The interaction between abi- otic and biotic factors explained 3.5% of total variation (P = 0.022), with no dominant explanatory variable. The variable that most explained the abiotic variation in 10-year bulk soil was Zn, followed by longitude (constraining variable). Acid phosphatase activity was the most significant biotic variable in this group of samples. Yet in 20-year bulk soil, variation explained by abiotic factors continued to decrease $(R^2 = 18.7\%; P = 0.115)$ and not significant, while biotic factors explained 42.6%, with no overlap explanation. We found opposite patterns for rhizosphere. In 1-year rhizosphere, the variation ex- plained by abiotic factors (R^2 = 18%; P = 0.035), mainly

ic factors did not explain the variation in microbial structures. In rhizosphere 10-year, the variation explained by abiotic fac- tors increased ($R^2 = 33.8\%$; P = 0.084) and was higher than that explained by biotic factors ($R^2 = 6.2\%$; P = 0.189). The interaction between abiotic and biotic factors explained 11.5% of total variation (P = 0.059). Yet in 20-year rhizosphere, var- iation explained by abiotic factors continued to increase, reaching 37.8% (P = 0.021), with overlap explaining 20.4% (P = 0.033), while no explanation due biotic factors were found.

Discussion

Soil microorganisms are a key component of natural and man- aged ecosystems [54]. Microbial community ecology can help us to predict scenarios of long-term agriculture exploration in deforested areas, influencing practices for sustainable food production and biodiversity conservation. This study emerged in order to advance our previous understanding about micro- bial assembly in long-term agricultural cropping systems, after deforestation of Brazilian tropical forests, with emphasis to the Amazon Rainforest [1-3, 6]. To accomplish that, we eval- uated microbial patterns and ecological process [14, 55]

Area	Factors	F- value	P value	Variables	Positive (+) or negative (–) correlation with taxonomic groups at phylum or class* level
Bulk soil					
1-year	Abiotic	5.2	0.022	SOC	Actinobacteria (+), α- Proteobacteria (–), γ-Proteobacteria (–), Firmicutes (–)
	Overlap	4.6	0.010		
	Biotic	2.8	0.150	β-glucosidase ٤	α-Proteobacteria (+), γ- Proteobacteria (+), δ-Proteobacteria (+), Actinobacteria
10-year	Abiotic	11.1	0.019	Zn, longitude	(-) α-Proteobacteria (+), β- Proteobacteria (+), γ-Proteobacteria (+), Actinobacteria
	Overlap	12.7	0.022		(-)
	Biotic	9.4	0.008	Acid phosphatase	Actinobacteria (+), α- Proteobacteria (-), β-Proteobacteria (-), γ- Proteobacteria (-), δ-Proteobacteria (-)
20-year	Abiotic	3.6	0.115	Moisture	Firmicutes (+), Actinobacteria (+) α-Proteobacteria (–)
	Overlap	-	-	-	-
	Biotic	4.6	0.066	-	α -Proteobacteria (+), β- Proteobacteria (+), Verrucomicrobia (+), δ- Proteobacteria (+), Actinobacteria (-), Firmicutes (-)
Rhizosphere					
1-year Planctomyc ctinobacteria		4.3	0.035	Р	δ-Proteobacteria (+),
	Overlap	-	-	-	-
	Biotic	5.7	0.011	β-glucosidase	δ-Proteobacteria (+), Acidobacteria (+), Firmicutes (+), β- Proteobacteria (–)
10-year	Abiotic	3.7	0.084	Mg ²⁺	Actinobacteria (+), δ- Proteobacteria (–)
	Overlap	4.3	0.059		
	Biotic	2.1	0.189	Dehydrogenase	β-Proteobacteria (–)
20-year	Abiotic	4	0.021	N-NO -	Actinobacteria (+), α- Proteobacteria (+), Cyanobacteria (+), β- Proteobacteria (-), γ- Proteobacteria (-), Acidobacteria (-),

Table 2 Correlation between microbial phyla and environmental variables, along the chronosequence and soil fractions. Values extracted from the PCNM of pRDA analysis

*Members of the phylum Proteobacteria are presented here at the class level

modulating soil microbial assembly, in a longterm forest-to- agriculture conversion chronosequence, in soybean fields at the same toposequence, in Eastern Amazon.

Several studies have applied huge effort, in order to depict assembly patterns and the ecological processes governing them, in macroecology [55, 56] and microbial ecology [14, 57]. However, there is no concern about how assembly models can predict the interaction of ecological processes governing taxa abundance distribution in different ecosystems, along time and/or space [58–60]. Since we found an evident microbial diversity loss after deforestation and long- term agriculture exploitation, we sought to depict the ecological outcome of anthropogenic action on that chronological sequence. Thus, the aim of this work was to evaluate the ecological processes governing microbial assembly, in bulk soil and soybean rhizosphere, along a longterm forest-to- agriculture conversion chronosequence, in Eastern Amazon.

We hypothesized that weight of the four ecological process- es governing assembly differs between bulk soil and rhizo- sphere and along the chronosequence in the same fraction. In a microbial metagenomics study, evaluating assembly in bulk soil and rhizosphere of soybean, in an amazon's notill cropping system, authors found the same assembly patterns [7]. Our analysis showed that most bulk soil samples fitted a neutralbased model (ZSM), regarding stochastic assembly processes [61] while rhizosphere samples fitted niche-based а model (lognormal), related to deterministic assembly processes [62]. This observation led us to partially reject our first hypoth- esis in which we stated that assembly models could vary with time in the same soil fraction, which was found not true, since

most of the samples in bulk soil fitted a neutral-based model while most of the rhizosphere samples fitted a niche-based model, regardless time. Nestedness of species assemblages is expected to predominate when sites with lower number of species are subsets of sites with higher richness, which leads to diversity loss due to any factor that constantly promote assemblage disturbance [48], as found for bulk soil in 1- and 20-year. In the other hand, taxa turnover occurs when some species are replaced by others, as consequence of spatial his- torical contingency [63] or environmental sorting [29] as evi- denced in 1- and 20-year rhizosphere and 10-year bulk soil. All areas had beta diversity significantly different from beta pairwise distributions, as shown by the high effect sizes in all cases that could lead to the assumption that all communities would follow a deterministic assembly [32]. We also noticed that the effect sizes in rhizosphere were always hiaher than in bulk soil, along the chronosequence, indicating that the disturbance of soil forest-to-agriculture conversion was more pro- nounced on that fraction than in bulk soils [64].


As deterministic diversification (Fig. 1) and stochastic neu- tral model (Table 1) are likely to explain assembly in bulk soils, we sought to investigate evidences of the governing processes in this soil fraction. It is assumed by microbial com- munity ecologists that, when assembly modeling follows stochasticity, the influence of selection tends to be low [14, 25]. Moreover, a link between ZSM neutral-based model and dispersal limitation is regarded as a central mechanism explaining stochastic community abundances distribution [65]. Our results corroborated this ecological trend since, coupled to predominantly ZSM assembly in bulk soil, we found low to moderate dispersal rates (average = 0.41), indi- cating a role of dispersal limitation processes on microbial assembly patterns. Dispersal limitation is a stochastic process consistent with transient abundance in microbial communi- ties. Transient abundant taxa are the ones that immigrated to the community or emerged in a certain environment, due to diversification [63]. In some cases, those species can be ex- tinct as a result of drift and/ or dispersal limitation. In addition, as the chronosequence advanced, the variation in bulk soil microbial assembly explained by abiotic factors (homoge- neous selection process) became lower, ranging from 36.9% in 1-year to 23.2% in 10-year, reaching a

minimum 18.7% in 20-year no-till. Despite that, we found that biotic factors, cor- responding to variable selection process, a deterministic process, increased their role in explaining assembly variation, as the chronosequence advanced, ranging from 5% in 1-year no- till cropping to a maximum of 59.1% in 10-year no-till cropping and, 42.6% in 20-year no-till cropping. Variable se-lection is a deterministic process [18], linked to conditional abundances in microbial communities. In this case, species are conditionally regulated, with some reaching high abundances in the community while others fluctuate, driven by variable selection. Coupled stochasticity and deterministic processes

can result in two possible scenarios. (1) If the role of dispersal limitation is linked to changes in diversification and drift, we can deduce that communities are in a transient abundance state, which is likely to occur when immigration history has a marked impact due to dispersal limitation [63]. (2) If there is no dispersal limitation, the role of variable selection is pro- nounced, leading communities to have abundances conditionally regulated [66]. In this case communities are likely to be in conditional abundance state, in which some members of the community have fluctuations in abundance along time. The communities in bulk soil had assembly and patterns that cul- minated in a mix of both scenarios, leading to the assumption that the turnover of communities in bulk soil is governed by undominated processes [58], with characteristics of dispersal limitation due to spatial contingency and variable selection processes.

Most of the attempts to underlie plant microbiome selection show a clear selection of plant root system [7, 67]. Besides, some evidences of selection according to plant genotype and cultivar are mentioned [24, 68]. The predominantly niche- based assembly, found for soybean rhizosphere communities, is often consistent with the deterministic ecological process of selection [7]. Moreover, the high effect sizes and deviation from null beta diversity distributions (Fig. 1) confirm the ten- dency of rhizosphere communities to be governed by deter- ministic mechanisms. Microbial ecologists have linked determinism with pressures imposed by the environment, regulat- ing taxa trade-offs through homogenizing or variable selection [18, 27]. When homogenizing selection is acting, we expect the role of abiotic factors modulating assembly to be high. In this cases, several works have observed that, homogenizing selection, act in order to constrain microbial diversity along time and/or space. leading to biotic homogenization and loss of diversity [1, 31]. Several studies show that the community composition is strongly related to land use [27, 69] and envi- ronmental conditions [17, 70-73], which is indicative of ho- mogeneous Otherwise. whether selection. variable selection is predominant, biotic factors are more likely to explain micro- bial assembly patterns [18, 25]. We found that the variation of microbial assembly in soybean rhizosphere explained by abi- otic factors increased, as the chronosequence advanced, rang- ing from 18% in 1-year no till to 33.8% in 10-year no till, reaching a maximum 37.8% in 20-year no-till. Those results indicated an increasing role of homogeneous selection process on modulating microbial assembly in soybean rhizosphere, as the chronosequence advanced. Unlikely, biotic factors ex- plained 49.2% of the total variation in 1-year no till, 6.2% in 10-year no till, with no explanation by biotic factors in 20-year no-till due these factors in 20-year no-till cropping. Furthermore, when looking to dispersal rates, we found that the tendency of migration by members of the communities in rhizosphere was high (average = 0.69). This average is mainly driven by a dominant homogenizing dispersal, found in

Fig. 3 Framework summarizing key patterns ecological processes, dispersal, selection, speciation, and drift. Selection is divided in two directions: homogeneous selection (pressure by abiotic factors) and variable selection (pressure by biotic factors). Bars show single effects of the four ecological processes governing assembly in bulk soil (from dark to light brown) and soybean rhizosphere (from dark to light green), along an 1to 20-year chronosequence. Interaction be- tween processes and patterns are discussed on panels. Bars of dis- persal rates were obtained by Etienne's formula. Bars of selec- tion and drift were obtained by variation partitioning of redundancy analysis (pRDA), generat- ed by principal coordinates of neighbor matrices (PCNM), with forward selection and FDR cor- rection. Bars of diversification were obtained through pairwise Sørensen beta diversity distribu- tions. Adapted from [25]



soybean rhizosphere in early successional stage (1-year no- till; average = 1). Depicting the role of dispersal, along the chronosequence, we found moderate dispersal rates in both 10-year no till (average = 0.53) and 20-year no-till (average = 0.56). Thus, we can deduce that, homogenizing dispersal was the pivotal ecological process governing soybean rhizosphere assembly in 1-year no-till. For 10-year chronosequence, ho- mogeneous selection process became evident, allied to homogenizing dispersal. After 20-year no-till cropping, the role of homogeneous selection continued to increase, coupled with moderate homogenizing dispersal. It is been suggested by theoretical ecologists that, after some transient period, which is dependent on immigration history and counterbalance of biotic (variable selection) and abiotic pressures (homogeneous selection) [74], communities can reach a new stable state [63,

75]. This new stable state can lead taxa turnover to be similar to that found before disturbance, as observed in successional stages of forest communities. Unlikely sometimes, after dis- turbance, communities reach a new stable state with different taxa turnover patterns, compared with those before distur- bance. Then, one can deduce that communities can reach al- ternative stable states or even multiple stable states [5]. Community's abundances are prone to remain in dynamic turnover equilibrium in two main scenarios: (1)Stochastic equilibrium, where homogenizing dispersal process governs community assembly, with drift as possible second determi- nant of case abundances regulation. In this community abun- dances trade-offs, follow a periodic trade-off state or even permanent distribution state. (2) Deterministic equilibrium, where homogeneous selection, through environmental abiotic

factors act. in order to lead abundances to a permanent stable state. After long-term no-till. we found community assembly in soybean rhizosphere regulated by both dispersal and homogeneous selection. This coupled governing processes lead taxa abundances to present a mix of periodic and permanent distribution, which characterizes a new stable state, derived from long-term no-till cropping. Once reached this new abundance stable state, with established governing processes modulating assembly, abundance trade-offs tend to remain in that periodic or permanent distribution state, unless a new dramatic distur- bance event occurs [63].

Few studies have evaluated and discussed how ecolog- ical processes modulate the microbial communities along time [26] and more specifically, how these processes interact to explain microbial trade-offs in the soilrhizosphere interface [7, 76]. As an outcome of ecological processes governing differential assembly across the bulk soil- rhizosphere interface, we proposed a framework summarizing the key insights in terms of assembly patterns, eco- logical processes, and possible environmental features im- posing them (Fig. 3). To conceive those interpretations, we followed the conceptual model described by [55], with implementations for microbial ecology [25].

Conclusions

Forest-to-agriculture conversion generally culminates with loss of biodiversity. Knowing microbial ecologists had for long that. diversity, examined microbial community structure, and composition, but studies depicting the role of ecological processes governing those assembly patterns and conse- quences for ecosystems function in natural and managed eco-systems are scarce. Moreover, the role of the plant root system in modulating microbial assembly and ecological agroecosystems processes in is often neglected. Here, we used a metagenomics approach to link patterns and processes in a more comprehensive way. We demonstrated that, despite long-term no-till lead to losses in microbial diversity in both bulk soil and soybean rhizosphere, community assembly and ecological processes varied across soil fractions. Assembly in bulk soil was predominantly neutral-based while in soybean rhizosphere most of the samples followed a

niche-based mod- el, regardless time of conversion from forest to no-till cropping system. In bulk soil, microbial assembly was governed by undominated ecological processes of stochastic dispersal limitation and deterministic variable selection. Consequently, taxa turnover, after long-term no-till was found transiently and conditionally regulated by the combination of those processes. Yet for soybean rhizosphere, assembly was governed predominantly by homogenizing dispersal coupled with increased homogeneous selection, as the chronosequence advanced. After longterm no-till, those coupled governing

processes lead taxa abundances to present a mix of periodic and permanent distribution, which characterizes a new stable state, derived from long-term no-till cropping. Additionally, increased homogenous selection evidenced the power of soy- bean root system in modulating taxa-trade-offs. Our study provides a more comprehensive picture of the relationships between microbial patterns and the ecological processes modulating them. More than that emphasizes plant-microbiome interactions and the possible consequences for ecosystem services and stability. Further studies could address the cause/ effect relationship along the plant-rhizosphere-soil continuum, in order to elucidate whether the plant selects its microbiome according to functions or the soil pressures the plant to select taxa, via source/ sink gradient. Thus, deciphering the ecological processes regulating plant-microbiome assembly and the causality nexus across the plant-microbiome-soil continuum may enable researchers to gain insights about plant bioengineering and soil microbiome modulation, with consequences for clean food production and ecosystem services resiliency.

Author Contributions DG-S and SMT designed the project. DG-S col- lected the soil samples. DG-S conducted the experiment. DG-S and LWM performed the metagenome analyses. DG-S and LWM analyzed the meta- data. DG-S, LWM, JLMR, and SMT wrote the manuscript.

Funding Information This study was funded by the São Paulo Research Foundation (FAPESP/CNPq No. 2008/58114-3 and FAPESP/NSF No. 2014/50320-4). DG-S received a scholarship from National Council for Scientific and Technological Development (PRONEX-CNPq # 140317/ 2014-7). SMT thanks CNPq (CNPq-PQ 311008/2016-0).

Compliance with Ethical Standards

Conflict of Interest The authors declare that they have no conflict of interest.

References

- Rodrigues JLM, Pellizari VH, Mueller R, Baek K, Jesus EC, Paula FS, Mirza B, Hamaoui GS, Tsai SM, Feigl B, Tiedje JM, Bohannan BJM, Nusslein K (2013) Conversion of the Amazon rainforest to agriculture results in biotic homogenization of soil bacterial com- munities. Proc. Natl. Acad. Sci. U. S. A. 110:988-993. https://doi. org/10.1073/pnas.1220608110
- 2. Navarrete AA, Kuramae EE, de Hollander M, Pijl AS, van Veen JA, Tsai SM (2013) Acidobacterial community responses to agricultur- al

management of soybean in Amazon forest soils. FEMS Microbiol. Ecol. 83:607-621. https://doi.org/10.1111/1574-6941. 12018

- Communication S, Mueller RC, Paula FS et al (2014) Links be- tween plant and fungal communities across a deforestation chronosequence in the Amazon rainforest. ISME J 8:1548-1550. https://doi.org/10.1038/ismej.2013.253
- Smith CR, Blair PL, Boyd C, Cody B, Hazel A, Hedrick A, Kathuria H, Khurana P, Kramer B, Muterspaw K, Peck C, Sells E, Skinner J, Tegeler C, Wolfe Z (2016) Microbial community responses to soil tillage and crop rotation in a corn/soybean

agroecosystem. Ecol Evol 6:8075-8084. https://doi.org/10.1002/ ece3.2553

- Beisner BE, Haydon DT, Cuddington K (2003) Alternative stable states in ecology. Front. Ecol. Environ. 1:376–382
- Mendes LW, Tsai SM, Navarrete AA, de Hollander M, van Veen JA, Kuramae EE (2015) Soil-borne microbiome: linking diversity to function. Microb. Ecol. 70:255-265. https://doi.org/10.1007/ s00248-014-0559-2
- Mendes LW, Kuramae EE, Navarrete AA, van Veen JA, Tsai SM (2014) Taxonomical and functional microbial community selection in soybean rhizosphere. ISME J 8:1-11. https://doi.org/10.1038/ ismej.2014.17
- König S, Worrich A, Centler F, Wick LY, Miltner A, Kästner M, Thullner M, Frank K, Banitz T (2017) Modelling functional resil- ience of microbial ecosystems: analysis of governing processes. Environ. Model. Softw. 89:31-39. https://doi.org/10.1016/j. envsoft.2016.11.025
- 9. Pérez-Jaramillo JE, Mendes R, Raaijmakers JM et al (2016) Impact of plant domestication on rhizosphere microbiome assembly and functions. Plant Mol. Biol. 90:635–644. https://doi.org/10.1007/ s11103-015-0337-7
- Caporaso JG, Lauber CL, Walters WA, Berg-Lyons D, Lozupone CA, Turnbaugh PJ, Fierer N, Knight R (2011) Global patterns of 16S rRNA diversity at a depth of millions of sequences per sample. Proc. Natl. Acad. Sci. U. S. A. 108:4516-4522. https://doi.org/10. 1073/pnas.1000080107
- Fierer N, Strickland MS, Liptzin D, Bradford MA, Cleveland CC (2009) Global patterns in belowground communities. Ecol. Lett. 12: 1238– 1249. https://doi.org/10.1111/j.1461-0248.2009.01360.x
- Barberán A, Bates ST, Casamayor EO, Fierer N (2012) Using net- work analysis to explore cooccurrence patterns in soil microbial communities. ISME J 6:343-351. https://doi.org/10.1038/ismej. 2011.119
- Hanson CA, Fuhrman JA, Horner-Devine MC, Martiny JBH (2012) Beyond biogeographic patterns: processes shaping the mi- crobial landscape. Nat Rev Microbiol 10:497–506. https://doi.org/ 10.1038/nrmicro2795
- Nemergut DR, Schmidt SK, Fukami T, O'Neill SP, Bilinski TM, Stanish LF, Knelman JE, Darcy JL, Lynch RC, Wickey P, Ferrenberg S (2013) Patterns and processes of microbial communi- ty assembly. Microbiol. Mol. Biol. Rev. 77:342–356. https://doi. org/10.1128/MMBR.00051-12
- Hovatter SR, Dejelo C, Case AL, Blackwood CB (2011) Metacommunity organization of soil microorganisms depends on habitat defined by presence of Lobelia siphilitica plants. Ecology 92:57-65
- Jackson ND, Fahrig L (2014) Landscape context affects genetic diversity at a much larger spatial extent than population abundance. Ecology 95:871-881. https://doi.org/10.1890/13-0388.1
- 17. Rousk J, Baath E, Brookes PC et al (2010) Soil bacterial and fungal communities across a pH gradient in an arable soil. ISME J 4:1340- 1351. https://doi.org/10.1038/ismej.2010.58
- Dini-Andreote F, Stegen JC, van Elsas JD, Salles JF (2015) Disentangling mechanisms that mediate the balance between sto- chastic and deterministic processes in microbial succession. Proc. Natl. Acad. Sci. 201414261:E1326-E1332. https://doi.org/10. 1073/pnas.1414261112

- Pillar VD, Duarte LDS (2010) A framework for metacommunity analysis of phylogenetic structure. Ecol. Lett. 13:587-596. https:// doi.org/10.1111/j.1461-0248.2010.01456.x
- Roughgarden J (2009) Is there a general theory of community ecol- ogy? Biol. Philos. 24:521–529. https://doi.org/10.1007/s10539- 009-9164-z
- Pholchan MK, Baptista J de C, Davenport RJ et al (2013) Microbial community assembly, theory and rare functions. Front. Microbiol. 4:1-9. https://doi.org/10.3389/fmicb.2013.00068

- 22. Colin Y, Nicolitch O, Van Nostrand JD et al (2017) Taxonomic and functional shifts in the beech rhizosphere microbiome across a nat- ural soil toposequence. Sci. Rep. 7:1-17. https://doi.org/10.1038/ s41598-017-07639-1
- Fan K, Cardona C, Li Y, Shi Y, Xiang X, Shen C, Wang H, Gilbert JA, Chu H (2017) Rhizosphereassociated bacterial network struc- ture and spatial distribution differ significantly from bulk soil in wheat crop fields. Soil Biol. Biochem. 113:275-284. https://doi. org/10.1016/j.soilbio.2017.06.020
- Schlemper TR, Leite MFAA, Lucheta AR et al (2017) Rhizobacterial community structure differences among sorghum cultivars in different growth stages and soils. FEMS Microbiol. Ecol. 93:fix096. https://doi.org/10.1093/femsec/fix096
- Stegen JC, Lin X, Fredrickson JK, Chen X, Kennedy DW, Murray CJ, Rockhold ML, Konopka A (2013) Quantifying community assembly processes and identifying features that impose them. ISME J 7:2069-2079.

https://doi.org/10.1038/ismej.2013.93

- Dini-Andreote F, de Cássia Pereira E, Silva M, Triadó-Margarit X et al (2014) Dynamics of bacterial community succession in a salt marsh chronosequence: evidences for temporal niche partitioning. ISME J 8:1989-2001. https://doi.org/10.1038/ismej.2014.54
- Goss-Souza D, Mendes LW, Borges CD et al (2017) Soil microbial community dynamics and assembly under long-term land use change. FEMS Microbiol. Ecol. 93:fix109. https://doi.org/10. 1093/femsec/fix109
- Fitzpatrick CR, Copeland J, Wang PW, Guttman DS, Kotanen PM, Johnson MTJ (2018) Assembly and ecological function of the root microbiome across angiosperm plant species. Proc. Natl. Acad. Sci. 115:E1157-E1165. https://doi.org/10.1073/PNAS.1717617115
- 29. Székely AJ, Langenheder S (2014) The importance of species sorting differs between habitat generalists and specialists in bacte- rial communities. FEMS Microbiol. Ecol. 87:102–112. https://doi. org/10.1111/1574-6941.12195
- Cottenie K (2005) Integrating environmental and spatial processes in ecological community dynamics. Ecol. Lett. 8:1175–1182. https://doi.org/ 10.1111/j.1461-0248.2005.00820.x
- Ferrenberg S, O'Neill SP, Knelman JE et al (2013) Changes in assembly processes in soil bacterial communities following a wild- fire disturbance. ISME J 7:1102-1111. https://doi.org/10.1038/ ismej.2013.11
- Powell JR, Karunaratne S, Campbell CD, Yao H, Robinson L, Singh BK (2015) Deterministic processes vary during community assembly for ecologically dissimilar taxa. Nat. Commun. 6:1– 10. https://doi.org/10.1038/ncomms9444
- Dumbrell AJ, Nelson M, Helgason T, Dytham C, Fitter AH (2009) Relative roles of niche and neutral processes in structuring a soil microbial community. ISME J 4:337–345. https://doi.org/10.1038/ ismej.2009.122
- Goss-Souza D, Mendes LW, Rodrigues JLM, Tsai SM (2019) Amazon forest-to-agriculture conversion alters rhizosphere microbiome composition while functions are kept. FEMS Microbiol. Ecol. 95:fiz009. https://doi.org/10.1093/femsec/fiz009
- Gee GW, Bauder JW (1986) Particle-size analysis. In: Klute A (ed) Methods of soil analysis. ASA,

Madison, pp 383-411

- 36. Tedesco MJ, Gianello C, Bissani CA et al (1995) Analysis of soil, plants and other materials. Universidade Federal do Rio Grande do Sul, Porto Alegre
- 37. Claessen MEC, Barreto WO, Paula JL, Duarte MN (1997) Manual of soil analysis methods2nd edn. Embrapa, Rio de Janeiro
- Dhaliwal GS, Gupta N, Kukal SS, Kaur M (2011) Standardization of automated Vario EL III CHNS analyzer for total carbon and nitrogen determination in soils. Commun. Soil Sci. Plant Anal. https://doi.org/10.1080/00103624.2011.558965
- 39. Keeney DR, Nelson DW (1982) Nitrogen inorganic forms. In: Page AL (ed) Methods in soil analysis, part 22nd edn. ASA and SSSA, Madison, pp 643– 698

- Melo WJ, Melo GMP, Araújo ASF, Melo VP (2010) Avaliação da atividade enzimática em amostras de solo. In: Figueiredo MVB, Burity HA, Oliveira JP, Santos CE (eds) Biotecnologia aplicada à agricultura. Embrapa, Recife, pp 153-187
- Magoč T, Salzberg SL (2011) FLASH: fast length adjustment of short reads to improve genome assemblies. Bioinformatics 27: 2957–2963. https:// doi.org/10.1093/bioinformatics/btr507
- 42. Zhbannikov IY, Hunter SS, Foster JA et al (2017) SeqyClean: a pipeline for high-throughput sequence data preprocessing. In: ACM (ed) Proceedings of the 8th ACM international conference on bioinformatics, computational biology, and health informatics (ACM-BCB '17). ACM, Boston, pp 407-416
- Wilke A, Bischof J, Gerlach W, Glass E, Harrison T, Keegan KP, Paczian T, Trimble WL, Bagchi S, Grama A, Chaterji S, Meyer F (2016) The MG-RAST metagenomics database and portal in 2015. Nucleic Acids Res. 44:D590-D594. https://doi.org/10.1093/nar/ gkv1322
- 44. Wilke A, Harrison T, Wilkening J, Field D, Glass EM, Kyrpides N, Mavrommatis K, Meyer F (2012) The M5nr: a novel non- redundant database containing protein sequences and annotations from multiple sources and associated tools. BMC Bioinformatics 13:1–5. https://doi.org/10.1186/1471-2105-13-141
- Overbeek R, Olson R, Pusch GD, Olsen GJ, Davis JJ, Disz T, Edwards RA, Gerdes S, Parrello B, Shukla M, Vonstein V, Wattam AR, Xia F, Stevens R (2013) The SEED and the rapid annotation of microbial genomes using subsystems technology (RAST). Nucleic Acids Res. 42:1–9. https://doi.org/10.1093/ nar/ gkt1226
- Paulson JN, Colin Stine O, Bravo HC, Pop M (2013) Differential abundance analysis for microbial marker-gene surveys. Nat. Methods 10:1200– 1202. https://doi.org/10.1038/nmeth.2658
- Baselga A, Orme DL (2012) Betapart : an R package for the study of beta diversity. Methods Ecol. Evol. 3:808-812. https://doi.org/ 10.1111/j.2041-210X.2012.00224.x
- Baselga A (2010) Partitioning the turnover and nestedness compo- nents of beta diversity. Glob. Ecol. Biogeogr. 19:134-143. https:// doi.org/10.1111/j.1466-8238.2009.00490.x
- 49. Jabot F, Etienne RS, Chave J (2008) Reconciling neutral commu- nity models and environmental filtering: theory and an empirical test. Oikos 117:1308-1320. https://doi.org/10.1111/j.2008.0030- 1299.16724.x
- Feinstein LM, Blackwood CB (2012) Taxa-area relationship and neutral dynamics influence the diversity of fungal communities on senesced tree leaves. Environ. Microbiol. 14:1488–1499. https:// doi.org/10.1111/j.1462-2920.2012.02737.x
- 51. Bozdogan H (1987) Model selection and Akaike's information cri- terion (AIC): the general theory and its analytical extensions. Psychometrika 52:345–370. https://doi.org/10.1007/BF02294361
- 52. Etienne RS, Alonso D (2005) A dispersal-limited sampling theory for species and alleles. Ecol. Lett. 8:1147–1156. https://doi.org/10. 1111/j.1461-0248.2005.00817.x
- Lepš J, Šmilauer P (2005) Multivariate analysis of ecological data using CANOCO. Bull. Ecol. Soc. Am. 86:6-6. https://doi.org/10. 1890/0012-9623(2005)86[6a:MAOEDU]2.0.CO;2
- 54. Fierer N (2017) Embracing the unknown: disentangling the com- plexities of the soil

microbiome. Nat Rev Microbiol 15:579-590. https://doi.org/10.1038/nrmicro.2017.87

- Vellend M (2010) Conceptual synthesis in community ecology. Q. Rev. Biol. 85:183–206
 Hubbell SP (2005) Neutral theory in community
- 56. Hubbell SP (2005) Neutral theory in community ecology and the hypothesis of functional equivalence. Funct. Ecol. 19:166–172. https://doi.org/ 10.1111/j.0269-8463.2005.00965.x
- Tripathi BM, Stegen JC, Kim M, Dong K, Adams JM, Lee YK (2018) Soil pH mediates the balance between stochastic and deter- ministic assembly of bacteria. ISME J 12:1072–1083. https://doi. org/10.1038/s41396-018-0082-4

- Stegen JC, Lin X, Fredrickson JK, Konopka AE (2015) Estimating and mapping ecological processes influencing microbial communi- ty assembly. Front. Microbiol. 6:1-15. https://doi.org/10.3389/ fmicb.2015.00370
- 59. Wang J, Shen J, Wu Y, Tu C, Soininen J, Stegen JC, He J, Liu X, Zhang L, Zhang E (2013) Phylogenetic beta diversity in bacterial assemblages across ecosystems: deterministic versus stochastic processes. ISME J 7:1310–1321. https://doi.org/10.1038/ismej.2013.30
- 60. Kielak AM, Scheublin TR, Mendes LW, van Veen JA, Kuramae EE (2016) Bacterial community succession in pine-wood decomposition. Front. Microbiol. 7:1–12. https://doi.org/10.3389/fmicb.2016.00231
- 61. Hubbell SP (2001) The unified neutral theory of biodiversity and biogeography. Princeton University Press, Princeton
- 62. Mutshinda CM, O'Hara RB (2011) Integrating the niche and neu- tral perspectives on community structure and dynamics. Oecologia 166:241-251
- 63. Fukami T, Nakajima M (2011) Community assembly: alternative stable states or alternative transient states? Ecol. Lett. 14:973-984. https://doi.org/10.1111/j.1461-0248.2011.01663.x
- Maaß S, Migliorini M, Rillig MC, Caruso T (2014) Disturbance, neutral theory, and patterns of beta diversity in soil communities. Ecol Evol 4:4766– 4774. https://doi.org/10.1002/ece3.1313
- McGill BJ, Maurer BA, Weiser MD (2006) Empirical evaluation of neutral theory. Ecology 87:1411– 1423
- 66. Jia X, Dini-Andreote F, Falcão Salles J (2018) Community assem- bly processes of the microbial rare biosphere. Trends Microbiol. 26: 738-747. https://doi.org/10.1016/j.tim.2018.02.011
- Vega-Avila AD, Gumiere T, Andrade PAMM et al (2014) Bacterial communities in the rhizosphere of Vitis vinifera L. cultivated under distinct agricultural practices in Argentina. Antonie Van Leeuwenhoek, Int J Gen Mol Microbiol 107:575-588. https://doi. org/10.1007/s10482-014-0353-7
- Qiao Q, Wang F, Zhang JJ, Chen Y, Zhang C, Liu G, Zhang H, Ma C, Zhang J (2017) The variation in the rhizosphere microbiome of cotton with soil type, genotype and developmental stage. Sci. Rep. 7(3940):3940. https://doi.org/10.1038/s41598-017-04213-7
- 69. Nacke H, Fischer C, Thürmer A, Meinicke P, Daniel R (2014) Land use type significantly affects microbial gene transcription in soil. Microb. Ecol. 67:919–930. https://doi.org/10.1007/s00248-014-0377-6
- Fierer N, Jackson RB (2006) The diversity and biogeography of soil bacterial communities. Proc. Natl. Acad. Sci. U. S. A. 103:626-631
- 71. Attard E, Recous S, Chabbi a et al (2011) Soil environmental con- ditions rather than denitrifier abundance and diversity drive poten- tial denitrification after changes in land uses. Glob. Chang. Biol. 17: 1975-1989. https://doi.org/10.1111/j.1365-2486.2010.02340.x
- Drenovsky RE, Steenwerth KL, Jackson LE, Scow KM (2010) Land use and climatic factors structure regional patterns in soil microbial communities. Glob. Ecol. Biogeogr. 19:27–39. https:// doi.org/10.1111/j.1466-8238.2009.00486.x
- 73. Lauber CL, Hamady M, Knight R, Fierer N (2009) Pyrosequencing- based assessment of soil pH as a predictor of soil bacterial community structure at

the continental scale. Appl. Environ. Microbiol. 75:5111–5120. https://doi.org/10.1128/AEM.00335-09

- 74. Tucker CM, Fukami T (2014) Environmental variability counter- acts priority effects to facilitate species coexistence : evidence from nectar microbes. Proc. R. Soc. B 281:1-9. https://doi.org/10.1098/ rspb.2013.2637
- 75. Shade A, Peter H, Allison SD et al (2012) Fundamentals of micro- bial community resistance and resilience. Front. Microbiol. 3:1-19. https://doi.org/10.3389/fmicb.2012.00417
- 76. Sugiyama A, Ueda Y, Zushi T, Takase H, Yazaki K (2014) Changes in the bacterial community of soybean rhizospheres during growth in the field. PLoS One 9:e100709. https://doi.org/10.1371/journal. pone.0100709