UCLA

Census Snapshots

Title

North Dakota Census Snapshot: 2010

Permalink

https://escholarship.org/uc/item/2wj455n6

Authors

Gates, Gary J. Cooke, Abigail M.

Publication Date

2011-09-01

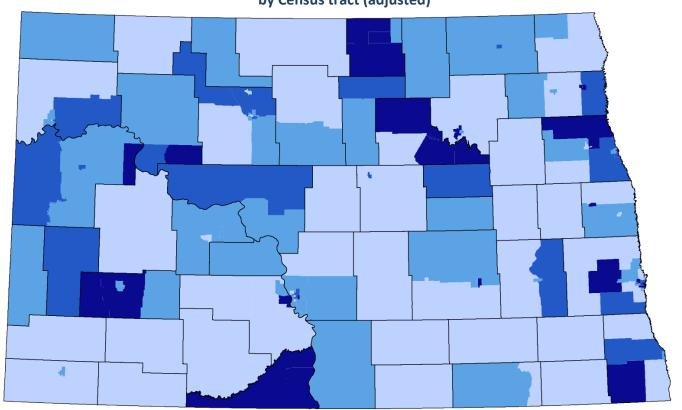


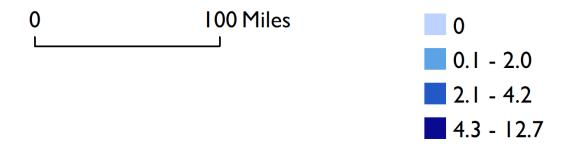
North Dakota Census Snapshot: 2010

Same-sex couples	559	Same-sex couples per 1,000 households	2.0
Husband/wife	Same-sex "husband/wife" couple 1,000 "husband/wife" couples		1.1
Unmarried partner	413	Same-sex "unmarried partner" couples per 1,000 "unmarried partner" couples	24.1

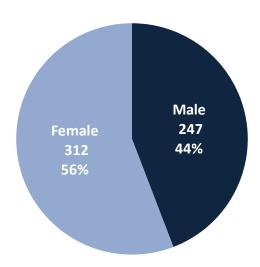
Same-sex couples per 1,000 households

by Census tract (adjusted)

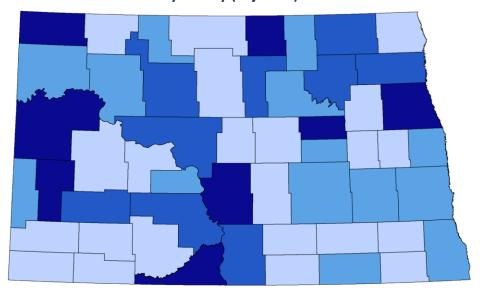




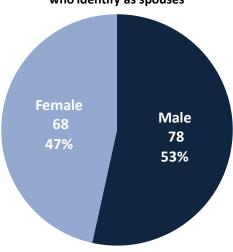
All Same-sex Couples

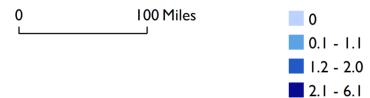


Same-sex female couples per 1,000 households by county (adjusted)

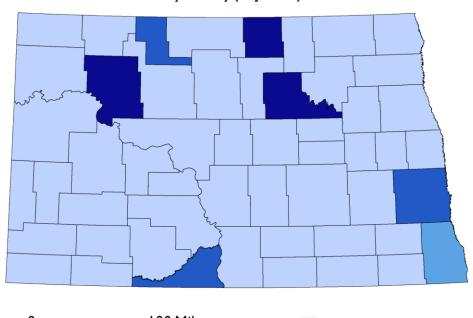


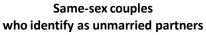


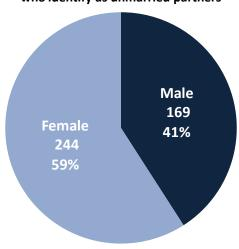




Same-sex male couples per 1,000 households by county (adjusted)



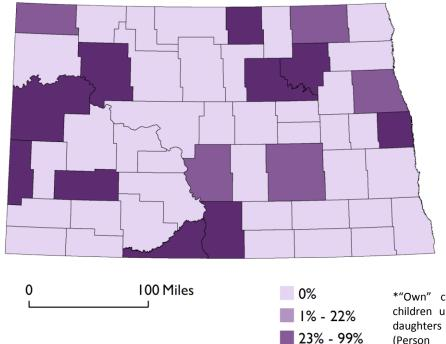




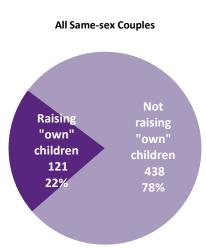


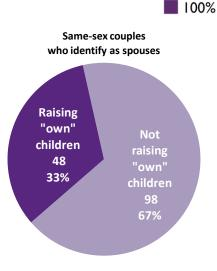
Percent of same-sex couples raising "own" children*

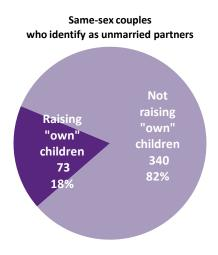




*"Own" children are never-married children under 18 who are sons or daughters of one partner or spouse (Person 1) by birth, marriage (stepchild), or adoption.







Data and methodology

Data are compiled using the US Census Bureau's state-level preferred estimates for same-sex couples found here. Same-sex couples are identified in households where Person 1 describes his or her relationship with another adult of the same sex as either a "husband/wife" or "unmarried partner". The Census Bureau preferred estimates adjust original Census tabulations reported in the Census 2010 SF-1, PCT15 to account for the likelihood that a small portion of different-sex couples miscode the sex of a spouse or partner and are incorrectly counted as a same-sex couple.

Adjusted data

The Census Bureau only released preferred estimates for states. County, city, and tract data used in this report are adjusted by the authors and do not represent official Census Bureau tabulations. Like the Census Bureau preferred estimates, the adjustment procedure accounts for the likelihood that a small portion of different-sex couples miscode the sex of a spouse or partner and are incorrectly counted as a same-sex couple.

Undercount

The adjusted figures do not take into account the possibility that some same-sex couples may not be counted in Census tabulations due to concerns about confidentiality or because neither partner was Person 1 in the household.

Go here for a complete description of the adjustment procedure.

Counties with 50+ same-sex couples ranked by same-sex couples per 1,000 households

Counties with 50+ same-sex couples ranked by same-sex couples per 1,000 households							
State rank	US rank among 1,142 counties with 50+ same-sex couples	County	Same-sex couples (adjusted)	Same-sex couples per 1,000 households (adjusted)	Same-sex male couples (adjusted)	Same-sex female couples (adjusted)	% Raising "own" children among same-sex couples (adjusted)
1	1004	Cass	183	2.86	125	57	0%
2	1079	Grand Forks	68	2.48	0	68	81%
3	1108	Burleigh	75	2.21	0	75	85%
			Counties with <50				
		Adams	0	0.00	0	0	0%
		Barnes	5	1.07	0	5	0%
		Benson	14	6.33	13	1	100%
		Billings	1	2.28	0	1	0%
		Bottineau	0	0.00	0	0	0%
		Bowman	0	0.00	0	0	0%
		Burke	0	0.00	0	0	0%
		Cavalier	3	1.45	0	3	48%
		Dickey	1	0.48	0	1	0%
		Divide	2	2.14	0	2	28%
		Dunn	0	0.00	0	0	0%
		Eddy	2	2.24	0	2	0%
		Emmons	2	1.40	0	2	100%
		Foster	1	0.48	0	1	0%
		Golden Valley	1	0.96	0	1	100%
		Grant	0	0.00	0	0	0%
		Griggs	0	0.00	0	0	0%
		Hettinger	0	0.00	0	0	0%
		Kidder	0	0.00	0	0	0%
		LaMoure	0	0.00	0	0	0%
		Logan	0	0.00	0	0	0%
		McHenry	0	0.00	0	0	0%
		McIntosh	0	0.00	0	0	0%
		McKenzie	11	4.75	0	11	100%
		McLean	7	1.69	0	7	0%
		Mercer	0	0.00	0	0	0%
		Morton	20	1.77	0	20	0%
		Mountrail	9	3.18	8	1	100%
		Nelson	0	0.00	0	0	0%
		Oliver	0	0.36	0	0	0%
		Pembina	0	0.00	0	0	0%
		Pierce	3	1.36	0	3	0%
		Ramsey	7	1.36	0	7	100%
		Ransom	0	0.00	0	0	0%
		Renville	2	1.57	2	0	0%
		Richland	12	1.87	5	7	0%
		Rolette	47	9.80	37	10	100%
		Sargent	0	0.00	0	0	0%
		Sheridan	0	0.00	0	0	0%

Sioux	9	8.17	2	7	100%
Slope	0	0.00	0	0	0%
Stark	19	1.91	0	19	100%
Steele	0	0.00	0	0	0%
Stutsman	10	1.08	0	10	68%
Towner	1	0.61	0	1	0%
Traill	1	0.34	0	1	100%
Walsh	10	2.04	0	10	0%
Ward	31	1.24	0	31	0%
Wells	0	0.00	0	0	0%
Williams	3	0.33	0	3	0%

Cities with 50+ same-sex couples ranked by same-sex couples per 1,000 households

	US rank			
	among 1,415			Same-sex couples
	cities with			per 1,000
State	50+ same-sex		Same-sex couples	households
rank	couples	City	(adjusted)	(adjusted)
1	1129	Fargo	196	4.18
2	1361	Grand Forks	67	3.02
3	1391	Bismarck	76	2.78

About the authors

Gary J. Gates, PhD is the Williams Distinguished Scholar at the Williams Institute, UCLA School of Law.

Abigail M. Cooke is a PhD candidate in the Department of Geography at UCLA and is affiliated with the California Center for Population Research.

Acknowledgments

The authors thank Williams Institute Fellows Angeliki Kastanis, Laura Durso, and Christy Mallory for assistance with the Snapshots.

For more information

The Williams Institute, UCLA School of Law, (310) 267-4382 http://williamsinstitute.law.ucla.edu/