UCSF

UC San Francisco Previously Published Works

Title

Dementia risk reduction in the African context: Multi-national implementation of multimodal strategies to promote healthy brain aging in Africa (the Africa-FINGERS project).

Permalink

https://escholarship.org/uc/item/36t9j644

Authors

Udeh-Momoh, Chinedu Maina, Rachel Anazodo, Udunna <u>et al.</u>

Publication Date

2024-11-07

DOI

10.1002/alz.14344

Peer reviewed

PERSPECTIVE



Dementia risk reduction in the African context: Multi-national implementation of multimodal strategies to promote healthy brain aging in Africa (the Africa-FINGERS project)

Chinedu T. Udeh-Momoh ^{1,2,3,4,5,6,7} Rachel Maina ¹ Udunna C. Anazodo ^{8,9,10}
Rufus Akinyemi ^{5,6,11} Lukoye Atwoli ^{1,12} Laura Baker ² Darina Bassil ¹³
Karen Blackmon ¹ Edna Bosire ¹ Gloria Chemutai ¹ Lucia Crivelli ¹⁴
Laz U. Eze 5,6 Agustin Ibanez 5,6,15 Dimitra Kafetsouli 16 Thomas K. Karikari 17
Linda Khakali ¹ Manasi Kumar ¹⁸ Imre Lengyel ¹⁹ Celeste A. de Jager Loots ^{4,16}
Francesca Mangialasche ^{3,4} Sylvia Mbugua ¹ Zul Merali ¹ Michelle Mielke ²
$ \hbox{Cyprian Mostert1} \hspace{0.2cm} \hspace{0.2cm} \hbox{Eunice Muthoni}$^{20} \hspace{0.2cm} \hspace{0.2cm} \hbox{Olivera Nesic-Taylor}$^{1,21} \hspace{0.2cm} \hspace{0.2cm} \hbox{Anthony Ngugi}$^{20} \hspace{0.2cm} \hspace{0.2cm} \hbox{Anthony Ngugi}$^{20} \hspace{0.2cm} \hspace{0.2cm} \hbox{Olivera Nesic-Taylor}$^{1,21} \hspace{0.2cm} \hspace{0.2cm} \hbox{Anthony Ngugi}$^{20} \hspace{0.2cm} \hspace{0.2cm} \hbox{Anthony Ngugi}$^{20} \hspace{0.2cm} \hspace{0.2cm} \hbox{Olivera Nesic-Taylor}$^{1,21} \hspace{0.2cm} \hspace{0.2cm} \hbox{Anthony Ngugi}$^{20} \hspace{0.2cm} \hspace{0.2cm} \hbox{Anthony Ngugi}$^{20} \hspace{0.2cm} \hspace{0.2cm} \hbox{Olivera Nesic-Taylor}$^{1,21} \hspace{0.2cm} \hspace{0.2cm} \hbox{Anthony Ngugi}$^{20} 0.2$
Samuel Nguku ²² Adesola Ogunniyi ¹¹ Adedoyin Ogunyemi ^{5,6,23}
Ozioma C. Okonkwo ²⁴ Njideka Okubadejo ²⁵ Robert Perneczky ^{7,16,26,27,28,29}
Tunde Peto ¹⁹ Roselyter M. Riang'a ²⁰ Mansoor Saleh ³⁰ Shaheen Sayed ³¹
Jasmit Shah ¹ Sheena Shah ³² Alina Solomon ^{3,4,16,33} Thomas Thesen ^{1,34}
Dominic Trepel ^{5,6,14} Valentine Ucheagwu ³⁵ Victor Valcour ^{5,6,36} Sheila Waa ²²
Tamlyn Watermeyer ³⁷ Jennifer Yokoyama ³⁶ Henrik Zetterberg ^{38,39,40,41,42,43}
Miia Kivipelto ^{3,4,16,44} Africa-FINGERS Study Team

Correspondence

Chinedu T. Udeh-Momoh, Brain and Mind Institute, The Aga Khan University, Nairobi, Kenya

Email: chinedu.momoh@aku.edu; cmomoh@wakehealth.edu

Miia Kivipelto is considered senior author.

Africa-FINGERS Study Team: List of the Africa-FINGERS Co-Investigator Study Team (Core Project Team and Executive Steering Committee) roles and their affiliations are provided in Appendix A.

Funding information

UKRI MRC; The Alzheimer's Association; Wellcome Leap and Temasek Trust Dynamic

Abstract

Dementia prevention in Africa is critically underexplored, despite the continent's high prevalence of modifiable risk factors. With a predominantly young and middle-aged population, Africa presents a prime opportunity to implement evidence-based strategies that could significantly reduce future dementia cases and mitigate its economic impact. The multinational Africa-FINGERS program offers an innovative solution, pioneering culturally sensitive, multidomain interventions tailored to the unique challenges of the region. Leveraging insights from landmark global studies such as Worldwide-FINGERS and Alzheimer's Disease Neuroimaging Initiative, the program employs a multideterminant precision prevention framework, grounded in community based systems dynamics. Africa-FINGERS further integrates cutting-edge state-of-the-art multimodal biomarker evaluations tailored to regional contexts, with the goal of advancing brain health and establishing a global standard for dementia

This is an open access article under the terms of the Creative Commons Attribution License, which permits use, distribution and reproduction in any medium, provided the original work is properly cited.

© 2024 The Author(s). Alzheimer's & Dementia published by Wiley Periodicals LLC on behalf of Alzheimer's Association.

Resilience Award; Global Brain Health
Institute; Davos Alzheimer's Collaborative
Global Cohorts; RoseTrees Foundation;
ANID/FONDECYT; MULTI-PARTNER
CONSORTIUM TO EXPAND DEMENTIA
RESEARCH IN LATIN AMERICA; Fogarty
International Center [FIC]; National Institutes
of Aging; Alzheimer's Association; Medical
Research Council, Grant/Award Number: UKRI
MRC/ MR/Y019822/1

prevention. This groundbreaking initiative highlights the potential for scalableand sustainable interventions, thus is poised to transform dementia risk reduction efforts across the continent.

KEYWORDS

Alzheimer's disease, brain banking, community-based participatory research, dementia prevention trials, fluid and neuroimaging biomarkers, health economics, implementation science, retinal imaging

Highlights

- Dementia rates are escalating in Africa, largely due to longer life spans and increased prevalence of modifiable risk factors. Yet, few regional interventions have directly targeted lifestyle factors to reduce dementia risk.
- The multinational Africa-FINGERS study will address this gap by adapting the successful FINGERS lifestyle intervention to African populations.
- Africa-FINGERS will pioneer a culturally informed, multidomain dementia risk reduction intervention in the African region through feasibility dementia prevention trials in rural and urban sites across Kenya and Nigeria in the first instance, enrolling 600 at-risk adults (≥ 50 years). The program adopts participatory research methods to develop culturally appropriate interventions and build infrastructure to evaluate dementia biomarkers from ante and post mortem samples. A cost-effectiveness analysis will be conducted to guide the strategic implementation of Africa-FINGERS into regional health systems.
- The Africa-FINGERS strategy aligns with the Worldwide-FINGERS framework and integrates the global Alzheimer's Disease Neuroimaging Initiative approach, emphasizing multimodal analysis.

1 | BACKGROUND

Global population aging is driving a surge in dementia, now a leading cause of disability in older adults and a major societal burden. More than 50 million people currently have dementia, with 10 million new cases diagnosed yearly, predominantly in low- and middle-income countries (LMICs). World Health Organization (WHO) projections indicate the prevalence could triple to 150 million by 2050, especially impacting rapidly aging societies like those in Africa. Within the next two decades, cases in the African region are projected to surge by up to 357%.

Alzheimer's disease (AD) and mixed dementias are prevalent among individuals of African ancestry³ who also face a heightened prevalence of cerebrovascular disease.³ Given that brain pathology manifests early, beginning \approx 15 to 25 years before dementia onset,⁴ implementing preventive measures in African populations is imperative.

Encouraging reports from the Lancet Commission on Dementia Prevention, Intervention, and Care estimates that as much as 40% of AD and related dementias (ADRD) cases could be prevented,⁵ primarily by addressing modifiable risk factors such as physical activity, cognitive

engagement, smoking, diet, and vascular/metabolic health. ⁵⁻⁸ Comprehensive risk reduction strategies simultaneously targeting multiple risk factors have been recommended by the WHO as optimal approaches, ⁷ recognizing the limitations of single-domain interventions. ⁷ Outside of Africa, successful implementation of such multimodal approaches has been demonstrated, ⁹⁻¹¹ including in remote-based intervention trials. ¹²

Pioneering these studies is the landmark Finnish Geriatric Intervention Study to Prevent Cognitive Impairment and Disability (FINGER, ClinicalTrials.gov: NCT01041989) multidomain lifestyle modification trial, which demonstrated significant improvements in cognitive, brain, and physical health outcomes 2 years after the intervention. ¹³ The FINGER intervention also enhanced quality of life, reduced disability development, and was deemed cost effective. ^{14–16} Researchers globally are applying and advancing this collaborative, novel approach within the Worldwide-FINGERS (WW-FINGERS) network, ¹⁷ with promising reports on intervention effectiveness emerging. ^{14–16,18} However, to ensure the effectiveness of dementia prevention strategies, particularly in LMIC contexts, it is essential to consider contextual factors such as socio-cultural beliefs and perceptions, knowledge, and economic influences.

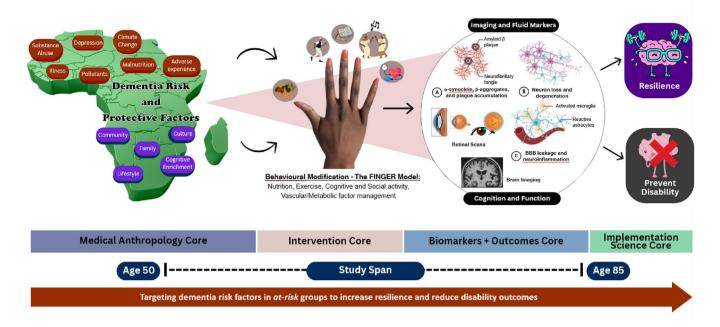


FIGURE 1 Conceptual diagram of the Africa-FINGERS Project. Multideterminant framework for dementia risk reduction in Africa via pioneering precision prevention approach.

Multiple studies from Africa report high prevalence of modifiable factors for ADRD including physical inactivity, low formal education, inadequate social interaction, unhealthy diet, tobacco use, and increasing alcohol consumption contributing to higher rates of noncommunicable diseases (NCDs) related to vascular and metabolic disorders (see Akineymi et al., ³ Bassil et al., ¹⁹ Ogunniyi et al., ²⁰ Gureje et al.²¹, and Appendix SB). Despite these epidemiological insights, interventions evaluating the effectiveness of culturally sensitive and scalable approaches for reducing dementia risk in Africa are unavailable. While dementia risk factors have been identified in high-income countries (HIC), there has been insufficient evaluation of their heterogeneity in LMICs and the disparities that may influence these factors. Additionally, integrating these efforts within community-based health system enhancement programs is lacking. Another related issue is the necessity to build the capacity of researchers in LMICs to address these emerging challenges and play a key role in leading such initiatives.

To address these gaps, we have developed the Africa-FINGERS program, ²² a multi-country initiative to promote brain health in Africa (Figure 1). Africa-FINGERS marks the inaugural effort to coordinate and implement culturally informed multidomain interventions to reduce AD/ADRD risk across the continent, with a strong emphasis on sustainability of these interventional and novel strategies for assessment, management, and prevention. The regional brain health promotion initiative, part of the WW-FINGERS network, collaborates with local stakeholders to conduct culturally informed risk reduction trials and health systems programs to prevent cognitive impairment and promote healthy aging in Africa.

The project will address modifiable risk factors described by the Lancet Commission and WHO policies on addressing NCDs, with active involvement from indigenous community members, and guided by expert frameworks^{7,23} to:

- 1. Co-design a contextual multimodal lifestyle modification protocol with local stakeholders and collect data on intervention efficacy, biomechanisms, and cost effectiveness; and
- 2. Promote sustained intervention scalability through communitywide implementation, while harmonizing methods for adoption across partner countries and similar demographics.

Here, we describe the innovative strategy used in the Africa-FINGERS project, and its integration within the WW-FINGERS framework.²³ We further discuss how the multimodal analyses detailed within the research protocol align with the core principles of landmark global initiatives such as the Alzheimer's Disease Neuroimaging Initiative (ADNI) program.²⁴

METHODOLOGICAL APPROACH 2

The Africa-FINGERS project is a 5-year initiative, set across vanguard sites in Kenya and Nigeria. It will include the first dementia risk reduction implementation randomized control trial (RCT) in these regions, adopting a mixed methods analytical approach and incorporating the RE-AIM (Reach, Effectiveness, Adoption, Implementation, and Maintenance) framework for equitable implementation.²⁵ The RCT will leverage established cohorts for efficient recruitment, and is registered with Pan African Clinical Trial Registry under unique identification number for the registry (PACTR202407499314703). Africa-FINGERS is culturally informed, and the trial protocol will be co-designed with

local stakeholders, aiming for translatable interventions, and serving as a model for prevention research in LMIC settings.

2.1 RCT protocol development via co-design methods

Using a range of participatory methodologies, beginning with a community-based participatory research (CBPR) approach, the team is developing a multimodal intervention protocol for dementia prevention in African populations that uses participatory methods, co-design workshops, and collaborative stances combining diverse disciplines, expertise, research-policy-practice partnerships. Integrating CBPR principles, the involvement of local stakeholders from the outset ensures that community values and priorities shape the intervention and promote sustainability. We further leverage insights from WW-FINGERS studies. A diverse team from the Africa-FINGERS Executive Steering Committee, proficient in national languages (Swahili, Yoruba, Igbo, Hausa) and cultures, will oversee the design process. This team includes WW-FINGERS Senior investigators, alongside local and international domain experts. Following necessary ethical approvals from each research site, six focus group discussions in Kenya and Nigeria will explore culturally suitable lifestyle interventions, adapting elements from prior studies and identifying locally significant risk factors. Prior to engaging the community stakeholders in the co-design workshops, we will obtain national and local ethical approvals for all arms of the project, including the co-design phase, trial, and evaluation of intervention sustainability. Only individuals who provide informed consent will be invited to participate.

Building on close collaborations with community advisory boards (CABs), the project will consider additional risk factors such as smoking cessation, access to health aids, and family support structures, that are pertinent to the local context. These factors will inform customization of the Africa-FINGERS protocol to align with global dementia prevention research, while being locally relevant. Our ongoing efforts uniquely leverage expertise of anthropologists, sociologists, cultural psychologists and leaders within the two countries to develop these participatory research processes. In-depth interviews (IDIs) with expert stakeholders in each country will further refine the cultural suitability of intervention strategies. Feedback from these interviews will help tailor monitoring forms to local contexts and identify key intervention themes. Through convening structured workshops across urban and rural sites in both countries, the team will engage stakeholders such as village chiefs, health-care providers, and policymakers in a sequence designed to minimize power differentials and foster robust discussion. These workshops focus on contextualizing the intervention modalities, such as integrating traditional dance routines and nutritional guidance, and assessing trial feasibility, including local adaptations of outcome measures like the Intervention for Dementia in Elderly Africans Instrumental Activities of Daily Living (IDEA-IADL)²⁶ and the African Neuropsychological Test Battery (A-NTB).²⁷ The eventual components of the multidomain intervention (physical, cognitive, and health) are subject to community review and ongoing focus groups.

Therefore, the perceived vagueness or diversity in these descriptions reflects this stage of the study pending outcomes of stakeholder engagement activities. Evidence from a RCT of a multidomain intervention in at-risk older adults, affiliated with the FINGERS network, suggests that 15 to 20 multidomain sessions are optimally sufficient for cognitive benefit. Nevertheless, recommendations from community review and focus groups will better inform culturally appropriate interventions, frequency, and dosage. Through rapid thematic analysis of workshop outcomes, the team purports to create a theory of change framework that will guide and evolve the questions around barriers and intervention development. The final workshops will harmonize perspectives and prioritize interventions, ensuring the development of a culturally informed, community-upheld intervention protocol. This approach ensures compliance, and respects and upholds community values throughout the research process.

2.1.1 | Overall inclusion/engagement and schedule of events

Potential participants identified from existing cohorts as "at risk" of dementia will undergo a screening visit to assess eligibility based on inclusion criteria including age (50-85 years), Cardiovascular Risk Factors, Aging, and Dementia (CAIDE) Dementia Risk Score ≥ 6 points, cognitive performance, language proficiency, capacity to consent, and stable medication use. Exclusion criteria will include for example, dementia, impaired decision making, neurological diseases, and health conditions hindering safe trial participation. Eligible participants will proceed to a baseline visit, at which randomization to a structured or self-guided (control) multimodal intervention occurs. Assessments will occur at 6, 12, and 24 months, covering primary/secondary outcomes, cardiovascular/metabolic risk factors, and safety parameters. The RCT lasts 24 months. Illiterate participants will not be excluded. Illiteracy rates are high in the study settings and are commonly associated with risk factors for age-related cognitive decline, such as multi-dimensional poverty.²⁹ Therefore, it is essential to use tools and materials with very low to no literacy demands. Consent procedures will allow for oral explanations and thumbprints in lieu of written signatures. Indeed, study assessments such as the neuropsychological tests were selected based on their low literacy demands and are currently being pilot tested across several funded studies in Kenya and Nigeria to model literacy effects. This will inform refinement strategies by selecting tools with the lowest literacy effects. Similarly, intervention materials will be designed to cater to illiteracy by including illustrations and explanatory visual schemas. This approach ensures that the study selection phase does not unfairly exclude individuals who may be at greatest risk for dementia.

2.1.2 | Enrollment strategy in participating sites

Participants (300 from Kenya and 300 from Nigeria) will be recruited from pre-phenotyped observational cohorts, enabling swift enrollment

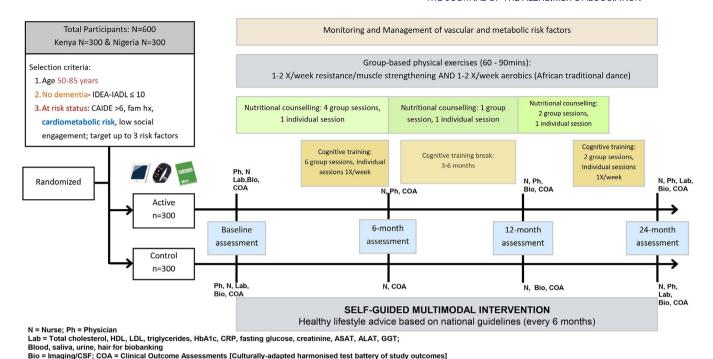


FIGURE 2 Proposed plan of the Africa-FINGERS randomized control trial.

of at-risk individuals based on dementia risk factors, including family history, and limited social engagement. Specifically in Nigeria, the PER-ODEM and ADIPRES-N studies led by Africa-FINGERS co-Is (DO and VU), which have detailed dementia risk data, will be leveraged. This prior work facilitates streamlined recruitment through pre-existing databases and established relationships, ensuring a diverse participant pool and simplified informed consent. In Nairobi, Kenya, four AD-related cohorts that are led by the Africa-FINGERS Chief Investigator will be targeted, including FemBER Africa, Brain Resilience Kenya, AD-Detect Kenya, and the Brain health Assessment Protocol Kenya project, totaling up to 1200 potential participants. Further, established collaborations with local organizations such as Nivishe Foundation, Futboll Mass, and the Ismail community, will support rapid recruitment for the co-design workshops. At the Kilifi site in Kenya, we will augment potential recruits from the LOSHAK study, led by Africa-FINGERS co-I (AN), with participants from the KRHDSS cohort, a comprehensive demographic and health registry managed by Aga Khan University and local health teams. Recruitment will be door to door, using the established network of community health unit (CHU) leaders and volunteers. Additional recruitment methods will involve distributing flyers in clinics, religious venues, and community centers, as well as collaborating with non-governmental organizations (NGOs) serving older populations. Purposive sampling will ensure balanced representation across various demographic factors such as sex, ethnicity, age, and socioeconomic status. Enrichment strategies will target socio-economically deprived areas and specific community groups, collaborating with governmental and NGOs to ensure a diverse and representative sample reflective of Kenya and Nigeria's multi-ethnic population. After enrollment and consent, the 600 participants will be randomized 1:1 to either

the self-guided (control) or the structured (active) multimodal group receiving the FINGER-based intervention.

2.1.3 | Intervention delivery

The structured multimodal lifestyle intervention includes distinct components: diet, physical activity, cognitive enrichment, and vascular/metabolic risk management, all integrated within a social engagement framework³⁰ and co-designed with community stakeholders (see Figure 2 for RCT schedule).

Aligning with WHO nutrition guidelines, the dietary intervention includes individual and group counseling sessions led by a trained nutritionist that will provide training on accessible and cost-effective local food products, to promote healthy dietary habits. In LMICs, globalization has introduced high-sugar, high-salt, and processed foods, leading to obesity and type 2 diabetes. Rural communities often rely on starchy staple foods lacking in essential nutrients like omega-3, vitamin B12, and vitamin C & E, crucial for brain function. Thus, personalized dietary advice will recommend fruit, vegetables, and protein sources like fish, chicken, dairy, and vitamin-fortified cereals, while reducing sugar, salt, saturated fats, and alcohol. We will also adapt the African-based Positive Deviance/Hearth approach³¹ for elderly nutrition education and food preparation. The physical activity intervention incorporates traditional dance routines, culturally significant in Africa, supervised by a physiotherapist or professional trainer, occurring at least once a week. For participants with mobility issues, alternative exercises will be recommended. Small group sessions promote social engagement and physical activity that will be objectively assessed using

pedometers or actigraphy. For cognitive enrichment, accessible methods such as learning a new language, arts/skill-based interventions, traditional games, and personalized goal-setting and problem-solving tasks based around financial literacy and well being will be used.³² These methods are culturally adaptable and aim to enhance neuroplasticity. Cardiovascular and metabolic risk monitoring and management involves five individual appointments with the study physician or nurse, including assessments, feedback, medical advice, and motivational discussions. Focus areas include smoking cessation and reduced alcohol consumption, stress, diabetes, and hypertension management. Study physicians will monitor fasting blood glucose, HbA1c levels, and blood pressure, using new technologies like mobile-delivered ecological interventions to support smoking/alcohol cessation. Appropriate medications will be prescribed as needed, via, for example, centralized and digitized pharmacy solutions. Social engagement will be facilitated through group meetings within the intervention programs.

Participants in the self-guided multimodal intervention (comparator/control) group will receive health advice during assessment visits (baseline, 6, 12, and 24 months) to encourage independent lifestyle changes. Given the extremely limited access to health care for instance in rural areas, a wait-list approach may be used regarding potential medications, if needed as part of the cardiovascular monitoring and management intervention.

Outcome assessors will be blinded to group allocation, and participants will be instructed not to discuss intervention activities during outcome assessment visits. Intervention compliance/adherence will be measured via attendance records at group intervention meetings (e.g., for physical, social, and cognitive activities), questionnaires on dietary changes/intake, subjective reports of satisfaction with progress to monitor skills/brain training, and regular vascular and metabolic risk monitoring (blood pressure, body mass index, and blood work). This strategy will ensure that we accurately interpret the trial findings by collecting robust data on intervention fidelity from both the investigators' and participants' perspectives.

To support a sustainable research infrastructure, we have included regionally validated scales to evaluate dementia risk factors and established biomarkers (e.g., neuroimaging, cerebrospinal fluid [CSF]), along with cost-effective non-invasive innovations (e.g., retinal imaging, blood, tear samples, saliva, digitized cognitive tests, wearable devices) that show great promise as tools for earlier ADRD detection. The following techniques, assessments, and methods will be used, albeit subject to co-design.

For biomarkers, we will collect the following: (1) Genetic analyses will involve whole genome sequencing of genomic DNA extracted from whole blood. Polygenic risk score (PRS) analysis will be conducted using multi-ancestry approaches. Further investigations will focus on ADRD-related genes, including amyloid precursor protein/amyloid beta cleavage pathways, with emphasis on African-specific risk variants (e.g., apolipoprotein E [APOE] {E3:R145C}; TREM2; ABCA7, BDNF {Val66Met}). (2) In a subset of participants (n = 150) age/sex-matched, structural and functional brain magnetic resonance imaging (MRI) as well as fluorodeoxyglucose (FDG) positron emission tomography (PET) will be performed using scan protocols optimized from ADNI²⁴ (Table 1/Appendix SC). CSF AD biomarkers are also planned for

consenting participants. (3) Retinal imaging³³ will involve modified scanning laser ophthalmoscope and ultrawide-field laser scanning ophthalmoscope to detect retinal amyloid deposition and monitor ophthalmological changes. (4) Urine, blood (whole: serum, plasma, peripheral blood mononuclear cells and RNA; finger prick-derived), tears using Schirmer strips,³³ hair, and saliva samples will be collected and processed for genotyping, clinical lab assessments, and AD-related biomarkers, among others. (5) Physiology assessments involve digital phenotyping using wearable consumer sensors (FitBit Inspire 3) to monitor physical activity, sleep, and autonomic function and stress over a 14-day period.

Cognitive and functional outcomes are assessed using tools adapted for the region. 19,27,34 These tests were chosen to align with other WW-FINGERS sites, following consensus discussions among African neuropsychologists and the WW-FINGERS Global Scientific Coordinating Center. All participants are screened for cognitive impairment using the locally validated IDEA cognitive screen and IADL, which together have an area under the receiver operating characteristic curve of 0.94 for Diagnostic and Statistical Manual of Mental Disorders Fourth edition dementia diagnosis.³⁴ The full A-NTB includes measures from the domains of memory, language, attention/speed, sensorimotor, and executive functions. Consistent with the WW-FINGERS approach, a global composite score will be generated from all neuropsychological measures as the primary outcome variable, with rigorous examination of specific test psychometrics prior to inclusion. Additionally, domain-specific composite scores will be generated as secondary outcome measures, and an actuarial approach adopted, using local normative data, to classify mild cognitive impairment (MCI), following the Jak/Bondi criteria. 35 This flexible, data-driven approach to generating primary and secondary neuropsychological outcome measures will result in locally valid and globally harmonized outcome

Social determinants of health, such as socio-demographics (age, biological sex at birth, identified gender, socio-economic class [childhood and current], income, quantity, quality, and nature of education, occupational attainment/complexity, neighborhood characteristics [rural, urban, semi-rural areas], social network and support, lifetime stress and resilience), will be assessed via culturally adapted measures recently demonstrating construct validity in African samples (e.g., Connor-Davidson Resilience Scale and Life Events Scale). Adapted items from the Social and Structural Life-Courses Influencing Aging and Dementia (SS-DIAD) battery will characterize social and environmental conditions across the life course relevant for health and quality of life. Questionnaires will be designed in close collaboration with community stakeholders and regional experts to capture the ethnic and linguistic diversity of the participating countries (e.g., in Nigeria: Igbo, Yoruba, Hausa, Ijaw, Edo, Efik, Tiv, Asian Nigerians, etc.; and Kenya: Kikuyu, Luhya, Luo, Kalenjin, Kamba, Kisii, Maasai, and Meru peoples as well as other minorities, such as those of Asian and European ancestry).

Clinical/health/lifestyle-related factors will be captured via structured interviews to probe medical history and medication -use, history of traumatic brain injury, current smoking status and history, diet, physical activity, social engagement, and sleep, using culture-specific questionnaires, co-developed with the stakeholder team.

FABLE 1 Africa dementia imaging protocol modalities and alignment with Alzheimer's Disease Neuroimaging Initiative.

Sequence	Acquisition mode	Resolution (mm)	TR/TE/TI (ms)	TA (min)	ADNI aligned
Core					
T1w	3D—sagittal	$1 \times 1 \times 1$	7.3/3.3/935	6:50	Same
T2w	2D—sagittal	$0.94\times0.94\times3$	3000/100	5:24	Same
T2-FLAIR	3D—sagittal	$1 \times 1 \times 1.2$	4800/275/1650	5:07	Slightly increased spatial resolution to 1 mm isotropic
T2 Star	2D-axial	$0.8 \times 0.8 \times 4$	650/20	4:29	Same
DWI* (30 directions)	2D—axial	2×2×2	9916/86	6:53	Increase in the number of directions to 64 on 3T and same on 1.5T.
rsfMRI (BOLD)	2D—axial	$3.5 \times 3.5 \times 3.5$	3000/30	10:00	Same
PASL**	2D—axial	3×3×4	5000/16 (PLD = 2000)	5:10	Similar with addition of 2 M0 calibration images in opposing phase-encoding directions
Advanced					
CVR-rsfMRI (BOLD)	2D—axial	$3.5 \times 3.5 \times 3.5$	3000/30	5:00	New and introduced here for low-cost assessment of cerebrovascular risks

Note: Summary of ADIP MRI modalities and alignment with ADNI. Parameters shown based on ADNI3-Philips R3 protocol with an eight-channel phased-array head coil (https://adni.loni.usc.edu/methods/documents/mri-protocols/).

Abbreviations: 2D, two-dimensional; 3D, three-dimensional; ADIP, Africa Dementia Imaging Protocol; ADNI, Alzheimer's Disease Neuroimaging Initiative; BOLD, blood-oxygenation level dependent (300 volumes) using EPI imaging acquired with fixated eyes-open conditions; CVR, cerebrovascular reactivity using breath-hold maneuvers; DWI, diffusion weighted imaging using single-shot echo-planar (EPI) sequence; FLAIR, fluid-attenuated inversion recovery; MRI, magnetic resonance imaging; PASL, pulsed arterial spin labeling with 30 labels and controls; PLD, post-labeling delay; rsfMRI, resting state functional magnetic resonance imaging; TA, time of acquisition; TE, echo time; TI, inversion time; TR, repetition time.

Previous work in Africa has revealed significantly lower risk for incident dementia in men versus women.²⁰ For the sub-study investigating biological sex and gender influences on dementia prevention mechanisms, data on sex-specific reproductive health factors will be collected. These include history and age at time of reproductive surgical procedures (e.g., males: vasectomy; females: hysterectomy, ovariectomy) and hormone use (such as fertility treatments, acne medication, birth control, hormone replacement therapy [HRT] use: current use, past use, age at first use, duration in months, HRT type); puberty onset, number of children, fertility issues, and history of sexually transmitted diseases. For female participants, data on current menopausal status if known (pre-, peri-, post-menopause) and symptoms, menopause transition history (if applicable); age of menarche onset and termination (if applicable), recent menstrual cycle history (if applicable), number of pregnancies and births (including fields for abortions, miscarriages, stillbirths), and age of pregnancies and births are collected.

The Community Health Promoters and Community leaders have already established trust within the community, and will assist in maintaining contact and motivating participants throughout the study. We offer flexible appointment times and accessible locations to accommodate participants' schedules, provide transportation assistance, and reimburse travel expenses to reduce barriers to participation. Additionally, participants receive regular updates about their health progress and any preliminary findings of interest. Collaborating with established CABs, who reside in the communities where our studies will be conducted, will further ensure sustained relationships and

participation. All enrolled participants are invited to join the Africa-FINGERS brain health register, which serves as a preparedness cohort for individuals consenting to future brain aging-related studies. Continuous engagement with members of the Africa-FINGERS register is ensured through retention activities, including bi-annual newsletters and annual participant engagement seminars. Additionally, study teams organize virtual educational seminar series on brain health. Long-term goals include establishing new diasporic cohorts in the UK/EU and United States, complementing our Africa-based cohorts, and enhancing Western ones. Through these initiatives, our participants will join a global brain health movement, collaborating on research and engaging in public outreach.

2.2 Data management and statistical analysis

The Africa-FINGERS RCT pioneers exploring dementia prevention mechanisms in African populations. It aims to link intervention benefits on biomarkers with cognitive and functional improvements, thereby offering a comprehensive approach to dementia prevention research in Africa. All data management will be performed in accordance with the International Conference for Harmonisation of Technical Requirements for Pharmaceuticals for Human Use guidelines. Data files and biological samples will be stored and managed in compliance with relevant national regulations and laws regarding data protection and privacy. Specifically, all data will be stored using the Research Electronic Data Capture (REDCap) platform, a secure system developed

^{*}b-value = 0 and 1000 with two spin-echo images acquired in opposing phase-encoding directions (b-value = 0 s/mm² & 6 directions).

^{**}M0 = proton density calibration scan acquired using ASL sequence with longer TR (> 7 seconds) and no label or background suppression. Two M0 images will be acquired in opposing phase-encoding directions with five repetitions/averages. All sequences except for are accelerated at a factor of 2.

TABLE 2 Experimental outcomes of the Africa-FINGERS randomized control trial.

Primary outcome: The primary neurocognitive outcome focuses on the composite score of the extended African Neuropsychology Battery (A-NTB), adapted from the FINGER trial. Memory, executive function, and processing speed domains will have separate composite scores derived from individual tests harmonized with other FINGER projects and cohorts like ADNI. These tests, validated or under validation in African populations, accommodate low education and literacy levels, and are translated into local languages. The composite A-NTB score will standardize 12 test components to their baseline mean and standard deviation to obtain *Z*-scores, averaging these to form domain-specific and overall scores. Included tests are the Word List-Learning Test, Brave Man Story Recall, Relational/Associative Memory, Animal Category Fluency, Multilingual Naming Test, Nigerian Matchstick Task, Four Mountains Test, Tab CAT Match Test, Tab CAT Flanker Test, Tab CAT Set-Shifting, and Digit Span Test. The effectiveness of the FINGER-based multimodal lifestyle intervention compared to a self-guided intervention will be evaluated over 24 months.

Secondary outcomes: (i) Multi-domain Cognition: Changes in individual cognitive domains using the A-NTB. Composite scores will be calculated if at least three of five subtest summary scores for executive function, two of three for processing speed, and three of six for memory are available. (ii) Functioning Level: Assessed with the Intervention for Dementia in Elderly Africans Instrumental Activities of Daily Living scales and the Clinical Dementia Rating Sum of Boxes tool. (iii) Healthy Lifestyle Changes: Assessed via a Healthy Lifestyle Index covering physical activity, diet, cardiovascular risk factors, and social and cognitive activity. (iv) Cardiovascular and Metabolic Risk Factors: Monitored changes in BMI, waist/hip ratios, blood pressure, blood lipids, and glucose levels. (v) Diet: Evaluated through a composite adherence score based on the FINGER trial, focusing on local and cost-effective foods. (vi) Physical Activity: Assessed through self-reports, accelerometers, and anthropometric measurements. (vii) Physical Functioning: Measured with culturally appropriate tests. (viii) Other Outcomes include depressive and anxiety symptoms, stress-related symptoms, sleep problems, quality of life, resilience, and flourishing, along with health resource use.

Exploratory outcomes: Investigation of dementia/AD biomarkers such as CSF and blood biomarkers ($A\beta42/40$ ratio, phosphorylated tau, brain-derived tau, neurofilament light chain, and glial fibrillary acidic protein) is planned. Brain MRI outcomes (volumetry, cortical thickness, white matter lesions) and FDG PET will assess cerebral glucose metabolism. Further, amyloid and tau accumulation via CSF biomarkers and AD-related blood markers are explored. Although the APOE $\epsilon4$ variant does not increase AD risk in Africans, molecular signatures predicting cognitive/functional response to interventions will be studied. Integrating GWAS data with pQTLs will identify genetic variants associated with circulatory AD biomarkers, characterizing pQTL variants related to ADRD. Mendelian randomization will determine causality, thus identifying targets for disease prevention and treatment.

Note: Summary of primary, secondary, and exploratory outcomes in the Africa-FINGERS RCT.

Abbreviations: $A\beta$, amyloid beta; AD, Alzheimer's disease; ADNI, Alzheimer's Disease Neuroimaging Initiative; ADRD, Alzheimer's disease and related dementias; APOE, apolipoprotein E; BMI, body mass index; CSF, cerebrospinal fluid; FDG PET, fluorodeoxyglucose positron emission tomography; GWAS, genome-wide association study; MRI, magnetic resonance imaging; pQTL, protein quantitative trait loci; RCT, randomized controlled trial.

by Vanderbilt University and the National Institutes of Health. The REDCap platform ensures data security and is maintained on the university IT server, which is equipped with robust security measures to safeguard data integrity and confidentiality.

Power calculations for Africa-FINGERS are based on findings from the FINGER study and other WW-FINGERS trials. The minimum sample size required was determined using the sample size formula for comparing two means, focusing on the mean change in cognition for persons with APOE ε 4 carrier status from the FINGER trials (control mean change 0.01 [standard deviation (SD) = 0.38] vs. intervention mean change 0.19 [SD = 0.34]). The calculated minimum sample size is 253 participants per group, resulting in a total of 506 participants. With an estimated sample size of N = 600, we anticipate adequate power for our study, as the minimum of 506 participants ensures 80% power at a 5% significance level.

This sample size accounts for the heightened dementia risk observed in individuals of African ancestry compared to Caucasians, as well as the expected increased adoption and adherence to the ethnocultural intervention, as demonstrated in the SINGER trial.³⁶

A summary of the Africa-FINGERS primary, secondary, and exploratory outcomes is provided in Table 2. The primary neurocognitive outcome measures the composite score of the extended A-NTB, adapted from the FINGER trial, focusing on memory, executive function, and processing speed. Tests are tailored for African populations and translated into local languages. The effectiveness of the

FINGER-based multimodal lifestyle intervention versus a self-guided intervention will be evaluated over 24 months. Secondary outcomes include changes in cognitive domains, functioning levels, healthy lifestyle changes, cardiovascular and metabolic risk factors, diet, physical activity, physical functioning, and other measures such as depressive symptoms and quality of life. Exploratory outcomes investigate dementia/AD biomarkers using CSF, blood, saliva, retinal imaging, brain MRI outcomes, and FDG-PET assessments. Subgroup analyses will examine geographical and sex/gender differences, particularly higher dementia risk in women.

Mixed-effects regression models with maximum likelihood estimation will analyze cognition change based on randomization group, time, and group × time interaction, adjusting for the trial site. Models with a quadratic term will also be explored. Primary efficacy analysis will focus on the modified intention-to-treat (mITT) population (all randomized participants with at least one follow-up). Secondary and sensitivity analyses will involve the intention-to-treat (ITT) population (all randomized participants) with multiple imputations. For binary outcomes, either a discrete-time hazard regression model or a logistic regression model will be applied. Linear regression will assess continuous outcomes with baseline and 24-month visit measurements. Subgroup analyses by factors like age, sex, baseline cognitive and functional level, and intervention adherence will be conducted. Dementia as an outcome is not feasible after 24 months as evidenced from FINGER;¹³ however, extended follow-ups will be conducted through national

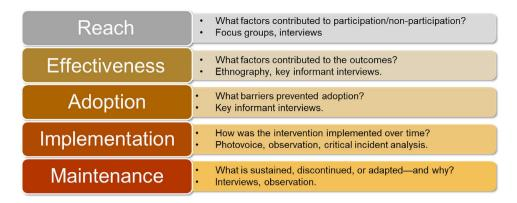


FIGURE 3 Africa-FINGERS implementation plan adopting RE-AIM framework. RE-AIM, Reach, Effectiveness, Adoption, Implementation, and Maintenance.

registers and brain banking consents. Qualitative research, such as post-intervention IDIs, will explore participant experiences, aiding in refining the intervention strategy.

The RCT will also evaluate the feasibility and acceptability of the culturally validated FINGER intervention in sub-Saharan Africa (SSA), including adherence metrics. Feasibility of innovative technologies will be assessed, addressing in-country capacity development goals, including digitized cognitive assessments, non-invasive biosample collection, high-throughput biomarker evaluations, and advanced biorepository development.

2.3 Cost-effectiveness evaluation

A two-stage Bayesian framework will assess the cost effectiveness of the Africa-FINGERS intervention. The first stage develops a simulation model based on country-specific data to estimate cost effectiveness relative to local "willingness-to-pay" thresholds.³⁷ An extended cost-effectiveness analysis considers health financing and equity.³⁸ The second stage designs a within-trial cost-effectiveness analysis, collecting real-world data on quality-adjusted life years, resource use, and costing methodologies. This comprehensive approach informs decision making and budgeting for dementia prevention services.

2.4 | Health and community systems implementation

Africa-FINGERS will integrate a health promotion strategy into local and national networks, disseminating project lessons widely and continuously throughout the study period and beyond (Figure 1). This involves various academic and public outreach methods like peer-reviewed articles, workshops, seminars, radio shows, and digital media (e.g., dedicated webpages, social media platforms, webinars, and online forums). Collaboration with regional partners will sustain momentum and empower health-care practitioners and patients to manage dementia risks. Brain health literacy campaigns and stakeholder engagement aim for community empowerment, measured by

pre- and post-campaign surveys (Figure 3).²⁵ Continuous dissemination and support from regional³⁹ and global partners ensure project sustainability.

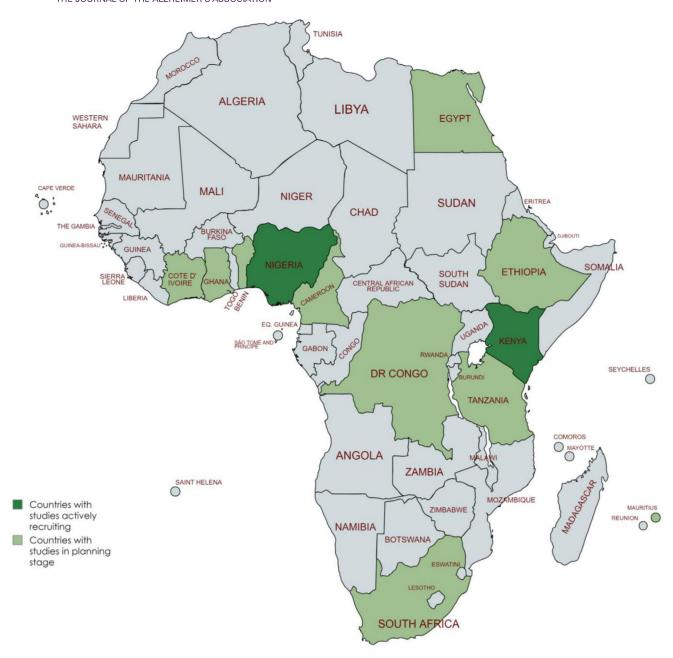
3 | DISCUSSION

The Africa-FINGERS Project aims to develop and test strategies to reduce risk of ADRD in Africa using a culturally informed, multimodal precision prevention framework. As part of the WW-FINGERS network, ²³ the project leverages established global partnerships and resources to build and sustain neuroepidemiology research and clinical trials in Kenya and Nigeria, with plans to extend to partner African countries (Figure 4), thereby fostering academic and research infrastructure development in the region.

3.1 Africa's first culturally tailored dementia risk reduction initiative

Adopting a CBPR framework, Africa-FINGERS is the first culturally sensitive dementia risk reduction intervention developed within Africa, with a strategy informed by the landmark FINGER model. The multimodal lifestyle intervention will be tailored to fit the local cultural context and population. The project tests the hypothesis that effective and sustained prevention of cognitive impairment (CI) and dementia is most likely achieved via a multimodal precision prevention model within pre-established risk groups. Furthermore, we anticipate that addressing the complexity and heterogeneity of ADRD, by targeting multiple risk factors affecting disease mechanisms and aging-related processes, will expedite the development of suitable strategies for ADRD prevention among Africans.

While these objectives are distinctive within African dementia research, international studies have explored similar goals, and adapted FINGER interventions to local cultures successfully. 18,36,40,41 Comparisons between trials replicating the original FINGER model and those using adapted protocols have shown similar adherence rates. Notably, trials with culturally adapted protocols showed significant



Created with mapchart.net

FIGURE 4 Participating countries in the Africa-FINGERS program. African countries currently involved in the first Worldwide-FINGERS program in Africa adopting CBPR approach toward culturally informed multimodal interventions with bespoke implementation and integration strategy. CBPR, community-based participatory research.

differences between the intervention and control groups, including in some cognitive domains similar to those studied in the FINGER trial. 18,36,40 Africa-FINGERS enhances existing models by integrating targeted management of both FINGER-recommended and contextual risk factors, using a semi-flexible intervention delivery approach that empowers participants to choose additional behaviors to modify. This model also involves decentralized trial methods, incorporating co-design mechanisms from CABs and engaging the support and

involvement of community health workers (CHWs) in the research process. Similar approaches have been undertaken in NCD management initiatives in the region. For example, the Scaling-up Packages of Interventions for Cardiovascular Disease Prevention in Selected Sites in Europe and SSA: Implementation Research (SPICES Project) in rural and semi-urban African settings reported the acceptability of lifestyle recommendations for NCD prevention when delivered via CHWs. 40 Several considerations for the long-term adoption of healthy behaviors

were identified, which have been integrated into the Africa-FINGERS program, including concerns regarding the implications of risk identification. Consequently, the project's control group may adopt a wait-list design, allowing for potential extension of the protocol to control group participants should significant risk reduction be achieved in the intervention group. Additionally, the control arm will be examined to assess the impact of self-guided health and risk factor management for dementia prevention. Future efforts will monitor and evaluate both groups, with particular focus on the sustainability of behavioral modifications by evaluating the continued adoption of health-promoting behaviors.

3.2 | Biophenotyping in African populations: Alignment of Africa-FINGERS with global dementia research initiatives

Biological risk factors for identifying ADRD risk have traditionally been informed almost exclusively from HIC cohorts, necessitating validation in other populations.³ Indeed, biomarker-access inequities pose a significant challenge in Africa, potentially contributing to under- or misdiagnosis of ADRD.³ Despite high dementia risk among African populations, ^{1,3} there are limited studies on AD-related biomarkers in these groups. This gap persists despite advancements in imaging and biofluid-based biomarkers that could revolutionize dementia risk assessment in LMICs. There is a clear need to bolster diagnostic capacity in Africa and discover novel multimodal preventive therapies that combine pharmacological and non-pharmacological approaches. Africa-FINGERS tackles these knowledge gaps by exploring biological causes and the impact of behavioral changes on cognitive health. The project will pioneer global efforts by linking lifestyle interventions to AD biomarkers in indigenous Africans.

Africa-FINGERS will involve enhanced capture and analysis of biospecimens and neuroimaging modalities using advanced tools and techniques, which is poised to identify unique genetic and biological determinants of CI. The biospecimen capture protocol of Africa-FINGERS uses comprehensive biophenotyping of study participants, carefully considering culture and context. To improve accessibility, we will also establish capillary finger-prick sampling for dried plasma spots, enabling room-temperature storage and broader application, particularly in remote areas. This will democratize access and examine the impact of FINGER interventions on ADRD biomarkers. However, given that many assessments may be unfamiliar, community sensitization before implementation will be essential. Therefore, the initial phase of the study will entail focus groups with CABs to gauge attitudes, perceptions, and the acceptability of planned sampling procedures (including brain donations for standardized neuropathologic assessments⁴²), analytical processes, as well as material and datasharing plans-all aligned with the National Centralized Repository for Alzheimer's Disease and Related Dementias Alzheimer's Disease Center Fluid Biomarkers (ADCFB) and ADNI-Neuropathology Core protocols. 43,44 These protocols, featuring best practice methods, are used by several AD research centers and global studies, including the

longitudinal multisite ADNI program.²⁴ Africa-FINGERS similarly conducts enhanced biosampling,²⁴ which will yield etiologic insights into disease biomechanisms to help unravel the complexity and heterogeneity of the AD syndrome.⁴⁵

The Africa-FINGERS project will develop a brain imaging protocol adapted from ADNI PET and MRI Core protocols (https://adni.loni.usc.edu/) that is suitable for the scarcely available technologies in Africa (i.e., 1.5T MRI scanners; Table 1). This will facilitate comparable dementia biomarker imaging in resourceconstrained settings. The Africa Dementia Imaging Protocol (ADIP; Appendix SC) provides comprehensive neuroimage acquisition and analysis procedures to characterize dementia risks in African populations, addressing these groups' unique needs and vascular risk profiles. Research on retinal pathologies suggests that retinal imaging could be a non-invasive, cost-effective surrogate for AD-related brain pathologies. 46 Modern imaging techniques measuring retinal features (vascular parameters, layer thickness) and tear biofluid analysis show promise as ADRD biomarkers. 33,46 These methods could enhance specificity and selectivity through artificial intelligence-based analysis and complement global AD studies.47

In these ways, Africa-FINGERS culturally adapts fluid and imaging biomarker harmonization strategies from global studies toward multimodal assessments of CI and ADRD risk in diverse populations.^{23,24}

Apart from inequitable access to fluid and imaging biomarkers, the availability of valid cognitive assessment tools that suit the region's vast socio-cultural, educational, and linguistic diversity remains a significant challenge. Neuropsychological science and professional practice in Africa are still in their infancy, grappling with unique public health barriers such as limited health-care resources, food insecurity, and prevalent traditional beliefs about disease. 48 Although recent developments have been promising, 19,26,49-51 the integration of these measures in multiple assessments over time, complemented with rich phenotypic data to substantiate disease diagnosis, remains scarce. Furthermore, existing measures often lack alternative versions for longitudinal follow-up, which are necessary to avoid practice and familiarity effects. Similarly, evidence of their efficacy in detecting interventional effects is still elusive. The Africa-FINGERS cognitive battery was strategically harmonized with established ADRD cohorts, such as the ADNI initiative, for neuropsychological domains of interest, with composite indices created that may be comparable across studies. Our methodology ensures that tests are culturally appropriate and/or adapted through extensive stakeholder review. This includes developing local test adaptations where necessary, training local researchers and professionals, and actively engaging with communities to ensure the relevance and acceptance of these tools. Our cognitive test protocol is designed to address issues related to practice effects by using tasks with alternative versions. We will rely on composite indices and endpoints, rather than specific measures, to ensure robustness to cross-cultural variation and harmonization with WW-FINGERS. By prioritizing these strategies, we foster a more equitable and effective implementation of neuropsychological assessments across diverse African contexts, ultimately enhancing diagnosis and treatment outcomes.

Similarly, the Africa-FINGERS multi-modal lifestyle intervention, an adaptation of the successful FINGER program, is tailored to align with local culture and context across the African settings. This customization will promote a culturally sensitive, practical, and sustainable intervention. Engaging local leaders and health-care providers in tailoring the interventions, boosts legitimacy and acceptance of the program, ensuring it respects local knowledge and practices. This approach is poised to make Africa-FINGERS both a health-improvement initiative and culturally enriching experience.

3.3 | Strengths and limitations

The Africa-FINGERS program has several strengths, such as its cultural adaptation to local contexts, enhanced biophenotyping, a comprehensive approach targeting multiple risk factors, and strong community involvement, ultimately enhancing participant engagement and program acceptance. Additionally, it supports local capacity building-a key focus of the initiative-in a neglected area within dementia research in Africa and the cost-effectiveness evaluations offer scalability of the program to different regions. To ensure effective capacity and infrastructure building and development, the Africa-FINGERS Academy will be established, offering comprehensive training for earlystage researchers and staff on clinical research design, implementation, and analysis, including data, sample collection, intervention delivery and monitoring, aligned with Good Clinical Practice, alongside effective use of sample and data analytical platforms. Furthermore, to foster long-term collaboration and capacity building, international collaborators, including industry partners, alongside senior in-country teams will support and lead training and capacity-building activities, aiming to empower local researchers and promote their independence. This approach will build and sustain research capacity in the participating African countries, ensuring that local researchers are well equipped to conduct and lead future studies.

However, the program will likely face several challenges including its dependency on variable local resources, challenges in collecting consistent and reliable data, and variability in efficacy due to the diverse socio-economic, linguistic, and cultural backgrounds of the populations under study. Further, sustainability could be an issue without long-term funding and integration into national health systems. Addressing these challenges is crucial for enhancing the program's effectiveness and sustainability, ensuring it delivers lasting benefits across diverse African communities.

4 | CONCLUSION

In summary, the proposed goals of Africa-FINGERS hold significant promise for enhancing research development and welfare across Kenya, Nigeria, and affiliated nations.

Through targeted impact areas encompassing novel risk identification/reduction strategies, sustainable health initiatives, and inclusive education, the program will culturally adapt and expand upon broader global initiatives on dementia risk identification and prevention like ADNI and FINGER to suit regional contexts.

The program addresses cognitive and physical health concerns and has significant potential to alleviate the effects of other age-related chronic conditions at both the community and societal levels, through the co-designed comprehensive multimodal lifestyle-based prevention protocol tailored for individuals at elevated risk of dementia in an African setting. Moreover, the inclusive engagement of stakeholders, with a deliberate focus on empowering female candidates in science, technology, engineering, and mathematics roles and offering health education on CI and dementia, is poised to catalyze future collaborations in research and public health among the UK/Europe, United States, and African nations, thereby delivering tangible benefits to policymakers both within and beyond the region.

AUTHOR CONTRIBUTIONS

Conceptualization: CU and MK; data acquisition and curation: all authors; formal analysis: AS and JS; funding acquisition: Africa-FINGERS Study Team; investigation: all authors; methodology: all authors; project management and operational oversight: WK and RM; scientific oversight: CU and MK; writing-original draft: CU; writing-review & editing: all authors. Equity commitment: A major focus of the initiative is capacity building and LMIC partner leadership. We have a team comprising both LMIC and HIC researchers, supporting and leading this research collaboratively, as evidenced by our mix of LMIC and HIC researchers in the site PI and core-lead teams (see Appendix A). As a partnership, we will endeavor to uphold the Leroi et al.⁵² framework for equitable and collaborative research partnerships, which outlines good practice. The Chief Investigators and site leads of the Africa-FINGERS study, as well as the study Work Package core-leads, will specifically monitor and ensure equity in research opportunities and contributions between LMIC and HIC researchers within the teams. They will also oversee the budget and data ownership to maintain transparency and fairness in resource allocation and data management.

AFFILIATIONS

- ¹Brain and Mind Institute, Aga Khan University, Nairobi, Kenya
- ²School of Public Health Sciences, Wake Forest University School of Medicine, Winston Salem, North Carolina, USA
- ³Division of Clinical Geriatrics, Center for Alzheimer Research, Karolinska Institutet, Stockholm, Sweden
- 4 FINGERS Brain Health Institute, Stockholm, Sweden
- ⁵Global Brain Health Institute (GBHI), UCSF, San Francisco, California, USA
- ⁶Trinity College Dublin, Dublin, Ireland
- ⁷Sheffield Institute for Translational Neuroscience (SITraN), University of Sheffield, Sheffield, UK
- ⁸Department of Neurology and Neurosurgery, Montreal Neurological Institute, McGill University, Montreal, Quebec, Canada
- $^9\mathrm{Medical}$ Artificial Intelligence Laboratory, Crestview Radiology, Ltd., Lagos, Nigeria
- ¹⁰ Department of Medicine & Clinical & Radiation Oncology, University of Cape Town, Cape Town, South Africa

- ¹¹Institute for Advanced Medical Research and Training, College of Medicine, University of Ibadan, Ibadan, Nigeria
- ¹²Department of Medicine, Medical College East Africa, the Aga Khan University, Nairobi, Kenya
- 13 Harvard Center for Population and Development Studies, Harvard University, Cambridge, Massachusetts, USA
- ¹⁴Department of Cognitive Neurology, Fleni, Buenos Aires, Argentina
- ¹⁵Trinity College Institute for Neuroscience, Trinity College Dublin, Dublin,
- ¹⁶Ageing Epidemiology Research Unit, School of Public Health, Imperial College London, London, UK
- ¹⁷Department of Psychiatry, School of Medicine, University of Pittsburgh, Pittsburgh, Pennsylvania, USA
- ¹⁸Grossman School of Medicine, New York University, New York, New York, USA
- ¹⁹School of Medicine, Dentistry and Biomedical Sciences, Queen's University Belfast, Belfast, UK
- ²⁰Department of Population Health, Aga Khan University, Nairobi, Kenya
- ²¹Tilman J. Fertitta Family College of Medicine, Houston, Texas, USA
- ²²Department of Radiology, Aga Khan University Hospital, Nairobi, Kenya
- ²³Department of Community Health and Primary Care, University of Lagos, Lagos, Nigeria
- ²⁴Division of Geriatrics and Gerontology, Department of Medicine, University of Wisconsin, Madison, Wisconsin, USA
- ²⁵Neurology Unit, Department of Medicine, College of Medicine, University of Lagos, Lagos, Nigeria
- ²⁶Ludwig Maximilien University, Munich, Germany
- ²⁷Department of Psychiatry and Psychotherapy, LMU Hospital, Ludwig Maximilians Universität Munich, Munich, Germany
- ²⁸German Center for Neurodegenerative Diseases (DZNE) Munich, Munich,
- ²⁹Munich Cluster for Systems Neurology (SyNergy), Munich, Germany
- ³⁰Cancer Research Unit, Aga Khan University, Nairobi, Kenya
- 31 Department of Pathology, Aga Khan University, Nairobi, Kenya
- 32 Department of Ophthalmology, Aga Khan University, Nairobi, Kenya
- ³³Department of Neurology, Institute of Clinical Medicine, University of Eastern Finland, Kuopio, Finland
- ³⁴Department of Medical Education, Geisel School of Medicine at Dartmouth, Dublin, Ireland
- ³⁵Department of Psychology, Nnamdi Azikiwe University Awka, Anambra, Nige-
- 36 University of California, San Francisco, San Francisco, California, USA
- ³⁷Centre for Dementia Prevention, Clinical Brain Sciences, The University of Edinburgh, Edinburg, UK
- $^{\rm 38}\mbox{Department}$ of Psychiatry and Neurochemistry, Institute of Neuroscience and Physiology, the Sahlgrenska Academy at the University of Gothenburg, Mölndal, Sweden
- $^{39} Clinical \, Neurochemistry \, Laboratory, Sahlgrenska \, University \, Hospital, \, M\"{o}Indal,$ Sweden
- ⁴⁰Department of Neurodegenerative Disease, UCL Institute of Neurology, Queen Square, London, UK
- ⁴¹UK Dementia Research Institute at UCL, London, UK
- ⁴²Hong Kong Center for Neurodegenerative Diseases, Hong Kong, China
- ⁴³Wisconsin Alzheimer's Disease Research Center, University of Wisconsin School of Medicine and Public Health, University of Wisconsin-Madison, Madison, Wisconsin, USA

⁴⁴Institute of Public Health and Clinical Nutrition, University of Eastern Finland, Kuopio, Finland

ACKNOWLEDGMENTS

The authors wish to thank the Africa-FINGERS Co-Investigative team and Executive Steering Committee (Appendix A) for methodological and technical insights toward developing the Africa-FINGERS work program. The authors acknowledge Africa-FINGERS project partners: WW-FINGERS Global Scientific Coordination Center, Davos Alzheimer's Collaborative (DAC), Alzheimer's Disease International (ADI), African Dementia Consortium (AfDC), Global Brain Health Institute (GBHI), Alzheimer's Disease Data Initiative (ADDI), AlzPath, Neurovision, and Oasis Diagnostics for provision of resources and support to execute the study. The authors appreciate support from the WW-FINGERS Global Scientific Coordination Center, especially Dr. Francesca Mangialasche, Dinithi Perera, Jenni Lehtisahlo and Dr. Mariagnese Barbera, as well as the Africa-FINGERS study coordinating centre, The Brain and Mind Institute at Aga Khan University Kenya, especially Founding Director Prof Zul Merali and Scientific Advisor Prof Olivera Nesic, as well as Project team members Wambui Karanja, Catherine Ajalo, Kamanda Ciru, Harrison Kaleli, Noureen Karimi, Veronica Robi, and Rita Njeru for technical and administrative support. We also express our gratitude to expert consultants Christine Musyimi, Kunle Adewale, Kirsten Steenkamp, Anne Njogu, and Brian Momoh for their invaluable guidance in the development of the intervention. This project is generously supported by funding from the UKRI MRC.²² The views expressed are those of the author(s) and not necessarily those of the UKRI MRC. Although not directly funding this work, Chi Udeh-Momoh additionally receives funding support from The Alzheimer's Association (SAGA23-1141999), Wellcome Leap and Temasek Trust Dynamic Resilience Award, National Institute of Health (NIH) (RO1-AG074562), Office for Veterans' Affairs UK Defense and Security Accelerator (DASA) Fund (G2-SCH-2022-11-12245), Global Brain Health Institute (UFRA-424 CA-0241758), Davos Alzheimer's Collaborative Global Cohorts Fund and RoseTrees Foundation (Seedcorn2021\100220). Agustin Ibanez is partially supported by grants from ANID/FONDECYT Regular (1210195 and 1210176 and 1220995); ANID/FONDAP/15150012; ANID/PIA/ANILLOS ACT210096; FONDEF ID20I10152, ID22I10029; ANID/FONDAP 15150012; Takeda CW2680521; and the MULTI-PARTNER CONSORTIUM TO EXPAND DEMENTIA RESEARCH IN LATIN AMERICA (ReDLat, supported by Fogarty International Center [FIC] and National Institutes of Health, National Institutes of Aging [R01 AG057234, R01 AG075775, R01 AG021051, R01 AG083799, CARDS-NIH], Alzheimer's Association [SG-20-725707], Rainwater Charitable foundation - Tau Consortium, the Bluefield Project to Cure Frontotemporal Dementia, and Global Brain Health Institute). The Africa-FINGERS project is funded by the UKRI MRC/ MR/Y019822/1.²² The funders have had no role in the design, implementation, analysis or write up of the study.

CONFLICT OF INTEREST STATEMENT

H.Z. has served at scientific advisory boards and/or as a consultant for Abbvie, Acumen, Alector, Alzinova, ALZPath, Amylyx, Annexon, Apellis, Artery Therapeutics, AZTherapies, Cognito Therapeutics, CogRx, Denali, Eisai, LabCorp, Merry Life, Nervgen, Novo Nordisk, Optoceutics, Passage Bio, Pinteon Therapeutics, Prothena, Red Abbey Labs, reMYND, Roche, Samumed, Siemens Healthineers, Triplet Therapeutics, and Wave; has given lectures in symposia sponsored by Alzecure, Biogen, Cellectricon, Fujirebio, Lilly, Novo Nordisk, and Roche; and is a co-founder of Brain Biomarker Solutions in Gothenburg AB (BBS), which is a part of the GU Ventures Incubator Program (outside submitted work). IL receives unrestricted research funding from OPTOS Plc. The other authors declare no competing interests. Author disclosures are available in the supporting information.

DATA AVAILABILITY STATEMENT

After a brief embargo period, all relevant data from this study will be made available upon study completion through the Alzheimer's Disease Data Initiative platform. Researchers may request access through application to the Chief Investigators for review by the data management executive committee.

CONSENT STATEMENT

The project protocol has been submitted to the Imperial College UK Research Ethics Committee (ICREC). Independent review by the institutional review boards at all participating local sites will be conducted and approvals obtained prior to project initiation. All study participants will provide informed consent to participate in the studies described.

REFERENCES

- Nichols E, Steinmetz JD, Vollset SE, et al. Estimation of the global prevalence of dementia in 2019 and forecasted prevalence in 2050: an analysis for the Global Burden of Disease Study 2019. Lancet Public Health. 2022;7(2):e105-e125. doi:10.1016/S2468-2667(21)00249-8
- Dua T, Seeher KM, Sivananthan S, Chowdhary N, Pot AM, Saxena S. [FTS5-03-01]: World Health Organization's Global Action Plan on the public health response to dementia 2017-2025. Alzheimer Dementia. 2017;13(7S_Part_30):P1450-P1451. doi:10.1016/j.jalz.2017.07.758
- Akinyemi RO, Yaria J, Ojagbemi A, et al. Dementia in Africa: current evidence, knowledge gaps, and future directions. Alzheimers Dement. 2022;18(4):790-809. doi:10.1002/alz.12432
- Vermunt L, Sikkes SAM, van den Hout A, et al. Duration of preclinical, prodromal, and dementia stages of Alzheimer's disease in relation to age, sex, and APOE genotype. Alzheimers Dement. 2019;15(7):888-898. doi:10.1016/j.jalz.2019.04.001
- Livingston G, Huntley J, Sommerlad A, et al. Dementia prevention, intervention, and care: 2020 report of the *Lancet* Commission. *Lancet North Am Ed.* 2020;396(10248):413-446. doi:10.1016/S0140-6736(20)30367-6
- Kivipelto M, Mangialasche F, Ngandu T. Lifestyle interventions to prevent cognitive impairment, dementia and Alzheimer disease. *Nat Rev Neurol*. 2018;14(11):653-666. doi:10.1038/s41582-018-0070-3
- Chowdhary N, Barbui C, Anstey KJ, et al. Reducing the risk of cognitive decline and dementia: WHO recommendations. Perspective. Front Neurol. 2022;12. doi:10.3389/fneur.2021.765584
- 8. Norton S, Matthews FE, Barnes DE, Yaffe K, Brayne C. Potential for primary prevention of Alzheimer's disease: an analysis of population-

- based data. Lancet Neurol. 2014;13(8):788-794. doi:10.1016/s1474-4422(14)70136-x
- Andrieu S, Guyonnet S, Coley N, et al. Effect of long-term omega 3
 polyunsaturated fatty acid supplementation with or without multidomain intervention on cognitive function in elderly adults with memory
 complaints (MAPT): a randomised, placebo-controlled trial. *Lancet Neurol.* 2017;16(5):377-389. doi:10.1016/S1474-4422(17)30040-6
- van Charante EPM, Richard E, Eurelings LS, et al. Effectiveness of a 6-year multidomain vascular care intervention to prevent dementia (preDIVA): a cluster-randomised controlled trial. *Lancet North Am Ed.* 2016;388(10046):797-805. doi:10.1016/S0140-6736(16)30950-3
- Coley N, Giulioli C, Aisen PS, Vellas B, Andrieu S. Randomised controlled trials for the prevention of cognitive decline or dementia: a systematic review. *Ageing Res Rev.* 2022;82:101777. doi:10.1016/j.arr. 2022.101777
- 12. Yaffe K, Barnes DE, Rosenberg D, et al. Systematic Multi-Domain Alzheimer's Risk Reduction Trial (SMARRT): study protocol. *J Alzheimers Dis.* 2019;70(s1):S207-s220. doi:10.3233/jad-180634
- Ngandu T, Lehtisalo J, Solomon A, et al. A 2 year multidomain intervention of diet, exercise, cognitive training, and vascular risk monitoring versus control to prevent cognitive decline in at-risk elderly people (FINGER): a randomised controlled trial. *Lancet North Am Ed.* 2015;385(9984):2255-2263. doi:10.1016/S0140-6736(15)60461-5
- Wimo A, Handels R, Antikainen R, et al. Dementia prevention: the potential long-term cost-effectiveness of the FINGER prevention program. Alzheimers Dement. 2022;19(3):999-1008. doi:10.1002/alz. 12698
- Marengoni A, Rizzuto D, Fratiglioni L, et al. The effect of a 2-year intervention consisting of diet, physical exercise, cognitive training, and monitoring of vascular risk on chronic morbidity-the FINGER randomized controlled trial. J Am Med Dir Assoc. 2018;19(4):355-360.e1. doi:10.1016/j.jamda.2017.09.020
- Strandberg TE, Levälahti E, Ngandu T, et al. Health-related quality of life in a multidomain intervention trial to prevent cognitive decline (FINGER). Eur Geriatr Med. 2017;8(2):164-167. doi:10.1016/j.eurger. 2016.12.005
- Kivipelto M, Mangialasche F, Ngandu T, et al. Worldwide fingers will advance dementia prevention. *Lancet Neurol.* 2018;17(1):27. doi:10. 1016/S1474-4422(17)30431-3
- Tainta M, Ecay-Torres M, de Arriba M, et al. GOIZ ZAINDU study: a FINGER-like multidomain lifestyle intervention feasibility randomized trial to prevent dementia in Southern Europe. Alzheimers Res Ther. 2024;16(1):44. doi:10.1186/s13195-024-01393-z
- 19. Bassil DT, Farrell MT, Wagner RG, et al. Cohort Profile Update: cognition and dementia in the Health and Aging in Africa Longitudinal Study of an INDEPTH community in South Africa (HAALSI dementia). *Int J Epidemiol.* 2021;51(4):e217-e226. doi:10.1093/ije/dyab250
- Ogunniyi A, Baiyewu O, Gureje O, et al. Epidemiology of dementia in Nigeria: results from the Indianapolis-Ibadan study. Eur J Neurol. 2000;7(5):485-490. doi:10.1046/j.1468-1331.2000.00124.x
- 21. Gureje O, Ogunniyi A, Kola L, Abiona T. Incidence of and risk factors for dementia in the Ibadan study of aging. *J Am Geriatr Soc.* 2011;59(5):869-874. doi:10.1111/j.1532-5415.2011.03374.x
- UK Research and Innovation. Multi-National Implementation of Multi-modal Strategies to promote Healthy Brain Ageing in Sub-Saharan Africa (The AFRICA-FINGERS Project). 2024. Accessed 15th May, 2024. https://gtr.ukri.org/projects?ref=MR%2FY019822%2F1
- Kivipelto M, Mangialasche F, Snyder HM, et al. World-Wide FIN-GERS Network: a global approach to risk reduction and prevention of dementia. Alzheimers Dement. 2020;16(7):1078-1094. doi:10.1002/ alz.12123
- Weber CJ, Carrillo MC, Jagust W, et al. The Worldwide Alzheimer's Disease Neuroimaging Initiative: aDNI-3 updates and global perspectives. Alzheimer Dementia: Translational Research & Clinical Interventions. 2021;7(1):e12226. doi:10.1002/trc2.12226

HE JOURNAL OF THE ALZHEIMER'S ASSOCIATION

- 25. Glasgow RE, Vogt TM, Boles SM. Evaluating the public health impact of health promotion interventions: the RE-AIM framework. *Am J Public Health*. 1999:89(9):1322-1327. doi:10.2105/aiph.89.9.1322
- Paddick S-M, Gray WK, Ogunjimi L, et al. Validation of the identification and Intervention for Dementia in Elderly Africans (IDEA) cognitive screen in Nigeria and Tanzania. *BMC Geriatrics*. 2015;15(1):53. doi:10. 1186/s12877-015-0040-1
- 27. Ikanga J, Basterfield C, Taiwo Z, et al. The reliability of the African neuropsychology battery in persons of African descent. *Arch Clin Neuropsychol.* 2022;37(4):839-848. doi:10.1093/arclin/acac003
- 28. Breuer E, Comas-Herrera A, Freeman E, et al. Beyond the project: building a strategic theory of change to address dementia care, treatment and support gaps across seven middle-income countries. *Dementia*. 2022;21(1):114-135. doi:10.1177/14713012211029105
- 29. Trani J-F, Zhu Y, Babulal GM, et al. Multidimensional poverty increases dementia risk in South Africa, Afghanistan, and Pakistan among adults age 50 and older. *Alzheimer Dementia*. 2023;19(S24):e082882. doi:10. 1002/alz.082882
- Fendt-Newlin M, Jagannathan A, Webber M. Cultural adaptation framework of social interventions in mental health: evidence-based case studies from low- and middle-income countries. *Int J Soc Psychiatry*. 2020;66(1):41-48. doi:10.1177/0020764019879943
- 31. Bisits Bullen PA. The positive deviance/hearth approach to reducing child malnutrition: systematic review. *Trop Med Int Health*. 2011;16(11):1354-1366. doi:10.1111/j.1365-3156.2011.02839.x
- Clare L, Kudlicka A, Oyebode JR, et al. Individual goal-oriented cognitive rehabilitation to improve everyday functioning for people with early-stage dementia: a multicentre randomised controlled trial (the GREAT trial). *Int J Geriatr Psychiatry*. 2019;34(5):709-721. doi:10.1002/gps.5076
- 33. Koychev I, Lawson J, Chessell T, et al. Deep and frequent phenotyping study protocol: an observational study in prodromal Alzheimer's disease. *BMJ Open.* 2019;9(3):e024498. doi:10.1136/bmjopen-2018-024498
- 34. Collingwood C, Paddick SM, Kisoli A, et al. Development and community-based validation of the IDEA study Instrumental Activities of Daily Living (IDEA-IADL) questionnaire. *Glob Health Action*. 2014;7:25988. doi:10.3402/gha.v7.25988
- Bondi MW, Edmonds EC, Jak AJ, et al. Neuropsychological criteria for mild cognitive impairment improves diagnostic precision, biomarker associations, and progression rates. J Alzheimers Dis. 2014;42(1):275-289. doi:10.3233/jad-140276
- 36. Chew KA, Xu X, Siongco P, et al. SINgapore GERiatric intervention study to reduce physical frailty and cognitive decline (SINGER)–pilot: a feasibility study. *Alzheimer Dementia*. 2021;7(1):e12141. doi:10.1002/trc2.12141
- Pichon-Riviere A, Drummond M, Palacios A, Garcia-Marti S, Augustovski F. Determining the efficiency path to universal health coverage: cost-effectiveness thresholds for 174 countries based on growth in life expectancy and health expenditures. *Lancet Glob Health*. 2023;11(6):e833-e842. doi:10.1016/S2214-109X(23)00162-6
- Verguet S, Kim JJ, Jamison DT. Extended cost-effectiveness analysis for health policy assessment: a tutorial. *Pharmacoeconomics*. 2016;34(9):913-923. doi:10.1007/s40273-016-0414-z
- Farina N, Jacobs R, Sani TP, et al. Description of the cross-cultural process adopted in the STRiDE (STrengthening Responses to dementia in DEveloping countries) program: a methodological overview. Alzheimer Dementia. 2022;14(1):e12293. doi:10.1002/dad2.12293
- D'Cunha NM, Bennett M, Mitterfellner R, et al. Preliminary findings of an active multicomponent lifestyle intervention for people with dementia and their carers: mixed methods study. *Health Soc Care Community*. 2023;2023:5395080. doi:10.1155/2023/5395080

- Sakurai T, Sugimoto T, Akatsu H, et al. Japan-multimodal intervention trial for the prevention of dementia: a randomized controlled trial.
 Alzheimer Dementia. 2024;20(6):3918-3930. doi:10.1002/alz.13838
- 42. Akinyemi RO, Salami A, Akinyemi J, et al. Brain banking in low and middle-income countries: raison D'être for the Ibadan Brain Ageing, Dementia And Neurodegeneration (IBADAN) brain bank project. *Brain Res Bull.* 2019;145:136-141. doi:10.1016/j.brainresbull.2018.08.014
- Franklin EE, Perrin RJ, Vincent B, Baxter M, Morris JC, Cairns NJ. Brain collection, standardized neuropathologic assessment, and comorbidity in Alzheimer's Disease Neuroimaging Initiative 2 participants. Alzheimers Dement. 2015;11(7):815-822. doi:10.1016/j.jalz.2015.05. 010
- 44. The National Centralized Repository for Alzheimer's Disease and Related Dementias (NCRAD). ADCFB Active Study Page. 2024. Accessed 20th May, 2024. https://ncrad.iu.edu/coordinatestudies/adcfh
- 45. Korczyn AD, Grinberg LT. Is Alzheimer disease a disease? *Nat Rev Neurol.* 2024;20(4):245-251. doi:10.1038/s41582-024-00940-4
- 46. Alber J, Bouwman F, den Haan J, et al. Retina pathology as a target for biomarkers for Alzheimer's disease: current status, ophthalmopathological background, challenges, and future directions. *Alzheimers Dement*. 2024;20(1):728-740. doi:10.1002/alz.13529
- Udeh-Momoh CT, Watermeyer T, Price G, et al. Protocol of the cognitive health in ageing register: investigational, observational and trial studies in dementia research (CHARIOT): Prospective Readiness cOhort (PRO) SubStudy. BMJ Open. 2021;11(6):e043114. doi:10. 1136/bmjopen-2020-043114
- Hill-Jarrett TG, Ikanga J, Stringer AY. Neuropsychology in Africa.
 In: Kreutzer JS, DeLuca J, Caplan B, eds. Encyclopedia of Clinical Neuropsychology. Springer International Publishing; 2018:2444-2449.
- Gray WK, Paddick SM, Ogunniyi A, et al. Population normative data for three cognitive screening tools for older adults in sub-Saharan Africa. *Dement Neuropsychol.* 2021;15(3):339-349. doi:10.1590/1980-57642021dn15-030005
- Paddick SM, Mkenda S, Mbowe G, et al. Cognitive stimulation therapy as a sustainable intervention for dementia in sub-Saharan Africa: feasibility and clinical efficacy using a stepped-wedge design. *Int Psychogeriatr*. 2017;29(6):979-989. doi:10.1017/s1041610217000163
- Masika GM, Yu DSF, Li PWC. Can visual art therapy be implemented with illiterate older adults with mild cognitive impairment? a pilot mixed-method randomized controlled trial. J Geriatr Psychiatry Neurol. 2021;34(1):76-86. doi:10.1177/0891988720901789
- Leroi I, Karanja W, Adrion ER Dementia Charter of Conduct Global Expert Reference Group, et al. Equity and balance in applied dementia research: A charter of conduct and checklist for global collaborations. *Int J Geriatr Psychiatry*. 2022;37(7). doi:10.1002/gps.5762

SUPPORTING INFORMATION

Additional supporting information can be found online in the Supporting Information section at the end of this article.

How to cite this article: Udeh-Momoh CT, Maina R, Anazodo UC, et al.; for the AFRICA-FINGERS Study Team. Dementia risk reduction in the African context: Multi-national implementation of multimodal strategies to promote healthy brain aging in Africa (the Africa-FINGERS project). *Alzheimer's Dement*. 2024;20:8987–9003.

https://doi.org/10.1002/alz.14344

APPENDIX A: COLLABORATORS

Africa-FINGERS Investigative Team Members: study roles and affiliations at time of project initiation (in alphabetical order)

Adedoyin Ogunyemi^{1,2}: Implementation Core co-Lead, Lagos-Nigeria intervention trial PI; Rufus Akinyemi^{2,3}: Intervention Core co-Lead; Alina Solomon⁴⁻⁷: Data Analytics Core Lead; Anthony Ngugi⁸: Multi-Pl Kilifi, Kenya; Celeste A. de-Jager Loots^{5,6}: Intervention Core co-Lead: Chinedu T. Udeh-Momoh^{2-5,9,10,11}: Chief Investigator (CI) and co-Chair of the Africa-FINGERS Executive Steering Group; Cyprian Mostert⁹: Health Economics and Policy Implementation co-Lead; Dimitra Kafetsouli³: Biomarkers Ophthalmology Core Co-Lead; Dominic Trepel^{2,12}: Health Economics and Policy Implementation co-Lead; Edna Bosire⁹: Implementation Core co-Lead; Gloria Chemutai⁹: Communications Core co-Lead (Kenya); Imre Lengyel¹³: Biomarkers Ophthalmology Core Co-Lead; Jasmit Shah⁹: Biostatistician, Data Analytics Core-co-Lead; Karen Blackmon9: Neuropsychology Outcomes Core co-Lead; Kendi Muchungi⁹: Neuroscientist, Post-doctoral researcher for Ophthalmology module; Laz U. Eze²: Communications Core co-Lead (Nigeria); Linda Khakali⁹: Recruitment and community engagement strategist; Manasi Kumar¹⁴: Implementation Core co-Lead; Mansoor Saleh¹⁵: Multi-PI Nairobi, Kenya; Miia Kivipelto^{4-6,16}: Co-Chief Investigator and co-chair of the Africa-FINGERS Executive Steering Group; Muthoni Mwangi8: Health Systems Implementation Core Investigator; Njideka Okubadejo¹⁷: Lagos-Nigeria intervention trial co-PI; Rachel Maina9: Trainee Neuropsychologist, Post-doc; Roselyter Rianga⁸: Intervention Core Investigator; Samuel Nguku¹⁸: Molecular Imaging Core Co-Lead and Study Clinician: Shaheen Saved¹⁹: Biomarkers _Fluid and Neuropathology Core; Sheena Shah²⁰: Biomarkers Opthalmology Core; Sheila Waa¹⁸: Neuroradiologist, Study Clinician: Sylvia Mbugua⁹: Neurologist, Study Clinician: Tamlyn Watermeyer²¹: Neuropsychology Outcomes Core co-Lead; Thomas Karikari²²: Biomarkers Fluid Core; Thomas Thesen^{9,23},: Biomarkers Imaging Core Co-Lead; Udunna Anazodo^{24,25,26}: Biomarkers Imaging Core Co-Lead; Valentine Ucheagwu²⁷: Eastern-Nigeria intervention trial PI; Executive Steering group members include: Adesola Ogunniyi²⁸, Agustin Ibanez^{2,29}, Darina Bassil³⁰, Francesca Mangialasche^{4,5}, Henrik Zetterberg^{21, 31,32,33,34,35,36}, Laura Baker¹⁰. Lucia Crivelli¹², Lukoye Atwoli^{9,37}, Michelle Mielke¹⁰, Olivera Nesic-Taylor^{9,38}, Ozioma C. Okonkwo³⁹, Robert Perneczky^{11,6,40,41,42,43}, Tunde Peto¹³, Victor Valcour^{2,44}, Jennifer Yokoyama,⁴⁴ and Zul Merali9.

¹Department of Community Health and Primary care, University of Lagos, Oba Akinjobi Street, Ikeja, P.M.B. 21266, Lagos, Nigeria

 2 Global Brain Health Institute (GBHI) Atlantic Fellows for Equity in Brain Health; University of California, San Francisco (UCSF), 1651 4th St, 3rd Floor, San Francisco, CA 94158, USA; and Trinity College Institute of Neuroscience, Room 0.60 Lloyd Building, Trinity College Dublin, Dublin 2, D02 \times 9W9, Ireland

³Institute for Advanced Medical Research and Training, College of Medicine, University of Ibadan, P.M.B 3017 G.P.O Ibadan, Oyo State, Nigeria

⁴Division of Clinical Geriatrics, Center for Alzheimer Research, Karolinska Institutet, Neo 7th floor, 141 83 Huddinge, Stockholm, Sweden

⁵FINGERS Brain Health Institute, c/o Stockholms Sjukhem Box 122 30, SE-102 26, Stockholm, Sweden

⁶Ageing Epidemiology Research Unit, School of Public Health, Room 10L05, 10th Floor Lab Block, Imperial College London, Charing Cross Hospital, St Dunstan's Road, London W6 8RP, UK

⁷Department of Neurology, Institute of Clinical Medicine, University of Eastern Finland, Kuopio, P.O. Box 1627, Kuopio FI-70211, Finland

⁸Department of Population Health, Aga Khan University, 3rd Parklands Avenue off Lumuru Road, P.O. Box 30270-00100, Nairobi, Kenya ⁹Brain and Mind Institute, Aga Khan University, 3rd Parklands Avenue off Lumuru Road, P.O. Box 30270-00100, Nairobi, Kenya

¹⁰School of Public Health Sciences, Wake Forest University, School of Medicine, Medical Center Boulevard, Winston-Salem, NC 27157, USA

¹¹Sheffield Institute for Translational Neuroscience, The University of Sheffield, 385a Glossop Rd, Broomhall, Sheffield S10 2HQ, UK

¹²Department of Cognitive Neurology, Fleni, Montañeses 2325, C1428 C1428AQK, Cdad. Autónoma de Buenos Aires, Argentina

¹³School of Medicine, Dentistry and Biomedical Sciences, Queen's University Belfast, 97 Lisburn Rd, Belfast BT9 7BL, UK

¹⁴Grossman School of Medicine, New York University, 550 1st Ave., New York, NY 10016, USA

¹⁵Cancer Research Unit, Aga Khan University, 3rd Parklands Avenue off Limiru Road, P.O. Box 30270-00100, Nairobi, Kenya

¹⁶Institute of Public Health and Clinical Nutrition, University of Eastern Finland, P.O. Box 1627, FI-70211 Kuopio, Finland

¹⁷Neurology Unit, Department of Medicine, College of Medicine, University of Lagos, University Road Lagos Mainland Akoka, Yaba, Lagos 101017, Nigeria

¹⁸Department of Radiology, Aga Khan University Hospital, 3rd Parklands Avenue off Lumuru Road, P.O. Box 30270-00100, Nairobi, Kenya

¹⁹Department of Pathology, Aga Khan University, 3rd Parklands Avenue off Lumuru Road, P.O. Box 30270-00100, Nairobi, Kenya

²⁰Department of Ophthalmology, Aga Khan University, 3rd Parklands Avenue off Lumuru Road, P.O. Box 30270-00100, Nairobi, Kenya

²¹Centre for Dementia Prevention, Clinical Brain Sciences, The University of Edinburgh, Outpatients Department, Level 2, Western General Hospital Crewe Road South, Edinburgh EH4 2XU, UK

²²Department of Psychiatry, School of Medicine, University of Pittsburgh, Pittsburgh, PA 15213, USA

²³Department of Medical Education, Geisel School of Medicine at Dartmouth, Hinman Box 7100, Remsen Building, Room 237, Hanover, NH 03755, USA

²⁴Department of Neurology and Neurosurgery, Montreal Neurological Institute, McGill University, 3801 University Street, Irving Ludmer Building, 1033 Pine Avenue West, room 310, Montréal, Québec H3A 1A1, Canada

²⁵Medical Artificial Intelligence Laboratory, Crestview Radiology, Ltd, J8M3+MGP, Old Otta Rd, Agege, Lagos 102212, Nigeria

²⁶Department of Medicine (Level 6, Entrance 2, Old Main Building, J Floor) & Clinical & Radiation Oncology (L-Block D-Floor, Room D-8), University of Cape Town, Groote Schuur Hospital, Observatory, Cape Town 7925, South Africa

²⁷Department of Psychology, Nnamdi Azikiwe University, P.M.B. 5025, Awka, Anambra, Nigeria

²⁸Institute for Advanced Medical Research and Training, College of Medicine, University of Ibadan, P.M.B. 3017 G.P.O. Ibadan, Oyo State, Nigeria

²⁹Trinity College Institute for Neuroscience, Trinity College Dublin, Room 3.05, Lloyd Building, 42a Pearse St, Dublin D02 PX31, Ireland

 30 Harvard Center for Population and Development Studies, Harvard University, Cambridge, 9 Bow Street, Cambridge, MA 02138, USA

³¹Department of Psychiatry and Neurochemistry, Institute of Neuroscience and Physiology, the Sahlgrenska Academy at the University of Gothenburg, Medicinaregatan 11. 41390 Göteborg, P.O. Box 430, 40530 Göteborg, Mölndal, Sweden

³²Clinical Neurochemistry Laboratory, Sahlgrenska University Hospital, Postcode SE-43180, Mölndal, Sweden

³³Department of Neurodegenerative Disease, UCL Institute of Neurology, Queen Square, London WC1N 3BG, UK

³⁴UK Dementia Research Institute at UCL, 6th Floor, Maple House, Tottenham Ct Rd, Grower Street, London WC1E 6BT, UK

³⁵Hong Kong Center for Neurodegenerative Diseases, Clear Water Bay, Hong Kong 518172, China

³⁶Wisconsin Alzheimer's Disease Research Center, University of Wisconsin School of Medicine and Public Health, University of Wisconsin-Madison, 600 Highland Avenue, MC 2420, Madison, WI 53792-2420. USA

³⁷Department of Medicine, Medical College East Africa, the Aga Khan University, 3rd Parklands Avenue off Lumuru Road, P.O. Box 30270-00100, Nairobi, Kenya

³⁸Tilman J. Fertitta Family College of Medicine, 5055 Medical Circle, Houston, TX 77204-6064, USA

³⁹Division of Geriatrics and Gerontology, Department of Medicine, University of Wisconsin, 2870 University Ave, Madison, WI 53705-3611, USA

⁴⁰Ludwig Maximilien University München, Nußbaumstr. 7, 80336 Munich, Germany

⁴¹Department of Psychiatry and Psychotherapy, LMU Hospital, Ludwig-Maximilians-Universität, Nußbaumstr. 7, München 80336, Germany

⁴²German Center for Neurodegenerative Diseases (DZNE) Munich, Feodor-Lynen-Strasse 17, München, Bayern 81377, Germany

⁴³Munich Cluster for Systems Neurology (SyNergy), Feodor-Lynen-Str. 17, 81377 Munich, Germany

⁴⁴UCSF Weill Institute for Neurosciences, School of Medicine, University of California, 1651 4th Street, #371 M, San Francisco, CA 94158, USA