# **UC Riverside** UC Riverside Previously Published Works

## Title

Transitions in social complexity along elevational gradients reveal a combined impact of season length and development time on social evolution

## Permalink

https://escholarship.org/uc/item/3sw2q6qk

## Journal

Proceedings of the Royal Society B, 281(1787)

**ISSN** 0962-8452

## Authors

Kocher, Sarah D Pellissier, Loïc Veller, Carl <u>et al.</u>

# **Publication Date**

2014-07-22

## DOI

10.1098/rspb.2014.0627

Peer reviewed



#### rspb.royalsocietypublishing.org

# Research



**Cite this article:** Kocher SD, Pellissier L, Veller C, Purcell J, Nowak MA, Chapuisat M, Pierce NE. 2014 Transitions in social complexity along elevational gradients reveal a combined impact of season length and development time on social evolution. *Proc. R. Soc. B* **281**: 20140627. http://dx.doi.org/10.1098/rspb.2014.0627

Received: 14 March 2014 Accepted: 1 May 2014

#### Subject Areas:

behaviour, ecology, evolution

#### **Keywords:**

social behaviour, altitude, development time, species distributions, hymenoptera

#### Author for correspondence:

Sarah D. Kocher e-mail: skocher@fas.harvard.edu

<sup>†</sup>These authors contributed equally to this study. <sup>‡</sup>Co-senior authors.

Electronic supplementary material is available at http://dx.doi.org/10.1098/rspb.2014.0627 or via http://rspb.royalsocietypublishing.org.



# Transitions in social complexity along elevational gradients reveal a combined impact of season length and development time on social evolution

Sarah D. Kocher<sup>1,†</sup>, Loïc Pellissier<sup>5,6,†</sup>, Carl Veller<sup>2,3</sup>, Jessica Purcell<sup>7</sup>, Martin A. Nowak<sup>1,2,4</sup>, Michel Chapuisat<sup>7,‡</sup> and Naomi E. Pierce<sup>1,‡</sup>

<sup>1</sup>Department of Organismic and Evolutionary Biology, Museum of Comparative Zoology, <sup>2</sup>Program for Evolutionary Dynamics, <sup>3</sup>Department of Economics, and <sup>4</sup>Department of Mathematics, Harvard University, Cambridge, MA 02138, USA

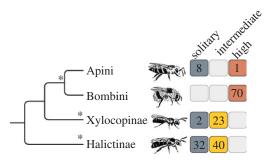
<sup>5</sup>Arctic Research Centre, Department of Bioscience, Aarhus University, 4000 Roskilde, Denmark <sup>6</sup>Department of Biology, Ecology and Evolution, University of Fribourg, CH-1700 Fribourg, Switzerland <sup>7</sup>Department of Ecology and Evolution, University of Lausanne, Lausanne, Switzerland

Eusociality is taxonomically rare, yet associated with great ecological success. Surprisingly, studies of environmental conditions favouring eusociality are often contradictory. Harsh conditions associated with increasing altitude and latitude seem to favour increased sociality in bumblebees and ants, but the reverse pattern is found in halictid bees and polistine wasps. Here, we compare the life histories and distributions of populations of 176 species of Hymenoptera from the Swiss Alps. We show that differences in altitudinal distributions and development times among social forms can explain these contrasting patterns: highly social taxa develop more quickly than intermediate social taxa, and are thus able to complete the reproductive cycle in shorter seasons at higher elevations. This dual impact of altitude and development time on sociality illustrates that ecological constraints can elicit dynamic shifts in behaviour, and helps explain the complex distribution of sociality across ecological gradients.

## 1. Introduction

Altitude has a large effect on the ecology and composition of social insect communities [1,2], and variation in social behaviour has been documented for a number of social insect species along both altitudinal and latitudinal clines [3-6]. Surprisingly, the directionality of this relationship is not consistent across species and clades. Studies of halictid bees and polistine wasps suggest that social behaviour is not favoured at higher elevations and latitudes. For example, many species are solitary or forgo the production of workers at high altitudes and latitudes (Halictus rubicundus [7]; Augochlorella aurata [8]; Lasioglossum baleicum [9]; Lasioglossum calceatum [10]; Polistes biglimus [11]). Similarly, spider sociality is generally restricted to lowland tropical regions, and social species are replaced by non-social relatives at higher latitudes and altitudes [3,5,6] (cf. [12]). However, the opposite pattern has been documented in bumblebees [13,14], where queen-worker dimorphism and the number of first-brood workers tend to increase at higher latitudes as well as across entire bee communities where sociality increases with altitude [1]. Similarly, in ants, species in 17 of 19 genera and five of six subfamilies tend to have larger colony sizes at high latitudes [2] (cf. [4]).

In order to better understand the causes of these conflicting patterns in the distribution of social systems, we studied the ecological niche limits of solitary, intermediate and highly social bee species along altitudinal gradients. We hypothesize that the shorter amount of time available for growth and reproduction at higher elevations is a constraint for social species, which must produce two broods: first workers, then reproductives [15,16]. We test whether these environmental



\*independent origin of eusociality

**Figure 1.** The phylogenetic relationships of the taxa examined indicate that the data encompass at least three independent contrasts of social complexity. Species were classified into three behavioral groups: solitary, intermediate social and highly social. Species with clearly distinguishable queen and worker castes were classified as highly social, whereas species with largely indistinguishable queen and worker castes were classified as intermediate social. The number of species is indicated inside each box. (Online version in colour.)

constraints impact the distribution of sociality across altitudinal gradients, and examine how bees might have adapted to them.

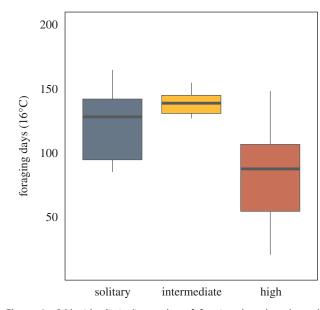
## 2. Results

#### (a) Environmental gradients and social complexity

We compared the altitudinal distribution of solitary, intermediate and highly social taxa in the hymenopteran superfamily Apoidea. We defined intermediate social species as those with largely indistinguishable queen and worker castes (e.g. many halictine bees), and highly social species as those with easily recognizable morphological differences between queens and workers (e.g. bumblebees). We used occurrence data obtained from the Swiss Centre for Faunal Cartography (CSCF), and combined this with a meta-analysis of life-history traits for hymenopteran species in order to examine the relationship between sociality and species altitudinal distributions. The Alps of Switzerland present the ideal geography for this analysis because they encompass a huge altitudinal range, from lakes at 195 m to mountains up to 4600 m. A description of the species included in the dataset is provided in figure 1, and the full dataset is included as electronic supplementary material, table S1.

To examine the impact of climatic constraints on sociality, we estimated season length at the maximal elevation reached by each species. We compared the maximal number of foraging days at the cold niche limits for each social form using phylogenetic generalized least squares (pGLS) to account for phylogenetic relationships across species [17]. We calculated the number of foraging days at the cold niche limit as the number of days above 16°C obtained from meteorological stations in Switzerland and averaged over 40 years (16°C is generally the temperature above which bees will forage [18], and is therefore a good threshold indicator of the number of foraging days is strongly correlated with altitude (linear regression,  $F_{1,100} = 1155.2$ ,  $R^2 = 0.92$ , p < 0.0001; electronic supplementary material, figure S2).

We found that the cold niche limits of intermediate social species differ from those of solitary and highly social species (figure 2;  $R^2 = 0.265$ ,  $F_{3,59} = 10.62$ , p < 0.001). In line with



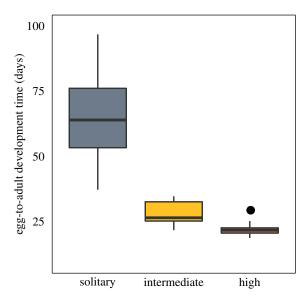
**Figure 2.** Cold niche limit (in number of foraging days throughout the season) in relation to the three categories of sociality (solitary, intermediate social and highly social). The number of foraging days at the cold niche limit differs significantly between social forms (pGLS;  $R^2 = 0.265$ ,  $F_{3,59} = 10.62$ , p < 0.001). (Online version in colour.)

previous studies documenting intraspecific variation in halictid bees and polistine wasps [7–11,19,20], intermediate social species are largely limited to regions at low elevation (roughly below 1000 m), with an average of 130 foraging days in the year. By contrast, both solitary and highly social species are able to cope with much colder conditions, with distributions ranging up to 2600 m (*Bombus alpinus*) and an average of 116 and 83 foraging days at the niche edge for solitary and highly social species, respectively.

It is important to note that the chosen temperature threshold (16°C) is a simplification, and that many species (particularly bumblebees) are capable of foraging at temperatures below this value. We note that foraging days and altitude are always strongly correlated, regardless of the temperature threshold chosen (electronic supplementary material, table S3), and that there are always more foraging days at lower elevations. Furthermore, the differences in distributions between solitary, intermediate and highly social species are the same when using altitude (instead of foraging days) as the response variable for the pGLS analyses ( $R^2 = 0.1533$ ,  $F_{3,100} = 10.23$ , p < 0.001).

#### (b) Phenology and social complexity

Compared with solitary species (which need only produce a single, reproductive brood), the time required to complete reproduction should be nearly doubled for social species because they must produce two broods: workers and then reproductives. Thus, season length might represent a major constraint for social species. One way they might overcome this constraint is by reducing the development time of the brood. We compared the egg-to-adult development times of solitary, intermediate and highly social species. We hypothesize that development time will correlate with degree of sociality in such a way that the combination of both factors will help to explain the ecological niche limits of solitary, intermediate and highly social species.



**Figure 3.** Development time is significantly associated with social complexity (pGLS;  $R^2 = 0.396$ ,  $F_{3,20} = 6.56$ , p = 0.002). (Online version in colour.)

We searched existing literature for measures of egg-toadult development times for bee species (data and references included in the electronic supplementary material, table S1). We selected this variable because, unlike colony development time (which is often very difficult to measure without controlled growth experiments), the time required from egg laying to emergence of the adult form is well studied in a number of species.

We found a significant association between egg-to-adult development time and degree of sociality (pGLS,  $R^2 = 0.396$ ,  $F_{3,20} = 6.56$ , p = 0.002; figure 3). Highly social species (primarily Bombus) tend to have consistently quick development times  $(23 \pm 3 \text{ days})$ , whereas intermediate social species have longer development times ( $32 \pm 5$  days). Solitary species vary greatly in development time (67  $\pm$  27 days), but do not require two broods and are thus able to complete the reproductive cycle in shorter seasons. In this dataset, as in bees in general, species diversity is greatest in the solitary group. This could contribute to the high variance observed in development time for this group. However, most of the variance within these bees appears to segregate within subfamilies rather than between them, suggesting that the high variance is not an artefact of sampling diversity (see electronic supplementary material, figure S4 for breakdown by subfamily).

#### (c) Ecological modelling

We developed an ecological model to study the interaction between development time and season length for each social form and determine whether these variables are sufficient to predict the differing distributions of solitary, intermediate and highly social species. Because each species must forage and provision their brood, we assumed that the minimum number of days required for a species to complete reproduction within a season was the sum of the number of days required for egg-to-adult development time plus 30% of the number of foraging days within a season. We assumed this value was normally distributed across taxa within each sociality level, with the parameters of each level's distribution determined from our dataset.

We found that the model was able to accurately predict the observed distributions of all three social forms across altitudes (figure 4). All species are present at low elevations, where season length is sufficiently long for each group to reproduce. Above approximately 1500 m, intermediate social species decline rapidly in the model; solitary and highly social species are predicted to account for the vast majority of species above this altitudinal threshold.

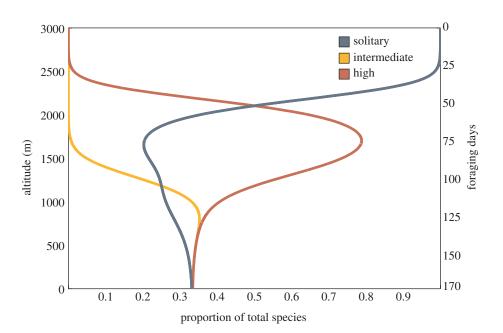
Two aspects of the distribution of development time within a social form explain its maintenance at high altitudes. First, shorter mean development times shift the entire distribution towards being able to survive in harsher climates with fewer foraging days. Second, a high variance in development time across taxa ensures that a significant proportion of species within a social form have sufficiently short development times that they are able to survive at high altitudes. Highly social species (taken as a group) are superior by the first criterion: they have a faster mean development time. Solitary species are able to survive at high altitudes by the second criterion: as a group, they exhibit a greater variance in development time. Intermediate social species are inferior on both counts because their development times are not sufficiently short, nor do they exhibit a high degree of variation.

Solitary species are observed in non-negligible numbers at all altitudes in the model, as in our dataset. Highly social species are also common across a wide range of altitudes—at high altitudes, their mean development time is much lower than that of solitary species and compensates for their lower variance in development time. Intermediate social species are essentially not observed above 1500 m in our occurrence dataset, and they comprise only 2.8% of the total number of species observed, whereas solitary and highly social species represent 27.8% and 69.4%, respectively. Thus, this model provides strong evidence that the ecological pressures of season length and development time are sufficient to produce differential distributions across altitude of solitary, intermediate and highly social species such as those observed in our data.

## 3. Discussion

It has long been accepted that the local environment has a large impact on species distributions and phenotypes. However, surprisingly few studies have explicitly examined these relationships with respect to social insects. The majority of these studies have focused on intraspecific variation in social structure [11,19–22]. Here, we document similar patterns of change in social complexity across a number of taxonomic groups. We show that altitude has a dual impact on the social structure of bee communities: intermediate social species appear to be filtered out at higher elevations, whereas solitary and highly social species persist at both high and low elevations.

Both the empirical and modelling results indicate that the combined constraints imposed by development time and season length may explain the different distributions of social forms along altitudinal gradients. Individuals of intermediate social species have longer development times than highly social ones, which develop approximately 30% more quickly than intermediates. As a result, as altitude increases, highly social species can persist in these short seasons, whereas intermediate social species are filtered out. Likewise, the high degree of variation in egg-to-adult development times in solitary species coupled with the need to produce only a single brood could enable some taxa in this group to survive in short seasons. We predict that these differences in distribution



**Figure 4.** Predicted distribution of solitary, intermediate and highly social bee species based on an ecological model considering only development time and season length across an altitudinal gradient. Notably, in this model intermediate social species do not occur in appreciable numbers above approximately 1500 m, which is in line with observations made in the field and with the altitudinal niche limit documented in this dataset. (Online version in colour.)

patterns are likely to be even more pronounced across latitudinal gradients, where differences in season length and temperature variability may be even more extreme [23,24], and future work could test this hypothesis.

Our data further suggest that a critical threshold in season length influences social evolution in bees. Above this threshold, species with intermediate levels of social organization can survive. However, below this threshold (when seasons are too short), intermediate social species may either forgo the production of the worker brood and revert to a solitary life history [21] or evolve towards higher degrees of sociality with shorter development times, larger colony sizes, increased division of labour and greater social cohesion. Indeed, through improved foraging efficiency and nest thermoregulation, highly social species can decrease brood development times [25-27], which may allow them to overcome the constraints of season length and colonize harsher environments. Highly social species are also capable of foraging at lower temperatures than many other species; this could also increase the number of foraging days available to them at any given altitude, and therefore increase the maximum altitudes at which these species could occur. More broadly, these findings also emphasize that bivoltinism (the production of two broods per season) constitutes a constraint for incipiently social species: mild climatic conditions are required to provide sufficient time for the production of both a worker and a reproductive brood [15].

The observed pattern in the altitudinal distributions of social species aligns with some but not all predictions of prevailing models to explain the evolution of worker behaviour and/or cooperative brood care (table 1). For example, the bethedging [28,29] hypothesis posits that in highly variable environments, individuals might remain to help in their natal colony, thereby sacrificing potential fitness to reduce the probability of complete reproductive failure. The fact that we find only highly social species in the harsher high-altitude environments suggest that this strategy may apply to these species, but not to intermediate social species where the constraint of a long development time could override the benefits of remaining in the natal nest as a worker in habitats with short breeding seasons. Instead, many intermediate social species might switch to a solitary life history, as has been observed in several halictid bees and polistine wasps [7–11,19,20]. Finally, reproductive skew within social groups is predicted to increase in situations with high variance in resources, while constant but low levels of food availability are predicted to favour groups with lower levels of reproductive skew [36–38]. Assuming that resource availability is less variable at low elevations, our results are consistent with these predictions: highly social species exhibit greater levels of reproductive skew than intermediate social species.

Over the past decade, climate change has been recognized as a major force driving changes in species distribution, ecology and behaviour throughout the world. Many species have shifted their range to increased altitudinal and latitudinal distributions, and have altered their seasonal timing towards those of equatorial populations [39]. Our results on the role of season length in social evolution can predict how individual bee species and community composition are likely to respond to increasing environmental extremes.

#### 4. Methods

#### (a) Phenology and distribution of species in Switzerland

We collected meteorological observations from the Idaweb platform for 108 Swiss meteorological stations from 1970 to 2010. For each meteorological station, we computed the number of days above 16°C. To interpolate this variable, we averaged the number of days above 16°C for each meteorological station and related this to elevation using both linear and quadratic terms. We then projected the model using a digital elevation model at a resolution of 25 m. We investigated whether spatial autocorrelation remained in the residuals and used an inverse distance-weighted approach to interpolate residual errors (see [40] for further details). Finally, we summed modelled values and interpolated residual layers to obtain a climatic map of the number of days above 16°C in Switzerland. Electronic supplementary

the origin of vorker behaviour         the origin of vorker behaviour           assured fraces         Galagiar 1990         helping behaviour faroured when solitary         conditions unfavorable to the the lifegan of an a survival of a solitary founderss.         development train to the survival of a solitary founderss.         development train to the survival of a solitary founderss.         development train to the survival of a solitary founderss.         development train to the survival of a solitary founders.         development train to the survival of a solitary founderss.         development train to the survival of a solitary founders.         development train to the survival of a solitary founders.         development train to the survival of a solitary founders.         development train to the survival of a solitary founders.         development train to the survival of a solitary founders.         development train to the survival of a solitary founders.         development train to the survival of a solitary founders.         development train to the survival of a solitary founders.         development train to the survival of a solitary founders.         development train to the survival of a solitary founders.         development train to the survival of a solitary founders.         development train to the survival of a solitary founders.         development train to the survival of a solitary founders.         development train to the survival of a solitary founders.         development train to the survival of a solitary founders.         development train to the survival of a solitary founders.         development train to the survival of a solitary founders of the survival of a solitary founders.		protection
helping behaviour favoured when solitary       conditions unfavourable to the unit their foundresss are unlikely to live until their survival of a solitary foundress:       the unit second in the resource limitation, extreme environmental conditions       the second solitary testers may frequently fail to rear brood       the environmental conditions       the environmental conditions       the environmental conditions       the environmental conditions         remaies while young—this depends on male demography; production of one sex or the other dego is laid       the environment is in seasonal       the the environment is interest to be produced       the in dapause, which evolved for overwinterling, is interest two broods to be produced       the interest to counce the east two broods to be produced       the outer depends on the tester mut in the first brood of biving should increase in more is accritice some potential fitness to reduce       the outer dependent       the outer dependent       the outer depends on eaccritice some potential fitness to reduce <td></td> <td></td>		
foundresses are unlikely to live until their survival of a solitary foundress: brood reach the age of independence. In high predation/parasitism rate, this case, grouping is favoured, because all resource limitation, extreme individuals in a group are likely to gain environmental conditions some fitness, whereas solitary nesters may frequently fail to rear brood mether would occur in seasonal im female's social role is dependent on whether would occur in seasonal im the attes while young—this depends on environments would occur in seasonal im the demography: production of one sex or the other depends on the temperature and/or photoperiod conditions experienced at the time the egg is laid diapause, which evolved for overwintering, is insects must live in a seasonal the co-opted to suppress ovarian development diapause, which evolved for overwintering, is insects must live in a seasonal to highly variable environments, individuals group living should increase in more the actrifice some potential fitness to reduce variable habitats probability of complete failure short at in the resources necessary to limited, suggesting group living is a solitary nest founding, or with secondary option to independent intraspectific competition	the lifespan of an adult relative to the	helping (workers) should be favoured
brood reach the age of independence. In high predation/parasitism rate, this case, grouping is favoured, because all resource limitation, extreme individuals in a group are likely to gain some fitness, whereas solitary nesters may frequently fail to rear brood at the time the egg is laid diapause, which evolved for overwintering, is insects must live in a seasonal at the time the egg is laid diapause, which evolved for overwintering, is insects must live in a seasonal bees co-opted to suppress ovarian development hat allows for at in the first brood of bivoltine wasps and bees evoluted bees to reduce bees from highly variable environments, individuals group living should increase in more the sacrifice some potential fitness to reduce variable habitats where dispersing group living should increase in more the habitats where dispersing group living should increase in more the sacrifice some potentially will occur in environments with bor reproductive females) will be greater in shortages of nesting materials or habitats where dispersing group living is a solitary nest founding, or with secondary option to independent intrasecure and solitary nest founding, or with secondary option to independent intrasecure and solitary nest founding, or with secondary option to independent intrasecure and solitary nest fourthing is a solitary nest fourthing is a solitary nest fourthing is a solitary and	development time of the brood is	in more extreme environments,
this case, grouping is favoured, because all individuals in a group are likely to gain some fitness, whereas solitary nesters may frequently fail to rear brood some fitness, whereas solitary nesters may frequently fail to rear brood for overwintering, is reacts must live in a seasonal at the time the egg is laid diapause, which evolved for overwintering, is insects must live in a seasonal to the first brood of bivoltine wasps and line areas and for photoperiod conditions experiment that allows for at in the first brood of bivoltine wasps and line areas two broods to be produced bees produced bees produced bees produced failure areas or brobability of complete failure variable habitats where dispersing group living should increase in more the reproductive females) will be greater in shortages of nesting materials or habitats where dispersing group living is a solitary nest founding, or with secondary option to independent intraserver brook for competition furthed.	important; if offspring development is	where adults are unlikely to survive
individuals in a group are likely to gain environmental conditions some fitness, whereas solitary nesters may frequently fail to rear brood female's social role is dependent on whether she mates while young—this depends on male demography: production of one sex or the other depends on the temperature and/or photoperiod conditions experienced at the time the egg is laid diapause, which evolved for overwintering, is co-opted to suppress ovarian development in the first brood of bivoltine wasps and bees bees no highly variable environments, individuals proup living should increase in more probability of complete failure probability of complete failure ofory sizes (i.e. number of potentially reproductive females) will be greater in the secondary option to independent initied, suggesting group living is a solitary nest foronding, or with secondary option to independent intrespecific competition	prolonged, a solitary foundress would	until brood mature
some fitness, whereas solitary nesters may frequently fail to rear brood female's social role is dependent on whether she mates while young—this depends on male demography; production of one sex or the other depends on the temperature and/or photoperiod conditions experienced at the time the egg is laid diapause, which evolved for overwintering, is co-opted to suppress ovarian development in the first brood of bivoltine wasps and bees each year in highly variable environments, individuals probability of complete failure probability of complete failure and/or sizes (i.e. number of potentially reproductive females) will be greater in hidhlats where dispersal opportunities are binited, suggesting group living is a secondary option to independent intraspecific competition	be increasingly unlikely to survive until	
frequently fail to rear brood         would occur in seasonal           female's social role is dependent on whether she mates while young—this depends on male demography; production of one sex or the other depends on the temperature and/or photoperiod conditions experienced at the time the egg is laid         would occur in seasonal           diapause, which evolved for overwintering, is co-opted to suppress ovarian development         insects must live in a seasonal           diapause, which evolved for overwintering, is in the first brood of bivoltine wasps and bees         insects must live in a seasonal           in highly variable environments, individuals         group living should increase in more variable habitats           in highly variable environments, individuals         group living should increase in more variable habitats           olony sizes (i.e. number of potentially reproductive females) will be greater in habitats where dispersal opportunities are limited, suggesting group living is a solitary nest founding, or with secondary option to independent	the age of independence	
female's social role is dependent on whether she mates while young—this depends on male demography; production of one sex or the other depends on the temperature and/or photoperiod conditions experienced at the time the egg is laid       environments         and hold protoperiod conditions experienced at the time the egg is laid       insects must live in a seasonal environment that allows for at insects must live in a seasonal co-opted to suppress ovarian development in the first brood of bivoltine wasps and bees       insects must live in a seasonal environment that allows for at insects must live in a seasonal environment that allows for at insects must live in a seasonal co-opted to suppress ovarian development in highly variable environments, individuals         in highly variable environments, individuals       group living should increase in more variable habitats         in highly variable environments, individuals       group living should increase in more variable habitats         in highly variable environments, individuals       group living should increase in more variable habitats         in highly variable environments, individuals       group living should increase in more variable habitats         onton sizes (i.e. number of potentially reproductive females) will be greater in habitats where dispersal opportunities are limited, suggesting group living is a intraspecific competition		
she mates while young—this depends on male demography; production of one sex or the other depends on the temperature and/or photoperiod conditions experienced at the time the egg is laid diapause, which evolved for overwintering, is insects must live in a seasonal the first brood of bivoltine wasps and least two broods to be produced bees each year in highly variable environments, individuals probability of complete failure or highly variable of potentially will occur in environments with reproductive females) will be greater in habitats where dispersal opportunities are limited, suggesting group living is a solitary nest founding, or with secondary option to independent intraspecific competition	importance of temperature effects on rate	workers should emerge at lower
male demography; production of one sex or the other depends on the temperature and/or photoperiod conditions experienced at the time the egg is laid diapause, which evolved for overwintering, is insects must live in a seasonal the co-opted to suppress ovarian development in the first brood of bivoltine wasps and bees co-opted to suppress ovarian development in the first brood of bivoltine wasps and bees each year in highly variable environments, individuals acrifice some potential fitness to reduce probability of complete failure colony sizes (i.e. number of potentially will occur in environments with reproductive females) will be greater in habitats where dispersal opportunities are limited, suggesting group living is a solitary nest founding, or with secondary option to independent intraspecific competition	of development, in turn influencing	elevations, where the earlier onset
or the other depends on the temperature and/or photoperiod conditions experienced at the time the egg is laid diapause, which evolved for overwintering, is insects must live in a seasonal to copted to suppress ovarian development in the first brood of bivoltine wasps and bees each year in highly variable environments, individuals sacrifice some potential fitness to reduce probability of complete failure colony sizes (i.e. number of potentially reproductive females) will be greater in habitats where dispersal opportunities are limited, suggesting group living i a solitary nest founding, or with secondary option to independent intraspecific competition	male and female demography during	of reproduction favours initial
and/or photoperiod conditions experienced at the time the egg is laid diapause, which evolved for overwintering, is insects must live in a seasonal the co-opted to suppress ovarian development in the first brood of bivoltine wasps and least two broods to be produced bees each year each year in highly variable environments, individuals group living should increase in more the sacrifice some potential fitness to reduce variable habitats probability of complete failure variable habitats probability of complete failure the variable habitats in highly variable environments, individuals group living should increase in more the sacrifice some potential fitness to reduce variable habitats probability of complete failure the variable habitats the failure colony sizes (i.e. number of potentially reduce in environments with resources necessary to shortages of nesting materials or habitats where dispersal opportunities are in the resources necessary to solitary nest founding, or with secondary option to independent intraspecific competition	the course of each warm season	production of females, which
at the time the egg is laid       at the time the egg is laid         diapause, which evolved for overwintering, is       insects must live in a seasonal       the         diapause, which evolved for overwintering, is       insects must live in a seasonal       the         co-opted to suppress ovarian development       environment that allows for at       environment that allows for at         in the first brood of bivoltine wasps and       least two broods to be produced       bees         bees       each year       each year         in highly variable environments, individuals       group living should increase in more       the         in highly variable environments, individuals       group living should increase in more       the         ordony sizes (i.e. number of potentially       ordon in environments with       lon         colony sizes (i.e. number of potentially       will occur in environments with       lon         reproductive females) will be greater in       shortages of nesting materials or       habitats where dispersal opportunities are       intraspecific competition       orditary nest founding, or with         innited, suggesting group living is a       solitary nest founding, or with       intraspecific competition		become workers because there are
diapause, which evolved for overwintering, is insects must live in a seasonal the co-opted to suppress ovarian development environment that allows for at in the first brood of bivoltine wasps and east two broods to be produced bees each year each year each year in highly variable environments, individuals group living should increase in more the sacrifice some potential fitness to reduce variable habitats probability of complete failure probability of complete failure colony sizes (i.e. number of potentially will occur in environments with reproductive females) will be greater in shortages of nesting materials or habitats where dispersal opportunities are limited, suggesting group living is a solitary nest founding, or with secondary option to independent intraspecific competition		no males available to mate
co-opted to suppress ovarian development       environment that allows for at         in the first brood of bivoltine wasps and       least two broods to be produced         bees       each year         bees       each year         in highly variable environments, individuals       group living should increase in more         in highly variable environments, individuals       group living should increase in more         sacrifice some potential fitness to reduce       variable habitats         probability of complete failure       variable habitats         colony sizes (i.e. number of potentially       will occur in environments with         reproductive females) will be greater in       shortages of nesting materials or         habitats where dispersal opportunities are       intraspecific compressory to         limited, suggesting group living is a       solitary nest founding, or with         secondary option to independent       intraspecific competition	the development time of offspring	workers will only be produced at
in the first brood of bivoltine wasps and least two broods to be produced bees each year each year each year bees in highly variable environments, individuals group living should increase in more the sacrifice some potential fitness to reduce variable habitats probability of complete failure variable habitats or probability of complete failure variable habitats or shortages of nesting materials or habitats where dispersal opportunities are limited, suggesting group living is a solitary nest founding, or with secondary option to independent intraspecific competition	relative to the length of the growing	lower elevations, where two broods
bees     each year       in highly variable environments, individuals     group living should increase in more the sacrifice some potential fitness to reduce     variable habitats       probability of complete failure     variable habitats     nore       colony sizes (i.e. number of potentially     will occur in environments with or shortages of nesting materials or habitats where dispersal opportunities are limited, suggesting group living is a solitary nest founding, or with secondary option to independent     linitats	season dictates whether two broods	can be produced each year
<ul> <li>in highly variable environments, individuals group living should increase in more the sacrifice some potential fitness to reduce variable habitats</li> <li>probability of complete failure</li> <li>colony sizes (i.e. number of potentially will occur in environments with lon reproductive females) will be greater in shortages of nesting materials or habitats where dispersal opportunities are other resources necessary to limited, suggesting group living is a solitary nest founding, or with secondary option to independent intraspecific competition</li> </ul>	can be produced in a given habitat	
Iging     Seger & in highly variable environments, individuals     group living should increase in more the Brockmann 1987     sacrifice some potential fitness to reduce     variable habitats       [35]; Rubenstein     probability of complete failure     variable inbitats       [31]; Rubenstein     probability of complete failure     variable inbitats       [31]; Rubenstein     probability of complete failure     variable inbitats       [31]; Rubenstein     probability of complete failure     variable information       [33]; Bull & habitats where dispersal opportunities are     other resources necessary to Schwarz       [396] [34]     secondary option to independent     intraspecific competition		
Brockmann 1987       sacrifice some potential fitness to reduce       variable habitats         [35]; Rubenstein       probability of complete failure       variable habitats         2011 [29]       2011 [29]       number of potentially       number of potentially         xtrassman & colony sizes (i.e. number of potentially       will occur in environments with       lon         Queller 1989       reproductive females) will be greater in       shortages of nesting materials or       lon         (33]; Bull & habitats where dispersal opportunities are       other resources necessary to       Schwarz       limited, suggesting group living is a       solitary nest founding, or with         1996 [34]       secondary option to independent       intraspecific competition	the lifespan of the helper relative to the	group living should increase at higher
[35]; Rubenstein     probability of complete failure       2011     [29]       2011     [29]       2011     [29]       2011     [29]       2011     [29]       2011     [29]       2011     [29]       2011     [29]       2011     [29]       2011     [29]       2011     [29]       2011     stassman & colony sizes (i.e. number of potentially will occur in environments with lon       Charler     0       0ueller     1989       reproductive females) will be greater in     shortages of nesting materials or       [33]; Bull & habitats where dispersal opportunities are     other resources necessary to       Schwarz     limited, suggesting group living is a     solitary nest founding, or with       1996     [34]     secondary option to independent     intraspecific competition	brood would influence the potential	elevations, where conditions would
2011 [29]       2011 [29]         Strassman & colony sizes (i.e. number of potentially will occur in environments with Strassman & colony sizes (i.e. number of potentially will occur in environments with [33]; Bull & habitats where dispersal opportunities are other resources necessary to Schwarz limited, suggesting group living is a solitary nest founding, or with 1996 [34]	fitness costs experienced by the helper	be more variable
Strassman &         colony sizes (i.e. number of potentially         will occur in environments with           cion         Queller 1989         reproductive females) will be greater in         shortages of nesting materials or           [33]; Bull &         habitats where dispersal opportunities are         other resources necessary to           Schwarz         limited, suggesting group living is a         solitary nest founding, or with           1996 [34]         secondary option to independent         intraspecific competition		
Queller 1989     reproductive females) will be greater in     shortages of nesting materials or       [33]; Bull &     habitats where dispersal opportunities are     other resources necessary to       Schwarz     limited, suggesting group living is a     solitary nest founding, or with       1996     [34]     secondary option to independent	longer offspring development times	if resources are more limited at higher
&         habitats where dispersal opportunities are         other resources necessary to           limited, suggesting group living is a         solitary nest founding, or with           secondary option to independent         intraspecific competition	would increase the strain on the	elevations, cooperation/colony sizes
limited, suggesting group living is a secondary option to independent	resources of solitary foundresses	should increase at higher elevations
secondary option to independent		
-		
reproduction		

Table 1. Evolutionary models attempting to explain the evolution of worker behaviour and cooperative breeding. Predictions are based on the application of these models in the context of the current, ecological dataset [15,16,28 – 34].

rspb.royalsocietypublishing.org Proc. R. Soc. B 281: 20140627

5

hypothesis	citations	explanation	environmental inputs	relationship to phenology	prediction
risk sensitivity	Caraco <i>et al.</i> 1995	group formation and food sharing buffers	cooperative breeding favoured in	the main reproductive female must	solitary individuals or groups with
	[36]; Uetz 1996	against fluctuations in individual foraging	situations with constant, low	survive long enough to obtain the	high reproductive skew should
	[37]; Poethke &	success and may be a risk avoidance	levels of resources; high variance	necessary resources to pass the	increase at high elevations if they
	Liebig 2008 [38]	mechanism	favours solitary individuals or	threshold for reproduction	have a higher variance in resources
			groups with high reproductive		
			skew		

[able 1. (Continued.)

material, figure S5 shows the distributions of solitary, intermediate and highly social species projected onto this map.

Occurrences of the bee species present in Switzerland were obtained from the CSCF. As a measure of the colder niche edge, we calculated the niche extremes (10th percentile) as the number of days above 16°C for the sites where each species was found. We preferred this measure to a minimal value as it reduces the effect of outlier values (e.g. from georeference errors).

#### (b) Life-history traits

We collected information from the literature on social structure and egg-to-adult development times. For species with more than one recorded observation, all values were recorded, and the mean value for egg-to-adult development time was used for the aforementioned analyses. These data and supplemental references are presented in the electronic supplementary material, table S1. For the distributional analysis, we excluded Apis mellifera because it is an agricultural species bred and maintained across a wide range of habitats. We also excluded species that have evolved a parasitic life history because their presence is highly dependent on the presence of a suitable host species and they have evolved a unique behavioural repertoire that is not appropriately characterized as solitary or eusocial. The remaining focal species were categorized into three groups: solitary, intermediate social and highly social, where 'intermediate social' species are species with low differentiation between queen and worker castes, and 'highly social' species have easily distinguishable queen-worker dimorphism. We analysed the relationship between social behaviour and the number of foraging days at the niche's edge using a pGLS regression calculated with the 'caper' package in the R environment [17,41].

Phylogenetic relationships were inferred as in [42]. This tree was constructed using a super-matrix approach comprising 20 genes and over 17 000 aligned nucleotide sites, and included more than 1300 species.

#### (c) Ecological modelling

We have hypothesized that differences in development time (including required foraging time) drive the observed distribution of solitary, intermediate and highly social species across altitudes. The data demonstrate that highly social species have shorter development times than intermediate social and solitary species, and that the variance in development time is greater in solitary than in social species.

We assume required development time (with foraging) across species within each of solitary, intermediate and highly social levels to be normally distributed, with means and variances differing across each social form. Let  $T_S$ ,  $T_I$  and  $T_H$  be random variables of required development time (with foraging) for species of sociality levels solitary, intermediate and high, respectively. If we further assume that development time and required foraging time are independent for species within a sociality level, then the data suggest the following rough distributions (electronic supplementary material, figure S6):

$$\begin{split} T_{\rm S} &\sim \mathcal{N}(\mu_{\rm S}, \, \sigma_{\rm S}^2) = \mathcal{N}(102, \, 28^2); \\ T_{\rm I} &\sim \mathcal{N}(\mu_{\rm I}, \, \sigma_{\rm I}^2) = \mathcal{N}(102, \, 12^2); \\ T_{\rm H} &\sim \mathcal{N}(\mu_{\rm H}, \, \sigma_{\rm H}^2) = \mathcal{N}(71, \, 12^2). \end{split}$$

The results turn out to be robust to large changes in the parameters, as long as the qualitative conditions that  $\mu_{\rm H} \ll \mu_{\rm S} \approx \mu_{\rm I}$  and  $\sigma_{\rm I} \approx \sigma_{\rm H} \ll \sigma_{\rm S}$  hold with sufficient strength (see electronic supplementary material, figure S7 for examples of robustness checks). It is important to note that the data on development time primarily come from studies of species reared in laboratory conditions where sufficient time was provided for

7

the completion of a reproductive cycle, thus guarding against biases in our estimates.

The number of foraging days across altitudes follows a roughly linear trend (electronic supplementary material, figure S2). If a is altitude in metres and F(a) the number of foraging days at a, then the data suggest

$$F(a) = 170\left(1 - \frac{a}{3000}\right).$$

The proportion of species *i* that can survive at altitude *a*, denoted  $p_i(a)$ , is then

$$p_i(a) = \Phi\left(\frac{F(a) - \mu_i}{\sigma_i}\right),$$

where  $\Phi$  is the cumulative distribution function of the standard normal distribution. Ignoring the influence of brood size and other factors, we report in figure 4, for each altitude, the relative proportions of the three sociality levels; for sociality level *S*, for example, this is  $p_{\rm S}(a) / [p_{\rm S}(a) + p_{\rm H}(a) + p_{\rm H}(a)]$ .

## References

- Hoiss B, Krauss J, Potts SG, Roberts S, Steffan-Dewenter I. 2012 Altitude acts as an environmental filter on phylogenetic composition, traits and diversity in bee communities. *Proc. R. Soc. B* 279, 4447–4456. (doi:10.1098/rspb.2012.1581)
- Kaspari M, Vargo EL. 1995 Colony size as a buffer against seasonality: Bergmann's rule in social insects. *Am. Nat.* 145, 610–632. (doi:10.1086/285758)
- Avilés L. 1997 Causes and consequences of cooperation and permanent-sociality in spiders. In *The evolution of social behavior in insects and arachnids* (eds JC Choe, BJ Crespi), pp. 476–498. Cambridge, UK: Cambridge University Press.
- Purcell J. 2011 Geographic patterns in the distribution of social systems in terrestrial arthropods. *Biol. Rev. Camb. Philos. Soc.* 86, 475–491. (doi:10.1111/j.1469-185X.2010.00156.x)
- Avilés L, Agnarsson I, Salazar PA, Purcell J, Iturralde G, Yip EC, Powers KS, Bukowski TC. 2007 Altitudinal patterns of spider sociality and the biology of a new midelevation social *Anelosimus* species in Ecuador. *Am. Nat.* **170**, 783–792. (doi:10.1086/521965)
- Purcell J, Avilés L. 2007 Smaller colonies and more solitary living mark higher elevation populations of a social spider. *J. Anim. Ecol.* **76**, 590–597. (doi:10. 1111/j.1365-2656.2007.01228.x)
- Yanega D. 1988 Social plasticity and earlydiapausing females in a primitively social bee. *Proc. Natl Acad. Sci. USA* 85, 4374–4377. (doi:10.1073/ pnas.85.12.4374)
- Packer L. 1990 Solitary and eusocial nests in a population of *Augochlorella striata* (Provancher) (Hymenoptera, Halictidae) at the northern edge of its range. *Behav. Ecol. Sociobiol.* 27, 339–344. (doi:10.1007/BF00164004)
- Cronin AL, Hirata M. 2003 Social polymorphism in the sweat bee *Lasioglossum (Evylaeus) baleicum* (Cockerell) (Hymenoptera, Halictidae) in Hokkaido, northern Japan. *Insect. Soc.* 50, 379–386. (doi:10. 1007/s00040-003-0693-1)

- Sakagami SF, Munakata M. 1972 Distribution and bionomics of a transpalaeartic eusocial halictine bee, *Lasioglossum (Evylaeus) calceatum*, in northern Japan, with reference to its solitary life cycle at high altitude. *J. Fac. Sci. Hokkaido Univ. Ser. 6 Zool.* 18, 411.
- Fucini S, Di Bona V, Mola F, Piccaluga C, Lorenzi MC. 2009 Social wasps without workers: geographic variation of caste expression in the paper wasp *Polistes biglumis. Insect. Soc.* 56, 347–358. (doi:10. 1007/s00040-009-0030-4)
- Jones T, Riechert S, Dalrymple S, Parker P. 2007 Fostering model explains variation in levels of sociality in a spider system. *Anim. Behav.* 73, 195–204. (doi:10.1016/j.anbehav.2006.06.006)
- Laverty TM, Plowright RC. 1985 Comparative bionomics of temperate and tropical bumble bees with special reference to *Bombus ephippiatus* (Hymenoptera: Apidae). *Can. Entomol.* **117**, 467–474. (doi:10.4039/Ent117467-4)
- Dillon ME, Frazier MR, Dudley R. 2006 Into thin air: physiology and evolution of alpine insects. *Integr. Comp. Biol.* 46, 49–61. (doi:10.1093/icb/icj007)
- Hunt JH, Amdam GV. 2005 Bivoltinism as an antecedent to eusociality in the paper wasp genus Polistes. *Science* **308**, 264–267. (doi:10.1126/ science.1109724)
- Hunt JH. 2012 A conceptual model for the origin of worker behaviour and adaptation of eusociality. *J. Evol. Biol.* 25, 1–19. (doi:10.1111/j.1420-9101. 2011.02421.x)
- 17. Orme D. 2012 *The caper package: comparative analysis of phylogenetics and evolution in R.* See http://cran.r-project.org/web/packages/caper.
- Couvillon MJ, Fitzpatrick G, Dornhaus A. 2010 Ambient air temperature does not predict whether small or large workers forage in bumble bees (*Bombus impatiens*). *Psyche: J. Entomol.* 2010, 1–8. (doi:10.1155/2010/536430)
- Plateaux-Quenu C, Plateaux L, Packer L. 2000 Population-typical behaviours are retained when eusocial and non-eusocial forms of *Evylaeus albipes*

Acknowledgements. We thank Wenfei Tong for illustrations, L. Keller for hosting S.D.K. in his laboratory throughout the development of this project, and J. D. Crall, B. A. Souza de Medeiros and members of the Pierce and Chapuisat laboratories for helpful discussion. We also thank the Swiss Center for Fauna Cartography for providing bee distribution data. Funding statement. S.D.K. was supported by two Putnam Expedition Grants from the Harvard Museum of Comparative Zoology, a John Templeton Foundation FQEB Prize Fellowship, and a USDA NIFA post-doctoral fellowship. M.C. and J.P. were supported by grants 31003A-125306 and 31003A-146641 from the Swiss National Science Foundation. L.P. was supported by The Danish Council for Independent Research grant 12-126430. N.E.P. and S.D.K. were supported by NSF SES-0750480 and NSF IOS-1257543. The authors declare no competing financial interests. S.D.K. and L.P. conceived and designed the project, analysed the data, and drafted the manuscript. C.V. and M.A.N. formulated the ecological model, analysed the results, and contributed to the drafting and revising of the manuscript. J.P. developed the table, and contributed to the drafting and revising of the manuscript. M.C. and N.E.P. participated in project design and data interpretation, and in the drafting and revising of the manuscript.

> (F.) (Hymenoptera, Halictidae) are reared simultaneously in the laboratory. *Insect. Soc.* 47, 263–270. (doi:10.1007/PL00001713)

- Lorenzi MC, Turillazzi S. 1986 Behavioural and ecological adaptations to the high mountain environment of *Polistes biglumis* bimaculatus. *Ecol. Entomol.* **11**, 199–204. (doi:10.1111/j.1365-2311. 1986.tb00295.x)
- Field J, Paxton RJ, Soro A, Bridge C. 2010 Cryptic plasticity underlies a major evolutionary transition. *Curr. Biol.* 22, 2028–2031. (doi:10.1016/j. cub.2010.10.020)
- Soucy SL, Danforth BN. 2002 Phylogeography of the socially polymorphic sweat bee *Halictus rubicundus* (Hymenoptera: Halictidae). *Evolution* 56, 330–341. (doi:10.1111/j.0014-3820.2002.tb01343.x)
- Janzen DH. 1967 Why mountain passes are higher in the tropics. *Am. Nat.* **101**, 233–249. (doi:10. 1086/282487)
- Ghalambor CK, Huey RB, Martin PR, Tewksbury JJ, Wang G. 2006 Are mountain passes higher in the tropics? Janzen's hypothesis revisited. *Integr. Comp. Biol.* 46, 5–17. (doi:10.1093/icb/icj003)
- 25. Heinrich B. 1979 *Bumblebee economics*. Cambridge, MA: Harvard University Press.
- O'Donnell S, Foster RL. 2001 Thresholds of response in nest thermoregulation by worker bumble bees, *Bombus bifarius nearcticus* (Hymenoptera: Apidae). *Ethology* **107**, 387–399. (doi:10.1046/j.1439-0310. 2001.00668.x)
- Jeanson R, Fewell JH, Gorelick R, Bertram SM. 2007 Emergence of increased division of labor as a function of group size. *Behav. Ecol. Sociobiol.* 62, 289–298. (doi:10.1007/s00265-007-0464-5)
- 28. Seger J. 1987 What is bet-hedging? Oxford Surv. Evol. Biol. 4, 182–211.
- Rubenstein DR. 2011 Spatiotemporal environmental variation, risk aversion, and the evolution of cooperative breeding as a bet-hedging strategy. *Proc. Natl Acad. Sci. USA* **108**, 10 816–10 822. (doi:10.1073/pnas.1100303108)

- Gadagkar R. 1990 Evolution of eusociality: the advantage of assured fitness returns. *Phil. Trans. R. Soc. Lond. B* 329, 17–25. (doi:10.1098/ rstb.1990.0146)
- Queller D. 1994 Extended parental care and the origin of eusociality. *Proc. R. Soc. Lond. B* 256, 105–111. (doi:10.1098/rspb. 1994.0056)
- Yanega D. 1997 Demography and sociality in halictine bees (Hymenoptera: Halictidae). In *The evolution of social behavior in insects and arachnids* (eds JC Choe, BJ Crespi), pp. 293–315. Cambridge, UK: Cambridge University Press.
- Strassmann JE, Queller DC. 1989 Ecological determinants of social evolution. In *The genetics* of social evolution (eds MD Breed, RE Page), pp. 81–101. CO: Westview Press.

- Bull NJ, Schwarz MP. 1996 The habitat saturation hypothesis and sociality in an allodapine bee: cooperative nesting is not 'making the best of a bad situation'. *Behav. Ecol. Sociobiol.* **39**, 267–274. (doi:10.1007/s002650050289)
- Seger J, Brockmann HJ. 1987 What is bet-hedging? In Oxford surveys in evolutionary biology, vol. 4 (eds PH Harvey, L Partridge), pp. 182–211. Oxford, UK: Oxford University Press.
- Caraco T, Uetz GW, Gillespie RG, Giraldeau L-A. 1995 Resource consumption variance within and among individuals: on coloniality in spiders. *Ecology* 76, 196–205. (doi:10.2307/1940641)
- Uetz GW. 1996 Risk sensitivity and the paradox of colonial web-building in spiders. *Integr. Comp. Biol.* 36, 459–470. (doi:10.1093/icb/36.4.459)
- 38. Poethke H, Liebig J. 2008 Risk-sensitive foraging and the evolution of cooperative breeding and

reproductive skew. *BMC Ecol.* **8**, 2. (doi:10.1186/ 1472-6785-8-2)

- Parmesan C. 2006 Ecological and evolutionary responses to recent climate change. *Annu. Rev. Ecol. Evol.* **37**, 637–669. (doi:10.1146/annurev.ecolsys. 37.091305.110100)
- Zimmermann NE, Kienast F. 1999 Predictive mapping of alpine grasslands in Switzerland: species versus community approach. *J. Vegetat. Sci.* 10, 469–482. (doi:10.2307/3237182)
- R Development Core Team. 2011 R: A Language and environment for statistical computing. Vienna, Austria: R Foundation for Statistical Computing.
- 42. Hedtke S, Patiny S, Danforth BN. 2013 The bee tree of life: a supermatrix approach to apoid phylogeny and biogeography. *BMC Evol. Biol.* **13**, 138. (doi:10. 1186/1471-2148-13-138)