UC Berkeley

UC Berkeley Previously Published Works

Title

Measurement of K*(892)± production in inelastic pp collisions at the LHC

Permalink

https://escholarship.org/uc/item/47s381qk

Authors

Acharya, S

Adamová, D

Adler, A

<u>et al.</u>

Publication Date

2022-05-01

DOI

10.1016/j.physletb.2022.137013

Peer reviewed

ELSEVIER

Contents lists available at ScienceDirect

Physics Letters B

www.elsevier.com/locate/physletb



Measurement of $K^*(892)^{\pm}$ production in inelastic pp collisions at the LHC



ALICE Collaboration*

ARTICLE INFO

Article history:
Received 27 May 2021
Received in revised form 27 February 2022
Accepted 9 March 2022
Available online 16 March 2022
Editor: M. Doser

ABSTRACT

The first results on $K^*(892)^\pm$ resonance production in inelastic pp collisions at LHC energies of $\sqrt{s}=5.02$, 8, and 13 TeV are presented. The $K^*(892)^\pm$ has been reconstructed via its hadronic decay channel $K^*(892)^\pm \to K_S^0 + \pi^\pm$ with the ALICE detector. Measurements of transverse momentum distributions, p_T -integrated yields, and mean transverse momenta for charged $K^*(892)$ are found to be consistent with previous ALICE measurements for neutral $K^*(892)$ within uncertainties. For $p_T > 1$ GeV/c the $K^*(892)^\pm$ transverse momentum spectra become harder with increasing centre-of-mass energy from 5.02 to 13 TeV, similar to what previously observed for charged kaons and pions. For $p_T < 1$ GeV/c the $K^*(892)^\pm$ yield does not evolve significantly and the abundance of $K^*(892)^\pm$ relative to K is rather independent of the collision energy. The transverse momentum spectra, measured for $K^*(892)^\pm$ at midrapidity in the interval $0 < p_T < 15$ GeV/c, are not well described by predictions of different versions of PYTHIA 6, PYTHIA 8 and EPOS-LHC event generators. These generators reproduce the measured p_T -integrated $K^{*\pm}/K$ ratios and describe well the momentum dependence for $p_T < 2$ GeV/c.

© 2022 European Organization for Nuclear Research. Published by Elsevier B.V. This is an open access article under the CC BY license (http://creativecommons.org/licenses/by/4.0/). Funded by SCOAP³.

1. Introduction

Measurements of identified hadron production in high-energy proton-proton interactions provide key observables to characterize the global properties of the collisions. Particle production at high collider energies originates from the interplay of perturbative (hard) and non-perturbative (soft) Quantum Chromodynamic (QCD) processes. Soft scattering processes and parton shower hadronization dominate the bulk of particle production at low transverse momenta and can only be modeled phenomenologically.

At the Large Hadron Collider (LHC) [1], the small Bjorken x regime is probed and contributions from hard-scattering processes are more relevant with increasing centre-of-mass energy. This produces a hardening of the transverse momentum spectra, as already observed in Refs. [2,3]. Measurements of strange hadrons such as the $K^*(892)$ vector meson at different collision energies allow for testing and tuning perturbative QCD and low-transverse momentum phenomenological calculations [4–6], including strangeness production.

In the following, K^{*0} denotes $K^*(892)^0$ and $\overline{K^*(892)^0}$, $K^{*\pm}$ stands for $K^*(892)^+$ and $K^*(892)^-$, while K^* indicates K^{*0} and $K^{*\pm}$.

In heavy-ion collisions, due to their short lifetimes comparable with the lifetime of the hadronic phase of the system [7], resonances such as K^* ($\tau \approx 4$ fm/c) are sensitive probes of the dynamical evolution of the fireball. Re-scattering and regeneration in the hadron gas may change the number of resonances reconstructed via the hadronic decay channels compared to those predicted by thermal models at the chemical freeze-out, i.e. when the inelastic interactions stop. The K* vector meson and its corresponding ground state, the K, have an identical quark content. They differ only in mass, lifetime and relative orientation of their quark spins. Therefore, the K*/K ratio is an ideal observable to study the K* properties and the freeze-out conditions in relativistic heavy-ion collisions. The integrated yield ratio K*0/K exhibits a suppression with respect to pp collisions, which increases with the centrality of the collisions [8-11]. This could be explained as due to the dominance of re-scattering effects of K*0 decay products over regeneration processes in the hadronic phase of the collisions.

Hints of the suppression of K^{*0}/K were observed also in high-multiplicity p-Pb and pp collisions [12–14] at LHC energies, suggesting the possible presence of re-scattering effects and thus of a hadronic phase with a short but finite lifetime in small collision systems. The observed multiplicity-dependent suppression should therefore be validated by measurements with an increased precision. This is particularly important for small systems such as pp and p-Pb because the K^{*0}/K ratios, measured in the highest and lowest multiplicity event classes differ by less than 2σ [12–14], with the largest uncertainty in the ra-

^{*} E-mail address: alice-publications@cern.ch.

tio being relative to the K^{*0} yield measurement. In this work, the K^*/K ratio is studied with increased precision by measuring the production yield of $K^{*\pm}$ in pp collisions with the ALICE detector [15]. The production of charged and neutral K^* vector mesons is expected to be comparable. Indeed, they have a similar quark composition, $K^*(892)^+ = (u\overline{s})$, $K^*(892)^0 = (d\overline{s})$, $K^*(892)^- = (\overline{u}s)$ and $\overline{K^*(892)^0} = (\overline{d}s)$, and their masses differ by about $0.004~{\rm GeV}/c^2$, being $M(K^{*\pm}) = 0.89166 \pm 0.0026~{\rm GeV}/c^2$ [16] and $M(K^{*0}) = 0.89581 \pm 0.0019~{\rm GeV}/c^2$ [16]. At LHC energies, the measurement of the $K^{*\pm}$ and K^{*0} strange vector mesons is quite challenging. These are reconstructed via their hadronic decay into a charged pion and a kaon: a neutral kaon for $K^{*\pm}$ and a charged kaon for K^{*0} . Because of the different strategies used for their identification in ALICE, K_S^0 are measured with a lower systematic uncertainty than charged kaons [3,13].

In this paper, transverse momentum (p_T) distributions of $K^{*\pm}$ resonances at midrapidity (|y| < 0.5) are presented for the first time for inelastic pp collisions at the LHC. The evolution of the p_T distributions with the energy was investigated by studying pp collisions at the centre-of-mass energies of $\sqrt{s} = 5.02$, 8, and 13 TeV. The similarity of the charged and neutral K^* production was checked by comparing $K^{*\pm}$ results with existing K^{*0} measurements at the same collision energy [3,11,17]. These measurements are a useful probe of strangeness production and provide input to tune Monte Carlo event generators such as PYTHIA and EPOS-LHC [4–6] as a function of collision energy. Furthermore, the measurements in inelastic pp collisions at $\sqrt{s} = 5.02$, 8, and 13 TeV reported in this paper serve as reference data to study nuclear effects in p-Pb and Pb-Pb collisions.

The paper is organized as follows. In Sec. 2 the ALICE experimental setup is described, focusing on the detectors employed in the analysis presented here. Details on the event, track and particle identification as well as on the corrections applied to the measured raw yields and estimation of systematic uncertainties are discussed in Sec. 3. In Sec. 4, the results on the production of $K^{*\pm}$ resonances are shown. These include the transverse momentum spectra, the mean transverse momenta, the per-event p_T -integrated particle yields and the $K^{*\pm}/K = (K^{*+} + K^{*-})/(K^{+} + K^{-})$ ratio as a function of the collision energy. All these observables are compared with similar results for K^{*0} . The comparison of the p_T spectra with different event generator (PYTHIA6, PYTHIA8 and EPOS-LHC) predictions is also presented. In Sec. 5 results are summarized and conclusions are drawn.

2. Experimental setup

A detailed description of the ALICE detector and its performance can be found in Refs. [15,18]. The sub-detectors used for the analysis presented in this paper are the Inner Tracking System (ITS) [15], the Time Projection Chamber (TPC) [19], and the V0 detectors [20]. All tracking detectors are positioned in a solenoidal magnetic field $B = 0.5\ T$ parallel to the LHC beam axis.

Charged particle tracks are reconstructed by the ITS and the TPC. The ITS is the innermost barrel detector consisting of six cylindrical layers of high-resolution silicon tracking detectors. The innermost layers consist of two arrays of hybrid Silicon Pixel Detectors (SPD) located at an average radial distance r of 3.9 and 7.6 cm from the beam axis and covering $|\eta| < 2.0$ and $|\eta| < 1.4$, respectively. The SPD is used to reconstruct the primary vertex (PV) of the collisions, which is found as a space point to which the maximum number of tracklets (track segments defined by pairs of points, one point in each SPD layer) converges. The outer layers of the ITS are composed of two layers of silicon drift and two layers of silicon strip detectors, with the outermost layer positioned at r=43 cm. The TPC is the main tracking device of ALICE. It is a large volume (90 m³) cylindrical drift chamber with

Table 1 Number of minimum bias events after event selection (N_{MB}), integrated luminosity (\mathcal{L}_{int}), the trigger selection efficiency (ε_{trig}), and the primary vertex reconstruction efficiency (ε_{vertex}) for the analyzed data sets. The uncertainty on ε_{vertex} is lower than 0.1%.

\sqrt{s} (TeV)	N _{MB} (10 ⁷)	\mathcal{L}_{int} (nb^{-1})	$arepsilon_{trig}$	$\varepsilon_{ m vertex}$
5.02	10.87	2.12 ± 0.05	0.757 ± 0.019	0.958
8.0	6.99	1.25 ± 0.03	0.772 ± 0.021	0.972
13.0	5.32	0.92 ± 0.02	0.745 ± 0.019	0.931

radial and longitudinal dimension of about 85 < r < 250 cm and -250 < z < 250 cm, respectively, covering for full-length tracks a pseudorapidity range of $|\eta| < 0.9$ over the full azimuth. The endcaps of the TPC are equipped with multiwire proportional chambers segmented radially into pad rows. Together with the measurement of the drift time, the TPC provides three dimensional space point information, with up to 159 samples per track. The resolution on the position is $1100-800~\mu m$ on the transverse plane and $1250-1100~\mu m$ along z. Charged tracks originating from the primary vertex can be reconstructed down to $p_T \approx 0.1~\text{GeV/}c$ [18]. The TPC enables charged particle identification (PID) via the measurement of the specific ionization energy loss (dE/dx) with a resolution of about 5.2% [18] at low transverse momentum. A separation between π -K and K-p at the level of two standard deviations is possible for $p_T < 0.8~\text{GeV/}c$ and 1.6~GeV/c, respectively.

The V0 detectors are two forward scintillator hodoscopes employed for triggering and beam background suppression. They are placed along the beam axis on each side of the nominal interaction point (IP) at z=340 cm and z=-90 cm, covering the pseudorapidity regions $2.8 < \eta < 5.1$ (V0A) and $-3.7 < \eta < -1.7$ (V0C), respectively.

The pp data at \sqrt{s} =5.02 and 13 TeV used in this paper were collected in 2015 while data at \sqrt{s} =8 TeV were collected in 2012. The data were collected with a minimum bias trigger requiring a hit in both V0 detectors, in coincidence with the arrival of proton bunches from both beam directions.

The analyzed data are low pile-up samples in which the average number of interactions per bunch crossing are $\mu=0.019\pm0.009$, 0.02 ± 0.01 and 0.068 ± 0.003 for collisions at $\sqrt{s}=5.02$, 8, and 13 TeV, respectively. Contamination from beam-gas events is removed offline by using timing information from the V0 detector, which has a time resolution better than 1 ns. The events in which pile-up or beam-gas interaction occurred are also rejected by exploiting the correlation between the number of SPD hits and the number of SPD tracklets, as discussed in detail in Ref. [18].

The events selected from the analysis are required to have a reconstructed primary vertex with its position along the beam axis being within 10 cm with respect to the nominal interaction point (the centre of the ALICE barrel). The events containing more than one reconstructed vertex are tagged as pile-up occurring within the same bunch crossing and discarded for the analysis.

The size of the analyzed samples after selection and the corresponding pp integrated luminosities are given in Table 1. In the same table, the primary vertex reconstruction efficiency $\varepsilon_{\text{vertex}}$ and the trigger selection efficiency $\varepsilon_{\text{trig}}$ are also reported. For each energy, the $\varepsilon_{\text{trig}}$ value, mainly defined by the charged particle multiplicity of the collision, is the ratio between the V0-triggered cross section [21–23] and the inelastic cross section [24] and the $\varepsilon_{\text{vertex}}$ is the fraction of V0-triggered events for which a primary vertex is reconstructed.

3. Data analysis

The $K^*(892)^\pm$ is a short-lived particle and its decay vertex cannot be distinguished from the primary collision vertex. It is reconstructed in ALICE via its main decay channel $K^{*\pm} \rightarrow K_c^0 + \pi^\pm$,

Table 2

The selection criteria parameters for $K_{\rm S}^0$ candidates. DCA stands for distance of closest approach, PV means primary vertex, $\theta_{\rm PA}$ is the pointing angle, $Lm_{K_{\rm S}^0}/p$ is the proper lifetime. The competing V⁰ rejection window is 1.1157 \pm 0.0043 GeV/ c^2 while for the mass of the $\pi^+\pi^-$ pairs the window is $\left|m_{K_{\rm S}^0}-m_{\pi^+\pi^-}\right|<4\sigma_{mK_{\rm S}^0}$.

${ m K}^0_{ m S}$ selection criteria	Value
Pion dE/dx (σ)	< 5
DCA of daughter to PV (cm/c)	> 0.06
DCA between daughters (σ)	< 1
Cosine of θ_{PA}	> 0.97
V ⁰ radius (cm)	> 0.5
Proper lifetime $Lm_{K_s^0}/p$ (cm)	< 20
Competing V^0 rejection window (GeV/ c^2)	± 0.0043
Mass K_S^0 window (σ)	± 4
Rapidity $ y $	< 0.8

which has a branching ratio (B.R.) of (33.3 \pm 0.003)% [16], taking into account the B.R. of $K^{*\pm} \to K^0 + \pi^\pm$ decay and the probability of K^0 to be into a K^0_S state. The K^0_S is reconstructed by exploiting its characteristic weak decay topology ($K^0_S \to \pi^+ + \pi^-$) into two oppositely charged particles (V^0 topology) with branching ratio (69.2 \pm 0.05)% [16].

3.1. Pion and K_s^0 selection

Particle identification for charged pions originating from the primary and secondary vertices ("primary and secondary pions") is applied on a sample of high-quality tracks reconstructed with the TPC and the ITS. Informations from ITS are required only for primary tracks. The primary and secondary tracks reconstructed with the TPC are required to have crossed at least 70 readout rows out of a maximum 159. They are also requested to avoid large gaps in the number of expected tracking points in the radial direction. This is achieved by ensuring that the number of clusters expected, based on the reconstructed trajectory and the measurements in neighboring TPC pad rows, do not differ by more than 20%. Particles are required to have $p_T > 0.15 \text{ GeV/}c$ and to be located in the pseudorapidity range $|\eta|$ < 0.8 to avoid edge effects in the TPC acceptance. Furthermore, tracks of particles possibly originating from weak decays of pions and kaons are rejected when a kink in the track is observed [18]. Primary tracks are required to be associated with at least one cluster in the SPD and the goodness-of-fit values χ^2 per cluster of the track fit in the ITS and in TPC are restricted in order to select high-quality tracks. Primary tracks are required to have a distance of closest approach (DCA) to the primary vertex lower than 2 cm along the beam axis and 7σ in the transverse plane, where $\sigma = (0.0015 + 0.0050 \ p_T^{-1.1})$ cm with p_T in units of GeV/c. Secondary tracks are required to have a DCA to the primary vertex larger than 0.06 cm. Selected pion candidates are identified by requiring that the specific ionization energy loss dE/dx measured in the TPC lies within n standard deviations (σ_{TPC}) from the specific energy loss expected for pions, with n equal to 3 or 5 for primary and secondary pions, respectively.

The selection criteria used for the K_S^0 reconstruction are listed in Table 2. Candidates K_S^0 are in the rapidity range |y| < 0.8. The distance of closest approach between positively and negatively charged tracks is required to be smaller than one standard deviation with respect to the ideal value of zero and the cosine of the pointing angle (θ_{PA}) , which corresponds to the angle between the V^0 momentum and the line connecting the secondary to the primary vertex, is required to be larger than 0.97. Only those V^0 candidates located at a radial distance larger than 0.5 cm $(V^0$ radius) are used in this analysis. Competing V^0 rejection is also applied: the V^0 mass is recalculated assuming that one of

the pions is a (anti-)proton, and the V⁰ candidates (about 2%) are rejected if their mass is compatible with the Λ mass within \pm 0.0043 GeV/ c^2 , which is about three times the typical mass resolution for the reconstructed Λ in ALICE [25]. In addition, $K_{\rm S}^0$ candidates with a proper lifetime larger than 20 cm/c are rejected to remove combinatorial background from interactions with the detector material. The proper lifetime is estimated as $Lm_{\rm K_{\rm S}^0}/p$, where L is the linear (3D) distance between the primary vertex and the V⁰ decay vertex, p is the total momentum of $K_{\rm S}^0$, and $m_{\rm K_{\rm S}^0}$ = 0.497611 GeV/ c^2 is the nominal $K_{\rm S}^0$ mass [16]. Finally, the invariant mass of $\pi^+\pi^-$ pairs is required to be compatible with the nominal $K_{\rm S}^0$ rest mass within $\pm 4\sigma_{m\rm K_{\rm S}^0}$, with the $K_{\rm S}^0$ mass resolution value increasing smoothly with the transverse momentum, from $\approx 3.5 \times 10^{-3}~{\rm GeV}/c^2$ at $p_{\rm T} \approx 0~{\rm to} \approx 6.2 \times 10^{-3}~{\rm GeV}/c^2$ at $p_{\rm T} = 10~{\rm GeV}/c$.

ALICE has measured K^{*0} exploiting its decay into $K^{\pm} + \pi^{\mp}$ [3,9–12,17,26], with pions and kaons reconstructed as primary particles and identified using energy loss and time-of-flight measurements. The crucial difference in the $K^{*\pm}$ and K^{*0} reconstruction is the charged and neutral kaon identification. In particular, the neutral kaon reconstruction efficiency is larger for $p_T < 0.2$ GeV/c and for $p_T > 2$ GeV/c. At low p_T , primary charged kaon detection depends on the tracking efficiency with a threshold of about 0.1 GeV/c, whereas at high p_T the larger efficiency in neutral kaon reconstruction is mainly connected to a loose charged particle selection based on the expected specific energy loss.

3.2. Signal extraction

The raw yield of the $K^{*\pm}$ is extracted from the same-event $K_S^0\pi^\pm$ invariant mass distribution in different p_T intervals between 0 and 15 GeV/c. The nominal mass value [16] is assigned to the K_S^0 when the $K_S^0\pi^\pm$ invariant mass is estimated. The shape of the uncorrelated background is estimated using the invariant mass distribution of $K_S^0\pi^\pm$ pairs selected from different events (event mixing method). To avoid any mismatch due to different acceptances and to ensure a similar event structure, particles from events with similar vertex positions along z ($\Delta z < 1$ cm) and track multiplicities n ($\Delta n < 5$) are mixed. To reduce statistical uncertainties each event is mixed with 9 others. The mixed-event distribution is then normalized to the same-event distribution in the mass region $1.1 < M_{K_0^0\pi^\pm} < 1.2$ GeV/ c^2 and subtracted from the same-event distribution in each p_T bin. The mixed-event background normalization range is varied for the study of systematic uncertainties.

The $K_S^0\pi^\pm$ invariant mass distributions in different p_T ranges obtained for the different collision energies are shown in the left panels of Fig. 1. Similar to previous K^{*0} analyses [3,9–12,17,26] the uncorrelated mixed-event background is subtracted from the same-event invariant mass distribution. The resulting distributions exhibit a characteristic peak on top of a residual background, as reported in the right panels of Fig. 1. The latter is due to the presence of correlated pairs from jets, multi-body decays of heavier particles and misreconstructed resonance decays. The resulting distribution is fitted with a combination of the non-relativistic Breit-Wigner function to describe the signal peak and a F_{BG} function to describe the residual background.

The fit, based on the minimization of the χ^2 , was performed according to the following expression:

$$\frac{dN}{dM_{\rm K_S^0\pi^\pm}} = \frac{C}{2\pi} \frac{\Gamma_0}{\left(M_{\rm K_S^0\pi^\pm} - M_0\right)^2 + \frac{\Gamma_0^2}{4}} + F_{BG}\left(M_{\rm K_S^0\pi^\pm}\right) \tag{1}$$

where M_0 and Γ_0 are the mass and the width of the $K^{*\pm}$ [16]. The C parameter is the integral of the peak function from 0 to ∞ . The detector mass resolution for the reconstruction of $K^{*\pm}$ is negligible

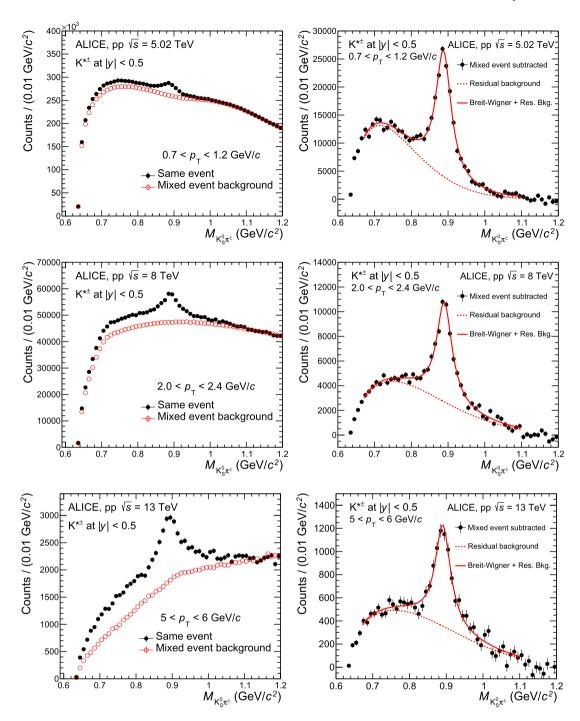


Fig. 1. (Left panels) The $K_S^0\pi^\pm$ invariant mass distributions at |y| < 0.5 in pp collisions at $\sqrt{s} = 5.02$, 8, and 13 TeV. The background shape estimated by the event-mixing technique is shown with empty red circles. Statistical uncertainties are shown with error bars. (Right panels) The $K_S^0\pi^\pm$ invariant mass distributions in pp collisions at $\sqrt{s} = 5.02$, 8, and 13 TeV after background subtraction. The solid red curve is the result of the fit with Eq. (1); the dashed red line describes the residual background distribution given by Eq. (2). Statistical uncertainties are shown with error bars.

compared to its natural width, Γ_0 = (0.0508 \pm 0.0009) GeV/ c^2 [16], and it is therefore not included in the peak model. The mass and width of $K^{*\pm}$ were found to be compatible with the values reported in [16]. For the measurement of the yields, the width of $K^{*\pm}$ was fixed to its natural value. Fits were performed with the width kept as a free parameter or fixed at 0.0517 or 0.0499 GeV/ c^2 to estimate the systematic uncertainty.

The shape of the correlated background in the invariant mass distribution of $K^0_S\pi^\pm$ pairs is studied using the same samples of simulated events described in Sect. 3.3 that were used to estimate the Acceptance×Efficiency corrections. The produced particles and

their decay products are propagated through the ALICE detector using GEANT3 [27]. Invariant mass distributions for $K_S^0\pi^+$ and $K_S^0\pi^-$ pairs are accumulated after applying the same event, track and particle identification selections as in data. The study shows that after subtracting the combinatorial background, the remaining background has a smooth dependence on mass. It is well described by the following function, already used in Refs. [28,29]:

$$F_{BG}\left(M_{K_{S}^{0}}\pi^{\pm}\right) = \left[M_{K_{S}^{0}\pi^{\pm}} - \left(m_{\pi^{\pm}} + m_{K_{S}^{0}}\right)\right]^{n} \times \exp\left(a + bM_{K_{S}^{0}\pi^{\pm}} + cM_{K_{S}^{0}\pi^{\pm}}^{2}\right)$$
(2)

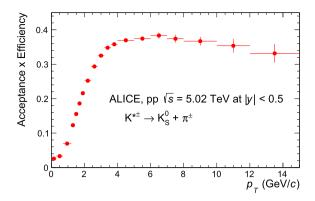


Fig. 2. Acceptance×Efficiency as a function of p_T for $K^{*\pm}$ mesons, detected by their decay to $K_S^0+\pi^\pm$, with K_S^0 reconstructed by their decay to $\pi^++\pi^-$. The $K_S^0\to\pi^++\pi^-$ branching ratio is included in the efficiency estimation. Statistical uncertainties are shown with error bars.

where n, a, b, and c are fit parameters and m_{π^\pm} and $m_{K^0_S}$ are the pion and K^0_S masses [16]. Examples of these fits for different p_T intervals and different pp collision energies are shown in the right panels of Fig. 1. The typical fitting interval was $0.66 < M_{K^0_S \pi^\pm} < 1.1 \text{ GeV}/c^2$.

The $K^{*\pm}$ raw yield $(N_{\rm raw})$ is determined by integrating the combinatorial background-subtracted invariant mass distribution over the interval 0.79–0.99 GeV/ c^2 , subtracting the integral of the residual background fit function over the same range, and correcting the result to account for the yield outside that range. The yield in the tails is estimated by integrating the non-relativistic Breit-Wigner function from $m_{\pi^\pm}+m_{K^0_5}$ to 0.79 GeV/ c^2 and from 0.99 GeV/ c^2 to infinity. This correction to the total yield is about 13%. As an alternative used to estimate the systematic uncertainties, the $K^{*\pm}$ yield is also obtained by integrating the peak fitting function in the allowed region $(m_{\pi^\pm}+m_{K^0},\infty)$.

3.3. Efficiency and acceptance

To obtain the corrected resonance yields, the convolution between the geometrical acceptance (A) and the resonance reconstruction efficiency ($\varepsilon_{\rm rec}$), which takes into account the criteria used to select primary charged pions and K_S^0 , is determined. The $A \times \varepsilon_{\rm rec}$ product takes into account also the branching ratio of $K_S^0 \rightarrow \pi^+ + \pi^-$. For each collision energy, $A \times \varepsilon_{rec}$ is determined using samples of about 50 million pp events simulated with different Monte Carlo event generators (PYTHIA6-Perugia 2011 tune [4,30], PYTHIA8-Monash 2013 tune [5,31], EPOS-LHC [6]) and a GEANT3-based simulation [27] of the ALICE detector response. The actual positions of the detectors (alignment), maps of dead or noisy elements, and time and amplitude calibrations are used in the reconstruction of real and simulated data. All the parameters taken into account for a careful calibration of the ALICE detector are listed in [18]. The residual differences between data and the sample of Monte Carlo simulation previously described are considered in the systematic uncertainty.

For each $p_{\rm T}$ interval, the $A \times \varepsilon_{\rm rec}$ is calculated as the ratio $N_{\rm rec}/N_{\rm gen}$, where $N_{\rm rec}$ is the number of particles reconstructed in the ${\rm K_S^0}+\pi^\pm$ channel after all event and particle selections, while $N_{\rm gen}$ is the number of generated mesons decaying in the same channel. Both generated and reconstructed mesons have the rapidity in the range |y|<0.5. In general, the efficiency depends on the shape of the generated particle $p_{\rm T}$ spectrum. Therefore, at the different collision energies, the efficiency for ${\rm K^{*\pm}}$ is estimated re-weighting iteratively the shape of the generated $p_{\rm T}$ spectrum to measured shape. As an example the transverse momentum de-

pendence of $A \times \varepsilon_{\rm rec}$ is reported in Fig. 2 for the \sqrt{s} = 5.02 TeV sample.

3.4. Yield corrections

The differential transverse momentum yield for inelastic pp collisions was calculated as

$$\frac{1}{N_{\rm INEL}} \frac{d^2 N}{dp_T dy} = \frac{N_{\rm raw}}{N_{\rm MB} \times B.R. \times \Delta p_{\rm T} \times \Delta y} \frac{f_{\rm SL}}{(A \times \varepsilon_{\rm rec})} \times \varepsilon_{\rm trig} \times \varepsilon_{\rm vertex}.$$
(3)

The raw yields are corrected for the resonance branching ratio (B.R. = 33.3%) and $A \times \varepsilon_{\rm rec}$ in the ${\rm K_S^0} + \pi^\pm$ channel. Furthermore, these yields were normalized to the number of minimum bias events $N_{\rm MB}$ and corrected for the vertex reconstruction efficiency $\varepsilon_{\rm vertex}$ as well as for the trigger selection efficiency $\varepsilon_{\rm trig}$. Values of $N_{\rm MB}$, $\varepsilon_{\rm vertex}$, and $\varepsilon_{\rm trig}$ for all collision energies are reported in Table 1. The signal-loss correction $f_{\rm SL}$ takes into account the fraction of $K^{*\pm}$ mesons in non-triggered inelastic events and it is estimated by Monte Carlo simulations. The latter is a $p_{\rm T}$ -dependent correction factor which has its maximum at low $p_{\rm T}$ ($f_{\rm SL} \approx 1.04$ for $p_{\rm T} < 1$ GeV/c and $f_{\rm SL} \approx 1.01$ for $p_{\rm T} > 1$ GeV/c).

3.5. Systematic uncertainties

The measurement of $K^{*\pm}$ production in pp collisions was tested for systematic effects due to uncertainties in signal extraction, track selection criteria and particle identification for primary pions, K_S^0 reconstruction, global tracking efficiency for primary pions, primary vertex selection window, knowledge of the ALICE material budget and hadronic interaction cross section used in simulations and signal loss correction, as summarized in Table 3. The yield-weighted mean values are quoted for three separate transverse momentum intervals: low $(0 < p_T < 1.2 \text{ GeV/}c)$, intermediate $(1.2 < p_T < 4 \text{ GeV/}c)$, and high- p_T $(4 < p_T < 15 \text{ GeV/}c)$.

The systematic uncertainties are dominated by the raw yield extraction, labeled as "Signal extraction" in Table 3 and amount to about 3-6%. This includes the sensitivity in the choice of the normalization interval, the fitting range, the shape of the residual background function, the bin counting range and the constraints on the resonance width imposed in the fitting procedure. In addition to the default strategy described in Sec 3.2, the combinatorial background was normalized in different invariant mass regions. The sensitivity of the $K^{*\pm}$ yield extraction to the fit range was studied by varying each interval boundary by \pm 0.005 GeV/ c^2 . As an alternative to the function used to describe the shape of the residual background (Eq. (2)), a third- and a second-order polynomial function was used. In this last case, the fitting range was restricted to the region $0.74-1.1 \text{ GeV}/c^2$, where the background is reasonably approximated by a second order polynomial shape. The integration limits were varied by \pm 0.01 GeV/ c^2 . The sensitivity of the fit to the constraint on the $K^{*\pm}$ signal width was estimated by using width values that take into account the current uncertainty on the PDG average value (0.0009 GeV/c^2 [16]) or by fitting the signal without any constraint.

The contribution to the uncertainty related to the primary charged pion reconstruction, reported in Table 3, was estimated by varying simultaneously in the data and Monte Carlo events the track and the PID selections. This uncertainty ranges from 1 to 2%. In particular, the sensitivity of the track selection on the number of crossed rows, the number of reconstructed TPC space points and the distance of closest approach to the primary vertex was tested. To study the effect of PID on the signal extraction, the selection criteria based on the TPC energy loss were varied with respect to the default setting described in Sec. 3.1. PID criteria of $2.5\sigma_{TPC}$ and $4\sigma_{TPC}$ were used.

Table 3 Sources and yield-weighted mean values of the relative systematic uncertainties (expressed in %) on the differential yields of the $K^{*\pm}$ resonance at the three centre-of-mass energies under study for low, intermediate and high- p_T ranges.

\sqrt{s} (TeV)		5.02			8.0			13.0	
p_{T} (GeV/ c)	0-1.2	1.2-4	4-15	0-1.2	1.2-4	4-15	0-1.2	1.2-4	4-15
Signal extraction (%)	5.4	2.8	3.4	5.8	5.5	5.4	4.4	3.7	4.5
Primary pion reconstruction (%)	1.2	1.0	1.0	1.2	1.1	1.5	2.1	1.4	1.3
K _S ⁰ reconstruction (%)	0.8	0.7	1.0	2.9	0.9	0.9	2.2	1.3	1.2
Global tracking efficiency (%)	1.0	1.0	1.4	3.0	3.0	3.0	1.0	1.0	1.0
Primary vertex (%)	2.3	0.7	1.4	1.5	0.6	1.5	1.0	0.6	0.7
Material budget (%)	3.1	1.7	0.7	3.1	1.7	0.7	3.0	1.6	0.7
Hadronic interaction (%)	1.1	1.1	0.5	1.1	1.1	0.5	1.1	1.1	0.5
Signal Loss (%)	1.4	0.6	0.4	0.9	0.4	0.1	1.6	0.7	0.5
Total (%)	7.1	3.9	4.3	8.1	6.8	6.6	6.6	4.8	5.1

Systematic uncertainties due to the V^0 topological and K^0_S secondary track selections are reported in Table 3 under label "K_s⁰ reconstruction". These uncertainties were estimated by varying simultaneously in the data and Monte Carlo events the track and the PID selection criteria for the secondary tracks, and by varying all the topological selection criteria (DCA of decay products to PV and between decay products, cosine of pointing angle and V^0 radius). The sensitivity of the measurement to the competing V^0 rejection, the mass selection, the K_S⁰ rapidity range and lifetime was also studied by varying the interval selections. Relative uncertainties in the range 0.7-2.9% were estimated for the three energies in all the p_T intervals. The total systematic uncertainties associated with the K_s^0 measurement are lower than those for the charged ones [3,13]. In particular, by exploiting the topological identification of K_s^0 , the large uncertainties (amounting to about 6%) originating from track selection and the PID procedure for K^{\pm} are avoided.

In ALICE, the track reconstruction proceeds from the outermost to the innermost radius of the TPC. To have a high-quality track for a particle originating from the primary vertex, the segment of track reconstructed in the TPC should be matched to reconstructed points in the ITS. This is not necessary for secondary tracks that originate from weak decay vertices. The differences in matching probabilities of TPC tracks with reconstructed points in the ITS between data and Monte Carlo simulations define the global tracking efficiency uncertainty. This uncertainty is in the range 1-1.4% for the 5.02 TeV data set, while a constant value of 1% and 3% was estimated for the 13 and 8 TeV data, respectively. These uncertainties are correlated across p_T for the inspected data sets. Variations in the selection window around the primary vertex position can modify the yield by about 0.6-2%. The uncertainty related to the knowledge of the ALICE material budget ranges from 3.1% to 1.7% for $p_T < 4 \text{ GeV/}c$ and is about 0.7% at higher p_T . The uncertainty connected to the knowledge of the hadronic interaction cross section in the detector material is about 1% for $p_T < 4 \text{ GeV/}c$. These effects are evaluated combining the uncertainties for a π and a K_s^0 , determined as in [3,32], according to the kinematics of the decay. For the signal loss correction an uncertainty of about 1.5% was estimated for $p_T < 1.2 \text{ GeV/}c$ for 5.02 and 13 TeV collisions, while a slightly lower value was estimated for the 8 TeV collisions. This, for each p_T interval, is the largest value between one half of $(f_{SL} - 1)$ and the difference of signal-loss correction values estimated with different event generators.

The total systematic uncertainty is 4–8% for all the considered $p_{\rm T}$ intervals whereas the systematic uncertainties assigned to the K*⁰ measurements performed to date range from 9% to 18% depending on energy and $p_{\rm T}$ [3,11,17]. This confirms that the systematic uncertainty on the K*/K ratio can be reduced by studying the charged resonant state.

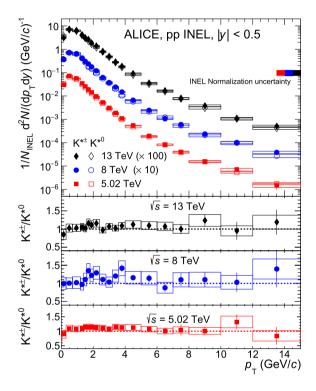


Fig. 3. The $p_{\rm T}$ spectra of K* $^{*\pm}$ in inelastic pp collisions at \sqrt{s} = 5.02, 8, and 13 TeV (full symbols) are compared to the $p_{\rm T}$ spectra of K* *0 mesons (open symbols) at the same energies [3,11,17]. Statistical and systematic uncertainties are reported as error bars and boxes, respectively. The normalization uncertainties (2.51%, 2.72%, and 2.55% for 5.02, 8, and 13 TeV, respectively, see Table 1) are indicated as colored boxes and are not included in the point-to-point uncertainties. The ratio of each measured $p_{\rm T}$ distribution for K* $^{*\pm}$ mesons at \sqrt{s} = 5.02 (red points), 8 (blue points) and 13 TeV (black points) to the K* *0 spectrum at the same collision energy is reported in the bottom panels. The systematic uncertainty due to global tracking, material budget and hadronic interaction cross section of primary pions are equal for charged and neutral K*, thus they cancel out in the propagation of the uncertainty to the final ratio.

4. Results and discussion

4.1. Energy dependence of p_T spectra and model comparison

The first measurement of $K^{*\pm}$ meson production in inelastic pp collisions at $\sqrt{s}=5.02$, 8, and 13 TeV up to $p_T=15$ GeV/c is presented in Fig. 3. The p_T -differential yields of $K^{*\pm}$ are compared to those previously measured for K^{*0} in the same collision systems [3,11,17]. The spectra of the charged and neutral mesons are consistent within the uncertainties, as expected considering the similarity of their quark content and mass.

A comparison between the measured p_T spectra and predictions based on QCD-inspired event generators such as PYTHIA6 [4],

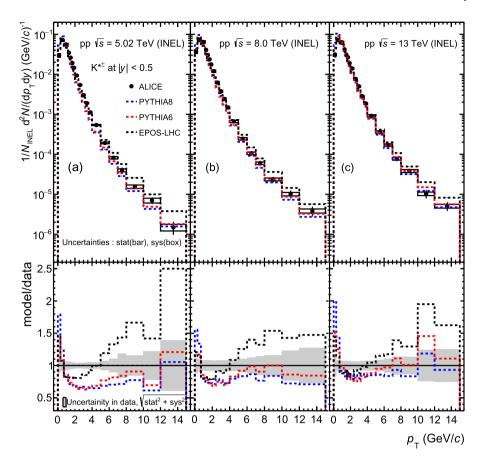


Fig. 4. The $K^{*\pm}$ p_{T} spectra (black dots) measured in inelastic pp collisions at (a) \sqrt{s} = 5.02 TeV, (b) 8 TeV, and (c) 13 TeV are compared to the distributions predicted by PYTHIA8-Monash 2013 [31] (blue lines), PYTHIA6-Perugia 2011 [30] (red lines), and EPOS-LHC [6] (black lines). Statistical and systematic uncertainties are shown with error bars and empty boxes, respectively. The ratios of the rebinned predictions to the measured distributions are reported in the bottom panels. The shaded bands represent the fractional uncertainties of the data points.

PYTHIA8 [5] and EPOS-LHC [6] provides useful information on the hadron production mechanisms.

Event generators such as PYTHIA combine a perturbative formalism of hard processes with a non-perturbative description of hadronization that is simulated using the Lund string fragmentation model [38]. In the PYTHIA tunes considered here, multiple parton-parton interactions in the same event and the color reconnection mechanism are taken into account. These effects are important in hadron-hadron interactions at the high LHC energies. In particular, color string formation between final-state partons may mimic effects similar to those induced by collective flow in heavy-ion collisions [39].

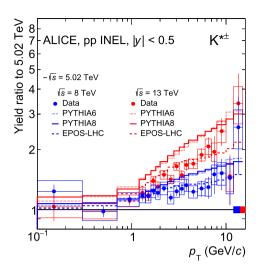
The PYTHIA6-Perugia 2011 tune takes into account some of the lessons learnt from the early LHC data from inelastic pp collisions at 0.9 and 7 TeV. For instance, it takes into account the observed increase in baryon production in the strangeness sector by tuning the Λ/K ratio on the ALICE [40,41] and CMS [42] data. On the other hand, the K^{*0}/K ratio is tuned on the LEP measurements [30]. Monash 2013 is an updated set of parameters for the PYTHIA8 event generator, with particular attention to heavy-quark fragmentation and strangeness production. For all studied LHC collision energies the PYTHIA predictions overestimate by a factor of 1.5–2 the K^{*0} production at transverse momenta below 0.5 GeV/c and underestimate its production by about 10-20% at $p_T > 1$ GeV/c [3,17,26].

The EPOS-LHC event generator differs significantly from PYTHIA in its modeling of both the hadronization and the underlying event. It is a microscopic model that relies on parton-based Gribov-Regge theory with an improved flow parameterization which takes into account the case of a very dense system in a

small volume. This high density core is produced by the overlap of string segments due to multiple parton interactions in pp or multiple nucleon interactions dominating in nucleus–nucleus collisions. EPOS-LHC reproduces the increased baryon-to-meson ratios at intermediate $p_{\rm T}$ as a consequence of radial flow in high-multiplicity pp events [13]. Both PYTHIA8 and EPOS-LHC are tuned to reproduce the charged particle multiplicity and the production of identified hadrons (such as π , K, p, Λ , Ξ^-) measured in pp collisions at \sqrt{s} = 7 TeV [6].

Fig. 4 shows the comparison of the measured $K^{*\pm}$ p_T spectra at \sqrt{s} = 5.02, 8, and 13 TeV with the PYTHIA6 (Perugia 2011 tune) [30] and the PYTHIA8 (Monash 2013 tune) generators [31], and EPOS-LHC [6]. The bottom panels show the ratios of the model predictions to the measured distributions for $K^{*\pm}$ mesons. The agreement with data improves with the collision energy. The best agreement is reached with PYTHIA6-Perugia 2011 and PYTHIA8-Monash 2013 for 13 TeV collisions. None of the models considered for comparison is able to fully reproduce the data. For all three energies the models overestimate by a factor of 1.5-2 the yield for $p_{\rm T} < 0.5~{\rm GeV}/c$ and underestimate it in the intermediate $p_{\rm T}$ region. EPOS-LHC predictions largely overestimate the data in the high- $p_{\rm T}$ region, whereas an agreement within the uncertainties is observed for PYTHIA6 and also for PYTHIA8 at $\sqrt{s} = 13$ TeV. Agreement is also observed with PYTHIA6 for $p_T > 4 \text{ GeV/}c$ at \sqrt{s} = 8 TeV. These results complement the observation reported in Ref. [3] confirming that a more accurate tuning of the models is needed to reproduce the phase-space distribution of strange hadrons.

An evolution of the transverse momentum spectra with the collision energy is clearly observed in the left panel of Fig. 5, where



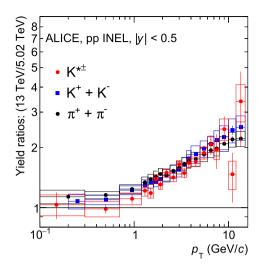


Fig. 5. (Left panel) Ratios of transverse momentum spectra of $K^{*\pm}$ in inelastic pp events at \sqrt{s} = 8 and 13 TeV to corresponding spectra at 5.02 TeV. Statistical and systematic uncertainties are shown with error bars and empty boxes, respectively. The normalization uncertainties are shown as colored boxes around 1 and they are not included in the point-to-point uncertainties. Blue and red histograms represent the predictions for the same ratios from PYTHIA6 Perugia 2011, PYTHIA8 Monash 2013, and EPOS-LHC. (Right panel) Ratios of transverse momentum spectra of $K^{*\pm}$, $K^+ + K^-$ and $\pi^+ + \pi^-$ in inelastic pp events at \sqrt{s} = 13 TeV [3] to corresponding spectra at 5.02 TeV [33]. Statistical and systematic uncertainties are shown with error bars and empty boxes, respectively.

the ratios of the $K^{*\pm}$ transverse-momentum spectra at $\sqrt{s}=8$ and 13 TeV to the one at $\sqrt{s} = 5.02$ TeV are reported. The systematic uncertainties associated with the estimate of the material budget of the ALICE detector and the hadronic interaction cross section used in the simulations are the same for the different collision energies. Hence, they cancel out in the propagation of the uncertainties to the ratio. For $p_T > 1$ GeV/c, a hardening of the $K^{*\pm}$ p_T spectrum is observed from 5.02 to 13 TeV, which is indicative of an increasing contribution of hard scattering processes in particle production with the collision energy. In the right panel of Fig. 5 the ratios of the K⁺ + K⁻and π^+ + $\pi^ p_{\rm T}$ distributions at $\sqrt{s} = 13 \text{ TeV } [3] \text{ to the ones at } \sqrt{s} = 5.02 \text{ TeV } [33] \text{ are compared}$ to the same ratio for $K^{*\pm}$. Distributions of these ratios are similar for the different particle species as shown in ref. [3] for ratios of $p_{\rm T}$ distributions at $\sqrt{s}=13$ TeV to the one at $\sqrt{s}=7$ TeV. These distributions, like the ones for $K^{*\pm}$, show a progressive and significant evolution of the spectral shape at high p_T with increasing collision energy and the shape independent of p_T within uncertainties in the soft regime, $p_T < 1 \text{ GeV}/c$.

In the left panel of Fig. 5 the ratios of the K* $^{\pm}$ transverse-momentum spectra at $\sqrt{s}=8$ and 13 TeV to the one at $\sqrt{s}=5.02$ TeV predicted by PYTHIA6, PYTHIA8 and EPOS-LHC are also shown. PYTHIA6 and PYTHIA8 predict a larger hardening with the energy, while EPOS-LHC is consistent with data.

4.2. Energy dependence of dN/dy, $\langle p_T \rangle$ and $K^{*\pm}/K$ ratio

The measurements of particle production and particle ratios in pp collisions are important, also as a baseline for comparison with heavy-ion reactions. The per-event $p_{\rm T}$ -integrated K* $^{\pm}$ yields (corresponding to $1/N_{\rm INEL}\times$ d $N/{\rm d}y$, hereby denoted as d $N/{\rm d}y$ for brevity) for inelastic collisions and the mean transverse momenta $\langle p_{\rm T} \rangle$ are determined by integrating and averaging the transverse momentum spectra over the measured range and are listed in Table 4. For per-event $p_{\rm T}$ -integrated yields and $\langle p_{\rm T} \rangle$ statistical uncertainties are estimated varying the data randomly inside the estimated uncertainties of each bin. The systematic uncertainties are computed assuming a full correlation across $p_{\rm T}$. The uncertainty on d $N/{\rm d}y$ is estimated from the highest and lowest spectra allowed by the bin-by-bin systematic uncertainties whereas in the case of the $\langle p_{\rm T} \rangle$ the allowed hardest and the softer $p_{\rm T}$ distribution are considered.

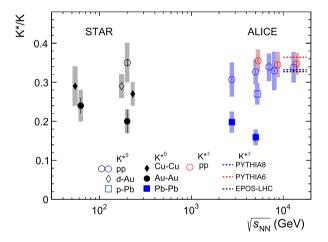


Fig. 6. Particle ratios $K^{*\pm}/K$ and K^{*0}/K , depicted as K^*/K , in pp [3,8–11,17,26,33–35], central d–Au [36], central p–Pb [12] and central A–A [8–10,35,37] collisions as a function of $\sqrt{s_{\rm NN}}$. For the d–Au data, the numerator yield is derived from a combination of K^{*0} and $K^{*\pm}$ states. Bars represent the statistical uncertainties and boxes represent the systematic uncertainties. The points for K^{*0} for d–Au, Cu–Cu and p–Pb collisions and for $K^{*\pm}$ for pp collisions have been shifted horizontally for visibility. Red, blue and black lines represent the $K^{*\pm}/K$ ratio predicted with PYTHIA6-Perugia 2011 [30], PYTHIA8-Monash 2013 [31] and EPOS-LHC [6], respectively.

The per-event $p_{\rm T}$ -integrated yield of the K* $^{\pm}$ in inelastic pp collisions increases from \sqrt{s} = 5.02 TeV to 13 TeV by 13.5 \pm 1.2%. The hardening of the K* $^{\pm}$ transverse momentum spectra reported in Fig. 5 manifests itself in the increasing mean transverse momentum. In pp collisions, the measured $\langle p_{\rm T} \rangle$ at \sqrt{s} = 13 TeV is 11.1 \pm 0.3% larger than at \sqrt{s} = 5.02 TeV. Similar increasing trend of per-event $p_{\rm T}$ -integrated yields and mean $p_{\rm T}$ are observed for K* *0 across the same collisions energies [3,11,17].

Using the $K^{*\pm}$ yields presented in this paper and the long-lived K^{\pm} production measured by ALICE at the same pp collision energies [3,17,33], the values of the $K^{*\pm}/K$ ratio were estimated and reported in Table 4. The value of dN/dy for (K^++K^-) in pp collisions at $\sqrt{s}=8$ TeV was estimated by fitting the data points at $\sqrt{s}=0.9$, 2.76 and 7 TeV [17] with the polynomial function $A(\sqrt{s})^n+B$, where A, n and B are the fit parameters and by extrapolating the value for $\sqrt{s}=8$ TeV. Due to the fact that the same data samples were analyzed to extract both resonance and kaon yields, the uncertainties due to the absolute normalization cancel

Table 4 The per-event $p_{\rm T}$ -integrated (K^{*+} + K^{*-})/2 yield for inelastic events in the interval $0 < p_{\rm T} < 15$ GeV/c at midrapidity, dN/dy, the mean transverse momentum, $(p_{\rm T})$, and $K^{*\pm}/K$ for inelastic pp collisions at $\sqrt{s} = 5.02$, 8 and 13 TeV. The kaon yield is $(K^+ + K^-)/2$ [3,17,33]. The first uncertainty is statistical and the second one is the systematic uncertainty. The systematic uncertainty on dN/dy due to the normalization to inelastic collisions (2.51%, 2.72% and 2.55% for 5.02, 8, and 13 TeV, respectively) is

\sqrt{s} (TeV)	dN/dy	$\langle p_{\rm T} \rangle \; ({\rm GeV}/c)$	K*±/K
5.02	$0.095\pm0.001\pm0.006$	$1.04 \pm 0.01 \pm 0.02$	$0.35 \pm 0.01 \pm 0.02$
8	$0.106 \pm 0.002 \pm 0.008$	$1.08\pm0.02\pm0.02$	$0.34 \pm 0.01 \pm 0.03$
13	$0.108 \pm 0.002 \pm 0.007$	$1.15\pm0.02\pm0.02$	$0.35\pm0.01\pm0.03$

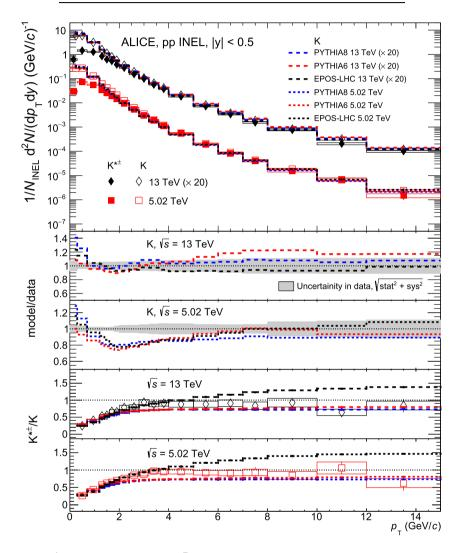


Fig. 7. (Upper panel) The p_T spectra of $K^{*\pm}$ in inelastic pp collisions at $\sqrt{s} = 5.02$ and 13 TeV (full symbols) are compared to the p_T spectra of K^{\pm} mesons (open symbols) at the same energies [3,33]. Statistical and systematic uncertainties are reported as error bars and boxes, respectively. Red, blue and black lines represent the K spectra predicted with PYTHIA6-Perugia 2011 [30], PYTHIA8-Monash 2013 [31] and EPOS-LHC [6], respectively. (Middle panels) The ratios of the rebinned predictions to the measured p_T distributions for K^{\pm} are reported in the two middle panels. The shaded bands represent the fractional uncertainties of the data points. (Bottom panels) The ratio of each measured p_T distribution for $K^{*\pm}$ mesons at $\sqrt{s} = 5.02$ (red points) and 13 TeV (black points) to the K spectrum at the same collision energy is reported in the bottom panels. Red, blue and black lines represent the $K^{*\pm}$ /K ratio predicted with PYTHIA6-Perugia 2011 [30], PYTHIA8-Monash 2013 [31] and EPOS-LHC [6], respectively.

and therefore they are not included in the systematic uncertainties of these ratios. Consistent values are obtained for the ratio at the three collision energies. These ratios are presented in Fig. 6 together with the results obtained for K^{*0}/K in different collisions at RHIC [8,35,36] and LHC [3,9–12,17,26,33,34,37] energies. The $K^{*\pm}/K$ ratios predicted by PYTHIA6-Perugia 2011 [30], PYTHIA8-Monash 2013 [31] and EPOS-LHC [6] at 5.02, 8 and 13 TeV are reported in Fig. 6 with dashed lines. The predicted ratios do not change varying the collision energy and are in agreement with the

measured values within uncertainties. In pp, p–A and d–A collisions at RHIC and the LHC, the K*/K ratio do not exhibit a strong dependence on the colliding system size or the centre-of-mass energy. A lower value is reported for K^{*0}/K ratio in central A–A collisions both at RHIC and LHC energies. The observed suppression of the K^{*0}/K ratio is currently understood as the result of re-scattering and regeneration effects in the hadronic phase of heavy-ion collisions, with the former dominating over the latter [9–11].

In the upper panel of Fig. 7 the $K^{*\pm}$ and K^{\pm} [3,33] p_T spectra at \sqrt{s} = 5.02 and 13 TeV are compared. At both energies the K[±] and the K*± spectra exhibit the same slopes and consistent yields for $p_T > 3 \text{ GeV/}c$. For $p_T < 2 \text{ GeV/}c$ a larger yield for K^{\pm} is measured with respect to $K^{*\pm}$. In the same figure the K^{\pm} p_T spectra are compared with the PYTHIA6 (Perugia 2011 tune) [30], PYTHIA8 (Monash 2013 tune) [31] and EPOS-LHC [6] generators. The ratios of the rebinned predictions to the measured p_T distributions for K^{\pm} are reported in the two middle panels. Likewise $K^{*\pm}$, for K^{\pm} the agreement with data improves at higher collision energies. The best agreement is reached for 13 TeV collisions. For both energies PYTHIA8 and EPOS-LHC overestimate by a factor of 1.3-1.4 the K yield for $p_T < 0.5 \text{ GeV/}c$ while PYTHIA6-Perugia 2011 reproduces or slightly underestimates the spectra in the same region. At 5.02 TeV all the models underestimate the spectra in the $1 < p_T <$ 6 GeV/c region. For p_T larger than 5 GeV/c PYTHIA6-Perugia2011 model at 13 TeV is not able to reproduce the K data by a factor 1.2.

The $p_{\rm T}$ dependence of the K*±/K ratios for pp collisions at \sqrt{s} = 5.02 and 13 TeV is shown in the bottom panels of Fig. 7. These ratios increase at low $p_{\rm T}$ and saturate for $p_{\rm T} > 3.0$ GeV/c. The K*±/K ratios predicted by PYTHIA6, PYTHIA8 and EPOS-LHC are also shown for comparison. While PYTHIA6 and PYTHIA8 slightly underestimate the ratios for $p_{\rm T}$ larger than 2 GeV/c, EPOS-LHC predictions largely overestimate the data in the high- $p_{\rm T}$ region. All the generators describe rather well the distributions at low transverse momentum.

5. Summary

The first measurements of the K* $^{\pm}$ resonance in inelastic pp collisions at different (5.02, 8, and 13 TeV) LHC energies were presented. The transverse momentum spectra were measured at midrapidity in the range 0 $< p_T <$ 15 GeV/c and p_T -integrated yields as well as $\langle p_T \rangle$ were calculated. These measurements complement and confirm the previous results for K* 0 although with smaller systematic uncertainties.

The ratios of the K* $^{*\pm}$ $p_{\rm T}$ distributions at \sqrt{s} = 8 TeV and 13 TeV to those at 5.02 TeV reveal a hardening of the spectra with increasing collision energy for $p_{\rm T}>1$ GeV/c. An increase in $\langle p_{\rm T}\rangle$ by about 11% is observed going from \sqrt{s} = 5.02 to 13 TeV. This is consistent with the expectation that the contribution of hard processes to particle production increases with the collision energy. The weak energy dependence of the spectra below 1 GeV/c is consistent with the relatively small increase of the yields, since the $p_{\rm T}$ -integrated yields are dominated by the low- $p_{\rm T}$ part of the spectrum. A similar evolution of the ratios of the $p_{\rm T}$ distributions at \sqrt{s} = 13 TeV to the one at \sqrt{s} = 5.02 TeV is observed for K+ K- and π^+ + π^- . This confirms the independence of the evolution of the spectral shape from particle species as observed in [3].

At \sqrt{s} = 5.02 and 13 TeV the K[±] and the K^{*±} spectra exhibit the same slopes and consistent yields for $p_T > 3$ GeV/c. This indicates that production mechanisms as gluon fragmentation should have the same importance in the generation of ground and excitated status of K. Moreover the K*±/K p_T -integrated yield ratios for the three reported energies are equal within uncertainties. This confirms, with a smaller uncertainty, the independence of K*/K ratio in pp collisions at LHC energies and the weak dependence on the colliding system size or the centre-of-mass energy in pp, p–A and d–A collisions at RHIC and the LHC.

Predictions of QCD-inspired (PYTHIA6, PYTHIA8) and hybrid (EPOS-LHC) event generators are not able to fully describe the $K^{*\pm}$ transverse momentum spectra. The ability of the models to both qualitatively and quantitatively describe the data improves with the collision energy. The best agreement is obtained with PYTHIA6-Perugia 2011 and PYTHIA8-Monash 2013 for 13 TeV. However, EPOS-LHC better reproduces the relative hardening of

the p_T spectrum with increasing collision energy. The $K^{*\pm}/K$ ratio predicted from the event generators are in agreement with the measured ones and, like in data, are independent from the collision energy. All the generators describe reasonably well the $K^{*\pm}/K$ ratio measured at low p_T while they fail for p_T larger than 2 GeV/c.

Declaration of competing interest

The authors declare that they have no known competing financial interests or personal relationships that could have appeared to influence the work reported in this paper.

Acknowledgements

The ALICE Collaboration would like to thank all its engineers and technicians for their invaluable contributions to the construction of the experiment and the CERN accelerator teams for the outstanding performance of the LHC complex. The ALICE Collaboration gratefully acknowledges the resources and support provided by all Grid centres and the Worldwide LHC Computing Grid (WLCG) collaboration. The ALICE Collaboration acknowledges the following funding agencies for their support in building and running the ALICE detector: A.I. Alikhanyan National Science Laboratory (Yerevan Physics Institute) Foundation (ANSL), State Committee of Science and World Federation of Scientists (WFS), Armenia; Austrian Academy of Sciences, Austrian Science Fund (FWF): [M 2467-N36] and Nationalstiftung für Forschung, Technologie und Entwicklung, Austria; Ministry of Communications and High Technologies, National Nuclear Research Center, Azerbaijan; Conselho Nacional de Desenvolvimento Científico e Tecnológico (CNPq), Financiadora de Estudos e Projetos (Finep), Fundação de Amparo à Pesquisa do Estado de São Paulo (FAPESP) and Universidade Federal do Rio Grande do Sul (UFRGS), Brazil; Ministry of Education of China (MOEC), Ministry of Science & Technology of China (MSTC) and National Natural Science Foundation of China (NSFC), China; Ministry of Science and Education and Croatian Science Foundation, Croatia; Centro de Aplicaciones Tecnológicas y Desarrollo Nuclear (CEADEN), Cubaenergía, Cuba; Ministry of Education, Youth and Sports of the Czech Republic, Czech Republic; The Danish Council for Independent Research | Natural Sciences, the Villum Fonden and Danish National Research Foundation (DNRF), Denmark; Helsinki Institute of Physics (HIP), Finland; Commissariat à l'Énergie Atomique (CEA) and Institut National de Physique Nucléaire et de Physique des Particules (IN2P3) and Centre National de la Recherche Scientifique (CNRS), France; Bundesministerium für Bildung und Forschung (BMBF) and GSI Helmholtzzentrum für Schwerionenforschung GmbH, Germany; General Secretariat for Research and Technology, Ministry of Education, Research and Religions, Greece; National Research, Development and Innovation Office, Hungary; Department of Atomic Energy, Government of India (DAE), Department of Science and Technology, Government of India (DST), University Grants Commission, Government of India (UGC) and Council of Scientific and Industrial Research (CSIR), India; Indonesian Institute of Science, Indonesia; Istituto Nazionale di Fisica Nucleare (INFN), Italy; Institute for Innovative Science and Technology, Nagasaki Institute of Applied Science (IIST), Japanese Ministry of Education, Culture, Sports, Science and Technology (MEXT) and Japan Society for the Promotion of Science (JSPS) KAKENHI, Japan; Consejo Nacional de Ciencia (CONACYT) y Tecnología, through Fondo de Cooperación Internacional en Ciencia y Tecnología (FON-CICYT) and Dirección General de Asuntos del Personal Académico (DGAPA), Mexico; Nederlandse Organisatie voor Wetenschappelijk Onderzoek (NWO), Netherlands; The Research Council of Norway, Norway: Commission on Science and Technology for Sustainable Development in the South (COMSATS), Pakistan; Pontificia Universidad Católica del Perú, Peru; Ministry of Education and Science,

National Science Centre and WUT ID-UB, Poland; Korea Institute of Science and Technology Information and National Research Foundation of Korea (NRF), Republic of Korea; Ministry of Education and Scientific Research, Institute of Atomic Physics and Ministry of Research and Innovation and Institute of Atomic Physics, Romania; Joint Institute for Nuclear Research (JINR), Ministry of Education and Science of the Russian Federation, National Research Centre Kurchatov Institute, Russian Science Foundation and Russian Foundation for Basic Research, Russia; Ministry of Education, Science, Research and Sport of the Slovak Republic, Slovakia; National Research Foundation of South Africa, South Africa; Swedish Research Council (VR) and Knut and Alice Wallenberg Foundation (KAW), Sweden; European Organization for Nuclear Research, Switzerland; Suranaree University of Technology (SUT), National Science and Technology Development Agency (NSDTA) and Office of the Higher Education Commission under NRU project of Thailand, Thailand; Turkish Energy, Nuclear and Mineral Research Agency (TENMAK), Turkey; National Academy of Sciences of Ukraine, Ukraine; Science and Technology Facilities Council (STFC), United Kingdom; National Science Foundation of the United States of America (NSF) and United States Department of Energy, Office of Nuclear Physics (DOE NP), United States of America.

References

- [1] L. Evans, P. Bryant, LHC machine, J. Instrum. 3 (2008) S08001.
- [2] ALICE Collaboration, J. Adam, et al., Pseudorapidity and transverse momentum distributions of charged particles in proton-proton collisions at \sqrt{s} = 13 TeV, Phys. Lett. B 753 (2016) 319–329, arXiv:1509.08734.
- [3] ALICE Collaboration, S. Acharya, et al., Production of light-flavor hadrons in pp collisions at \sqrt{s} = 7 and \sqrt{s} = 13 TeV, Eur. Phys. J. C 81 (2021) 256, arXiv: 2005.11120.
- [4] T. Sjöstrand, S. Mrenna, P.Z. Skands, PYTHIA 6.4 physics and manual, J. High Energy Phys. 05 (2006) 026, arXiv:hep-ph/0603175 [hep-ph].
- [5] T. Sjöstrand, S. Mrenna, P.Z. Skands, A brief introduction to PYTHIA 8.1, Comput. Phys. Commun. 178 (2008) 852–867, arXiv:0710.3820 [hep-ph].
- [6] T. Pierog, I. Karpenko, J.M. Katzy, E. Yatsenko, K. Werner, EPOS LHC: test of collective hadronization with data measured at the CERN large hadron collider, Phys. Rev. C 92 (3) (2015) 034906, arXiv:1306.0121 [hep-ph].
- [7] ALICE Collaboration, A. Aamodt, et al., Two-pion Bose-Einstain correlations in central Pb-Pb collisions at $\sqrt{s_{NN}}$ = 2.76 TeV, Phys. Lett. B 696 (2011) 328–337, arXiv:1012.4035
- [8] STAR Collaboration, J. Adams, et al., $K(892)^*$ resonance production in Au+Au and p+p collisions at $\sqrt{s_{NN}}$ = 200 GeV at STAR, Phys. Rev. C 71 (2005) 064902, arXiv:nucl-ex/0412019 [nucl-ex].
- [9] ALICE Collaboration, B. Abelev, et al., $K^*(892)^0$ and $\phi(1020)$ production in Pb-Pb collisions at $\sqrt{s_{NN}}$ = 2.76 TeV, Phys. Rev. C 91 (2015) 024609, arXiv:1404. 0495 [nucl-ex].
- [10] ALICE Collaboration, J. Adam, et al., $K^*(892)^0$ and $\phi(1020)$ meson production at high transverse momentum in pp and Pb-Pb collisions at $\sqrt{s_{\rm NN}}$ = 2.76 TeV, Phys. Rev. C 95 (6) (2017) 064606, arXiv:1702.00555 [nucl-ex].
- [11] ALICE Collaboration, S. Acharya, et al., Evidence of rescattering effect in Pb–Pb collisions at the LHC through production of K^{*0} and $\phi(1020)$ mesons, Phys. Lett. B 802 (2020) 135225, arXiv:1910.14419 [nucl-ex].
- [12] ALICE Collaboration, J. Adam, et al., Production of $K^*(892)^0$ and $\phi(1020)$ in p-Pb collisions at $\sqrt{s_{\rm NN}}$ = 5.02 TeV, Eur. Phys. J. C 76 (5) (2016) 245, arXiv: 1601.07868 [nucl-ex].
- [13] ALICE Collaboration, S. Acharya, et al., Multiplicity dependence of light-flavor hadron production in pp collisions at \sqrt{s} = 7 TeV, Phys. Rev. C 99 (2019) 024906, arXiv:1807.11321.
- [14] ALICE Collaboration, S. Acharya, et al., Multiplicity dependence of $K^*(892)^0$ and $\phi(1020)$ production in pp collisions at 13 TeV, Phys. Lett. B 807 (2020) 135501, arXiv:1910.14397 [nucl-ex].
- [15] ALICE Collaboration, K. Aamodt, et al., The ALICE experiment at the CERN LHC, J. Instrum. 3 (2008) S08002.
- [16] Particle Data Group Collaboration, C. Patrignani, et al., Review of particle physics, Chin. Phys. C 40 (10) (2016) 100001.

- [17] ALICE Collaboration, S. Acharya, et al., $K^*(892)^0$ and $\phi(1020)$ production at mid-rapidity in pp collisions at \sqrt{s} = 8 TeV, Phys. Rev. C (2020) 024912, arXiv: 1910.14410 [nucl-ex].
- [18] ALICE Collaboration, B. Abelev, et al., Performance of the ALICE experiment at the CERN LHC, Int. J. Mod. Phys. A 29 (2014) 1430044, arXiv:1402.4476 [nucley]
- [19] J. Alme, et al., The ALICE TPC, a large 3-dimensional tracking device with fast readout for ultra-high multiplicity events, Nucl. Instrum. Methods A 622 (2010) 316, arXiv:1001.1950 [physics.ins-det].
- [20] ALICE Collaboration, E. Abbas, et al., Performance of the ALICE VZERO system, J. Instrum. 8 (2013) P10016, arXiv:1306.3130 [nucl-ex].
- [21] ALICE Collaboration, ALICE luminosity determination for pp collisions at \sqrt{s} = 5.02 TeV, ALICE-PUBLIC-2016-005, https://cds.cern.ch/record/2202638?ln=it, 2016
- [22] ALICE Collaboration, ALICE luminosity determination for pp collisions at \sqrt{s} = 8 TeV, ALICE-PUBLIC-2017-002, https://cds.cern.ch/record/22552167ln=it, 2017.
- [23] ALICE Collaboration, ALICE luminosity determination for pp collisions at \sqrt{s} = 13 TeV, ALICE-PUBLIC-2016-002, https://cds.cern.ch/record/2160174?ln=it, 2016.
- [24] C. Loizides, J. Kamin, D. d'Enterria, Improved Monte Carlo Glauber predictions at present and future nuclear colliders, Phys. Rev. C 97 (May 2018) 054910, https://link.aps.org/doi/10.1103/PhysRevC.97.054910.
- [25] ALICE Collaboration, B. Abelev, et al., Multiplicity dependence of pion, kaon, proton and lambda production in p-Pb collisions at $\sqrt{s_{NN}}$ = 5.02 TeV, Phys. Lett. B 728 (2014) 25, arXiv:1307.6796 [nucl-ex].
- [26] ALICE Collaboration, B. Abelev, et al., Production of $K^*(892)^0$ and $\phi(1020)$ in pp collisions at \sqrt{s} = 7 TeV, Eur. Phys. J. C 72 (2012) 2183, arXiv:1208.5717 [hep-ex].
- [27] R. Brun, F. Bruyant, F. Carminati, S. Giani, M. Maire, A. McPherson, G. Patrick, L. Urban, GEANT Detector Description and Simulation Tool, Tech. Rep, 1993, CERN Program Library, Long Writeup:W5013, http://cds.cern.ch/record/1082634.
- [28] DELPHI Collaboration, P. Abreu, et al., Production characteristics of K⁰ and light meson resonances in hadronic decays of the Z⁰, Z. Phys. C 65 (1995) 587–602.
- [29] OPAL Collaboration, K. Ackerstaff, et al., Photon and light meson production in hadronic Z⁰ decays, Eur. Phys. J. C 5 (1998) 411–437, arXiv:hep-ex/9805011 [hep-ex].
- [30] P.Z. Skands, Tuning Monte Carlo generators: the perugia tunes, Phys. Rev. D 82 (2010) 074018, arXiv:1005.3457 [hep-ph].
- [31] P. Skands, S. Carrazza, J. Rojo, Tuning PYTHIA 8.1: the monash 2013 tune, Eur. Phys. J. C 74 (8) (2014) 3024, arXiv:1404.5630 [hep-ph].
- [32] ALICE Collaboration, S. Acharya, et al., Multiplicity dependence of (multi)strange hadron production in proton-proton collisions at \sqrt{s} = 13 TeV, Eur. Phys. J. C 80 (2020) 167, arXiv:1908.01861 [nucl-ex].
- [33] ALICE Collaboration, S. Acharya, et al., Production of charged pions, kaons and (anti)protons in Pb-Pb and inelastic pp collisions at $\sqrt{s_{NN}}$ = 5.02 TeV, Phys. Rev. C 101 (2020) 044907, arXiv:1910.07678 [nucl-ex].
- [34] ALICE Collaboration, J. Adam, et al., Measurement of pion, kaon and proton production in proton-proton collisions at \sqrt{s} = 7 TeV, Eur. Phys. J. C 75 (5) (2015) 226, arXiv:1504.00024 [nucl-ex].
- [35] STAR Collaboration, M.M. Aggarwal, et al., K^{*0} production in Cu+Cu and Au+Au collisions at $\sqrt{s_{NN}}=62.4$ GeV and 200 GeV, Phys. Rev. C 84 (2011) 034909, arXiv:1006.1961 [nucl-ex].
- [36] STAR Collaboration, B.I. Abelev, et al., Hadronic resonance production in d+Au collisions at $\sqrt{s_{NN}}$ = 200 GeV at RHIC, Phys. Rev. C 78 (2008) 044906, arXiv: 0801.0450 [nucl-ex].
- [37] ALICE Collaboration, B. Abelev, et al., Centrality dependence of π , K, p production in Pb-Pb collisions at $\sqrt{s_{NN}}$ = 2.76 TeV, Phys. Rev. C 88 (2013) 044910, arXiv:1303.0737 [hep-ex].
- [38] B. Andersson, et al., Parton fragmentation and string dynamics, Phys. Rep. 97 (1983) 31.
- [39] A. Ortiz Velasquez, et al., Color reconnection and flow-like patterns in pp collisions. Phys. Rev. Lett. 111 (4) (2013) 042001, arXiv:1303.6326 [hep-ph].
- [40] ALICE Collaboration, K. Aamodt, et al., Strange particle production in proton-proton collisions at \sqrt{s} = 0.9 TeV with ALICE at the LHC, Eur. Phys. J. C 71 (2011) 1594, arXiv:1012.3257 [hep-ex].
- [41] ALICE Collaboration, K. Aamodt, et al., Production of pions, kaons and protons in pp collisions at \sqrt{s} = 900 GeV with ALICE at the LHC, Eur. Phys. J. C 71 (2011) 1655, arXiv:1101.4110 [hep-ex].
- [42] CMS Collaboration, V. Khachatryan, et al., Strange particle production in pp collisions at \sqrt{s} = 0.9 and 7 TeV, J. High Energy Phys. 05 (2011) 064, arXiv: 1102.4282 [hep-ex].

ALICE Collaboration

S. Acharya ¹⁴³, D. Adamová ⁹⁸, A. Adler ⁷⁶, J. Adolfsson ⁸³, G. Aglieri Rinella ³⁵, M. Agnello ³¹, N. Agrawal ⁵⁵, Z. Ahammed ¹⁴³, S. Ahmad ¹⁶, S.U. Ahn ⁷⁸, I. Ahuja ³⁹, Z. Akbar ⁵², A. Akindinov ⁹⁵,

M. Al-Turany ¹¹⁰, S.N. Alam ⁴¹, D. Aleksandrov ⁹¹, B. Alessandro ⁶¹, H.M. Alfanda ⁷, R. Alfaro Molina ⁷³, B. Ali ¹⁶, Y. Ali ¹⁴, A. Alici ²⁶, N. Alizadehvandchali ¹²⁷, A. Alkin ³⁵, J. Alme ²¹, T. Alt ⁷⁰, L. Altenkamper ²¹, I. Altsybeev ¹¹⁵, M.N. Anaam ⁷, C. Andrei ⁴⁹, D. Andreou ⁹³, A. Andronic ¹⁴⁶, M. Angeletti ³⁵, V. Anguelov ¹⁰⁷, F. Antinori ⁵⁸, P. Antonioli ⁵⁵, C. Anuj ¹⁶, N. Apadula ⁸², L. Aphecetche ¹¹⁷, H. Appelshäuser ⁷⁰, S. Arcelli ²⁶, R. Arnaldi ⁶¹, I.C. Arsene ²⁰, M. Arslandok ^{148,107}, A. Augustinus ³⁵, R. Averbeck ¹¹⁰, S. Aziz ⁸⁰, M.D. Azmi ¹⁶, A. Badalà ⁵⁷, Y.W. Baek ⁴², X. Bai ^{131,110}, R. Bailhache ⁷⁰, Y. Bailung ⁵¹, R. Bala ¹⁰⁴, A. Balbino ³¹, A. Baldisseri ¹⁴⁰, B. Balis ², M. Ball ⁴⁴, D. Banerjee ⁴, R. Barbera ²⁷, L. Barioglio ^{108,25}, M. Barlou ⁸⁷, G.G. Barnaföldi ¹⁴⁷, L.S. Barnby ⁹⁷, V. Barret ¹³⁷, C. Bartels ¹³⁰, K. Barth ³⁵, E. Bartsch ⁷⁰, F. Baruffaldi ²⁸, N. Bastid ¹³⁷, S. Basu ⁸³, G. Batigne ¹¹⁷, B. Batyunya ⁷⁷, D. Bauri ⁵⁰, E. Bartsch 10, F. Baruffaldi 20, N. Bastid 137, S. Basu 3, G. Batigne 117, B. Batyunya 17, D. Bauri 30, J.L. Bazo Alba 114, I.G. Bearden 92, C. Beattie 148, I. Belikov 139, A.D.C. Bell Hechavarria 146, F. Bellini 26,35, R. Bellwied 127, S. Belokurova 115, V. Belyaev 96, G. Bencedi 71, S. Beole 25, A. Bercuci 49, Y. Berdnikov 101, A. Berdnikova 107, D. Berenyi 147, L. Bergmann 107, M.G. Besoiu 69, L. Betev 35, P.P. Bhaduri 143, A. Bhasin 104, I.R. Bhat 104, M.A. Bhat 4, B. Bhattacharjee 43, P. Bhattacharya 23, L. Bianchi 25, N. Bianchi 53, J. Bielčík 38, J. Bielčíková 98, J. Biernat 120, A. Bilandzic 108, G. Biro 147, S. Biswas 4, J.T. Blair 121, D. Blau 91, M.B. Blidaru 110, C. Blume 70, G. Boca 29,59, F. Bock 99, A. Bogdanov 96, S. Boi 23, J. Bok 63, L. Boldizsár 147, A. Bolozdynya 96, M. Bombara 39, P.M. Bond 35, G. Bonomi 142,59, H. Borel 140, A. Borissov 84, H. Bossi 148, E. Botta 25, L. Bratrud 70, P. Braun-Munzinger 110, M. Bregant 123, M. Broz 38, G.E. Bruno 109,34, M.D. Buckland 130, D. Budnikov 111, H. Buesching 70, S. Bufalino 31, O. Bugnon 117, P. Bubler 116 M.D. Buckland ¹³⁰, D. Budnikov ¹¹¹, H. Buesching ⁷⁰, S. Bufalino ³¹, O. Bugnon ¹¹⁷, P. Buhler ¹¹⁶, Z. Buthelezi ⁷⁴, ¹³⁴, J.B. Butt ¹⁴, S.A. Bysiak ¹²⁰, D. Caffarri ⁹³, M. Cai ²⁸, T. H. Caines ¹⁴⁸, A. Caliva ¹¹⁰, E. Calvo Villar ¹¹⁴, J.M.M. Camacho ¹²², R.S. Camacho ⁴⁶, P. Camerini ²⁴, F.D.M. Canedo ¹²³, F. Carnesecchi ³⁵, ²⁶, R. Caron ¹⁴⁰, J. Castillo Castellanos ¹⁴⁰, E.A.R. Casula ²³, F. Catalano ³¹, C. Ceballos Sanchez 77, P. Chakraborty 50, S. Chandra 143, S. Chapeland 35, M. Chartier 130, S. Chattopadhyay 143, S. Chattopadhyay 112, A. Chauvin 23, T.G. Chavez 46, C. Cheshkov 138, B. Cheynis 138, V. Chibante Barroso 35, D.D. Chinellato 124, S. Cho 63, P. Chochula 35, P. Christakoglou 93, Charten 130, S. Chochula 136, P. Christakoglou 137, S. Chochula 137, P. Christakoglou 137, S. Chartopadhyay 143, S. Chochula 137, P. Christakoglou 138, P. Christakoglou 138, P. Christakoglou 138, S. Chartopadhyay 143, S. Chochula 136, P. Chochula 136, P. Christakoglou 138, S. Chartopadhyay 143, S. Chochula 136, P. Christakoglou 138, S. Chartopadhyay 143, S. Chochula 136, P. Christakoglou 144, S. Chochula 136, P. Christakoglou 144, S. Chochula 146, S. Chochula 146, P. Christakoglou 146, S. Chochula C.H. Christensen 92, P. Christiansen 83, T. Chujo 136, C. Cicalo 56, L. Cifarelli 26, F. Cindolo 55, M.R. Ciupek ¹¹⁰, G. Clai ⁵⁵, I. J. Cleymans ¹²⁶, F. Colamaria ⁵⁴, J.S. Colburn ¹¹³, D. Colella ¹⁰⁹, 54,34,147, A. Collu ⁸², M. Colocci ³⁵, 26, M. Concas ⁶¹, III, G. Conesa Balbastre ⁸¹, Z. Conesa del Valle ⁸⁰, G. Contin ²⁴, J.G. Contreras ³⁸, M.L. Coquet ¹⁴⁰, T.M. Cormier ⁹⁹, P. Cortese ³², M.R. Cosentino ¹²⁵, F. Costa ³⁵, S. Costanza ^{29,59}, P. Crochet ¹³⁷, R. Cruz-Torres ⁸², E. Cuautle ⁷¹, P. Cui ⁷, L. Cunqueiro ⁹⁹, A. Dainese ⁵⁸, F.P.A. Damas ^{117,140}, M.C. Danisch ¹⁰⁷, A. Danu ⁶⁹, I. Das ¹¹², P. Das ⁸⁹, P. Das ⁴, S. Das ⁴, S. Dash ⁵⁰, S. De ⁸⁹, A. De Caro ³⁰, G. de Cataldo ⁵⁴, L. De Cilladi ²⁵, J. de Cuveland ⁴⁰, A. De Falco ²³, D. De Gruttola ³⁰, N. De Marco ⁶¹, C. De Martin ²⁴, S. De Pasquale ³⁰, S. Deb ⁵¹, H.F. Degenhardt ¹²³, K.R. Deja ¹⁴⁴, L. Dello Stritto ³⁰, S. Delsanto ²⁵, W. Deng ⁷, P. Dhankher ¹⁹, D. Di Bari ³⁴, A. Di Mauro ³⁵, R.A. Diaz ⁸, T. Dietel ¹²⁶, Y. Ding ^{138,7}, R. Divià ³⁵, D.U. Dixit ¹⁹, Ø. Djuvsland ²¹, U. Dmitrieva ⁶⁵, J. Do ⁶³, A. Dobrin ⁶⁹, B. Dönigus ⁷⁰, O. Dordic ²⁰, A.K. Dubey ¹⁴³, A. Dubla ^{110,93}, S. Dudi ¹⁰³, M. Dukhishyam ⁸⁹, P. Dupieux ¹³⁷, N. Dzalaiova ¹³, T.M. Eder ¹⁴⁶, R.J. Ehlers ⁹⁹, V.N. Eikeland ²¹, D. Elia ⁵⁴, B. Erazmus ¹¹⁷, F. Ercolessi ²⁶, F. Erhardt ¹⁰², A. Erokhin ¹¹⁵, M.R. Ersdal ²¹, B. Espagnon ⁸⁰, G. Eulisse ³⁵, D. Evans ¹¹³, S. Evdokimov ⁹⁴, L. Fabbietti ¹⁰⁸, M. Faggin ²⁸, J. Faivre ⁸¹, F. Fan ⁷, A. Fantoni ⁵³, M. Fasel ⁹⁹, P. Fecchio ³¹, A. Feliciello ⁶¹, G. Feofilov ¹¹⁵, A. Fernández Téllez ⁴⁶, A. Ferrero ¹⁴⁰, A. Ferretti ²⁵, V.J.G. Feuillard ¹⁰⁷, J. Figiel ¹²⁰, S. Filchagin ¹¹¹, D. Finogeev ⁶⁵, F.M. Fionda ^{56,21}, G. Fiorenza ^{35,109}, F. Flor ¹²⁷, A.N. Flores ¹²¹, S. Foertsch ⁷⁴, P. Foka ¹¹⁰, S. Fokin ⁹¹, E. Fragiacomo ⁶², E. Frajna ¹⁴⁷, U. Fuchs ³⁵, N. Funicello ³⁰, C. Furget ⁸¹, A. Furs ⁶⁵, J.J. Gaardhøje ⁹², M. Gagliardi ²⁵, A.M. Gago ¹¹⁴, A. Gal ¹³⁹, C.D. Galvan ¹²², P. Ganoti ⁸⁷, C. Garabatos ¹¹⁰, J.R.A. Garcia ⁴⁶, E. Garcia-Solis ¹⁰, K. Garg ¹¹⁷, C. Gargiulo ³⁵, A. Garibli ⁹⁰, K. Garner ¹⁴⁶, P. Gasik ¹¹⁰, E.F. Gauger ¹²¹, A. Gautam ¹²⁹, M.B. Gay Ducati ⁷², M. Germain ¹¹⁷, J. Ghosh ¹¹², P. Ghosh ¹⁴³, S.K. Ghosh ⁴, M. Giacalone ²⁶, P. Gianotti ⁵³, P. Giubellino ^{110,61}, P. Giubilato ²⁸, A.M.C. Glaenzer ¹⁴⁰, P. Glässel ¹⁰⁷, D.J.Q. Goh ⁸⁵, V. Gonzalez ¹⁴⁵, L.H. González-Trueba ⁷³, S. Gorbunov ⁴⁰, M. Gorgon ², L. Görlich ¹²⁰, S. Gotovac ³⁶, V. Grabski ⁷³, L.K. Graczykowski ¹⁴⁴, L. Greiner ⁸², A. Grelli ⁶⁴, C. Grigoras ³⁵, V. Grigoriev ⁹⁶, A. Grigoryan ^{1,1}, S. Grigoryan ^{77,1}, O.S. Groettvik ²¹, F. Grosa ^{35,61}, J.F. Grosse-Oetringhaus ³⁵, R. Grosso ¹¹⁰, G.G. Guardiano ¹²⁴, R. Guernane ⁸¹, M. Guilbaud ¹¹⁷, K. Gulbrandsen ⁹², T. Gunji ¹³⁵, A. Gupta ¹⁰⁴, R. Gupta ¹⁰⁴, I.B. Guzman ⁴⁶, S.P. Guzman ⁴⁶, L. Gyulai ¹⁴⁷, M.K. Habib ¹¹⁰, C. Hadjidakis ⁸⁰, G. Halimoglu ⁷⁰, H. Hamagaki ⁸⁵, G. Hamar ¹⁴⁷, M. Hamid ⁷, R. Hannigan ¹²¹, M.R. Haque ¹⁴⁴, ⁸⁹, A. Harlenderova ¹¹⁰, J.W. Harris ¹⁴⁸, A. Harton ¹⁰, J.A. Hasenbichler ³⁵, H. Hassan ⁹⁹, D. Hatzifotiadou ⁵⁵, P. Hauer ⁴⁴, L.B. Havener ¹⁴⁸, S. Hayashi ¹³⁵, S.T. Heckel ¹⁰⁸, E. Hellbär ⁷⁰,

H. Helstrup ³⁷, T. Herman ³⁸, E.G. Hernandez ⁴⁶, G. Herrera Corral ⁹, F. Herrmann ¹⁴⁶, K.F. Hetland ³⁷, H. Hillemanns ³⁵, C. Hills ¹³⁰, B. Hippolyte ¹³⁹, B. Hofman ⁶⁴, B. Hohlweger ^{93,108}, J. Honermann ¹⁴⁶, G.H. Hong ¹⁴⁹, D. Horak ³⁸, S. Hornung ¹¹⁰, A. Horzyk ², R. Hosokawa ¹⁵, P. Hristov ³⁵, C. Huang ⁸⁰, C. Hughes ¹³³, P. Huhn ⁷⁰, T.J. Humanic ¹⁰⁰, H. Hushnud ¹¹², L.A. Husova ¹⁴⁶, A. Hutson ¹²⁷, D. Hutter ⁴⁰, J.P. Iddon ^{35,130}, R. Ilkaev ¹¹¹, H. Ilyas ¹⁴, M. Inaba ¹³⁶, G.M. Innocenti ³⁵, M. Ippolitov ⁹¹, A. Isakov ^{38,98}, M.S. Islam ¹¹², M. Ivanov ¹⁰⁰, V. Ivanov ¹⁰¹, V. Izucheev ⁹⁴, M. Jablonski ², B. Jacak ⁸², N. Jacazio ³⁵, P.M. Jacobs 82, S. Jadlovska 119, J. Jadlovsky 119, S. Jaelani 64, C. Jahnke 124,123, M.J. Jakubowska 144, M.A. Janik ¹⁴⁴, T. Janson ⁷⁶, M. Jercic ¹⁰², O. Jevons ¹¹³, F. Jonas ^{99,146}, P.G. Jones ¹¹³, J.M. Jowett ^{35,110}, J. Jung ⁷⁰, M. Jung ⁷⁰, A. Junique ³⁵, A. Jusko ¹¹³, J. Kaewjai ¹¹⁸, P. Kalinak ⁶⁶, A. Kalweit ³⁵, V. Kaplin ⁹⁶, S. Kar ⁷, A. Karasu Uysal ⁷⁹, D. Karatovic ¹⁰², O. Karavichev ⁶⁵, T. Karavicheva ⁶⁵, P. Karczmarczyk ¹⁴⁴, E. Karpechev ⁶⁵, A. Kazantsev ⁹¹, U. Kebschull ⁷⁶, R. Keidel ⁴⁸, D.L.D. Keijdener ⁶⁴, M. Keil ³⁵, B. Ketzer ⁴⁴, E. Karpechev ⁶⁵, A. Kazantsev ⁹¹, U. Kebschull ⁷⁶, R. Keidel ⁴⁸, D.L.D. Keijdener ⁶⁴, M. Keil ³⁵, B. Ketzer ⁴⁴, Z. Khabanova ⁹³, A.M. Khan ⁷, S. Khan ¹⁶, A. Khanzadeev ¹⁰¹, Y. Kharlov ⁹⁴, A. Khatun ¹⁶, A. Khuntia ¹²⁰, B. Kileng ³⁷, B. Kim ^{17,63}, D. Kim ¹⁴⁹, D.J. Kim ¹²⁸, E.J. Kim ⁷⁵, J. Kim ¹⁴⁹, J.S. Kim ⁴², J. Kim ¹⁰⁷, J. Kim ¹⁴⁹, J. Kim ¹⁴⁹, S. Kirsch ⁷⁰, I. Kisel ⁴⁰, S. Kiselev ⁹⁵, A. Kisiel ¹⁴⁴, J.P. Kitowski ², J.L. Klay ⁶, J. Klein ³⁵, S. Klein ⁸², C. Klein-Bösing ¹⁴⁶, M. Kleiner ⁷⁰, T. Klemenz ¹⁰⁸, A. Kluge ³⁵, A.G. Knospe ¹²⁷, C. Kobdaj ¹¹⁸, M.K. Köhler ¹⁰⁷, T. Kollegger ¹¹⁰, A. Kondratyev ⁷⁷, N. Kondratyeva ⁹⁶, E. Kondratyuk ⁹⁴, J. Konig ⁷⁰, S.A. Konigstorfer ¹⁰⁸, P.J. Konopka ^{35,2}, G. Kornakov ¹⁴⁴, S.D. Koryciak ², L. Koska ¹¹⁹, A. Kotliarov ⁹⁸, O. Kovalenko ⁸⁸, V. Kovalenko ¹¹⁵, M. Kowalski ¹²⁰, I. Králik ⁶⁶, A. Kravčáková ³⁹, L. Kreis ¹¹⁰, M. Krivda ^{113,66}, F. Krizek ⁹⁸, K. Krizkova Gajdosova ³⁸, M. Kroesen ¹⁰⁷, M. Krüger ⁷⁰, E. Kryshen ¹⁰¹, M. Krzewicki ⁴⁰, V. Kučera ³⁵, C. Kuhn ¹³⁹, P.G. Kuijer ⁹³, T. Kumaoka ¹³⁶, D. Kumar ¹⁰³, N. Kumar ¹⁰³, S. Kundu ^{35,89}, P. Kurashvili ⁸⁸, A. Kurenin ⁶⁵, A.B. Kurenin ⁶⁵ D. Kumar ¹⁴³, L. Kumar ¹⁰³, N. Kumar ¹⁰³, S. Kundu ^{35,89}, P. Kurashvili ⁸⁸, A. Kurepin ⁶⁵, A.B. Kurepin ⁶⁵, A. Kuryakin ¹¹¹, S. Kushpil ⁹⁸, J. Kvapil ¹¹³, M.J. Kweon ⁶³, J.Y. Kwon ⁶³, Y. Kwon ¹⁴⁹, S.L. La Pointe ⁴⁰, P. La Rocca ²⁷, Y.S. Lai ⁸², A. Lakrathok ¹¹⁸, M. Lamanna ³⁵, R. Langoy ¹³², K. Lapidus ³⁵, P. Larionov ⁵³, E. Laudi ³⁵, L. Lautner ^{35,108}, R. Lavicka ³⁸, T. Lazareva ¹¹⁵, R. Lea ^{142,24,59}, J. Lee ¹³⁶, J. Lehrbach ⁴⁰, R.C. Lemmon ⁹⁷, I. León Monzón ¹²², E.D. Lesser ¹⁹, M. Lettrich ^{35,108}, P. Lévai ¹⁴⁷, X. Li ¹¹, X.L. Li ⁷, J. Lien ¹³², R. Lietava ¹¹³, B. Lim ¹⁷, S.H. Lim ¹⁷, V. Lindenstruth ⁴⁰, A. Lindner ⁴⁹, C. Lippmann ¹¹⁰, A. Liu ¹⁹, J. Liu ¹³⁰, I.M. Lofnes ²¹, V. Loginov ⁹⁶, C. Loizides ⁹⁹, P. Loncar ³⁶, J.A. Lopez ¹⁰⁷, X. Lopez ¹³⁷, E. López Torres ⁸, J.R. Luhder ¹⁴⁶, M. Lunardon ²⁸, G. Luparello ⁶², Y.G. Ma ⁴¹, A. Maevskaya ⁶⁵, M. Mager ³⁵, T. Mahmoud ⁴⁴, A. Maire ¹³⁹, M. Malaev ¹⁰¹, Q.W. Malik ²⁰, L. Malinina ^{77,IV}, D. Mal'Kevich ⁹⁵, N. Mallick ⁵¹, P. Malzacher ¹¹⁰, G. Mandaglio ^{33,57}, V. Manko ⁹¹, F. Manso ¹³⁷, V. Manzari ⁵⁴, Y. Mao ⁷, J. Mareš ⁶⁸, G.V. Margagliotti ²⁴, A. Margotti ⁵⁵, A. Marín ¹¹⁰, C. Markert ¹²¹, M. Marquard ⁷⁰, N.A. Martin ¹⁰⁷, P. Martinengo ³⁵, J.L. Martinez ¹²⁷, M.I. Martínez ⁴⁶, G. Martínez García ¹¹⁷, S. Masciocchi ¹¹⁰, M. Masera ²⁵, A. Masoni ⁵⁶, L. Massacrier ⁸⁰, A. Mastroserio ^{141,54}, A.M. Mathis ¹⁰⁸, O. Matonoha ⁸³, P.F.T. Matuoka ¹²³, A. Matyja ¹²⁰, C. Mayer ¹²⁰, A.L. Mazuecos ³⁵, F. Mazzaschi ²⁵, M. Mazzilli ³⁵, M.A. Mazzoni ⁶⁰, J.E. Mdhluli ¹³⁴, A.F. Mechler ⁷⁰, F. Meddi ²², Y. Melikyan ⁶⁵, A. Menchaca-Rocha ⁷³, E. Meninno ^{116,30}, A.S. Menon ¹²⁷, M. Meres ¹³, S. Mhlanga ^{126,74}, Y. Miake ¹³⁶, L. Micheletti ^{61,25}, L.C. Migliorin ¹³⁸, D.L. Mihaylov ¹⁰⁸, K. Mikhaylov ^{77,95}, A.N. Mishra ¹⁴⁷, D. Miśkowiec ¹¹⁰, A. Modak ⁴, A.P. Modak ⁴, A.P. Modak ⁸, M. Mohanty ⁸, M. D. Miśkowiec ¹¹⁰, A. Modak ⁴, A.P. Mohanty ⁶⁴, B. Mohanty ⁸⁹, M. Mohisin Khan ¹⁶, Z. Moravcova ⁹², C. Mordasini ¹⁰⁸, D.A. Moreira De Godoy ¹⁴⁶, L.A.P. Moreno ⁴⁶, I. Morozov ⁶⁵, A. Morsch ³⁵, T. Mrnjavac ³⁵, V. Muccifora ⁵³, E. Mudnic ³⁶, D. Mühlheim ¹⁴⁶, S. Muhuri ¹⁴³, J.D. Mulligan ⁸², A. Mulliri ²³, M.G. Munhoz ¹²³, R.H. Munzer ⁷⁰, H. Murakami ¹³⁵, S. Murray ¹²⁶, L. Musa ³⁵, J. Musinsky ⁶⁶, C.J. Myers ¹²⁷, J.W. Myrcha ¹⁴⁴, B. Naik ^{134,50}, R. Nair ⁸⁸, B.K. Nandi ⁵⁰, R. Nania ⁵⁵, E. Nappi ⁵⁴, M.U. Naru ¹⁴, A.F. Nassirpour ⁸³, A. Nath ¹⁰⁷, C. Nattrass ¹³³, A. Neagu ²⁰, L. Nellen ⁷¹, S.V. Nesbo ³⁷, G. Neskovic ⁴⁰, D. Nesterov ¹¹⁵, B.S. Nielsen ⁹², S. Nikolaev ⁹¹, S. Nikulin ⁹¹, V. Nikulin ¹⁰¹, F. Noferini ⁵⁵, G. Neskovic ⁴⁰, D. Nesterov ¹¹³, B.S. Nielsen ⁹², S. Nikolaev ⁹¹, S. Nikulin ⁹¹, V. Nikulin ¹⁰¹, F. Noferini ⁵⁵, S. Noh ¹², P. Nomokonov ⁷⁷, J. Norman ¹³⁰, N. Novitzky ¹³⁶, P. Nowakowski ¹⁴⁴, A. Nyanin ⁹¹, J. Nystrand ²¹, M. Ogino ⁸⁵, A. Ohlson ⁸³, V.A. Okorokov ⁹⁶, J. Oleniacz ¹⁴⁴, A.C. Oliveira Da Silva ¹³³, M.H. Oliver ¹⁴⁸, A. Onnerstad ¹²⁸, C. Oppedisano ⁶¹, A. Ortiz Velasquez ⁷¹, T. Osako ⁴⁷, A. Oskarsson ⁸³, J. Otwinowski ¹²⁰, K. Oyama ⁸⁵, Y. Pachmayer ¹⁰⁷, S. Padhan ⁵⁰, D. Pagano ^{142,59}, G. Paić ⁷¹, A. Palasciano ⁵⁴, J. Pan ¹⁴⁵, S. Panebianco ¹⁴⁰, P. Pareek ¹⁴³, J. Park ⁶³, J.E. Parkkila ¹²⁸, S.P. Pathak ¹²⁷, R.N. Patra ^{104,35}, B. Paul ²³, J. Pazzini ^{142,59}, H. Pei ⁷, T. Peitzmann ⁶⁴, X. Peng ⁷, L.G. Pereira ⁷², H. Pereira Da Costa ¹⁴⁰, D. Peresunko ⁹¹, G.M. Perez ⁸, S. Perrin ¹⁴⁰, Y. Pestov ⁵, V. Petráček ³⁸, M. Petrovici ⁴⁹, R.P. Pezzi ⁷², S. Piano ⁶², M. Pikna ¹³, P. Pillot ¹¹⁷, O. Pinazza ^{55,35}, L. Pinsky ¹²⁷, C. Pinto ²⁷, S. Pisano ⁵³, M. Płoskoń ⁸², M. Planinic ¹⁰², F. Pliquett ⁷⁰, M.C. Poghosyan ⁹⁹, R. Polichtchouk ⁹⁴, S. Politano ³¹, N. Polick ¹⁰², A. Pon ⁴⁹ M. Planinic ¹⁰², F. Pliquett ⁷⁰, M.G. Poghosyan ⁹⁹, B. Polichtchouk ⁹⁴, S. Politano ³¹, N. Poljak ¹⁰², A. Pop ⁴⁹,

S. Porteboeuf-Houssais ¹³⁷, J. Porter ⁸², V. Pozdniakov ⁷⁷, S.K. Prasad ⁴, R. Preghenella ⁵⁵, F. Prino ⁶¹, C.A. Pruneau ¹⁴⁵, I. Pshenichnov ⁶⁵, M. Puccio ³⁵, S. Qiu ⁹³, L. Quaglia ²⁵, R.E. Quishpe ¹²⁷, S. Ragoni ¹¹³, A. Rakotozafindrabe ¹⁴⁰, L. Ramello ³², F. Rami ¹³⁹, S.A.R. Ramirez ⁴⁶, A.G.T. Ramos ³⁴, T.A. Rancien ⁸¹, R. Raniwala ¹⁰⁵, S. Raniwala ¹⁰⁵, S.S. Räsänen ⁴⁵, R. Rath ⁵¹, I. Ravasenga ⁹³, K.F. Read ^{99,133}, A.R. Redelbach ⁴⁰, K. Redlich ^{88,V}, A. Rehman ²¹, P. Reichelt ⁷⁰, F. Reidt ³⁵, H.A. Reme-ness ³⁷, R. Renfordt ⁷⁰, Z. Rescakova ³⁹, K. Reygers ¹⁰⁷, A. Riabov ¹⁰¹, V. Riabov ¹⁰¹, T. Richert ^{83,92}, M. Richter ²⁰, W. Riegler ³⁵, F. Riggi ²⁷, C. Ristea ⁶⁹, S.P. Rode ⁵¹, M. Rodríguez Cahuantzi ⁴⁶, K. Røed ²⁰, R. Rogalev ⁹⁴, E. Rogochaya ⁷⁷, T.S. Rogoschinski ⁷⁰, D. Rohr ³⁵, D. Röhrich ²¹, P.F. Rojas ⁴⁶, P.S. Rokita ¹⁴⁴, F. Ronchetti ⁵³, A. Rosano ^{33,57}, E.D. Rosas ⁷¹, A. Rossi ⁵⁸, A. Rotondi ^{29,59}, A. Roy ⁵¹, P. Roy ¹¹², S. Roy ⁵⁰, N. Rubini ²⁶, O.V. Rueda ⁸³, R. Rui ²⁴, B. Rumyantsev ⁷⁷, P.G. Russek ², A. Rustamov ⁹⁰, E. Ryabinkin ⁹¹, Y. Ryabov ¹⁰¹, A. Rybicki ¹²⁰, H. Rytkonen ¹²⁸, W. Rzesa ¹⁴⁴, O.A.M. Saarimaki ⁴⁵, R. Sadek ¹¹⁷, S. Sadovsky ⁹⁴, J. Saetre ²¹, K. Šafařík ³⁸, S.K. Saha ¹⁴³, S. Saha ⁸⁹, B. Sahoo ⁵⁰, P. Sahoo ⁵⁰, R. Sahoo ⁵¹, S. Sahoo ⁶⁷, D. Sahu ⁵¹, P.K. Sahu ⁶⁷, J. Saini ¹⁴³, S. Sakai ¹³⁶, S. Sambyal ¹⁰⁴, V. Samsonov ^{101,96,1}, D. Sarkar ¹⁴⁵, N. Sarkar ¹⁴³, P. Sarma ⁴³, V.M. Sarti ¹⁰⁸, M.H.P. Sas ¹⁴⁸, J. Schambach ^{99,121}, H.S. Scheid ⁷⁰, C. Schiaua ⁴⁹, R. Schicker ¹⁰⁷, A. Schmah ¹⁰⁷, C. Schmidt ¹¹⁰, H.R. Schmidt ¹⁰⁶, M.O. Schmidt ¹⁰⁷, M. Schmidt ¹⁰⁶, N.V. Schmidt ^{99,70} A.R. Schmidt A.R. N. Sharma ¹⁰³, S. Sharma ¹⁰⁴, O. Sheibani ¹²⁷, K. Shigaki ⁴⁷, M. Shimomura ⁸⁶, S. Shirinkin ⁹⁵, Q. Shou ⁴¹, Y. Sibiriak ⁹¹, S. Siddhanta ⁵⁶, T. Siemiarczuk ⁸⁸, T.F. Silva ¹²³, D. Silvermyr ⁸³, G. Simonetti ³⁵, B. Singh ¹⁰⁸, R. Singh ⁸⁹, R. Singh ¹⁰⁴, R. Singh ⁵¹, V.K. Singh ¹⁴³, V. Singhal ¹⁴³, T. Sinha ¹¹², B. Sitar ¹³, M. Sitta ³², T.B. Skaali ²⁰, G. Skorodumovs ¹⁰⁷, M. Slupecki ⁴⁵, N. Smirnov ¹⁴⁸, R.J.M. Snellings ⁶⁴, C. Soncco ¹¹⁴, J. Song ¹²⁷, A. Songmoolnak ¹¹⁸, F. Soramel ²⁸, S. Sorensen ¹³³, I. Sputowska ¹²⁰, J. Stachel ¹⁰⁷, I. Stan ⁶⁹, P.J. Steffanic ¹³³, S.F. Stiefelmaier ¹⁰⁷, D. Stocco ¹¹⁷, I. Storehaug ²⁰, M.M. Storetvedt ³⁷, C.P. Stylianidis ⁹³, A.A.P. Suaide ¹²³, T. Sugitate ⁴⁷, C. Suire ⁸⁰, M. Suljic ³⁵, R. Sultanov ⁹⁵, M. Šumbera ⁹⁸, V. Sumberia ¹⁰⁴, S. Sumowidagdo ⁵², S. Swain ⁶⁷, A. Szabo ¹³, I. Szarka ¹³, U. Tabassam ¹⁴, S.F. Taghavi ¹⁰⁸, G. Taillepied ¹³⁷, J. Takahashi ¹²⁴, G.J. Tambave ²¹, S. Tang ^{137,7}, Z. Tang ¹³¹, M. Tarhini ¹¹⁷, M.G. Tarzila ⁴⁹, A. Tauro ³⁵, G. Tejeda Muñoz ⁴⁶, A. Telesca ³⁵, L. Terlizzi ²⁵, C. Terrevoli ¹²⁷, G. Tersimonov ³, S. Thakur ¹⁴³, D. Thomas ¹²¹, R. Tieulent ¹³⁸, A. Tikhonov ⁶⁵, A.R. Timmins ¹²⁷, M. Tkacik ¹¹⁹, A. Toia ⁷⁰, N. Topilskaya ⁶⁵, M. Topi ⁵³, F. Torales-Acosta ¹⁹, T. Tork ⁸⁰, S.R. Torres ³⁸, A. Trifiró ^{33,57}, S. Tripathy ^{55,71}, T. Tripathy ⁵⁰, S. Trogolo ^{35,28}, G. Trombetta ³⁴, V. Trubnikov ³, W.H. Trzaska ¹²⁸, T.P. Trzcinski ¹⁴⁴, B.A. Trzeciak ³⁸, A. Tumkin ¹¹¹, R. Turrisi ⁵⁸, T.S. Tveter ²⁰, K. Ullaland ²¹, A. Uras ¹³⁸, M. Urioni ^{59,142}, G.L. Usai ²³, M. Valle ^{59,29}, S. Vallero ⁶¹, N. van der Kolk ⁶⁴, L.V.R. van Doremalen ⁶⁴, M. van Leeuwen ⁹³, M. Vala³⁹, N. Valle^{59,29}, S. Vallero⁶¹, N. van der Kolk⁶⁴, L.V.R. van Doremalen⁶⁴, M. van Leeuwen⁹³, P. Vande Vyvre ³⁵, D. Varga ¹⁴⁷, Z. Varga ¹⁴⁷, M. Varga-Kofarago ¹⁴⁷, A. Vargas ⁴⁶, M. Vasileiou ⁸⁷, A. Vasiliev ⁹¹, O. Vázquez Doce ¹⁰⁸, V. Vechernin ¹¹⁵, E. Vercellin ²⁵, S. Vergara Limón ⁴⁶, L. Vermunt ⁶⁴, R. Vértesi ¹⁴⁷, M. Verweij ⁶⁴, L. Vickovic ³⁶, Z. Vilakazi ¹³⁴, O. Villalobos Baillie ¹¹³, G. Vino ⁵⁴, A. Vinogradov ⁹¹, T. Virgili ³⁰, V. Vislavicius ⁹², A. Vodopyanov ⁷⁷, B. Volkel ³⁵, M.A. Völkl ¹⁰⁷, K. Voloshin ⁹⁵, S.A. Voloshin ¹⁴⁵, G. Volpe ³⁴, B. von Haller ³⁵, I. Vorobyev ¹⁰⁸, D. Voscek ¹¹⁹, J. Vrláková ³⁹, B. Wagner ²¹, C. Wang ⁴¹, D. Wang ⁴¹, M. Weber ¹¹⁶, R.J.G.V. Weelden ⁹³, A. Wegrzynek ³⁵, S.C. Wenzel ³⁵, J.P. Wessels ¹⁴⁶, J. Wiechula ⁷⁰, J. Wikne ²⁰, G. Wilk ⁸⁸, J. Wilkinson ¹¹⁰, G.A. Willems ¹⁴⁶, B. Windelband ¹⁰⁷, M. Winn ¹⁴⁰, W.E. Witt ¹³³, J.R. Wright ¹²¹, W. Wu ⁴¹, Y. Wu ¹³¹, R. Xu ⁷, S. Yalcin ⁷⁹, Y. Yamaguchi ⁴⁷, K. Yamakawa ⁴⁷, S. Yang ²¹, S. Yano ⁴⁷, ¹⁴⁰, Z. Yin ⁷, H. Yokoyama ⁶⁴, I.-K. Yoo ¹⁷, J.H. Yoon ⁶³, S. Yuan ²¹, A. Yuncu ¹⁰⁷, V. Zaccolo ²⁴, A. Zaman ¹⁴, C. Zampolli ³⁵, H.J.C. Zanoli ⁶⁴, N. Zardoshti ³⁵, A. Zarochentsev ¹¹⁵, P. Závada ⁶⁸, N. Zaviyalov ¹¹¹, H. Zbroszczyk ¹⁴⁴, M. Zhalov ¹⁰¹, S. Zhang ⁴¹, X. Zhang ⁷, Y. Zhang ¹³¹, V. Zherebchevskii ¹¹⁵, Y. Zhi ¹¹, D. Zhou ⁷, Y. Zhou ⁹², J. Zhu ^{7,110}, Y. Zhu⁷, A. Zichichi²⁶, G. Zinovjev³, N. Zurlo^{142,59}

¹ A.I. Alikhanyan National Science Laboratory (Yerevan Physics Institute) Foundation, Yerevan, Armenia

² AGH University of Science and Technology, Cracow, Poland

³ Bogolyubov Institute for Theoretical Physics, National Academy of Sciences of Ukraine, Kiev, Ukraine

Bose Institute, Department of Physics and Centre for Astroparticle Physics and Space Science (CAPSS), Kolkata, India

⁵ Budker Institute for Nuclear Physics, Novosibirsk, Russia

⁶ California Polytechnic State University, San Luis Obispo, CA, United States

⁷ Central China Normal University, Wuhan, China

⁸ Centro de Aplicaciones Tecnológicas y Desarrollo Nuclear (CEADEN), Havana, Cuba

- ⁹ Centro de Investigación y de Estudios Avanzados (CINVESTAV), Mexico City and Mérida, Mexico
- 10 Chicago State University, Chicago, IL, United States
- 11 China Institute of Atomic Energy, Beijing, China
- ¹² Chungbuk National University, Cheongju, Republic of Korea
- 13 Comenius University Bratislava, Faculty of Mathematics, Physics and Informatics, Bratislava, Slovakia
- ¹⁴ COMSATS University Islamabad, Islamabad, Pakistan
- ¹⁵ Creighton University, Omaha, NE, United States
- ¹⁶ Department of Physics, Aligarh Muslim University, Aligarh, India
- ¹⁷ Department of Physics, Pusan National University, Pusan, Republic of Korea
- ¹⁸ Department of Physics, Sejong University, Seoul, Republic of Korea
- ¹⁹ Department of Physics, University of California, Berkeley, CA, United States
- ²⁰ Department of Physics, University of Oslo, Oslo, Norway
- ²¹ Department of Physics and Technology, University of Bergen, Bergen, Norway
- ²² Dipartimento di Fisica dell'Università 'La Sapienza' and Sezione INFN, Rome, Italy
- ²³ Dipartimento di Fisica dell'Università and Sezione INFN, Cagliari, Italy
- ²⁴ Dipartimento di Fisica dell'Università and Sezione INFN. Trieste. Italy
- ²⁵ Dipartimento di Fisica dell'Università and Sezione INFN, Turin, Italy
- ²⁶ Dipartimento di Fisica e Astronomia dell'Università and Sezione INFN, Bologna, Italy
- ²⁷ Dipartimento di Fisica e Astronomia dell'Università and Sezione INFN, Catania, Italy
- ²⁸ Dipartimento di Fisica e Astronomia dell'Università and Sezione INFN, Padova, Italy
- ²⁹ Dipartimento di Fisica e Nucleare e Teorica, Università di Pavia, Pavia, Italy
- ³⁰ Dipartimento di Fisica 'E.R. Caianiello' dell'Università and Gruppo Collegato INFN, Salerno, Italy
- ³¹ Dipartimento DISAT del Politecnico and Sezione INFN, Turin, Italy
- 32 Dipartimento di Scienze e Innovazione Tecnologica dell'Università del Piemonte Orientale and INFN Sezione di Torino, Alessandria, Italy
- ³³ Dipartimento di Scienze MIFT, Università di Messina, Messina, Italy
- ³⁴ Dipartimento Interateneo di Fisica 'M. Merlin' and Sezione INFN, Bari, Italy
- 35 European Organization for Nuclear Research (CERN), Geneva, Switzerland
- ³⁶ Faculty of Electrical Engineering, Mechanical Engineering and Naval Architecture, University of Split, Split, Croatia
- ³⁷ Faculty of Engineering and Science, Western Norway University of Applied Sciences, Bergen, Norway
- ³⁸ Faculty of Nuclear Sciences and Physical Engineering, Czech Technical University in Prague, Prague, Czech Republic
- ³⁹ Faculty of Science, P.J. Šafárik University, Košice, Slovakia
- ⁴⁰ Frankfurt Institute for Advanced Studies, Johann Wolfgang Goethe-Universität Frankfurt, Frankfurt, Germany
- ⁴¹ Fudan University, Shanghai, China
- ⁴² Gangneung-Wonju National University, Gangneung, Republic of Korea
- ⁴³ Gauhati University, Department of Physics, Guwahati, India
- ⁴⁴ Helmholtz-Institut für Strahlen- und Kernphysik, Rheinische Friedrich-Wilhelms-Universität Bonn, Bonn, Germany
- 45 Helsinki Institute of Physics (HIP), Helsinki, Finland
- ⁴⁶ High Energy Physics Group, Universidad Autónoma de Puebla, Puebla, Mexico
- 47 Hiroshima University, Hiroshima, Japan
- 48 Hochschule Worms, Zentrum für Technologietransfer und Telekommunikation (ZTT), Worms, Germany
- ⁴⁹ Horia Hulubei National Institute of Physics and Nuclear Engineering, Bucharest, Romania
- ⁵⁰ Indian Institute of Technology Bombay (IIT), Mumbai, India
- ⁵¹ Indian Institute of Technology Indore, Indore, India
- ⁵² Indonesian Institute of Sciences, Jakarta, Indonesia
- 53 INFN, Laboratori Nazionali di Frascati, Frascati, Italy
- 54 INFN, Sezione di Bari, Bari, Italy
- ⁵⁵ INFN, Sezione di Bologna, Bologna, Italy
- ⁵⁶ INFN, Sezione di Cagliari, Cagliari, Italy
- ⁵⁷ INFN, Sezione di Catania, Catania, Italy
- ⁵⁸ INFN, Sezione di Padova, Padova, Italy
- ⁵⁹ INFN, Sezione di Pavia, Pavia, Italy
- ⁶⁰ INFN, Sezione di Roma, Rome, Italy
- ⁶¹ INFN, Sezione di Torino, Turin, Italy
- 62 INFN, Sezione di Trieste, Trieste, Italy
- 63 Inha University, Incheon, Republic of Korea
- ⁶⁴ Institute for Gravitational and Subatomic Physics (GRASP), Utrecht University/Nikhef, Utrecht, Netherlands
- 65 Institute for Nuclear Research, Academy of Sciences, Moscow, Russia
- ⁶⁶ Institute of Experimental Physics, Slovak Academy of Sciences, Košice, Slovakia
- ⁶⁷ Institute of Physics, Homi Bhabha National Institute, Bhubaneswar, India
- ⁶⁸ Institute of Physics of the Czech Academy of Sciences, Prague, Czech Republic
- ⁶⁹ Institute of Space Science (ISS), Bucharest, Romania
- ⁷⁰ Institut für Kernphysik, Johann Wolfgang Goethe-Universität Frankfurt, Frankfurt, Germany
- 71 Instituto de Ciencias Nucleares, Universidad Nacional Autónoma de México, Mexico City, Mexico
- ⁷² Instituto de Física, Universidade Federal do Rio Grande do Sul (UFRGS), Porto Alegre, Brazil
- ⁷³ Instituto de Física, Universidad Nacional Autónoma de México, Mexico City, Mexico
- ⁷⁴ iThemba LABS, National Research Foundation, Somerset West, South Africa
- ⁷⁵ Jeonbuk National University, Jeonju, Republic of Korea
- ⁷⁶ Johann-Wolfgang-Goethe Universität Frankfurt Institut für Informatik, Fachbereich Informatik und Mathematik, Frankfurt, Germany
- ⁷⁷ Joint Institute for Nuclear Research (JINR), Dubna, Russia
- 78 Korea Institute of Science and Technology Information, Daejeon, Republic of Korea
- ⁷⁹ KTO Karatay University, Konya, Turkey
- ⁸⁰ Laboratoire de Physique des 2 Infinis, Irène Joliot-Curie, Orsay, France
- ⁸¹ Laboratoire de Physique Subatomique et de Cosmologie, Université Grenoble-Alpes, CNRS-IN2P3, Grenoble, France
- ⁸² Lawrence Berkeley National Laboratory, Berkeley, CA, United States
- ⁸³ Lund University Department of Physics, Division of Particle Physics, Lund, Sweden
- 84 Moscow Institute for Physics and Technology, Moscow, Russia
- ⁸⁵ Nagasaki Institute of Applied Science, Nagasaki, Japan
- ⁸⁶ Nara Women's University (NWU), Nara, Japan
- ⁸⁷ National and Kapodistrian University of Athens, School of Science, Department of Physics, Athens, Greece
- 88 National Centre for Nuclear Research, Warsaw, Poland

- ⁸⁹ National Institute of Science Education and Research, Homi Bhabha National Institute, Jatni, India
- ⁹⁰ National Nuclear Research Center, Baku, Azerbaijan
- ⁹¹ National Research Centre Kurchatov Institute, Moscow, Russia
- 92 Niels Bohr Institute, University of Copenhagen, Copenhagen, Denmark
- ⁹³ Nikhef, National institute for subatomic physics, Amsterdam, Netherlands
- ⁹⁴ NRC Kurchatov Institute IHEP, Protvino, Russia
- 95 NRC Kurchatov Institute ITEP, Moscow, Russia
- ⁹⁶ NRNU Moscow Engineering Physics Institute, Moscow, Russia
- ⁹⁷ Nuclear Physics Group, STFC Daresbury Laboratory, Daresbury, United Kingdom
- 98 Nuclear Physics Institute of the Czech Academy of Sciences, Řež u Prahy, Czech Republic
- ⁹⁹ Oak Ridge National Laboratory, Oak Ridge, TN, United States
- 100 Ohio State University, Columbus, OH, United States
- ¹⁰¹ Petersburg Nuclear Physics Institute, Gatchina, Russia
- 102 Physics department, Faculty of science, University of Zagreb, Zagreb, Croatia
- ¹⁰³ Physics Department, Panjab University, Chandigarh, India
- 104 Physics Department, University of Jammu, Jammu, India
- 105 Physics Department, University of Rajasthan, Jaipur, India
- ¹⁰⁶ Physikalisches Institut, Eberhard-Karls-Universität Tübingen, Tübingen, Germany
- ¹⁰⁷ Physikalisches Institut, Ruprecht-Karls-Universität Heidelberg, Heidelberg, Germany
- ¹⁰⁸ Physik Department, Technische Universität München, Munich, Germany
- 109 Politecnico di Bari and Sezione INFN, Bari, Italy
- 110 Research Division and ExtreMe Matter Institute EMMI, GSI Helmholtzzentrum für Schwerionenforschung GmbH, Darmstadt, Germany
- 111 Russian Federal Nuclear Center (VNIIEF), Sarov, Russia
- 112 Saha Institute of Nuclear Physics, Homi Bhabha National Institute, Kolkata, India
- ¹¹³ School of Physics and Astronomy, University of Birmingham, Birmingham, United Kingdom
- ¹¹⁴ Sección Física, Departamento de Ciencias, Pontificia Universidad Católica del Perú, Lima, Peru
- ¹¹⁵ St. Petersburg State University, St. Petersburg, Russia
- 116 Stefan Meyer Institut für Subatomare Physik (SMI), Vienna, Austria
- ¹¹⁷ SUBATECH, IMT Atlantique, Université de Nantes, CNRS-IN2P3, Nantes, France
- ¹¹⁸ Suranaree University of Technology, Nakhon Ratchasima, Thailand
- 119 Technical University of Košice, Košice, Slovakia
- ¹²⁰ The Henryk Niewodniczanski Institute of Nuclear Physics, Polish Academy of Sciences, Cracow, Poland
- 121 The University of Texas at Austin, Austin, TX, United States
- 122 Universidad Autónoma de Sinaloa, Culiacán, Mexico
- 123 Universidade de São Paulo (USP), São Paulo, Brazil
- ¹²⁴ Universidade Estadual de Campinas (UNICAMP), Campinas, Brazil
- 125 Universidade Federal do ABC. Santo Andre. Brazil
- ¹²⁶ University of Cape Town, Cape Town, South Africa
- ¹²⁷ University of Houston, Houston, TX, United States
- ¹²⁸ University of Jyväskylä, Jyväskylä, Finland
- 129 University of Kansas, Lawrence, KS, United States
- 130 University of Liverpool, Liverpool, United Kingdom
- 131 University of Science and Technology of China, Hefei, China
- 132 University of South-Eastern Norway, Tonsberg, Norway
- 133 University of Tennessee, Knoxville, TN, United States
- ¹³⁴ University of the Witwatersrand, Johannesburg, South Africa
- ¹³⁵ University of Tokyo, Tokyo, Japan
- ¹³⁶ University of Tsukuba, Tsukuba, Japan
- ¹³⁷ Université Clermont Auvergne, CNRS/IN2P3, LPC, Clermont-Ferrand, France
- 138 Université de Lyon, CNRS/IN2P3, Institut de Physique des 2 Infinis de Lyon, Lyon, France
- ¹³⁹ Université de Strasbourg, CNRS, IPHC UMR 7178, F-67000 Strasbourg, France
- 140 Université Paris-Saclay Centre d'Etudes de Saclay (CEA), IRFU, Départment de Physique Nucléaire (DPhN), Saclay, France
- ¹⁴¹ Università degli Studi di Foggia, Foggia, Italy
- ¹⁴² Università di Brescia, Brescia, Italy
- ¹⁴³ Variable Energy Cyclotron Centre, Homi Bhabha National Institute, Kolkata, India
- 144 Warsaw University of Technology, Warsaw, Poland
- ¹⁴⁵ Wayne State University, Detroit, MI, United States
- ¹⁴⁶ Westfälische Wilhelms-Universität Münster, Institut für Kernphysik, Münster, Germany
- ¹⁴⁷ Wigner Research Centre for Physics, Budapest, Hungary
- ¹⁴⁸ Yale University, New Haven, CT, United States
- ¹⁴⁹ Yonsei University, Seoul, Republic of Korea
- ^I Deceased.
- Il Also at: Italian National Agency for New Technologies, Energy and Sustainable Economic Development (ENEA), Bologna, Italy.
- III Also at: Dipartimento DET del Politecnico di Torino, Turin, Italy.
- IV Also at: M.V. Lomonosov Moscow State University, D.V. Skobeltsyn Institute of Nuclear, Physics, Moscow, Russia.
- V Also at: Institute of Theoretical Physics, University of Wroclaw, Poland.