# UC Santa Barbara

**UC Santa Barbara Previously Published Works** 

# Title

A general ligand design for gold catalysis allowing ligand-directed anti-nucleophilic attack of alkynes

# Permalink

https://escholarship.org/uc/item/4b37c70m

**Journal** Nature Communications, 5(1)

**ISSN** 2041-1723

# Authors

Wang, Yanzhao Wang, Zhixun Li, Yuxue <u>et al.</u>

Publication Date 2014

# DOI

10.1038/ncomms4470

Peer reviewed



# **HHS Public Access**

Author manuscript *Nat Commun.* Author manuscript; available in PMC 2014 October 07.

Published in final edited form as: *Nat Commun.*; 5: 3470. doi:10.1038/ncomms4470.

# A General Ligand Design for Gold Catalysis allowing Ligand-Directed Anti Nucleophilic Attack of Alkynes

Yanzhao Wang<sup>a</sup>, Zhixun Wang<sup>a</sup>, Yuxue Li<sup>b,\*</sup>, Gongde Wu<sup>a</sup>, Zheng Cao<sup>a</sup>, and Liming Zhang<sup>a,\*</sup>

<sup>a</sup>Department of Chemistry & Biochemistry, University of California, Santa Barbara, CA 93106

<sup>b</sup>State Key Laboratory of Organometallic Chemistry, Shanghai Institute of Organic Chemistry, Ling Ling Road 345, Shanghai 200032, China

# Abstract

Most homogenous gold catalyses demand 0.5 mol % catalyst loading. Due to the high cost of gold, these reactions are unlikely to be applicable in medium or large scale applications. Here we disclose a novel ligand design based on the privileged biphenyl-2-phosphine framework that offers a potentially general approach to dramatically lowering catalyst loading. In this design, an amide group at the 3' position of the ligand framework directs and promotes nucleophilic attack at the ligand gold complex-activated alkyne, which is unprecedented in homogeneous gold catalysis considering the spatial challenge of using ligand to reach antiapproaching nucleophile in a linear P-Au-alkyne centroid structure. With such a ligand, the gold(I) complex becomes highly efficient in catalyzing acid addition to alkynes, with a turnover number up to 99,000. Density functional theory calculations support the role of the amide moiety in directing the attack of carboxylic acid via hydrogen bonding.

# Introduction

One of the exciting thrusts in organic synthesis in the past dozen years is homogeneous gold catalysis.(1–7) Various versatile synthetic methods, offering efficient access to a broad array of functional structures, have been developed based on an initial coordination of a C-C triple bond to a LAu<sup>+</sup>, a cationic gold(I) species with one coordinating ligand (i.e., L), and a subsequent *anti* attack by a nucleophile at the alkyne (Fig. 1A). Due to the linear nature of

Users may view, print, copy, and download text and data-mine the content in such documents, for the purposes of academic research, subject always to the full Conditions of use:http://www.nature.com/authors/editorial\_policies/license.html#terms \*Correspondence to: liyuxue@sioc.ac.cn, zhang@chem.ucsb.edu.

Author contributions

L.Z. came up with the design and wrote the manuscript. Y.W. planned and conducted the experiments. Z.W. performed some experiments and helped with revising the manuscript. Y.L. performed computational study. G.W. and Z.C. helped collecting some experimental data.

Accession codes: The X-ray crystallographic coordinates for structure L8AuCl reported in this Article have been deposited at the Cambridge Crystallographic Data Centre (CCDC), under deposition number CCDC 985188. These data can be obtained free of charge from The Cambridge Crystallographic Data Centre via www.ccdc.cam.ac.uk/data\_request/cif.

Competing financial interest: The authors declare no competing financial interests.

Supplementary Materials: experimental procedures, compound characterization data and NMR spectra, the structures of the optimized transition states and the calculated total energies and geometrical coordinates.

the L-Au-alkyne complex and, making the matter worse, to the *anti* nucleophilic approach, it is highly challenging to introduce bonding interaction between the ligand and the nucleophile due to apparent spatial constrain. To date, there is no reported reaction of this nature. Even though in enantioselective gold catalysis,(8, 9) ligands/counter anions to the metal center could impose a chiral environment in the approaching path of nucleophiles (often with allene substrates), the controls are invariably steric and offer little, if not to the opposite effect, rate acceleration or efficiency improvement. On the other hand, with a few exceptions,(10–15) most homogenous gold catalyses demand 0.5 mol % catalyst loading. Due to the high cost of gold, these reactions are unlikely applicable in medium or large scale applications, which in turn has continuously reinforced the prevailing perception that gold chemistry would be too expensive to be useful for industrial scale processes. This general shortcoming in gold catalysts and hence dramatically lowering their loadings. Ligand tuning (16) is a well-practiced strategy in transition metal catalysis to achieve high catalysts.

Herein we disclose a ligand design that offers a conceptually new and potentially general approach to achieving highly efficient gold catalysis with ultra-low catalyst loadings. With an optimized ligand based on the privileged biphenyl-2-phosphine framework yet possessing an unprecedented and strategical 3'-amide group, additions of a diverse range of carboxylic acids to alkynes are achieved with typically ppm-level catalyst loadings and catalyst TON up to 99,000.

## Results

#### Design and Synthesis of Novel Biphenyl-2-Phosphine Ligands

It is envisioned that a ligand with a rigid and extending framework could project a functional group farther enough to reach to an approach nucleophile (Fig. 1B).(17) The functional group could be designed such that it could have attractive interaction with the nucleophile and hence be capable of directing its attack at the gold-activated triple bond. The rigidity of the backbone would minimize the entropy cost for organizing transition states, and the directing group should be flexible enough to accommodate a broad substrate scope. This strategy is expected to facilitate the initial nucleophilic attack drastically by converting it from an intermolecular process to a quasi-intramolecular event and may also accelerate subsequent transformations. As a result, higher catalyst TONs and hence more efficient catalyzed addition of carboxylic acids to alkynes with catalyst TONs up to 99,000, a broad reaction scope and high to excellent efficiencies; moreover, the general applicability of the design in other gold catalyses is demonstrated by highly efficient hydration and hydroamination of alkynes.

Bulky and electron-rich 2-biphenylphosphines belong to a privileged class of phosphorusbased ligands that are developed by Buchwald (18–20) for various versatile Pd catalysis.(21, 22) Lately, these ligands have been borrowed in gold catalysis with much success,(23–30) but modification of them for gold catalysis is rare.(31) Perhaps due to the nature of Pd catalysis, the lower half of the bottom phenyl ring of these ligands (i.e., C3', C4' and C5')

has seldom been substituted with functional groups. The only exceptions are a 3'-sulfonate derived from SPhos and a 4'-sulfonate from XPhos for the purpose of increasing catalyst aqueous solubility.(32) In contrast to square planar Pd(II) complexes, bis-coordinated gold(I) complexes exhibit linear structures, which should invite a ligand design philosophy different from that for Pd catalysis. In the context of biphenylphosphine ligands (Fig. 1C), by fixing the P-C2 rotation using bulky substituents on the phosphorus, the linear P-Au-alkyne axis should be parallel to and bisect the pendant phenyl ring, thus putting the coordinated alkyne on the top of the lower half of that ring. It is envisioned if these remote positions on that part of the phenyl ring, with the activated alkyne lying above, were to be functionalized with H-bond acceptors, these functional groups could extend further enough to direct neutral nucleophiles via H-bonding interactions and/or proton stabilization to attack the activated alkyne in an 'intramolecular' *anti* attack. In this manner the design concept shown in Fig. 1B could be implemented.

To put this concept into practice, we designed a series of 2-biphenyldi-(1adamentyl)phosphine ligands (i.e., L1 - L8) with either C3' or C4' functionalized (Table 1). They can be readily synthesized via consecutive cross-couplings of 1,2-dihalobenzene with arylboronic acids and di(1-adamentyl)phosphine (Ad<sub>2</sub>PH). Ad<sub>2</sub>P was chosen because of its ease of installation(33) and, more importantly, the steric bulk of the Ad groups. The structure of the ligand **L8** is confirmed by the X-ray diffraction study of its gold complex **L8**AuCl (Fig. 2).

#### Screening Ligands to Maximize Catalyst Turnover Numbers

The addition of a carboxylic acid to an alkyne is chosen as the model reaction. This transformation has been previously realized using 5 mol %  $Ph_3PAuCl/AgPF_6$  with catalyst TONs up to 18(34), and the best catalyst TON (i.e., 124) of this type of reaction was achieved via Ru catalysis.(35) Importantly, the alkenyl esters products possess mildly activated acyl groups and are versatile substrates of broad synthetic utilities.

As shown in Table 2, with IPrAuNT $f_2$ , a catalyst only different by the counter anion from the previously reported ppm-level IPrAuCl/AgSbF<sub>6</sub> for alkyne hydration in 1,4dioxane/H<sub>2</sub>O<sub>2</sub>(12) there was only trace amount of the desired 2-dodecenyl benzoate (i.e., 1a) detected under the indicated conditions (entry 1). While a basic dimethylamino group at the 4' position in the case of the ligand L2 did not offer any improvement (entry 3), its regioisomer L1 with the substituent at the 3' position led to some notably improvement (entry 2), hinting that substitution at C3' might be better than at C4' for the reaction. With piperidin-1-ylcarbonyl as the functional group (FG) at either the 4' or the 3' position in the case of ligand L3 or L7, respectively, a much more efficient reaction with an observed catalyst TON of 80 was realized, suggesting that an amide is a suitable FG for promoting the reaction (entries 4 and 5). By lowering down the gold loading to 0.11%, the TONs reached 609 for L3 (entry 6) and 827 for L7 (entry 7), which are much better than the Ru case, (35) and was further increased to 1681 (entry 8) by further decreasing the loading of the better gold complex L7AuCl. With little success with other FGs at the 3' position, the reaction optimization was then focused on modifying the amide N-substituents of L7, and the results are shown in entries 9–12. Whereas L8 with a 3'-(pyrrolidin-1-ylcarbonyl) group turned out

to be the most efficacious ligand, a qualitative inverse correlation between the reaction yields and the wavenumbers of the amide carbonyl stretch band ( $v_{C=0}$ ) of both the ligands and the corresponding gold complexes (see Fig. 1D) is revealed. As the higher  $v_{C=0}$  is, the less basic the carbonyl oxygen is and hence the weaker H-bond acceptor it is. Therefore, the reaction yield positively correlates to the H-bond acceptor capacity of the amide carbonyl oxygen. This qualitative trend is consistent with the design that necessitates the remote FG to recruit the nucleophile via H-bonding. After further optimization, the catalyst TON using the best ligand L8 could reach 34400 in 12 h with 25 ppm of its cationic gold complex in fluorobenzene when NaBARF (sodium tetrakis[3,5-bis(trifluoromethyl)phenyl]borate, 0.12%) was added (entry 14), while a 40 ppm catalyst loading allowed full conversion under the same conditions (entry 13). The role of NaBARF is likely to prevent catalyst deactivation by scavenging coordinating anionic impurities. In comparison, under the same conditions a catalyst TON of 40 was reached for JohnPhosAuNTf<sub>2</sub> (entry 15). By considering that t-butyl and 1-adamantyl have similar steric bulk, the rate acceleration of 860 fold by L8AuNTf<sub>2</sub> over JohnPhosAuNTf<sub>2</sub> can be attributed to the mere incorporation of the remote 3'-amide group.

#### The Reaction Scope with Ultra-Low Catalyst Loadings

With the low sub-micromolar catalysis realized, its applicability to other carboxylic acids was first examined using 1-hexyne or 1-dodecyne as the alkyne partner. As shown in Fig. 3A, various acids possessing a diverse range of functional groups were allowed, mostly resulting in near quantitative yields while with a catalyst loading of 100 ppm or less. Some notable functional groups include Bpin (e.g., 1h), thiophene (e.g., 1i), diene (e.g., 1l), different halogens (e.g., 1e-1g, 1p, and 1q), and protected α-amino groups (e.g., 1t and 1u). Whereas the reaction of N-protected proline leading to 1t require higher catalyst loading, the reaction of much more acidic trifluoroacetic acid was realized with 10 ppm catalyst, giving a catalyst TON of at least 99,000. In addition, hindered acids such as 1-adamentanecarboxylic acid (in the case of **1n**) and 2,6-dichlorobenzoic acid (in the case of **1g**) reacted smoothly. The scope with different alkynes was then probed using benzoic acid. As shown in Fig. 3B, terminal alkynes with different functionalities and internal alkynes were all suitable substrates, and the reaction yields were mostly nearly quantitative. These reactions, however, generally required higher catalyst loadings. In the cases of an enyne (i.e., 1z) and non-activated internal alkynes (i.e., **1aa** and **1ab**), the catalyst loadings were relatively high, likely due to lower reactivities of these substrates in comparison to aliphatic terminal alkynes.

## Discussion

This dramatic increase of catalyst TON in this gold catalysis using the remotely amidefunctionalized **L8** as ligand can be ascribed to the H-bonding between the ligand amide group and the approaching carboxylic acid, which makes the reaction quasi-intramolecular and hence decrease of the entropy loss in the transition state and moreover, materializes a general base catalysis by the basic amide moiety, via which the nucleophilicity of the acid is enhanced. In addition, the protonated amide after the initial step should serve as

intramolecular proton source for rapid protodeauration and hence accelerate catalyst turnover.

To substantiate this rationale and, hence, to offer theoretical support to our original design, density functional theory (DFT) (36, 37) studies were performed with GAUSSIAN09 (38) program and PBE1PBE (39, 40) method. In the calculation, the ligand **L8**, one molecule of benzoic acid and one molecule of propyne were used; moreover,  $6-31+G^{**}$  basis set was used for the reactants, the NTf<sub>2</sub><sup>-</sup> anion and the 3'-(pyrrolidin-1-ylcarbonyl) group,  $6-311+G^{**}$  basis set was used for P,  $6-31G^*$  basis set was used for other atoms in the ligand, and the SDD basis set with an Effective Core Potential (ECP) (41) was used for Au. Geometry optimization was performed in dichloroethane using the SMD (42) method. Harmonic vibration frequency calculations were carried out and each of the optimized transition states has one imaginary frequency.

We proposed that, in the catalytic reaction with JohnPhos as the ligand, the  $NTf_2^-$  counter anion will activate the benzoic acid and assist the proton transfer process.(43-45) However, in the catalytic reaction with L8 the amide group is a better alternative to the NTf<sub>2</sub><sup>-</sup> anion. To facilitate the comparison of these two scenarios, a reaction pathway using L8 as ligand but without involving its 3'-amide group was used to mimic the case of JohnPhos. As shown in Fig. 4, in the transition state **TS**- $NTf_2$ , the NTf<sub>2</sub><sup>-</sup> anion stabilize the proton of the benzoic acid while its carbonyl oxygen attacks the C2 of propyne; notably, the amide group is a bystander. In TS-Amide, the amide group stabilizes the proton, and the NTf2<sup>-</sup> anion is far away from the reaction center, binding to the system via weak hydrogen bonds. The TS-*Amide* is 2.1 kcal/mol more favorable in free energy than **TS**-*NTf*<sub>2</sub>, consistent with the experimental observation that L8 is a better ligand than JohnPhos. In addition, in TS-Amide NTf<sub>2</sub><sup>-</sup> does not participate in the reaction and hence needs not to be bound.(45) Such a binding in **TS-Amide** causes rigid body translational and rotational entropy loss, which was estimated to be 3.6~4.8 kcal/mol for the binding of small molecules to protein (46). Based on this estimation, **TS**-Amide should be more than 5 kcal/mol more favorable than **TS**-NTf<sub>2</sub>, which is in line with the observed 860 fold increase of the TONs as the estimated energy barrier difference is around 4.7 kcal/mol if the TON difference is treated as the rate difference. These theoretical studies corroborate that the basic amide group and the intramolecular nature of the reaction are critical for the much enhanced TONs.

The remote amide group in **L8** can also facilitate nucleophilic attack by H<sub>2</sub>O, resulting in substantially accelerated hydration of alkynes. As shown in Table 3, when the reaction was run in non-polar toluene with 2 equivalents of H<sub>2</sub>O, **L8** was a much more effective ligand than the remotely non-functionalized 2-biphenyphosphine ligand JohnPhos and the NHC ligand IPr; the same trend was observed with MeOH as solvent, and notably without optimization the hydration was easily accomplished with 100 ppm of **L8**AuNTf<sub>2</sub> and a catalyst TON of at least 10,000. These results again highlight the essential role of the remote amide group, and more importantly suggest that the design principle can be generally applicable to other reactions. To further substantiate the point, we performed hydroamination of alkynes with aniline. As shown in Fig. 5A, using **L8**AuNTf<sub>2</sub> as the catalyst, its TONs with phenylacetylene as the substrate reached 8500, a nevertheless pleasing number albeit lower than that (i.e., 22000) achieved by the best catalyst developed

by Lavallo (14); however, with 1-dodecyne as the substrate,  $L8AuNTf_2$  was a much better catalyst than that by Lavallo as its TON reached 3900 while a TON of 435 is reported in the latter case.

The utility of this chemistry is exemplified by a two-step, high yielding synthesis of amides (Fig. 5B), where the gold catalysis offered mild activation of carboxylic acids in a highly efficient manner. A notable advantage of this amide formation is that the byproduct is 2-hexanone, which is volatile and can be readily removed under vacuum.

In summary, we have advanced a novel ligand design based on the privileged biphenylphosphine framework that could dramatically improve gold catalysis. It employs functional groups at the remote 3' position to direct and promote nucleophilic attack of goldactivated alkynes, which is unprecedented in homogeneous gold catalysis considering the spatial challenge of using ligand to reach anti-approaching nucleophile in a linear L-Aualkyne centroid structure. With a basic, H-bond accepting (pyrrolidin-1-yl)carbonyl group at the 3' position, the gold(I) complex derived from the biphenylphosphine ligand becomes highly efficient in catalyzing acid addition to alkynes, with its TON up to 99,000. DFT calculations support the role of the amide moiety in directing the attack of carboxylic acid via H-bonding. Further applications of this catalyst to hydration and hydroamination of alkynes likewise realized high catalyst TONs, therefore confirming the general applicability of this ligand design. We anticipated that this design and the general principle of engaging bonding interactions between ligand and reactants could be employed to substantially improve an array of other gold catalyses, thereby promoting the application of gold chemistry in industrial scale processes, and might also be useful for improving catalysis by other transition metals.

## Methods

#### General procedure for synthesis of ligand and catalyst

As shown in Fig. 6, to a dispersion of 10 mmol 3-iodobenzoic acid (1 equiv) in 50 mL dry  $CH_2Cl_2$  was added 25 mmol oxalyl chloride (2.5 equiv) and three drops of DMF, and the mixture was stirred for 2 – 4 h at room temperature. The reaction mixture was evaporated under reduced pressure and dried under vacuum to yield 3-iodobenzoyl chloride, which was dissolved in 50 mL dry  $CH_2Cl_2$  again and cooled in an ice bath. A 10 mL  $CH_2Cl_2$  solution containing 15 mmol amine (1.5 equiv) and 20 mmol  $Et_3N$  (2 equiv) was then added and the reaction mixture was stirred at room temperature under a nitrogen atmosphere. After 1 h, the solution was treated with 50 mL water and 100 mL DCM, and the organic phase was separated, dried, evaporated, and then purified by column chromatography to yield compound **A** in 90 – 95% yield.

A mixture of 8 mmol **A** (1 equiv), 8.8 mmol 2-bromophenylboronic acid (1.1 equiv) and 24 mmol  $Et_3N$  (3 equiv) in 40 mL DMF was stirred and bubbled with  $N_2$  gas for 15 minutes, and then 0.4 mmol Pd(PPh\_3)<sub>4</sub> (5 mol %) was added; the reaction mixture was heated at 90 °C for 4 – 8 h under nitrogen atmosphere. Once TLC indicated **A** was completely consumed, the reaction was diluted with 500 mL  $Et_2O$  and washed with water to remove DMF. Then

the organic layer was dried over MgSO4, filtrated, evaporated, and then purified by column chromatography to yield product **B** in 85 - 92% yield.

Under nitrogen atmosphere 2 mmol **B** (1 equiv), 0.1 mmol Pd(OAc)<sub>2</sub> (5 mol%), 0.12 mmol DiPPF (1,1'-bis(diisopropylphosphino)ferrocene, 6 mol%), 2.4 mmol NaOt-Bu (1.2 equiv) and 5 mL dry Toluene were added to a flamed dried Schlenk flask and the resulting suspension was stirred until apparently homogeneous (around 15 min). Added 2.2 mmol di(1-adamantyl)phosphine (1.1 equiv), the flask was heated at 110 °C in oil bath for 12 h, which then was cooled to room temperature, and purified by column chromatography without work-up to yield the final ligand **L** in 60 – 80% yield.

To a suspension of 1 mmol ligand **L** in 5 mL anhydrous DCM was added chloro(dimethylsulfide)gold(I) (294.5 mg, 1 mmol). The mixture was stirred for 30 min at room temperature and the solvent was evaporated off under reduced pressure to give the desired gold complex LAuCl in quantitative yield.

For the detailed procedures and NMR and HRMS data, see Supplementary Methods. For the NMR and HRMS spectra of the ligands and catalysts, see Supplementary Figures 1–68.

#### General procedure for preparation of enol esters

In a sealed 1 dr reaction vial equipped with a magnetic stirring bar, 3 mmol carboxylic acids (1 equiv), 4.4 mmol 1-hexyne (1.45 equiv) or 3.6 mmol other alkynes (1.2 equiv) and 3.1 mg NaBARF (1200 ppm) were added to 0.6 mL fluorobenzene. L8AuNTf<sub>2</sub> (50  $\mu$ L of a 3.09 mg/mL solution in PhF, 0.150  $\mu$ mol, 50 ppm) was added to the above vial and then the reaction mixture was heated at 80 °C for 12 – 24 h. Once the reaction finished by TLC, it was concentrated and left on the high vacuum pump for overnight to give the NMR pure product. If crude NMR was not pure, the residue was further purified through silica gel flash chromatography to give the desired product.

For the detailed procedures and NMR and HRMS data, see Supplementary Methods. For the NMR and HRMS spectra of the ligands and catalysts, see Supplementary Figures 69–158.

#### General procedure for one-pot sequence preparation of amides

In a sealed 1 dr reaction vial equipped with a magnetic stirring bar, 3 mmol carboxylic acids (1 equiv), 4.4 mmol 1-hexyne (1.45 equiv) and 3.1 mg NaBARF (1200 ppm) were added to 0.6 mL fluorobenzene. **L8**AuNTf<sub>2</sub> (50  $\mu$ L of a 3.09 mg/mL solution in PhF, 0.150  $\mu$ mol, 50 ppm or 100  $\mu$ L, 100 ppm) was added to the above vial and then the reaction mixture was heated at 80 °C for 12 – 18 h. Once the reaction finished by TLC, it was concentrated and left on the high vacuum pump for overnight to give the crude product, followed by adding 3.6 mmol amine (1.2 equiv) and stirring at 100 °C for 6 – 24 h. Once the reaction completed by TLC, the mixture was purified through silica gel flash chromatography (eluents: ethyl acetate: hexanes = 1: 3) to give the desired product.

For the detailed procedures and NMR and HRMS data, see Supplementary Methods.

#### **DFT** calculation

The details of the theoretical calculations are provided in the Supplementary Methods and Supplementary Data 1.

## Supplementary Material

Refer to Web version on PubMed Central for supplementary material.

### Acknowledgements

The authors appreciate the financial support of NIH (NIGMS (R01 GM084254), NSF (CHE-1301343), and the Natural Science Foundation of China (Grant No. 21172248, 21121062).

#### References

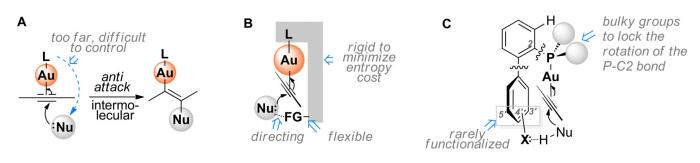
- 1. Hashmi ASK. Gold-Catalyzed Organic Reactions. Chem. Rev. 2007; 107:3180–3211. [PubMed: 17580975]
- 2. Fürstner A, Davies PW. Catalytic Carbophilic Activation: Catalysis by Platinum and Gold  $\pi$  Acids. Angew. Chem., Int. Ed. 2007; 46:3410–3449.
- Zhang L, Sun J, Kozmin SA. Gold and Platinum Catalysis of Enyne Cycloisomerization. Adv. Synth. Catal. 2006; 348:2271–2296.
- Gorin DJ, Sherry BD, Toste FD. Ligand Effects in Homogeneous Au Catalysis. Chem. Rev. 2008; 108:3351–3378. [PubMed: 18652511]
- Jiménez-Núñez E, Echavarren AM. Gold-Catalyzed Cycloisomerizations of Enynes: A Mechanistic Perspective. Chem. Rev. 2008; 108:3326–3350. [PubMed: 18636778]
- Abu Sohel SM, Liu R-S. Carbocyclisation of alkynes with external nucleophiles catalysed by gold, platinum and other electrophilic metals. Chem. Soc. Rev. 2009; 38:2269–2281. [PubMed: 19623349]
- Arcadi A. Alternative Synthetic Methods through New Developments in Catalysis by Gold. Chem. Rev. 2008; 108:3266–3325. [PubMed: 18651778]
- Pradal A, Toullec PY, Michelet V. Recent Developments in Asymmetric Catalysis in the Presence of Chiral Gold Complexes. Synthesis. 2011:1501–1514.
- Sengupta S, Shi X. Recent Advances in Asymmetric Gold Catalysis. Chemcatchem. 2010; 2:609– 619.
- Teles JH, Brode S, Chabanas M. Cationic gold(I) complexes: highly efficient catalysts for the addition of alcohols to alkynes. Angew. Chem., Int. Ed. 1998; 37:1415–1418.
- Mizushima E, Hayashi T, Tanaka M. Au(I)-Catalyzed Highly Efficient Intermolecular Hydroamination of Alkynes. Org. Lett. 2003; 5:3349–3352. [PubMed: 12943424]
- Marion N, Ramon RS, Nolan SP. [(NHC)Au-I]-Catalyzed Acid-Free Alkyne Hydration at Part-per-Million Catalyst Loadings. J. Am. Chem. Soc. 2009; 131:448–449. [PubMed: 19140786]
- Tu X-F, Gong L-Z. Highly Enantioselective Transfer Hydrogenation of Quinolines Catalyzed by Gold Phosphates: Achiral Ligand Tuning and Chiral-Anion Control of Stereoselectivity. Angew. Chem., Int. Ed. 2012; 51:11346–11349.
- Lavallo V, Wright JH, Tham FS, Quinlivan S. Perhalogenated Carba-closo-dodecaborate Anions as Ligand Substituents: Applications in Gold Catalysis. Angew. Chem., Int. Ed. 2013:3172–3176.
- Blanco Jaimes MC, Böhling CRN, Serrano-Becerra JM, Hashmi ASK. Highly Active Mononuclear NAC–Gold(I) Catalysts. Angew. Chem., Int. Ed. 2013; 52:7963–7966.
- 16. Kamer, P.; Leeuwen, PWNMv. Phosphorus(III) ligands in homogeneous catalysis : design and synthesis. Hoboken, N.J.: Wiley; 2012.
- Hayashi T, Yamamoto A, Hagihara T, Ito Y. Modification of optically active ferrocenylphosphine ligands for palladium-catalyzed asymmetric allylic alkylation. Tetrahedron Lett. 1986; 27:191– 194.

- Fors BP, Watson DA, Biscoe MR, Buchwald SL. A Highly Active Catalyst for Pd-Catalyzed Amination Reactions: Cross-Coupling Reactions Using Aryl Mesylates and the Highly Selective Monoarylation of Primary Amines Using Aryl Chlorides. J. Am. Chem. Soc. 2008; 130:13552– 13554. [PubMed: 18798626]
- Billingsley K, Buchwald SL. Highly Efficient Monophosphine-Based Catalyst for the Palladium-Catalyzed Suzuki–Miyaura Reaction of Heteroaryl Halides and Heteroaryl Boronic Acids and Esters. J. Am. Chem. Soc. 2007; 129:3358–3366. [PubMed: 17326639]
- Anderson KW, Tundel RE, Ikawa T, Altman RA, Buchwald SL. Monodentate Phosphines Provide Highly Active Catalysts for Pd-Catalyzed C–N Bond-Forming Reactions of Heteroaromatic Halides/Amines and (H)N-Heterocycles. Angew. Chem., Int. Ed. 2006; 45:6523–6527.
- 21. Mauger CC, Mignani GA. Synthetic Applications of Buchwald's Phosphines in Palladium-Catalyzed Aromatic-Bond-Forming Reactions. Aldrichimica Acta. 2006; 39:17.
- 22. Schlummer B, Scholz U. Palladium-Catalyzed C–N and C–O Coupling–A Practical Guide from an Industrial Vantage Point<sup>†</sup>. Adv. Synth. Catal. 2004; 346:1599–1626.
- Ye L, He W, Zhang L. A Flexible and Stereoselective Synthesis of Azetidin-3-ones through Gold-Catalyzed Intermolecular Oxidation of Alkynes. Angew. Chem., Int. Ed. 2011; 50:3236–3239.
- 24. Wang Y, Ji K, Lan S, Zhang L. Rapid Access to Chroman-3-ones through Gold-Catalyzed Oxidation of Propargyl Aryl Ethers. Angew. Chem., Int. Ed. 2012; 51:1915–1918.
- Nieto-Oberhuber C, Lopez S, Echavarren AM. Intramolecular [4+2] Cycloadditions of 1,3-Enynes or Arylalkynes with Alkenes with Highly Reactive Cationic Phosphine Au(I) Complexes. J. Am. Chem. Soc. 2005; 127:6178–6179. [PubMed: 15853316]
- 26. Leyva A, Corma A. Isolable Gold(I) Complexes Having One Low-Coordinating Ligand as Catalysts for the Selective Hydration of Substituted Alkynes at Room Temperature without Acidic Promoters. J. Org. Chem. 2009; 74:2067–2074. [PubMed: 19170603]
- Wang C, Han Z-Y, Luo H-W, Gong L-Z. Highly Enantioselective Relay Catalysis in the Three-Component Reaction for Direct Construction of Structurally Complex Heterocycles. Org. Lett. 2010; 12:2266–2269. [PubMed: 20405953]
- López-Carrillo, Vn; Echavarren, AM. Gold(I)-Catalyzed Intermolecular [2+2] Cycloaddition of Alkynes with Alkenes. J. Am. Chem. Soc. 2010; 132:9292–9294. [PubMed: 20568750]
- Wang T, Zhang J. Chemoselective C-C Bond Cleavage of Epoxide Motifs: Gold(I)-Catalyzed Diastereoselective [4+3] Cycloadditions of 1-(1-Alkynyl)oxiranyl Ketones and Nitrones. Chem. Eur. J. 2011; 17:86–90. [PubMed: 21207603]
- Barabé F, Levesque P, Korobkov I, Barriault L. Synthesis of Fused Carbocycles via a Selective 6-Endo Dig Gold(I)-Catalyzed Carbocyclization. Org. Lett. 2011; 13:5580–5583. [PubMed: 21916520]
- Henrion G, Chavas TEJ, Le Goff X, Gagosz F. Biarylphosphonite Gold(I) Complexes as Superior Catalysts for Oxidative Cyclization of Propynyl Arenes into Indan-2-ones. Angew. Chem., Int. Ed. 2013; 52:6277–6282.
- Anderson KW, Buchwald SL. General Catalysts for the Suzuki–Miyaura and Sonogashira Coupling Reactions of Aryl Chlorides and for the Coupling of Challenging Substrate Combinations in Water. Angew. Chem., Int. Ed. 2005; 44:6173–6177.
- 33. Lundgren RJ, Peters BD, Alsabeh PG, Stradiotto M. A P,N-Ligand for Palladium-Catalyzed Ammonia Arylation: Coupling of Deactivated Aryl Chlorides, Chemoselective Arylations, and Room Temperature Reactions. Angew. Chem., Int. Ed. 2010; 49:4071–4074.
- Chary BC, Kim S. Gold(I)-Catalyzed Addition of Carboxylic Acids to Alkynes. J. Org. Chem. 2010; 75:7928–7931. [PubMed: 20973499]
- Goossen LJ, Paetzold J, Koley D. Regiocontrolled Ru-catalyzed addition of carboxylic acids to alkynes: practical protocols for the synthesis of vinyl esters. Chem. Commun. 2003:706–707.
- 36. Hohenberg P, Kohn W. Inhomogeneous Electron Gas. Phys. Rev. 1964; 136:B864–B871.
- Kohn W, Sham LJ. Self-Consistent Equations Including Exchange and Correlation Effects. Phys. Rev. 1965; 140:A1133–A1138.
- 38. Frisch, MJT.; G, W.; Schlegel, HB.; Scuseria, GE.; Robb, MA.; Cheeseman, JR.; Scalmani, G.; Barone, V.; Mennucci, B.; Petersson, GA.; Nakatsuji, H.; Caricato, M.; Li, X.; Hratchian, HP.; Izmaylov, AF.; Bloino, J.; Zheng, G.; Sonnenberg, JL.; Hada, M.; Ehara, M.; Toyota, K.; Fukuda,

R.; Hasegawa, J.; Ishida, M.; Nakajima, T.; Honda, Y.; Kitao, O.; Nakai, H.; Vreven, T.; Montgomery, A., Jr; Peralta, JE.; Ogliaro, F.; Bearpark, M.; Heyd, JJ.; Brothers, E.; Kudin, KN.; Staroverov, VN.; Kobayashi, R.; Normand, J.; Raghavachari, K.; Rendell, A.; Burant, JC.; Iyengar, SS.; Tomasi, J.; Cossi, M.; Rega, N.; Millam, JM.; Klene, M.; Knox, JE.; Cross, JB.; Bakken, V.; Adamo, C.; Jaramillo, J.; Gomperts, R.; Stratmann, RE.; Yazyev, O.; Austin, AJ.; Cammi, R.; Pomelli, C.; Ochterski, JW.; Martin, RL.; Morokuma, K.; Zakrzewski, VG.; Voth, GA.; Salvador, P.; Dannenberg, JJ.; Dapprich, S.; Daniels, AD.; Farkas, O.; Foresman, JB.; Ortiz, JV.; Cioslowski, J.; Fox, DJ. Gaussian 09, Revision A.02. Wallingford, CT: Gaussian, Inc.; 2009.

- Perdew JP, Burke K, Ernzerhof M. Generalized Gradient Approximation Made Simple. Phys. Rev. Lett. 1996; 77:3865–3868. [PubMed: 10062328]
- Perdew JP, Burke K, Ernzerhof M. Generalized Gradient Approximation Made Simple. Phys. Rev. Lett. 1997; 78:1396–1396.
- Fuentealba P, Preuss H, Stoll H, Von Szentpály L. A proper account of core-polarization with pseudopotentials: single valence-electron alkali compounds. Chem. Phys. Lett. 1982; 89:418–422.
- 42. Marenich AV, Cramer CJ, Truhlar DG. Universal Solvation Model Based on Solute Electron Density and on a Continuum Model of the Solvent Defined by the Bulk Dielectric Constant and Atomic Surface Tensions. J. Phys. Chem. 2009; 113:6378–6396.
- 43. Jiang M, Liu L-P, Shi M, Li Y. Gold(I)-Catalyzed Tandem C–H and C–C Activation (Cleavage). Org. Lett. 2010; 12:116–119. [PubMed: 19958013]
- 44. Xia YZ, Dudnik AS, Gevorgyan V, Li YH. Mechanistic Insights into the Gold-Catalyzed Cycloisomerization of Bromoallenyl Ketones: Ligand-Controlled Regioselectivity. J. Am. Chem. Soc. 2008; 130:6940–6941. [PubMed: 18461941]
- Zuccaccia D, Belpassi L, Tarantelli F, Macchioni A. Ion Pairing in Cationic Olefin–Gold(I) Complexes. J. Am. Chem. Soc. 2009; 131:3170–3171. [PubMed: 19219980]
- 46. Murray CW, Verdonk ML. The consequences of translational and rotational entropy lost by small molecules on binding to proteins. J. Comput. Aid. Mol. Des. 2002; 16:741–753.

Wang et al.





A novel ligand design for highly efficient gold catalysis. (**A**) *anti* attack at gold(I)-activated alkyne by a nucleophile. (**B**) A general concept to achieve quasi-intramolecular, ligand directed nucleophilic attack. (**C**) A design based on 2-biphenylphosphine framework.

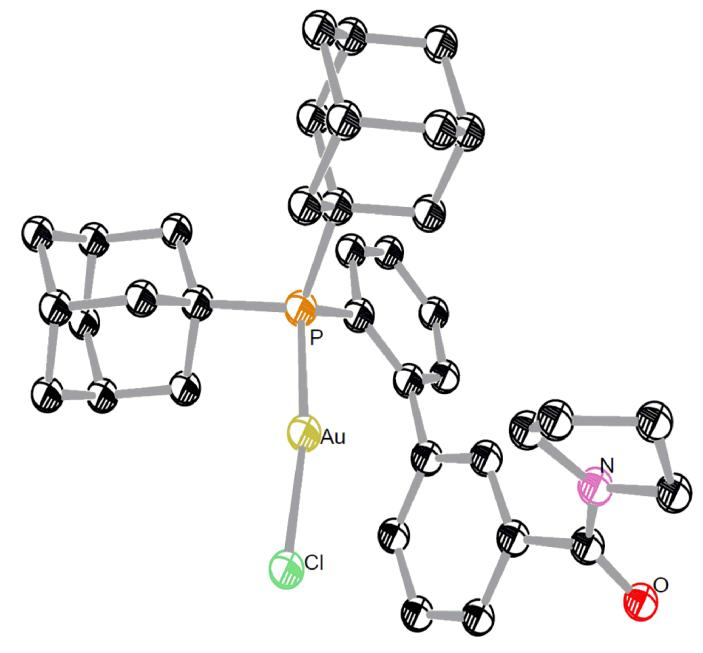


Fig. 2. The ORTEP drawing of L8AuCl at 50% ellipsoid probability

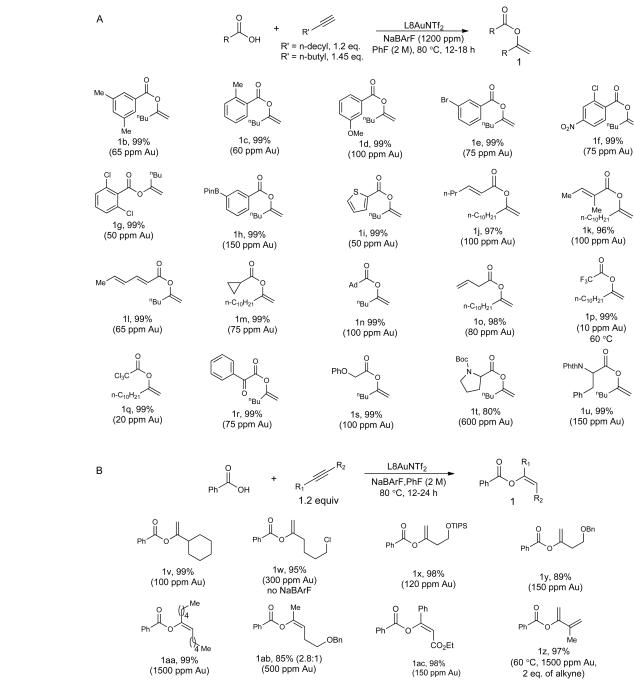
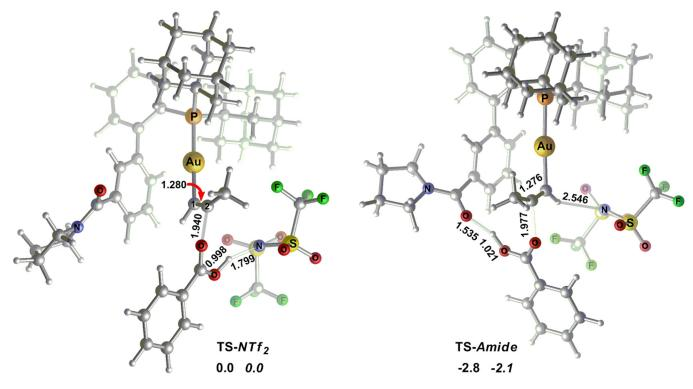


Fig. 3.

The reaction scope with isolated yields reported. (A) Reactions of various acids with 1-hexyne or 1-dodecyne. (B) Reactions of various alkynes with benzoic acid. Reactions run under N<sub>2</sub> in vial. NaBARF, sodium tetrakis[3,5-bis(trifluoromethyl)phenyl]borate.

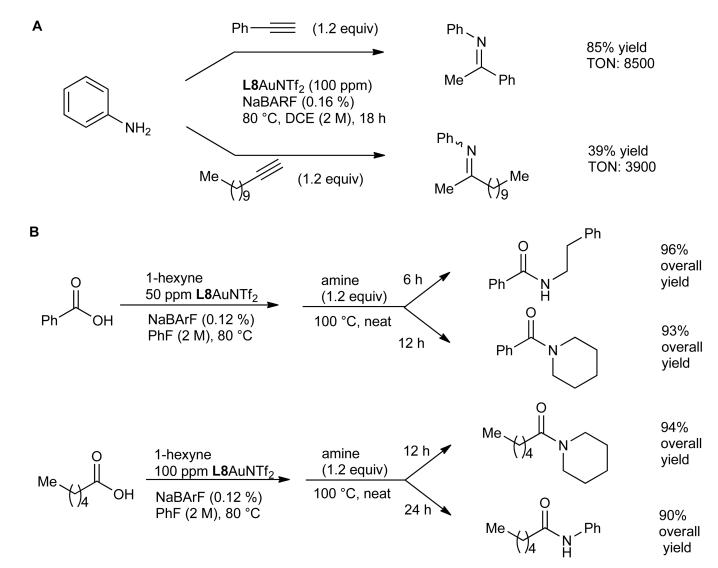
Wang et al.



# Fig. 4.

Optimized transition states. The optimized  $NTf_2^-$  anion activated transition state **TS**-*NTf*<sub>2</sub> and amide group activated transition state **TS**-*Amide*. The selected bond lengths are in angstroms, the relative energies  $E_{sol}$  and free energies  $G_{sol}$  (in italic, 298K) in dichloroethane are in kcal/mol.

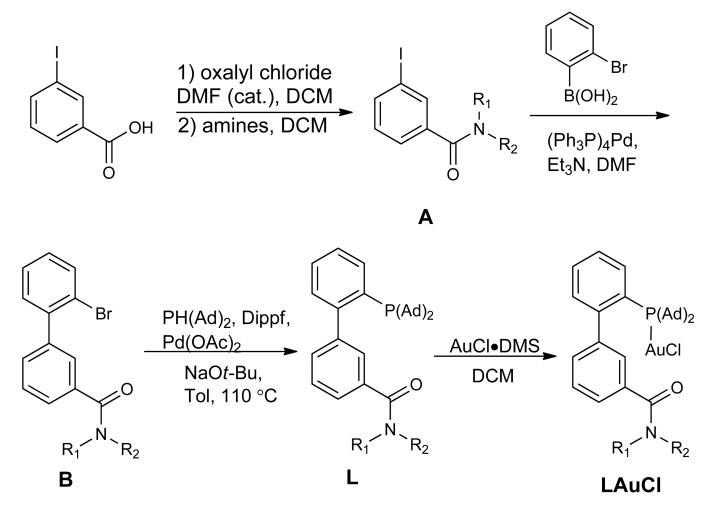
Wang et al.



### Fig. 5.

Synthesis of amides. (**A**) Gold-catalyzed hydroamination of alkynes. (**B**) Application in amide synthesis.<sup>*a*</sup> NMR yields using diethyl phthalate as the internal reference.<sup>*b*</sup> Isolated yields. NaBARF, sodium tetrakis[3,5-bis(trifluoromethyl)phenyl]borate; DCE, 1,2-dichloroethane.

Wang et al.





Synthesis of ligands and catalysts. DMF, *N*, *N*-dimethylformamide; DCM, dichloromethane; Dippf, bis(diisopropylphosphinyl)ferrocene; Tol, toluene; DMS, dimethylsulfide.

#### Table 1

New ligands prepared in study and C=O stretching wavelengths of carbonyls in ligands and catalysts.

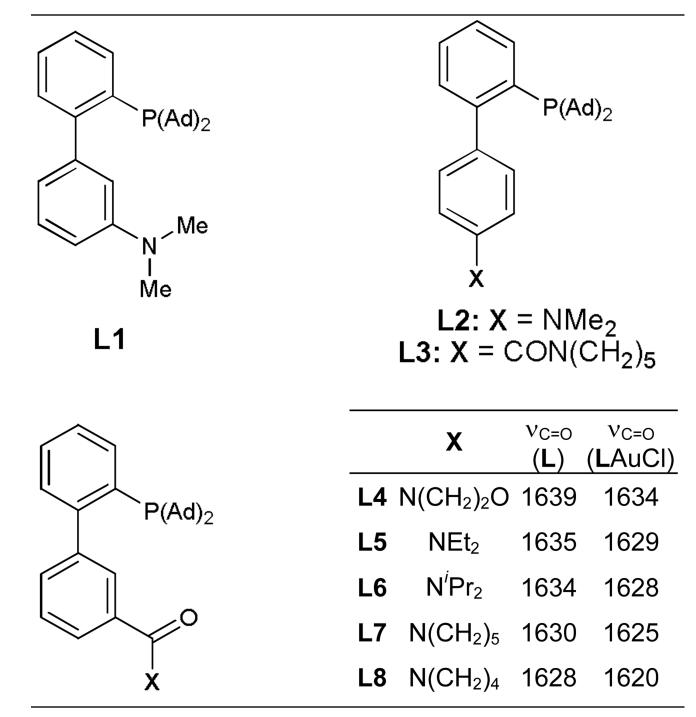
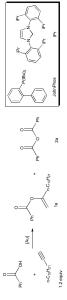


Table 2

Screening various ligands and the optimization of reaction conditions.



entrv	[Au]	Solvent,	time	IN	NMR yield <sup>a</sup>	
í mina	[nx:]	Temperature, Conc.		<b>1</b> a	NOL	2а
-	$IPrAuNTf_2$ (1%)	DCE, 40 °C, 0.5 M	8 h	0.5%	0.5	0
2	$L1AuCI/AgNTf_{2}(1.1\%/1\%)$	DCE, 40 °C, 0.5 M	8 h	%9	2	0
3	$L2AuCl/AgNTf_2(1.1\%/1\%)$	DCE, 40 °C, 0.5 M	8 h	trace	-	0
4	$L3AuCl/AgNTf_2(1.1\%/1\%)$	DCE, 40 °C, 0.5 M	8 h	%68	08	%L
5	$L7AuCl/AgNTf_{2}(1.1\%/1\%)$	DCE, 40 °C, 0.5 M	8 h	%68	08	%L
9	$L3AuCVAgNTf_2 (0.11\%/0.1\%)$	DCE, 40 °C, 0.5 M	8 h	67%	609	0
7	$L7AuCl/AgNTf_2 (0.11\%/0.1\%)$	DCE, 40 °C, 0.5 M	8 h	91%	827	2%
8	$L7AuCI/AgNTf_2$ (220/200 ppm)	DCE, 40 °C, 1 M	12 h	37%	1681	0
6	$L4$ AuCl/A $gNTf_2$ (220/200 ppm)	DCE, 40 °C, 1 M	12 h	27%	1227	0
10	$\mathbf{LSAuCI/AgNTf}_2$ (220/200 ppm)	DCE, 40 °C, 1 M	12 h	35%	1590	0
11	$L6AuCI/AgNTf_2$ (220/200 ppm)	DCE, 40 °C, 1 M	12 h	36%	1636	0
12	$L8AuCI/AgNTf_2$ (220/200 ppm)	DCE, 40 °C, 1 M	12 h	43%	1954	0
13	$L8AuNTf_2$ (40 ppm)/ NaBArF (0.12 %)	PhF, 80 °C, 2 M	12 h	%26	24250	0
14	$L8AuNTf_2$ (25 ppm)/ NaBArF (0.12 %)	PhF, 80 °C, 2 M	12 h	%98	34400	0
15	JohnPhosAuNTf <sub>2</sub> (500 ppm)/ NaBArF (0.12 %)	PhF, 80 °C, 2 M	12 h	2%	40	0

Nat Commun. Author manuscript; available in PMC 2014 October 07.

 $^{a}$ The NMR yield calculated by assuming that the triplet at around 0.9 ppm corresponds to the terminal methyl groups of all compounds derived from 2-dodecyne. NaBARF, sodium tetrakis[3,5-bis(trifluoromethyl)phenyl]borate; DCE, 1,2-dichloroethane.

# Table 3

Gold-catalyzed alkyne hydration.

R n mmol	+ H <sub>2</sub> O <u>L8Au</u> 2.5 equiv	°C R Me
Catalyst	Yield/TON	
	R = n-decyl, [Au] (500 ppm toluene (0.25 × n mL), 5 h	
JohnPhosAuNTf <sub>2</sub>	8%/160	44%/ <b>4400</b>
IPrAuNTf <sub>2</sub>	9%/ <b>180</b>	69%/ <b>6900</b>
<b>L8</b> AuNTf <sub>2</sub>	38%/ <b>760</b>	100%/10000