# Lawrence Berkeley National Laboratory

Lawrence Berkeley National Laboratory

## Title

LIMITS ON NEUTRINO OSCILLATIONS FROM MUON-DECAY NEUTRINOS

## Permalink

https://escholarship.org/uc/item/4ds4d18c

## Author

Nemethy, P.

# Publication Date 1980-06-01

<section-header><section-header><section-header><section-header><section-header><text><text><text><text>



Prepared for the U.S. Department of Energy under Contract W-7405-ENG-48

LBL-11104

Preprint

### DISCLAIMER

This document was prepared as an account of work sponsored by the United States Government. While this document is believed to contain correct information, neither the United States Government nor any agency thereof, nor the Regents of the University of California, nor any of their employees, makes any warranty, express or implied, or assumes any legal responsibility for the accuracy, completeness, or usefulness of any information, apparatus, product, or process disclosed, or represents that its use would not infringe privately owned rights. Reference herein to any specific commercial product, process, or service by its trade name, trademark, manufacturer, or otherwise, does not necessarily constitute or imply its endorsement, recommendation, or favoring by the United States Government or any agency thereof, or the Regents of the University of California. The views and opinions of authors expressed herein do not necessarily state or reflect those of the United States Government or any agency thereof or the Regents of the University of California. Limits on Neutrino Oscillations from Muon-decay Neutrinos

P. Némethy, R.L. Burman, D.R.F. Cochran, J. Duclos, J.S. Frank, C.K. Hargrove, V.W. Hughes, H. Kaspar, U. Moser, R.P. Redwine and S.E. Willis<sup>(a)</sup>

Yale University, New Haven, CT 06530, Los Alamos Scientific Laboratory, Los Alamos, NM 87545, Lawrence Berkeley Laboratory, Berkeley, CA 94720, Massachusetts Institute of Technology, Cambridge, MA 02139, National Research Council, Ottawa, Ontario KlA OR6, Canada, Centre d'Etudes Nucléaires de Saclay, F-91190 Gif-sur-Yvette, France, Swiss Institute for Nuclear Research, CH-5234 Villigen, Switzerland and University of Berne, CH-3012 Berne, Switzerland.

<u>Abstract</u>: No evidence for neutrino oscillations is seen in our experiment which observed neutrinos from muon-decays at rest. Upper limits on oscillation parameters are presented for neutrino mixing of the kind  $\nu_e \leftrightarrow \nu_\mu$  and also of the kind  $\nu_e \leftrightarrow \nu_i$ , i  $\frac{1}{2} \mu$ .

In a recent Letter<sup>1</sup>, we pointed out that our neutrino experiment on the nature of muon conservation also provides an upper limit on neutrino oscillations. Here we present a more detailed analysis of this result.

Neutrino oscillations, first proposed by B. Pontecorvo<sup>2</sup> and by Z. Mako, <u>et al<sup>3</sup></u>, are of considerable interest in the light of gauge theories with broken lepton flavor symmetry. Experimental upper limits on neutrino oscillations have been reported by E. Bellotti <u>et al.</u>,<sup>4</sup> and by J. Blietschau <u>et al.</u><sup>5</sup>; F. Reines <u>et al</u>. have reported evidence for neutrino instability.<sup>6</sup>

In our analysis we make use of our previously published evidence<sup>1</sup> that muon conservation is an additive law. We also make the simplifying assumption that oscillations occur between only two neutrino states. Neutrino mixing is then described by a 2 x 2 matrix and the oscillations depend on two parameters, the mixing angle  $\theta$ , and the mass difference  $\Delta = (m_1^2 - m_2^2)$  between neutrino mass eigenstates. The oscillation

(a) Present address: Fermilab, Batavia, IL 60510

probability for neutrinos of momentum p at a distance D from the source is given by

$$P(v_a \rightarrow v_b) = 0.5 \sin^2 2\theta (1 - \cos \frac{D\Delta}{2p}) . \tag{1}$$

In the experiment we utilized a six-ton water Cerenkov counter to observe  $\nu_e$  and  $\bar{\nu}_e$  from the decay chain  $\pi^+ \Rightarrow \mu^+ \nu_\mu$  (at rest) and  $\mu^+ \Rightarrow e^+ \nu_e \bar{\nu}_\mu$  (at rest) by the charged current reactions  $\bar{\nu}_e p \Rightarrow ne^+$  (in H<sub>2</sub>0) and  $\nu_e d \Rightarrow ppe^-$  or  $\bar{\nu}_e d \Rightarrow nne^+$  (in D<sub>2</sub>0). The neutrino source was the Clinton P. Anderson Meson Physics Facility (LAMPF) beam stop at a mean distance of 9 m from the detector. For details, see Ref. 1. The results<sup>7</sup> are

$$R = \bar{\nu}_{e} / \mu^{+} \text{ decay} = 0.00 \pm 0.06$$
 (2)

and

$$R' = v_e / \mu^+ \text{ decay} = 1.09 \pm \frac{0.37}{0.41}$$
(3)

where we have added (in quadrature) a  $\pm 10\%$  uncertainty in neutrino flux and a  $\pm 25\%/-10\%$  uncertainty<sup>8</sup> in the neutrino deuteron cross-section calculation of J.S. O'Connell<sup>9</sup> to our experimental error in R'.

Our null result (2) for R is a direct upper limit on  $v_e \leftrightarrow v_{\mu}$  oscillations producing  $\bar{v}_e$  from the  $\bar{v}_{\mu}$  in the muon decay. To evaluate this limit we weight the muon-decay  $\bar{v}_{\mu}$  spectrum by the E<sup>2</sup> dependence of the cross section and by the oscillation probability (1) averaged over the finite detector size (1.8 m) to obtain a predicted spectrum shape and normalization for any combination of the oscillation parameters  $\Delta$  and  $\theta$ . After folding in the experimental resolution we fit these spectra to our observed spectrum of H<sub>2</sub>O events (Ref. 1, Fig. 2) above our energy cutoff of 25 MeV, to obtain the 68% and 90% confidence level upper limits on  $\Delta$ , as a function of the mixing parameter,  $\sin^2 2\theta$ , shown in Fig. 1.

Our heavy water measurement (3) does not distinguish electron neutrinos and electron antineutrinos. Since two muon neutrinos are produced for every electron neutrino in the  $\pi$ - $\mu$ -e decay sequence,

 $\nu_{\mu} \leftrightarrow \nu_{e}$  oscillations would increase R'. However, our water measurement (2), which yielded Fig. 1, is a far more sensitive test for oscillations of this kind and limits their contribution to R' to a negligible level.

In the absence of  $\nu_e \leftrightarrow \nu_{\mu}$  oscillations,  $\nu_e$  can still disappear by oscillations of the kind  $\nu_e \leftrightarrow \nu_i$ , i  $\ddagger \mu$ , (e.g.,  $\nu_e \leftrightarrow \nu_\tau$ ), thus decreasing R'. Therefore, our observation (3) of R' at full strength puts a limit, albeit much weaker because of the big error bars, on such oscillations. For any combination of  $\Delta$  and  $\theta$ , we fit the expected spectrum of the original  $\nu_e$  events, less those that have changed into  $\nu_i$ , to our observed spectrum (Ref. 1, Fig. 1) of D<sub>2</sub>O events (above 25 MeV) with the folding procedure described above. We obtain the 68% and 90% confidence level upper limits on  $\Delta$ , as a function of  $\sin^2 2\theta$ , shown in Fig. 2.

We note that the curves of Fig. 1 and Fig. 2 are not asymptotic. The limits oscillate with  $\Delta$ , dramatically in the case of  $\nu_e \leftrightarrow \nu_i$ (i  $\ddagger \mu$ ). Fig. 3 and Fig. 4 show the large  $\Delta$  behavior of the limits for both cases.

We conclude that our experiment does not show evidence for neutrino oscillations at the levels of sensitivity indicated in the figures.

This research was supported in part by the U.S. Department of Energy under Contracts No. EY-76-C-3075, No. W-7405-ENG-36 and No. W-7405-ENG-48.

### References

- S.E. Willis, V.W. Hughes, P. Némethy, R.L. Burman, D.R.F. Cochran, J.S. Frank, R.P. Redwine, J. Duclos, H. Kaspar, C.K.Hargrove and U. Moser, Phys. Rev. Lett. 44, 522 (1980).
- B. Pontecorvo, Zh. Eksp. Teor. Phys. <u>33</u>, 549 (1957) transl. in Soviet Phys. JETP <u>6</u>, 429 (1958); B. Pontecorvo, Zh. Eksp. Teor. Fiz. 53, 1725 (1967) transl. in Soviet Phys. JETP <u>26</u>, 984 (1968).
- 3. Z. Mako et al., Prog. Teor. Phys. 28, 247 (1962).
- 4. E. Bellotti et al., Nuovo Cimento Lett. 17, 533 (1976).
- 5. J. Blietschau et al., Nucl. Phys. B133, 205 (1978).
- 6. F. Reines et al,. Univ. of California at Irvine preprint (1980).
- 7. After correcting an error in the expected  $\bar{\nu}_e p$  cross section in Ref. 1.
- 8. J.S. O'Connell, private communication.
- 9. J.S. O'Connell, Los Alamos Scientific Laboratory Report No. LA-5175-MA (1973), unpublished.

#### Figure Captions

- Fig. 1 Upper limit on  $v_e \leftrightarrow v_{\mu}$  from  $H_2^0$  data.
- Fig. 2 Upper limit on  $v_e \leftrightarrow v_i$  ( $i \ddagger \mu$ ) from  $D_2^0$  data.
- Fig. 3 Large  $\Delta$  behavior of  $\nu_e \leftrightarrow \nu_\mu$  limit. The allowed region is to the left of the curves.
- Fig. 4 Large  $\Delta$  behavior of  $\nu_e \leftrightarrow \nu_i(i \neq \mu)$  limit. The allowed region is to the left of the curves.

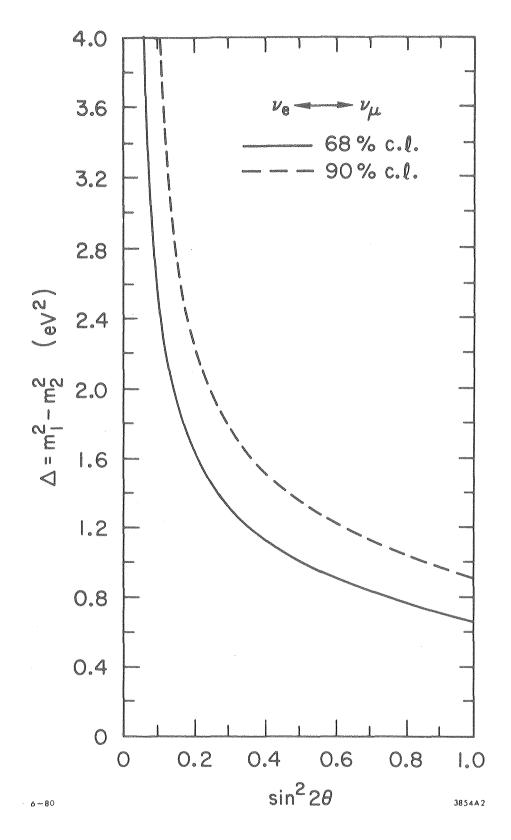


Fig. 1

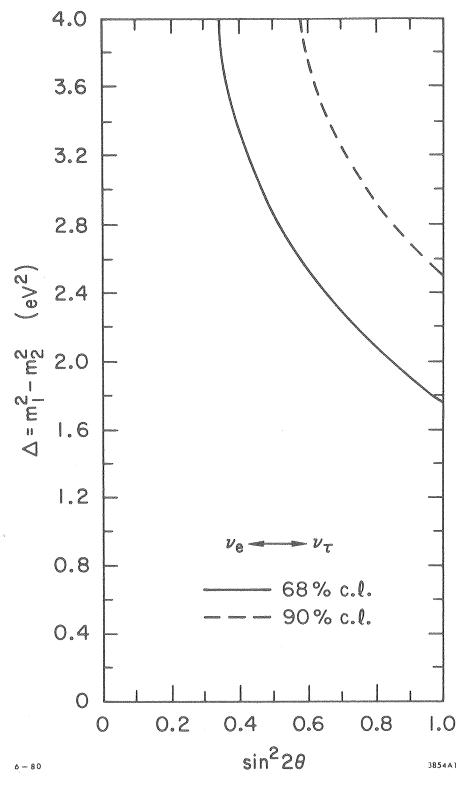
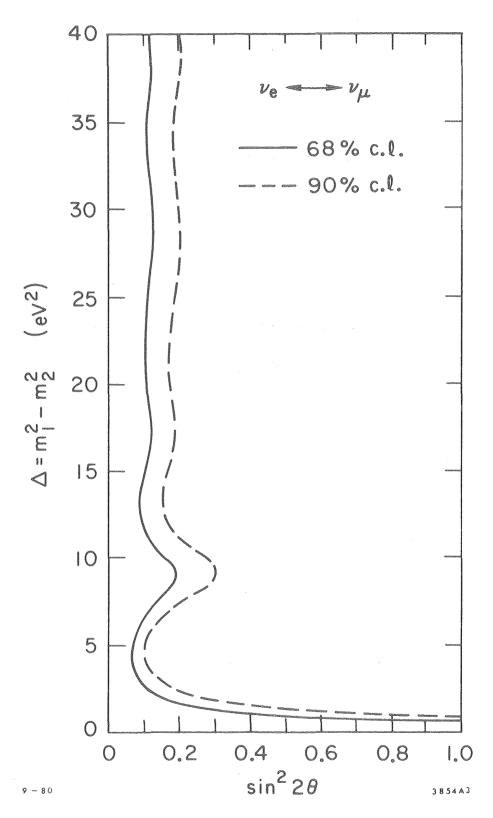
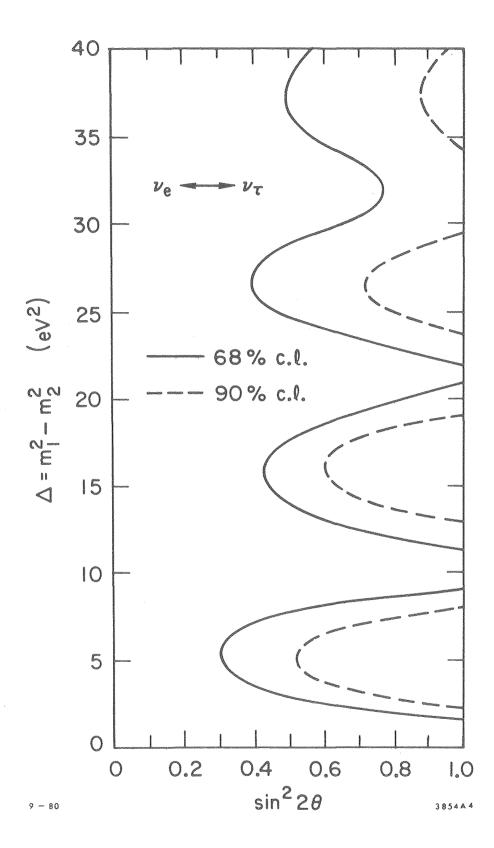


Fig. 2

-6-



-7-



-8-