UC Berkeley

UC Berkeley Previously Published Works

Title

VerifAI: A Toolkit for the Formal Design and Analysis of Artificial Intelligence-Based Systems

Permalink

https://escholarship.org/uc/item/4ks729kf

Authors

Dreossi, Tommaso Fremont, Daniel J Ghosh, Shromona et al.

Publication Date

2019

DOI

10.1007/978-3-030-25540-4_25

Peer reviewed

VERIFAI: A Toolkit for the Formal Design and Analysis of Artificial Intelligence-Based Systems *

Tommaso Dreossi **, Daniel J. Fremont**, Shromona Ghosh**, Edward Kim, Hadi Ravanbakhsh, Marcell Vazquez-Chanlatte, and Sanjit A. Seshia

University of California, Berkeley, USA

Abstract. We present VERIFAI, a software toolkit for the formal design and analysis of systems that include artificial intelligence (AI) and machine learning (ML) components. VERIFAI particularly addresses challenges with applying formal methods to ML components such as perception systems based on deep neural networks, as well as systems containing them, and to model and analyze system behavior in the presence of environment uncertainty. We describe the initial version of VERIFAI, which centers on simulation-based verification and synthesis, guided by formal models and specifications. We give examples of several use cases, including temporal-logic falsification, model-based systematic fuzz testing, parameter synthesis, counterexample analysis, and data set augmentation.

Keywords: Formal Methods · Falsification · Simulation · Cyber-Physical Systems · Machine Learning · Artificial Intelligence · Autonomous Vehicles

1 Introduction

The increasing use of artificial intelligence (AI) and machine learning (ML) in systems, including safety-critical systems, has brought with it a pressing need for formal methods and tools for their design and verification. However, AI/ML-based systems, such as autonomous vehicles, have certain characteristics that make the application of formal methods very challenging. We mention three key challenges here; see Seshia et al. [23] for an in-depth discussion. First, several uses of AI/ML are for *perception*, the use of computational systems to mimic human perceptual tasks such as object recognition and classification, conversing in natural language, etc. For such perception components, writing a formal specification is extremely difficult, if not impossible. Additionally, the signals processed by such components can be very high-dimensional, such as streams of images or LiDAR data. Second, *machine learning* being a dominant paradigm in AI, formal tools must be compatible with the data-driven design flow for ML and also be able to handle the complex, high-dimensional structures in ML components such as deep neural networks. Third, the *environments* in which AI/ML-based systems operate can be very complex, with considerable uncertainty even about how many (which)

^{*} This work was supported in part by NSF grants 1545126 (VeHICaL), 1646208, 1739816, and 1837132, the DARPA BRASS program under agreement number FA8750-16-C0043, the DARPA Assured Autonomy program, the iCyPhy center, and Berkeley Deep Drive. NVIDIA Corporation donated the Titan Xp GPU used for this research.

^{**} These authors contributed equally to the paper.

agents are in the environment (both human and robotic), let alone about their intentions and behaviors. As an example, consider the difficulty in modeling urban traffic environments in which an autonomous car must operate. Indeed, AI/ML is often introduced into these systems precisely to deal with such complexity and uncertainty! From a formal methods perspective, this makes it very hard to create realistic environment models with respect to which one can perform verification or synthesis.

In this paper, we introduce the VERIFAI toolkit, our initial attempt to address the three core challenges — perception, learning, and environments — that are outlined above. VERIFAI takes the following approach:

- Perception: A perception component maps a concrete feature space (e.g. pixels) to an
 output such as a classification, prediction, or state estimate. To deal with the lack of
 specification for perception components, VERIFAI analyzes them in the context of a
 closed-loop system using a system-level specification. Moreover, to scale to complex
 high-dimensional feature spaces, VERIFAI operates on an abstract feature space (or
 semantic feature space) [10] that describes semantic aspects of the environment being
 perceived, not the raw features such as pixels.
- Learning: VERIFAI aims to not only analyze the behavior of ML components but also use formal methods for their (re-)design. To this end, it provides features to (i) design the data set for training and testing [9], (ii) analyze counterexamples to gain insight into mistakes by the ML model, as well as (iii) synthesize parameters, including hyper-parameters for training algorithms and ML model parameters.
- Environment Modeling: Since it can be difficult, if not impossible, to exhaustively
 model the environments of AI-based systems, VERIFAI aims to provide ways to capture a designer's assumptions about the environment, including distribution assumptions made by ML components, and to describe the abstract feature space in an intuitive, declarative manner. To this end, VERIFAI provides users with SCENIC [12,13],
 a probabilistic programming language for modeling environments. SCENIC, combined with a renderer or simulator for generating sensor data, can produce semanticallyconsistent input for perception components.

VERIFAI is currently focused on AI-based cyber-physical systems (CPS), although its basic ideas can also be applied to other AI-based systems. As a pragmatic choice, we focus on simulation-based verification, where the simulator is treated as a blackbox, so as to be broadly applicable to the range of simulators used in industry. The input to VERIFAI is a "closed-loop" CPS model, comprising a composition of the AI-based CPS system under verification with an environment model, and a property on the closed-loop model. The AI-based CPS typically comprises a perception component (not necessarily based on ML), a planner/controller, and the plant (i.e., the system under control). Given these, VERIFAI offers the following use cases: (1) temporal-logic falsification; (2) model-based fuzz testing; (3) counterexample-guided data augmentation; (4) counterexample (error table) analysis; (5) hyper-parameter synthesis, and (6) model parameter synthesis. The novelty of VERIFAI is that it is the first tool to offer this suite of use cases in an integrated fashion, unified by a common representa-

¹ Our work is complementary to the work on industrial-grade simulators for AI/ML-based CPS. In particular, VERIFAI enhances such simulators by providing formal methods for modeling (via the SCENIC language), analysis (via temporal logic falsification), and parameter synthesis (via property-directed hyper/model-parameter synthesis).

tion of an abstract feature space, with an accompanying modeling language and search algorithms over this feature space, all provided in a modular implementation. The algorithms and formalisms in VERIFAI are presented in papers published by the authors in other venues (e.g., [7,8,9,10,22,12,15]). The problem of temporal-logic falsification or simulation-based verification of CPS models is well studied and several tools exist (e.g. [3,11]); our work was the first to extend these techniques to CPS models with ML components [7,8]. Work on verification of ML components, especially neural networks (e.g., [26,14]), is complementary to the system-level analysis performed by VERIFAI. Fuzz testing based on formal models is common in software engineering (e.g. [16]) but our work is unique in the CPS context. Similarly, property-directed parameter synthesis has also been studied in the formal methods/CPS community, but our work is the first to apply these ideas to the synthesis of hyper-parameters for ML training and ML model parameters. Finally, to our knowledge, our work on augmenting training/test data sets [9], implemented in VERIFAI, is the first use of formal techniques for this purpose. In Sec. 2, we describe how the tool is structured so as to provide the above features. Sec. 3 illustrates the use cases via examples from the domain of autonomous driving.

2 VERIFAI Structure and Operation

VERIFAI is currently focused on simulation-based analysis and design of AI components for perception or control, potentially those using ML, in the context of a closed-loop cyber-physical system. Fig. 1 depicts the structure and operation of the toolkit.

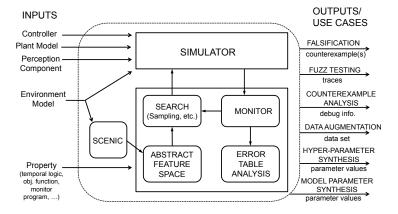


Fig. 1. Structure and operation of VERIFAI.

Inputs and Outputs: Using VERIFAI requires setting up a simulator for the domain of interest. As we explain in Sec. 3, we have experimented with multiple robotics simulators and provide an easy interface to connect a new simulator. The user then constructs the inputs to VERIFAI, including (i) a simulatable model of the system, including code for one or more controllers and perception components, and a dynamical model of the

system being controlled; (ii) a probabilistic model of the environment, specifying constraints on the workspace, the locations of agents and objects, and the dynamical behavior of agents, and (iii) a property over the composition of the system and its environment. VERIFAI is implemented in Python for interoperability with ML/AI libraries and simulators across platforms. The code for the controller and perception component can be arbitrary executable code, invoked by the simulator. The environment model typically comprises a definition in the simulator of the different types of agents, plus a description of their initial conditions and other parameters using the SCENIC probabilistic programming language [12]. Finally, the property to be checked can be expressed using Metric Temporal Logic (MTL) [2,24], objective functions, or arbitrary code monitoring the property. The output of VERIFAI depends on the feature being invoked. For falsification, VERIFAI returns one or more counterexamples, simulation traces violating the property [7]. For fuzz testing, VERIFAI produces traces sampled from the distribution of behaviors induced by the probabilistic environment model [12]. Error table analysis involves collecting counterexamples generated by the falsifier into a table, on which we perform analysis to identify features that are correlated with property failures. Data augmentation uses falsification and error table analysis to generate additional data for training and testing an ML component [9]. Finally, the property-driven synthesis of model parameters or hyper-parameters generates as output a parameter evaluation that satisfies the specified property.

Tool Structure: VERIFAI is composed of four main modules, as described below:

- Abstract Feature Space and SCENIC Modeling Language: The abstract feature space is a compact representation of the possible configurations of the simulation. Abstract features can represent parameters of the environment, controllers, or of ML components. For example, when analyzing a visual perception system for an autonomous car, an abstract feature space could consist of the initial poses and types of all vehicles on the road. Note that this abstract space, compared to the concrete feature space of pixels used as input to the controller, is better suited to the analysis of the overall closed-loop system (e.g. finding conditions under which the car might crash).
 - VERIFAI provides two ways to construct abstract feature spaces. They can be constructed hierarchically, combining basic domains such as hyperboxes and finite sets into structures and arrays. For example, we could define a space for a car as a structure combining a 2D box for position with a 1D box for heading, and then create an array of these to get a space for several cars. Alternatively, VERIFAI allows a feature space to be defined using a program in the SCENIC language [12]. SCENIC provides convenient syntax for describing geometric configurations and agent parameters, and, as a probabilistic programming language, allows placing a distribution over the feature space which can be conditioned by declarative constraints.
- Searching the Feature Space: Once the abstract feature space is defined, the next step is to search that space to find simulations that violate the property or produce other interesting behaviors. Currently, VERIFAI uses a suite of sampling methods (both active and passive) for this purpose, but in the future we expect to also integrate directed or exhaustive search methods including those from the adversarial machine learning literature (e.g., see [10]). Passive samplers, which do not use any feedback from the simulation, include uniform random sampling, simulated annealing, and Halton sequences [18] (quasi-random deterministic sequences with low-discrepancy guarantees we found effective for falsification [7]). Distributions defined using SCENIC

are also passive in this sense. Active samplers, whose selection of samples is informed by feedback from previous simulations, include cross-entropy sampling and Bayesian optimization. The former selects samples and updates the prior distribution by minimizing cross-entropy; the latter updates the prior from the posterior over a user-provided objective function, e.g. the satisfaction level of a specification or the loss of an analyzed model.

- Property Monitor: Trajectories generated by the simulator are evaluated by the monitor, which produces a score for a given property or objective function. VERIFAI supports monitoring MTL properties using the py-metric-temporal-logic [24] package, including both the Boolean and quantitative semantics of MTL. As mentioned above, the user can also specify a custom monitor as a Python function. The result of the monitor can be used to output falsifying traces and also as feedback to the search procedure to direct the sampling (search) towards falsifying scenarios.
- Error Table Analysis: Counterexamples are stored in a data structure called the error table, whose rows are counterexamples and columns are abstract features. The error table can be used offline to debug (explain) the generated counterexamples or online to drive the sampler towards particular areas of the abstract feature space. VERIFAI provides different techniques for error table analysis depending on the end use (e.g., counter-example analysis or data set augmentation), including principal component analysis (PCA) for ordered feature domains and subsets of the most recurrent values for unordered domains (see [9] for further details).

The communication between VERIFAI and the simulator is implemented in a client-server fashion using IPv4 sockets, where VERIFAI sends configurations to the simulator which then returns trajectories (traces). This architecture allows easy interfacing to a simulator and even with multiple simulators at the same time.

3 Features and Case Studies

This section illustrates the main features of VERIFAI through case studies demonstrating its various use cases and simulator interfaces. Specifically, we demonstrate model falsification and fuzz testing of an autonomous vehicle (AV) controller, data augmentation and error table analysis for a convolutional neural network, and model and hyperparameter tuning for a reinforcement learning-based controller.

3.1 Falsification and Fuzz Testing

VERIFAI offers a convenient way to debug systems through systematic testing. Given a model and a specification, the tool can use active sampling to automatically search for inputs driving the model towards a violation of the specification. VERIFAI can also perform model-based fuzz testing, exploring random variations of a scenario guided by formal constraints. To demonstrate falsification and fuzz testing, we consider two scenarios involving AVs simulated with the robotics simulator Webots [25]. For the experiments reported here, we used Webots 2018 which is commercial software.

In the first example, we falsify the controller of an AV which is responsible for safely maneuvering around a disabled car and traffic cones which are blocking the road. We implemented a hybrid controller which relies on perception modules for





Fig. 2. A falsifying scene automatically discovered by VERIFAI. The neural network misclassifies the traffic cones because of the orange vehicle in the background, leading to a crash. Left: bird's-eye view. Right: dash-cam view, as processed by the neural network.

state estimation. Initially, the car follows its lane using standard computer vision (non-ML) techniques for line detection [20]. At the same time, a neural network (based on squeezeDet [27]) estimates the distance to the cones. When the distance drops below 15 meters, the car performs a lane change, afterward switching back to lane-following.

The correctness of the AV is characterized by an MTL formula requiring the vehicle to maintain a minimum distance from the traffic cones and avoid overshoot while changing lanes. The task of the falsifier is to find small perturbations of the initial scene (generated by SCENIC) which cause the vehicle to violate this specification. We allowed perturbations of the initial positions and orientations of all objects, the color of the disabled car, and the cruising speed and reaction time of the ego car.

Our experiments showed that active samplers driven by the robustness of the MTL specification can efficiently discover scenes that confuse the controller and yield faulty behavior. Figure 2 shows an example, where the neural network detected the orange car instead of the traffic cones, causing the lane change to be initiated too early. As a result, the controller performed only an incomplete lane change, leading to a crash.

In our second experiment, we used VERIFAI to simulate variations on an actual accident involving an AV [5]. The AV, proceeding straight through an intersection, was hit by a human turning left. Neither car was able to see the other because of two lanes of stopped traffic. Fig. 3 shows a (simplified) SCENIC program we wrote to reproduce the accident, allowing variation in the initial positions of the cars. We then ran simulations from random initial conditions sampled from the program, with the turning car using a controller trying to follow the ideal left-turn trajectory computed from OpenStreetMap data using the Intelligent Intersections Toolbox [17]. The car going straight used a controller which either maintained a constant velocity or began emergency breaking in response to a message from a simulated "smart intersection" warning about the turning car. By sampling variations on the initial conditions, we could determine how much advance notice is necessary for such a system to robustly avoid an accident.

3.2 Data Augmentation and Error Table Analysis

Data augmentation is the process of supplementing training sets with the goal of improving the performance of ML models. Typically, datasets are augmented with transformed versions of preexisting training examples. In [9], we showed that augmentation with counterexamples is also an effective method for model improvement.

```
# Car going straight
ego = Car on egoLane.median

# Car turning left
Car on leftTurnLane.median

# A car blocking the Ego's view
spot = OrientedPoint on blockLane.median
laneNoise = (-0.5, 0.5)
Car at spot offset by laneNoise @ 0

# Another car 5-8 m behind that
Car at spot2 offset by laneNoise @ (-5, -8)
```




Fig. 3. Left: Partial SCENIC program for the crash scenario. Car is an object class defined in the Webots world model (not shown), on is a SCENIC *specifier* positioning the object uniformly at random in the given region (e.g. the median line of a lane), (-0.5, 0.5) indicates a uniform distribution over that interval, and X @ Y creates a vector with the given coordinates (see [12] for a complete description of SCENIC syntax). Right: 1) initial scene sampled from the program; 2) the red car begins its turn, unable to see the green car; 3) the resulting collision.

VERIFAI implements a counterexampleguided augmentation scheme, where a falsifier (see Sec. 3.1) generates misclassified data points that are then used to augment the original training set. The user can choose among different sampling methods, with passive samplers suited to generating diverse sets of data points while active samplers can efficiently generate similar counterexamples. In addition to the counterexamples



Fig. 4. This image generated by our renderer was misclassified by the NN. The network reported detecting only one car when there were two.

themselves, VERIFAI also returns an error table aggregating information on the misclassifications that can be used to drive the retraining process. Fig. 4 shows the rendering of a misclassified sample generated by our falsifier.

For our experiments, we implemented a renderer that generates images of road scenarios and tested the quality of our augmentation scheme on the squeezeDet convolutional neural network [27], trained for classification. We adopted three techniques to select augmentation images: 1) randomly sampling from the error table, 2) selecting the top k-closest (similar) samples from the error table, and 3) using PCA analysis to generate new samples. For details on the renderer and the results of counterexample-driven augmentation, see [9]. We show that incorporating the generated counterexamples during re-training improves the accuracy of the network.

3.3 Model Robustness and Hyperparameter Tuning

In this final section, we demonstrate how VERIFAI can be used to tune test parameters and hyperparameters of AI systems. For the following case studies, we use OpenAI Gym [4], a framework for experimenting with reinforcement learning algorithms.

First, we consider the problem of testing the robustness of a learned controller for a cart-pole, i.e., a cart that balances an inverted pendulum. We trained a neural network to control the cart-pole using Proximal Policy Optimization algorithms [21] with 100k training episodes. We then used VERIFAI to test the robustness of the learned controller,

varying the initial lateral position and rotation of the cart as well as the mass and length of the pole. Even for apparently robust controllers, VERIFAI was able to discover configurations for which the cart-pole failed to self-balance. Fig. 5 shows 1000 iterations of the falsifier, where sampling was guided by the reward function used by OpenAI to train the controller. This function provides a negative reward if the cart moves more than 2.4 m or if at any time the angle maintained by the pole is greater than 12 degrees. For testing, we slightly modified these thresholds.

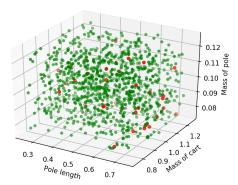


Fig. 5. The green dots represent model parameters for which the cart-pole controller behaved correctly, while the red dots indicate specification violations. Out of 1000 randomly-sampled model parameters, the controller failed to satisfy the specification 38 times.

Finally, we used VERIFAI to study the effects of hyperparameters when training a neural network controller for a mountain car. In this case, the controller must learn to exploit momentum in order to climb a steep hill. Here, rather than searching for counterexamples, we look for a set of hyperparameters under which the network *correctly* learns to control the car. Specifically, we explored the effects of using different training algorithms (from a discrete set of choices) and the size of the training set. We used the VERIFAI falsifier to search the hyperparameter space, guided again by the reward function provided by OpenAI Gym (here the distance from the goal position), but negated so that falsification implied finding a controller which successfully climbs the hill. In this way VERIFAI built a table of safe hyperparameters. PCA analysis then revealed which hyperparameters the training process is most sensitive or robust to.

4 Conclusion

We presented VERIFAI, a toolkit for the formal design and analysis of AI/ML-based systems. Our implementation, plus the examples described in Sec. 3, are available in the tool distribution [1], including detailed instructions and expected output.

In future work, we plan to explore additional applications of VERIFAI, and to expand its functionality with new algorithms. Towards the former, we have already interfaced VERIFAI to the CARLA driving simulator [6], for more sophisticated experiments with autonomous cars, as well as to the X-Plane flight simulator [19], for testing an ML-based aircraft navigation system. More broadly, although our focus has been on CPS, we note that VERIFAI's architecture is applicable to other types of systems. Finally, for extending VERIFAI itself, we plan to move beyond directed simulation by incorporating symbolic methods, such as those used in finding adversarial examples.

References

- 1. VerifAI: a toolkit for the design and analysis of artificial intelligence-based systems. https://github.com/BerkeleyLearnVerify/VerifAI
- Alur, R., Henzinger, T.A.: Logics and models of real time: A survey. In: de Bakker, J.W., Huizing, C., de Roever, W.P., Rozenberg, G. (eds.) Real-Time: Theory in Practice. Springer Berlin Heidelberg (1992)
- 3. Annpureddy, Y., Liu, C., Fainekos, G.E., Sankaranarayanan, S.: S-taliro: A tool for temporal logic falsification for hybrid systems. In: Tools and Algorithms for the Construction and Analysis of Systems, TACAS (2011)
- Brockman, G., Cheung, V., Pettersson, L., Schneider, J., Schulman, J., Tang, J., Zaremba, W.: OpenAI Gym. arXiv:1606.01540 (2016)
- 5. Butler, M.: Uber's Tempe accident raises questions of self-driving safety. East Valley Tribune (2017),http://www.eastvalleytribune.com/local/ tempe/uber-s-tempe-accident-raises-questions-of-self-driving-safety/article_ 30b99e74-189d-11e7-bc1d-07f943301a72.html
- Dosovitskiy, A., Ros, G., Codevilla, F., Lopez, A., Koltun, V.: CARLA: An open urban driving simulator. In: Conference on Robot Learning, CoRL. pp. 1–16 (2017)
- Dreossi, T., Donze, A., Seshia, S.A.: Compositional falsification of cyber-physical systems with machine learning components. In: Proceedings of the NASA Formal Methods Conference (NFM) (2017)
- 8. Dreossi, T., Donze, A., Seshia, S.A.: Compositional falsification of cyber-physical systems with machine learning components. Journal of Automated Reasoning (JAR) (2019)
- 9. Dreossi, T., Ghosh, S., Yue, X., Keutzer, K., Sangiovanni-Vincentelli, A., Seshia, S.A.: Counterexample-guided data augmentation. In: 27th International Joint Conference on Artificial Intelligence (IJCAI) (2018)
- Dreossi, T., Jha, S., Seshia, S.A.: Semantic adversarial deep learning. In: 30th International Conference on Computer Aided Verification (CAV) (2018)
- 11. Duggirala, P.S., Mitra, S., Viswanathan, M., Potok, M.: C2E2: a verification tool for state-flow models. In: International Conference on Tools and Algorithms for the Construction and Analysis of Systems. Springer (2015)
- Fremont, D.J., Dreossi, T., Ghosh, S., Yue, X., Sangiovanni-Vincentelli, A.L., Seshia, S.A.: Scenic: A language for scenario specification and scene generation. In: 40th ACM SIGPLAN Conference on Programming Language Design and Implementation (PLDI) (2019), to appear.
- 13. Fremont, D.J., Yue, X., Dreossi, T., Ghosh, S., Sangiovanni-Vincentelli, A.L., Seshia, S.A.: Scenic: Language-based scene generation. CoRR (2018), http://arxiv.org/abs/1809.09310
- Gehr, T., Mirman, M., Drachsler-Cohen, D., Tsankov, P., Chaudhuri, S., Vechev, M.: AI2: Safety and robustness certification of neural networks with abstract interpretation. In: Security and Privacy (SP), 2018 IEEE Symposium on (2018)
- 15. Ghosh, S., Berkenkamp, F., Ranade, G., Qadeer, S., Kapoor, A.: Verifying controllers against adversarial examples with Bayesian optimization. In: 2018 IEEE International Conference on Robotics and Automation (ICRA) (2018)
- Godefroid, P., Kiezun, A., Levin, M.Y.: Grammar-based whitebox fuzzing. In: ACM SIG-PLAN Notices. ACM (2008)
- 17. Grembek, O., Kurzhanskiy, A.A., Medury, A., Varaiya, P., Yu, M.: Making intersections safer with I2V communication (2019), http://arxiv.org/abs/1803.00471, to appear in Transportation Research, Part C.
- 18. Halton, J.H.: On the efficiency of certain quasi-random sequences of points in evaluating multi-dimensional integrals. Numerische Mathematik (1960)
- 19. Laminar Research: X-Plane 11 (2019), https://www.x-plane.com/

- 20. Palazzi, A.: Finding lane lines on the road (2018), https://github.com/ndrplz/self-driving-car/tree/master/project_1_lane_finding_basic
- 21. Schulman, J., Wolski, F., Dhariwal, P., Radford, A., Klimov, O.: Proximal policy optimization algorithms. CoRR (2017), http://arxiv.org/abs/1707.06347
- Seshia, S.A., Desai, A., Dreossi, T., Fremont, D.J., Ghosh, S., Kim, E., Shivakumar, S., Vazquez-Chanlatte, M., Yue, X.: Formal specification for deep neural networks. In: 16th International Symposium on Automated Technology for Verification and Analysis (ATVA). pp. 20–34. Springer (2018)
- Seshia, S.A., Sadigh, D., Sastry, S.S.: Towards Verified Artificial Intelligence. CoRR (2016), http://arxiv.org/abs/1606.08514
- Vazquez-Chanlatte, M.: mvcisback/py-metric-temporal-logic: v0.1.1 (2019), https://doi.org/ 10.5281/zenodo.2548862
- 25. Webots: Commercial mobile robot simulation software, http://www.cyberbotics.com
- Wicker, M., Huang, X., Kwiatkowska, M.: Feature-guided black-box safety testing of deep neural networks. In: International Conference on Tools and Algorithms for the Construction and Analysis of Systems. Springer (2018)
- 27. Wu, B., Iandola, F., Jin, P.H., Keutzer, K.: SqueezeDet: Unified, small, low power fully convolutional neural networks for real-time object detection for autonomous driving (2016)