UC Davis

UC Davis Previously Published Works

Title

How much is a pheromone worth?

Permalink

https://escholarship.org/uc/item/4ph697k2

Authors

Bento, Jose Mauricio S Parra, Jose Roberto P de Miranda, Silvia HG et al.

Publication Date

2016

DOI

10.12688/f1000research.9195.1

Peer reviewed



RESEARCH NOTE

How much is a pheromone worth? [version 1; referees: 2 approved]

Jose Mauricio S. Bento¹, Jose Roberto P. Parra¹, Silvia H. G. de Miranda², Andrea C. O. Adami², Evaldo F. Vilela³, Walter S. Leal⁴

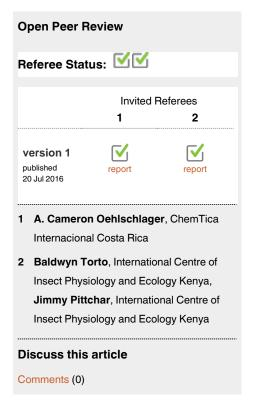
V1

First published: 20 Jul 2016, **5**:1763 (doi: 10.12688/f1000research.9195.1)

Latest published: 20 Jul 2016, **5**:1763 (doi: 10.12688/f1000research.9195.1)

Abstract

Pheromone-baited traps have been widely used in integrated pest management programs, but their economic value for growers has never been reported. We analyzed the economic benefits of long-term use of traps baited with the citrus fruit borer *Gymnandrosoma aurantianum* sex pheromone in Central-Southern Brazil. Our analysis show that from 2001 to 2013 citrus growers avoided accumulated pest losses of 132.7 million to 1.32 billion USD in gross revenues, considering potential crop losses in the range of 5 to 50%. The area analyzed, 56,600 to 79,100 hectares of citrus (20.4 to 29.4 million trees), corresponds to 9.7 to 13.5% of the total area planted with citrus in the state of São Paulo. The data show a benefit-to-cost ratio of US\$ 2,655 to US\$ 26,548 per dollar spent on research with estimated yield loss prevented in the range of 5-50%, respectively. This study demonstrates that, in addition to the priceless benefits for the environment, sex pheromones are invaluable tools for growers as their use for monitoring populations allows rational and reduced use of insecticides, a win-win situation.



Corresponding author: Walter S. Leal (wsleal2010@gmail.com)

How to cite this article: Bento JMS, Parra JRP, de Miranda SHG et al. How much is a pheromone worth? [version 1; referees: 2 approved] F1000Research 2016, 5:1763 (doi: 10.12688/f1000research.9195.1)

Copyright: © 2016 Bento JMS *et al.* This is an open access article distributed under the terms of the Creative Commons Attribution Licence, which permits unrestricted use, distribution, and reproduction in any medium, provided the original work is properly cited. Data associated with the article are available under the terms of the Creative Commons Zero "No rights reserved" data waiver (CC0 1.0 Public domain dedication).

Grant information: Supported in part by São Paulo Research Foundation (FAPESP), Citriculture Defense Fund (Fundecitrus), National Council for Scientific and Technological Development (CNPq) and Coordinating Agency for the Improvement of Higher Education Personnel (CAPES). The funders had no role in study design, data collection and analysis, decision to publish, or preparation of the manuscript.

Competing interests: The authors declare no conflict of interest.

First published: 20 Jul 2016, 5:1763 (doi: 10.12688/f1000research.9195.1)

¹Department of Entomology and Acarology, University of São Paulo, ESALQ, Piracicaba, Brazil

²Department of Economics, Administration and Sociology, University of São Paulo, ESALQ, Piracicaba, Brazil

³Department of Entomology, Federal University of Viçosa, Viçosa, Brazil

⁴Department of Molecular and Cellular Biology, University of California, Davis, CA, USA

Introduction

The discovery of bombykol as the sex pheromone of a domesticated insect species (Butenandt et al., 1959) triggered the interest of entomologists and natural product chemists to jointly identify pheromones from economically important insect pests and explore their potential in Integrated Pest Management (IPM) (Howse et al., 1998; Ridgway et al., 1990; Silverstein, 1981). This interest continues to increase to date given the need for environmentally friendly alternatives to control insect pest populations. After all, pheromones are non-polluting and usually non-toxic natural products. Strictly speaking they are nature-inspired synthetic compounds, i.e., identical to natural products, but manmade chemical signals. Additionally, pheromones are species-specific and safe for beneficial organisms; thus, they are ideal components of IPM programs (Jutsum & Gordan, 1989). Of note, pheromones have been registered in many countries for use in pest management, and no evidence of adverse effects has been reported (Witzgall et al., 2010). There is a consensus that successful implementation of pheromones in the field frequently involves a joint effort by chemical ecologists, entomologists and/or extension agronomists, and growers, in addition to the pheromone industry (Witzgall et al., 2010).

There are many ways in which pheromones can be used for surveillance and IPM programs, including monitoring, attract-and-kill, and mating disruption. Pheromone-baited traps are sufficiently sensitive to detect low population densities and are therefore an effective way for tracking invasive species while they are still at the establishment stage (El-Sayed *et al.*, 2006; Liebhold & Tobin, 2008). Population monitoring has been a simple and widely used strategy to determine the ideal moment for application of control procedures (i.e., insecticides), using pre-defined thresholds (action levels) based on level of capture in pheromone-baited traps. This strategy reduces the use of insecticides to the minimal amount necessary to protect both crops and the environment (Thomson *et al.*, 1999; Witzgall *et al.*, 2010).

One of the first systems to use an action level based on capture with pheromone-baited traps was established for the pea moth Cydia nigricana (Wall et al., 1987). Later, many other studies were conducted with equal success in agricultural, horticultural or forestry applications, against pest species including the European corn borer Ostrinia nubilalis (Laurent & Frérot, 2007), tufted apple budmoth Platynota idaeusalis (Knight & Hull, 1989), lightbrown apple moth (Bradley et al., 1998), scale insects (Dunkleblum, 1999), Mullein bug Campylomma verbasci (McBrien et al., 1994), grapevine moth Lobesia botrana (Ioriatti et al., 2011), codling moth Cydia pomonella (Madsen & Vakenti, 1973), Oriental fruit moth Grapholita molesta (Rothschild & Vickers, 1991), pink bollworm Pectinophora gossypiella (Qureshi et al., 1984), Old World bollworm Helicoverpa armigera (Cameron et al., 2001), cotton leafworm Spodoptera litura (Singh & Sachan, 1993), and yellow rice stem borer Scirpophaga incertulas (Krishnaiah et al., 1998), just to cite a few.

Despite the clear advantages offered by the use of pheromones in IPM in recent decades, particularly the use of traps for monitoring in extensive areas, to date there are no studies on their economic benefits. While the benefits for the environment are less tangible, the economic benefits could be estimated. Evidence of economic

benefits could be extremely helpful in motivating growers to employ environmentally friendly strategies for pest control, the chemical industry to participate in production and commercialization of pheromones, and the public and private sector to promote and support more translational research.

The citrus fruit borer *Gymnandrosoma aurantianum* Lima (Lepidoptera, Tortricidae) is a representative case for analysis of the economic benefits achieved by the use of a synthetic pheromone to manage this pest in extensive areas. Brazil is the leading worldwide producer of citrus (USDA, 2015), and Central-Southern Brazil, an area with generalized occurrence of the citrus fruit borer, accounts for approximately 80% of all citrus production in the country (IBGE, 2015). Females normally deposit a single egg per fruit (Garcia & Parra, 1999); after eclosion, the larvae pierce the skin and bore into the fruit in order to feed on the pulp (Fonseca, 1934). Once they have penetrated the fruit, larval control becomes impracticable and the fruit is rendered unfit for consumption (Bento *et al.*, 2001).

In the 1980s, indiscriminate use of insecticides, especially pyrethroids, against a wide variety of pest insects and mites in citrus orchards in Central-Southern Brazil contributed to a drastic reduction of natural enemies, favoring an increase in the population of *G. aurantianum* (Parra *et al.*, 2004). Starting in the 1990s, yield losses due to the citrus fruit borer were estimated at over US\$50 million per year (Anonymous, 2000).

The sex pheromone of *G. aurantianum*, (*E*)-8-dodecenyl acetate and (*E*)-8-dodecenol, was identified by members of our group in early 2000's (Leal *et al.*, 2001). At that time, Bento *et al.* (2001) established strategies for its use in the field, including the number of traps per area, trap positioning on trees, pheromone durability, and control level based on number of males collected per week. In November 2001, the Rural Growers Cooperative (Coopercitrus) placed the synthetic pheromone on the market, focusing on citrus growers in the state of São Paulo after an intense campaign to divulge the technology, train extension agronomists, give presentations, and distribute technical bulletins to citrus producers (Parra *et al.*, 2004).

In this paper, we report a benefit-cost analysis applied to the citrus industry in the period from 2001 to 2013 in the state of São Paulo, Brazil, based on gross revenues (in US\$) corresponding to total production (in boxes of oranges) that growers avoided losing by using traps baited with the sex pheromone of the citrus fruit borer *G. aurantianum* in the monitored areas. We also discuss strategies for pheromone-baited trap use and its efficiency in the management and control of *G. aurantianum*.

Materials and methods

Benefit-cost analysis

The economic analysis covered the period from November 2001 to December 2013. Monetary results were calculated as losses avoided, i.e., the amount of gross revenues (in US\$) corresponding to total production (in boxes of oranges) whose loss was prevented by using traps baited with pheromone of the citrus fruit borer *G. aurantianum*, in the monitored areas in the state of São Paulo, Brazil.

Data on the number of citrus trees in the state of São Paulo and their average yield (boxes/tree) were obtained from the Agricultural Economics Institute (IEA) (IEA, 2015). To calculate the average annual price (US\$) of sale of one box of oranges (40.8 kg), we used the average monthly price published by the Center for Advanced Studies on Applied Economics (Cepea) (Cepea, 2015), corresponding to the average amounts in US\$ paid to citrus growers per box, on credit, in the state of São Paulo, Brazil, including costs of harvesting and shipping, for oranges of the Pera, Natal and Valencia varieties. Monetary variables were updated to values applicable in June 2014, the final month of data used in this report, using the average exchange rate (PTAX) effective on that month as informed by the Central Bank of Brazil (Bacen, 2015). The reference discount rate considered here was the average annual rate of 4% published by the Special System for Settlement and Custody (Selic) of the Central Bank of Brazil for June 2014 (Bacen, 2015), and the nominal data were transformed into real values using the General Price Index – Internal Availability (IGP-DI), published by the Getúlio Vargas Foundation (FGV, 2015).

The number of traps baited with G. aurantianum pheromone sold between November 2001 and December 2013, as well as their prices (in US\$) were obtained from the Coopercitrus, the only entity responsible for their distribution in the entire state of São Paulo, Brazil. Each year (2001-2013), G. aurantianum was monitored during the citrus harvesting season (~ 6 months). According to Bento et al. (2001), the traps have a durability of one month and cover an area of approximately 10 hectares when used for monitoring. Therefore, six traps/year were installed per 10 hectares monitored. According to available data, the citrus fruit borer can cause yield losses of up to 50% per tree (Parra et al., 2004). However, for our calculations, we considered a 5 to 50% range of losses avoided in the period from November 2001 to December 2013. Costs were calculated based on the prices paid for purchase of the traps and the initial amount invested in research to develop the technology, which was US\$50,000 (Parra et al., 2004). Costs of labor for trap installation and monitoring, as well as indirect investments, including use of University resources and researchers and product registration expenses, were not taken into account. Benefits were estimated in the form of losses avoided, by calculating the number of boxes produced in a scenario in which the citrus fruit borer is present, i.e., considering the yield losses that would be caused by the pest if no traps had been used. These losses were then monetized, based on the price of a box of oranges. Finally, the benefit-to-cost ratio was calculated based on total present value, considering both the benefits and the estimated costs of monitoring and control of the citrus fruit borer between 2001 and 2013.

Results and discussion

Total losses avoided by using traps baited with sex pheromone of *G. aurantianum* in the period from 2001 to 2013 ranged from US\$132.7 million to US\$1.32 billion in gross revenues. In other words, this was the estimated aggregate total of gross revenues from the sale of oranges that growers avoided losing by using pheromone-baited traps, considering a 5–50% range of potential losses

caused by citrus fruit borer infestation in citrus orchards in the state of São Paulo (Table 1; Figure 1). Of note, it is already known that the citrus fruit borer can cause yield losses of up to 50% per tree (Parra et al., 2004)

The total cost of trap purchases from 2001 to 2013 was US\$5,065,807.81 (US\$5.06 million). It should be noted that some costs were not measured in this study, such as labor costs of the inspections that used to be performed before the traps became available, and the fact that insecticide spraying was once triggered by a 3–5% yield loss caused by the caterpillars of G. aurantianum (Gravena, 1998). Therefore, economic losses due to infested fruit were already occurring in the field, as were expenditures on chemical controls (labor, products and machine time) that were extensively used in the entire area of the orchard. Pheromonebaited traps lowered the costs of inspections (labor) in the entire orchard, in addition to reducing the costs of machine operation and insecticide use, as chemical control became targeted only at areas effectively infested with the insect at quantities above the control level. According to Bento et al. (2001), the use of pheromonebaited traps was shown to be efficient because it monitors adults at their mating stage, enabling growers to apply chemical control before oviposition and subsequent damage to fruits. The authors also showed that, when a control level of six or more males/ week was adopted, the average percentage of damaged fruits was 0.6% in the monitored areas. In addition, after successive years of trap use, growers achieved a reduction of approximately 50% in insecticide use to control the citrus fruit borer G. aurantianum (Parra et al., 2004).

The initial investment in the research that resulted in the development of pheromone-baited trap was US\$ 50,000. Therefore, in terms of the governmental costs, the benefit-cost ratio of the initial investment (present value of losses avoided/total investment) ranged from US\$ 2,655 to 26,548 per dollar spent with a yield loss of 5–50%, respectively (Figure 2a). In terms of the return for the producer, in which the cost of the traps is included (US\$ 5.06 million), the benefit-cost ratio was US\$ 12.02 to 120.19 per dollar spent considering yield losses of 5–50% (Figure 2b). These potential losses were based on an estimation of infestation by *G. aurantianum* in citrus orchards in the state of São Paulo.

Except for the year 2001, when the sex pheromone of *G. aurantianum* only became available on the market in November, the area monitored during the 12 subsequent years (2002–2013) ranged from 56,600 to 79,100 hectares of citrus (20.4 to 29.4 million trees), corresponding to 9.7 to 13.5% of the area planted with citrus in the state of São Paulo, the main producing region in Brazil.

These findings reveal a regularity in the sale and use of pheromone-baited traps by citrus growers during that period (2002–2013). Trap sales were relatively stable in that period, with 38,166 units sold per year on average, ranging from 31,970 units (2010) to 47,436 units (2007), possibly due to fluctuations in international prices of orange juice, the main product exported by the Brazilian citrus

Table 1. Data on use of traps baited with synthetic pheromone of the citrus fruit borer Gymnandrosoma aurantianum, in relation to the total area planted with citrus in the state of São Paulo, Brazil, between November 2001 and December 2013.

	2001*	2002	2003	2004	2005	2006	2007	2008	2009	2010	2011	2012	2013
581,487		586,837	90'009	587,935	574,51	571,532	584,096	592,566	551,901	548,103	563,952	470,082	455,000
205,811,063	က္က	211,631,592	212,560,034	215,424,155	215,030,451	211,084,838	217,485,693	231,763,878	225,665,723	211,425,179	224,716,022	215,616,377	194,740,000
353.94	46	360.63	354.23	366.41	374.28	369.33	372.35	391.12	408.89	385.74	398.47	458.86	428.00
- -	1.82	1.77	1.93	1.74	1.92	1.92	1.95	1.99	1.87	1.86	1.77	1.90	1.91
645.91	91	639.98	682.37	639.22	717.67	707.38	724.67	779.90	763.38	717.13	704.32	872.32	819.57
7,	7,824	33,996	40,828	44,752	45,576	41,052	47,436	35,874	33,570	31,970	33,616	35,398	33,924
13,	13,040	56,660	68,047	74,587	75,960	68,420	79,060	29,790	55,950	53,283	56,110	58,997	56,507
4,615,368	368	20,433,350	24,104,259	27,329,160	28,430,685	25,269,669	29,437,659	23,385,011	22,877,286	20,553,506	22,357,959	27,060,486	24,184,853
	2.24	99.66	11.34	12.69	13.22	11.97	13.54	10.09	10.14	9.72	9.95	12.55	12.42

*Start sales (Nov., 2001)

** 1 box = 40.8 Kg

*** 1 trap/10ha/month, during 6 months (see Bento et al., 2001)(Trap sold per year/6 \times 10ha) **** Area covered by traps (ha)/year \times Trees (units/ha/year)

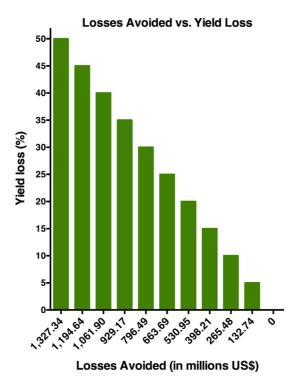


Figure 1. Losses avoided (in millions US\$) by using traps baited with the sex pheromone for the citrus fruit borer *Gymnandrosoma aurantianum* between 2001 and 2013 in the state of São Paulo, Brazil. Calculations considered yield loss ranging from a very conservative (5%) up to high (50%) estimates (Parra *et al.*, 2004).

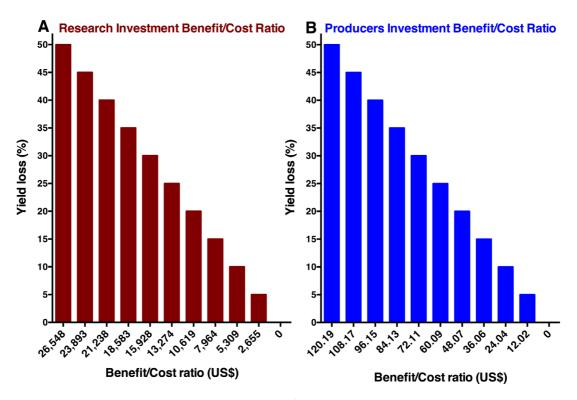


Figure 2. Governmental (A) and producers (B) benefit-to-cost ratio (US\$) by investment in research or implementation of pheromone-baited traps to monitor populations of the citrus fruit borer *Gymnandrosoma aurantianum* between 2001 and 2013 in the state of São Paulo, Brazil and rationalize insecticide sprays.

industry. This regularity suggests a good level of acceptance and application of the technology by growers, and certainly a benefit obtained from its use.

It worth mentioning that, according to Parra *et al.* (2004), the total volume of insecticide sprayed in the monitored areas fell by at least 50%. This can possibly be explained by the fact that spraying was only performed in areas (~10 ha) where the pest was found at levels exceeding the damage level thus preserving the other areas and, consequently, the natural enemies within them. In summary, the use of pheromone in traps for monitoring populations of the citrus fruit borer in 12 years led to tangible benefits to growers and priceless environmental savings.

Dataset 1. Raw data for Figure 1 and Figure 2

http://dx.doi.org/10.5256/f1000research.9195.d129239

Dataset: data used for economic analysis (Figure 1, Figure 2A and Figure 2B) covered the period from November 2001 to December 2013 (including a combination with Table 1).

Data availability

F1000Research: Dataset 1. Raw data for Figure 1 and Figure 2, 10.5256/f1000research.9195.d129239 (Bento *et al.*, 2016).

Author contributions

JMSB, JRPP, EFV, and WSL designed the research. SHGM and ACOA performed cost-benefit analysis. JMSB, SHGM, ACOA, and WSL analyzed the data. JMSB and WSL wrote the manuscript. All authors have agreed to the final content of the manuscript.

Competing interests

The authors declare no conflict of interest.

Grant information

Supported in part by São Paulo Research Foundation (FAPESP), Citriculture Defense Fund (Fundecitrus), National Council for Scientific and Technological Development (CNPq) and Coordinating Agency for the Improvement of Higher Education Personnel (CAPES).

The funders had no role in study design, data collection and analysis, decision to publish, or preparation of the manuscript.

Acknowledgments

The authors thank the citrus producers for making their areas available for research and the Rural Growers Cooperative (Coopercitrus) of São Paulo for distributing and advertising the product.

References

Anonymous: **Tecnologia contra o bicho-furão.** Revi Fundecitrus. 2000; **96**: 8–10.

Bacen – Banco Central do Brasil: **Câmbio e Capitais Internacionais.** Viewed on: 17 July 2015.

Reference Source

Bento JMS, Parra JRP, de Miranda SHG, et al.: Dataset 1 in: How much is a pheromone worth? F1000Research. 2016.

Data Source

Bento JM, Vilela EF, Parra JR, et al.: Monitoramento do bicho-furão-dos-citros com feromônio sexual: bases comportamentais para utilização dessa nova estratégia. Laranja. 2001; 22(2): 351–366.

Reference Source

Bradley SJ, Walker JTS, Wearing CH, et al.: The use of pheromone traps for leafroller action thresholds in pipfruit. Proceedings of the 51st N.Z. Plant Protection. Conference, 1998; 173–178.

Reference Source

Butenandt A, Beckmann R, Stamm D, et al.: Über den Sexual-Lockstoff des Seidensspinners Bombyx mori. Reindarstellung und Konstitution. Z. Naturforsch. 1959; 14b: 283–284.

Reference Source

Cameron PJ, Walker GP, Herman TJ, et al.: Development of economic thresholds and monitoring systems for Helicoverpa armigera (Lepidoptera: Noctuidae) in tomatoes. J Econ Entomol. 2001; 94(5): 1104–1112. PubMed Abstract | Publisher Full Text

Cepea – Centro de Estudos Avançados em Economia Aplicada – CEPEA. Citros. Viewed on: 25 November 2015.

Reference Source

da Fonseca JP: Combate à lagarta das laranjas Gymnandrosoma aurantianum Costa Lima. Chac Quint. 1934; 50: 215–216.

Dunkleblum E: **Scale insects**. J. Hardie, A.L. Minks (Eds.), *Pheromones of Non-Lepidopteran Insects Associated with Agricultural Plants*. CABI Publishing, Wallingford, UK, 1999; 251–276.

Reference Source

EI-Sayed AM, Suckling DM, Wearing CH, et al.: Potential of mass trapping for long-term pest management and eradication of invasive species. J Econ

Entomol. 2006; 99(5): 1550–1564.

PubMed Abstract | Publisher Full Text

FGV – Fundação Getúlio Vargas. FGV dados. Viewed on: 25 November 2015. Reference Source

Garcia MS, Parra JR: Comparação de dietas artificiais, com fontes proteicas variáveis, para a criação de *Ecdytolopha aurantiana* (Lima) (Lepidoptera: Tortricidae). Anais da Sociedade Entomológica do Brasil. 1999; 28: 219–232. Publisher Full Text

Gravena S: Manejo ecológico de pragas dos citros – aspectos práticos. *Laranja*. 1998; **19**: 61–77.

Howse PE, Stevens ID, Jones OT: Insect Pheromones and Their Use in Pest Management. Chapman and Hall, London. 1998.

Publisher Full Text

IBGE – Instituto Brasileiro de Geografia e Estatística: SIDRA: Banco de dados agregados. Viewed on: 25 November 2015.

Reference Source

IEA – Instituto de Economia Agrícola: **Banco de dados.** Viewed on: 25 November 2015.

Reference Source

loriatti C, Anfora G, Tasin M, *et al.*: Chemical ecology and management of *Lobesia botrana*. (Lepidoptera: Tortricidae). *J Econ Entomol*. 2011; **104**(4): 1125–1137.

PubMed Abstract | Publisher Full Text

Jutsum AR, Gordon RFS: **Pheromones: importance to insects and role in pest management.** *Insect pheromone in plant protection. AR Jutsum and RFS Gordan (eds). John Wiley & Sons Ltd UK*, 1989; 1–13.

Knight AL, Hull LA: Use of Sex Pheromone Traps to Monitor Azinphosmethyl Resistance in Tufted Apple Bud Moth (Lepidoptera: Tortricidae). *J Econ Entomol.* 1989; 82: 1019–1026.

Publisher Full Text

Krishnaiah K, Zainalabeuddin S, Ganeswara RA, et al.: Pheromone monitoring systems of rice yellow stem borer, Scirpophaga incertulas Walker. Indian Journal of Plant Protection. 1998; 26(2): 99–106.

Reference Source

Laurent P, Frérot B: Monitoring of European corn borer with pheromone-baited

traps: review of trapping system basics and remaining problems. J Econ Entomol. 2007; 100(6): 1797-1807.

PubMed Abstract | Publisher Full Text

Leal WS, Bento JM, Murata Y, et al.: Identification, synthesis, and field evaluation of the sex pheromone of the citrus fruit borer Ecdytolopha aurantiana. J Chem Ecol. 2001; 27(10): 2041–2051.

PubMed Abstract | Publisher Full Text

Liebhold AM, Tobin PC: Population ecology of insect invasions and their management. *Annu Rev Entomol.* 2008; **53**: 387–408. PubMed Abstract | Publisher Full Text

Madsen HF, Vakenti JM: Codling Moth: Use of Codlemone®-Baited Traps and Visual Detection of Entries to Determine Need of Sprays. Environ Entomol.

Publisher Full Text

McBrien HL, Judd GJ, Borden JH: Campylomma verbasci (Heteroptera: Miridae): Pheromone-based seasonal flight patterns and prediction of nymphal densities in apple orchards. J Econ Entomol. 1994; 87(5): 1224-1229. **Publisher Full Text**

Parra JRP, Bento JMS, Garcia MS, et al.: Development of a control alternative for the citrus fruit borer, *Ecdytolopha aurantiana* (Lepidoptera, Tortricidae): from basic research to the grower. *Rev Bras Entomol.* 2004;

Publisher Full Text

Qureshi ZA, Bughio AR, Siddiqui QH, et al.: Seasonal population fluctuation of pink bollworm, Pectinophora gossypiella. (Saund.) (Lep., Gelechiidae) as monitored by gossyplure. J Appl Entomol. 1984; 98(1-5): 43-46.

Ridgway RL, Silverstein RM, Inscoe MN: Behavior-modifying Chemicals for

Insect Management: Applications of Pheromones and Other Attractants. Marcel Dekker, New York. 1990.

Rothschild GHL, Vickers RA: Biology, ecology and control of the Oriental fruit moth. In Tortricid Pests Their Biology, Natural Enemies and Control (L. P. S. Van Der Geest and H. H. Evenhuis eds.). Elsevier, Amsterdam, Netherlands, 1991;

Silverstein RM: Pheromones: Background and potential for use in insect pest control. *Science*. 1981; **213**(4514): 1326–1332. PubMed Abstract | Publisher Full Text

Singh KN, Sachan GC: Assessment of the use of sex pheromone traps in the $\,$ management of Spodoptera litura F. Indian Journal of Plant Protection. 1993;

Thomson DR, Gut LJ, Jenkins JW: Pheromones for insect control: Strategies and successes. In: Hall, F.R., Menn, J.J. (Eds.), Methods in Biotechnology, Biopesticides: Use and Delivery. Humana Press, Totowa, NJ. 1999; 5: 385-412. **Publisher Full Text**

USDA - United States Department of Agriculture: Citrus: World Markets and Trade. Viewed on: 20 November 2015.

Reference Source

Wall C, Garthwaite DG, Smyth JB, et al.: The efficacy of sex-attractant monitoring for the pea moth, *Cydia nigricana*, in England, 1980–1985. *Annals of Applied Biology.* 1987; 110(2): 223–229.

Publisher Full Text

Witzgall P, Kirsch P, Cork A: Sex pheromones and their impact on pest management. *J Chem Ecol.* 2010; **36**(1): 80–100. PubMed Abstract | Publisher Full Text

Open Peer Review

Current Referee Status:





Version 1

Referee Report 01 August 2016

doi:10.5256/f1000research.9897.r15333



Baldwyn Torto¹, Jimmy Pittchar²

¹ Behavioural and Chemical Ecology Department, International Centre of Insect Physiology and Ecology, Nairobi, Kenya

² International Centre of Insect Physiology and Ecology, Nairobi, Kenya

We considered the following issues in our review of the manuscript:

- 1. Economic analysis was based on direct gross revenue corresponding to total production loss avoided. How was this directly or indirectly attributed to sex pheromones?
- 2. Direct economic benefits are ascribed to costs avoided and cost-benefit ratio per dollar spent on research. What were direct and indirect research costs? How were these measured?
- 3. The accuracy of monetary values is in part, but importantly, dependent on the accurate treatment of price data. On the pivotal question of price, the reviewer considered the following questions:
 - Is the average price decomposed into the different contributing variables?
 - What were the relative contributions of each monetary variable to the aggregated components?
 - What was the price elasticity?
 - to what extent did the assigned exchange rate affect the overall pricing?
 - how stable was the exchange rate over the entire reference period?
- 4. Additional benefits: environmental and ecosystem services?

Reviewers' specific Comments:

- The paper is well-written and significant because of the global renewed focus on alternative
 environmentally-sustainable IPM strategies using non-polluting, non toxic nature-inspired synthetic
 products, reducing the use of insecticides (and thereby the carbon footprint of their production) in
 crop and environmental protection.
- 2. The research methodology is adequate. The sample size is adequately representative (9.7% 13.5% of the total area planted with citrus in Sao Paulo).
- 3. The use of an action level data based on capture with pheromone-baited traps is sufficiently documented/ well exemplified.
- 4. The main thrust of the paper **data analysis** is based on benefit-cost analysis applied to the citrus industry in the period from 2001 to 2013 in the state of São Paulo, based on gross revenues (in



US\$) corresponding to total production (in boxes of oranges) that growers avoided losing by using traps baited with the sex pheromone of the citrus fruit borer *G. aurantianum* in the monitored areas. Whereas the economic value of the pheromone is adequately demonstrated, and the treatment of data, while generally sound, it could be further enhanced by the following considerations:

- 4.1. In the calculation of the benefit-cost ratio of the initial investment, i.e. present value of losses avoided/total investment, the reviewer's considered opinion is that the prices paid for purchase of the traps and the initial amount invested in research to develop the technology (said to be US\$50,000) may not adequately define total costs. The authors correctly mention they excluded labor and indirect intellectual investments which could be considerable. The cost of technology delivery apart from initial research costs is often quite considerable. The authors should make an attempt to estimate these, although understandably these are a complex mix of quantifiable and qualitative values that are not easy to calibrate accurately.
- 4.2. In terms of costs avoided, it would also be instructive to attempt to compute all the previous direct and ancillary costs e.g. labor costs of the inspections that used to be performed before the traps became available, in addition to the directly attributed (avoided) costs of previous chemical control.
- 4.3. Data on annual average yield is adequately treated. However, **price calculations** are based on the average monthly price published by the Center for Advanced Studies on Applied Economics (Cepea) (Cepea, 2015), corresponding to the average amounts in US\$ paid to citrus growers per box, on credit. In this calculation, price stability is assumed. The authors need to mention if they took account or how they treated supply Vs demand pressure on price, or any subjectively negotiated discounts on price?

The accuracy of monetary values is in part, but importantly, dependent on the accurate treatment of price data. On the pivotal question of price, the reviewer considered the following questions:

- Is the average price decomposed into the different contributing variables?
- What were the relative contributions of each monetary variable to the aggregated components?
- What was the price elasticity?
- to what extent did the assigned exchange rate affected the overall pricing?
- how stable was the exchange rate over the entire reference period?
- 4.4. In the overall analysis it would be good to capture the computation of price in an equation that shows the relative contribution of each monetary variable to the aggregated components since the monetary variables were derived from multiple independent (assumed non-synchronized) sources e.g. cepea), PTAX), etc.
- 4.5 Secondly, in transforming nominal price data into real values using the General Price Index Internal Availability (IGP-DI) the authors need to discuss the price elasticity and sensitivity to each contributing variable.
- 4.6 Thirdly, still on the question of pricing, monetary variables were updated to values applicable in June 2014, and the final month's PITAX exchange rate used. The authors need to demonstrate to what extent did the assigned exchange rate affected the overall pricing, and explain how stable the exchange rate had been for the entire reference period.

- 5. The authors have made an excellent attempt to compute the actual economic (transactional) value of the the *Gymnandrosoma aurantianum* sex pheromone. Globally, in the determination of the broader public goods the overall discussion of "how much is a pheromone worth?" could be further enriched if the authors also discussed in greater detail its:
 - a) Functional value? In terms of environmental ecosystem services provided in addition to economic value?
 - b) Evolutionary value of sex pheromones? Maintenance of ecological balance though managed species populations?

Conclusion: The paper is sufficient for indexation, with minor revisions addressing the concerns above.

We have read this submission. We believe that we have an appropriate level of expertise to confirm that it is of an acceptable scientific standard.

Competing Interests: No competing interests were disclosed.

Referee Report 25 July 2016

doi:10.5256/f1000research.9897.r15137



A. Cameron Oehlschlager

ChemTica Internacional, Heredia, Costa Rica

This paper analyzes the monetary benefits accruing to citrus growers adopting a 1 trap / 10 ha pheromone trap monitoring program for citrus fruit borer *Gymnamdrosoma aurantianum* between 2001 and 2013. The principle savings was in a 50% reduction in insecticide application accompanied by significantly lower fruit damage. This is the first time the economic analysis of long term pheromone trap monitoring to better time insecticide application has been conducted. Because manpower costs of monitoring and spraying are not included, and because spraying uses much more manpower than monitoring, the actual additional income to citrus growers using the monitoring program is very likely more than estimated in this paper. The information in this paper is of significant interest to managers of agricultural enterprises.

I have read this submission. I believe that I have an appropriate level of expertise to confirm that it is of an acceptable scientific standard.

Competing Interests: No competing interests were disclosed.