Lawrence Berkeley National Laboratory

Recent Work

Title

n- -HELIUM INELASTIC INTERACTIONS AT 140 MeV

Permalink

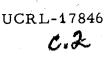
https://escholarship.org/uc/item/58r2t9g6

Authors

Kaufman, Leon Gauld, Brownlee W. Perez-Mend.ez, Victor <u>et al.</u>

Publication Date

1967-09-20



University of California

Ernest O. Lawrence Radiation Laboratory

π -HELIUM INELASTIC INTERACTIONS AT 140 MeV

Leon Kaufman, Brownlee W. Gauld, Victor Perez-Mendez, Johnie M. Sperinde, and Stephen H. Williams

September 20, 1967

RECEIVED LAWRENCE RADIATION LABORATORY

NOV 22 1967

LIBRARY AND

TWO-WEEK LOAN COPY

This is a Library Circulating Copy which may be borrowed for two weeks. For a personal retention copy, call Tech. Info. Division, Ext. 5545

UCRL - 17846

DISCLAIMER

This document was prepared as an account of work sponsored by the United States Government. While this document is believed to contain correct information, neither the United States Government nor any agency thereof, nor the Regents of the University of California, nor any of their employees, makes any warranty, express or implied, or assumes any legal responsibility for the accuracy, completeness, or usefulness of any information, apparatus, product, or process disclosed, or represents that its use would not infringe privately owned rights. Reference herein to any specific commercial product, process, or service by its trade name, trademark, manufacturer, or otherwise, does not necessarily constitute or imply its endorsement, recommendation, or favoring by the United States Government or any agency thereof, or the Regents of the University of California. The views and opinions of authors expressed herein do not necessarily state or reflect those of the United States Government or any agency thereof or the Regents of the University of California. To be submitted to Physics Letters

UCRL-17846 Preprint

UNIVERSITY OF CALIFORNIA

Lawrence Radiation Laboratory Berkeley, California

AEC Contract No. W-7405-eng-48

$\pi^-\text{-}\text{HELIUM}$ INELASTIC INTERACTIONS AT 140 MeV

Leon Kaufman, Brownlee W. Gauld, Victor Perez-Mendez, Johnie M. Sperinde, and Stephen H. Williams

September 20, 1967

π-HELIUM INELASTIC INTERACTIONS AT 140 MeV

Leon Kaufman, Brownlee W. Gauld, Victor Perez-Mendez, Johnie M. Sperinde, and Stephen H. Williams

> Lawrence Radiation Laboratory University of California Berkeley, California

> > September 20, 1967

ABSTRACT

Excited and multineutron final states have been studied in the reaction π^- + He⁴. An excited state of helium is detected at 32±1 MeV. Upper limits on the existence of bound trineutrons and tetraneutrons are established. Large distortions from phase-space predictions are observed in the 3-n spectrum.

UCRL-17846

In an experimental study using 140 ± 0.5 -MeV negative pions incident on He⁴ we have measured the following reactions:

-1-

$$- + He^{4} \rightarrow \pi^{-} + He^{4^{*}}$$
(1)

$$- - 4$$
 (2)

$$+ He^{-} \rightarrow p + 3n.$$
 (3)

In each case, the specific final state was determined uniquely for a range of kinematical conditions by detecting the charged particle and determining its mass by a combination of time-of-flight measurements, with vector momentum determination in a magnetic field.

In this experiment we used a high-resolution magnetic spectrometer consisting of a 40- by 90-cm pole C magnet with three pairs of magnetostrictive readout wire chambers [1] placed around the open sides of the magnet in order to determine the input and output trajectories of the charged particles from reactions (1) through (3). A 10-cm-long liquid-helium target was placed 1 m from the magnet, and the mean angle of detection of the charged particles was 20 deg relative to the incident π^- . The energy resolution of the system was 1 MeV for pions and 0.6 MeV for protons.

The study of reaction (1) shows one inelastic peak located at 32 ± 1 MeV relative to the elastic scattering peak as shown in fig. 1. This level can have a T spin of 0, 1, or 2. In a previous experiment Charpak et al. [2] discovered a 30-MeV level formed in the reaction $\pi^{+} + \text{Li}^{6} \rightarrow 2\text{p} + \text{He}^{4*}$. This level is quite wide and overlaps ours, and while the authors considered it as a manifestation of peripheral reactions, Tang [3] in a subsequent paper argues for the existence of a T = 0 level at ≈ 30 MeV. Measday and Palmieri [4] present arguments for the existence of a T = 1 contribution to the level at that energy. Since corresponding states in Li⁴ and H⁴ have been observed, [5,6] and since there is evidence against the existence of a tetraneutron (n⁴), as discussed below, we feel that the assignment of T = 1 to this level is most probable.

-2-

By reversing the spectrometer we simultaneously looked at the π^+ and protons from reactions (2) and (3). In the π^+ case, the 1-MeV resolution achieved in this experiment allowed careful search for a tetraneutron. For an assumed binding energy between -10 MeV and 10 MeV, an upper limit of $1.38\pm0.69\times10^{-34}$ cm²/sr-MeV is set for tetraneutron formation under the given conditions.

The π^+ energy spectrum, fig. 2, is in agreement with that obtained by Jean et al. [7] in that the best fit corresponds to two neutrons interacting through a ${}^{1}S_{0}$ potential, with the interaction of the other not being strong enough to affect the spectrum appreciably. Our method of measurement does not allow us to determine whether the two neutrons in the ${}^{1}S_{0}$ state were produced by double charge exchange or were spectators.

A search for the existence of trineutrons (n^3) was performed by taking many points near the proton energy spectrum threshold [reaction (3)]. In this case, the upper limit in the cross section for formation of a trineutron with a binding energy between 5 and -5 MeV is determined to be $7.5\pm4.5\times10^{-33}$ cm²/sr-MeV.

As seen in fig. 3, the proton spectrum shows a pronounced peaking at 130 MeV. This corresponds to an energy of 53 MeV for the

three neutrons in the center of mass. No data were taken for proton energies lower than 80 MeV in the center of mass, since below this energy other competing channels are possible and render the kinematics nonunique.

-3-

The comparison of immediate interest is made with respect to phase space (curve A) and phase space altered by the ${}^{1}S_{0}$ interaction between two of the neutrons in the final state (curve B). The results are shown normalized to equal areas. It is easy to see that the spectra shown differ widely from that observed. Addition of a final-state interaction between the proton and one (or more) of the neutrons will shift its spectrum towards the low-energy end, contrary to what is seen. As a purely phenomenological fit we used a Breit-Wigner-like resonance among the three neutrons, assuming the "decay" of the p-3n system to go through an l = 1 channel. This makes the width a factor of the relative momentum cubed (curve C).

A possibility to consider is that we are dealing with a direct reaction mechanism. In this case, the high-energy protons would arise from π^- absorption by p-p pairs, producing a proton and a neutron which share the energy of the pion, and two other neutrons that are spectators and carry energies of the order of their Fermi momenta in the α nucleus. Were this to be a purely two-body absorption, we would expect the proton to carry about 122 MeV in the c.m. system; this is lower than the observed most probable proton energy of 130 MeV. The width of this peak (caused by the internal energy of the target nucleons) should be approximately 20 MeV, narrower than the observed width. Since this mechanism does not seem to match the data, we should consider the possibility that the observed effects are due to a three-body interaction.

- 4

ACKNOWLEDGMENT

We wish to express our thanks to Dr. Anthony Schaeffer for the excellent job he performed in the construction of the analyzing program, and to James Vale and the 184-in. cyclotron crew for their cooperation throughout the experiment.

REFERENCES

- V. Perez-Mendez and J. M. Pfab, Nucl. Instr. Methods 33 (1965) 141;
 - V. Perez-Mendez et al., Nucl. Instr. Methods 46 (1967) 197.
- G. Charpak, G. Gregoire, L. Massonnet, J. Saudinos, and J.
 Favier, M. Gusakow, and M. Jean, Phys. Letters 16 (1965) 54.
- 3. Y. C. Tang, Phys. Letters 20 (1966) 299.
- 4. D. F. Measday and O. N. Palmieri, Harvard University Preprint (April 1967).
- 5. M. J. Beniston, B. Krishnamurthy, R. Levi-Setti, and M. Raymond, Phys. Rev. Letters 13 (1964) 553.
- R. C. Cohen, A. D. Kanaris, S. Margulies, and J. L. Rosen, Phys. Letters 16 (1965) 292.
- L. Gilly, M. Jean, R. Neunier, M. Spighel, J. P. Stroot, and
 P. Duteil, Phys. Letters 19 (1965) 335.

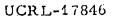


FIGURE LEGENDS

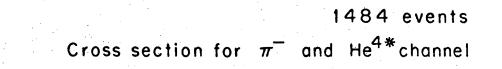
-6-

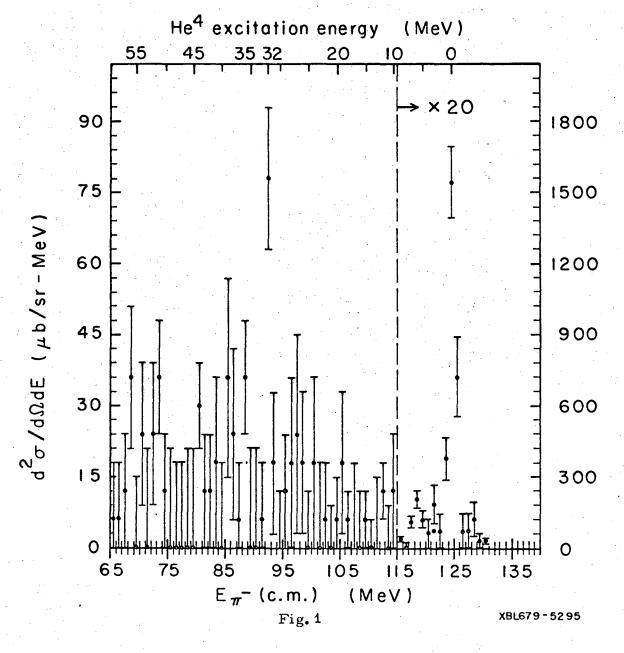
Fig. 1. π spectrum.

Fig. 2. π^+ spectrum. The energy scale changes to 1 MeV steps near threshold.

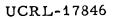
Fig. 3. Proton spectra. The Breit-Wigner fit is for a 3-n system unbound by 15 MeV, and a width $\Gamma = 65 \times 10^{-8} k^3$.

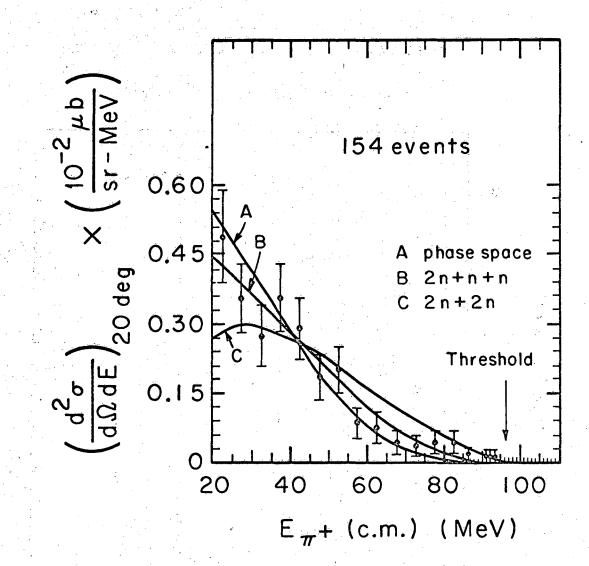
UCRL-17846





-7-

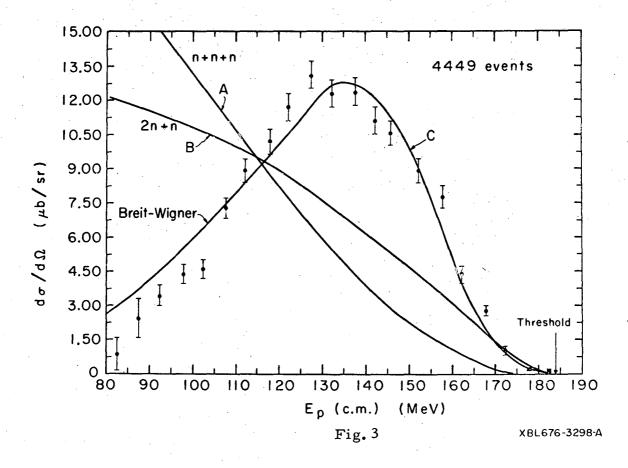




-8-

Fig. 2 XBL679-5294

UCRL-17846



-9-

This report was prepared as an account of Government sponsored work. Neither the United States, nor the Commission, nor any person acting on behalf of the Commission:

- A. Makes any warranty or representation, expressed or implied, with respect to the accuracy, completeness, or usefulness of the information contained in this report, or that the use of any information, apparatus, method, or process disclosed in this report may not infringe privately owned rights; or
- B. Assumes any liabilities with respect to the use of, or for damages resulting from the use of any information, apparatus, method, or process disclosed in this report.

As used in the above, "person acting on behalf of the Commission" includes any employee or contractor of the Commission, or employee of such contractor, to the extent that such employee or contractor of the Commission, or employee of such contractor prepares, disseminates, or provides access to, any information pursuant to his employment or contract with the Commission, or his employment with such contractor.