UCLA

Census Snapshots

Title

Hawaii Census Snapshot: 2010

Permalink

https://escholarship.org/uc/item/5g208814

Authors

Gates, Gary J. Cooke, Abigail M.

Publication Date

2011-09-01

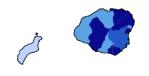


Hawaii Census Snapshot: 2010

Same-sex couples	3,239	Same-sex couples per 1,000 households	7.1
Husband/wife	580	Same-sex "husband/wife" couples per 1,000 "husband/wife" couples	2.5
Unmarried partner	2,659	Same-sex "unmarried partner" couples per 1,000 "unmarried partner" couples	84.5

Same-sex couples per 1,000 households

by Census tract (adjusted)

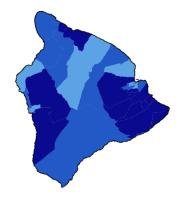




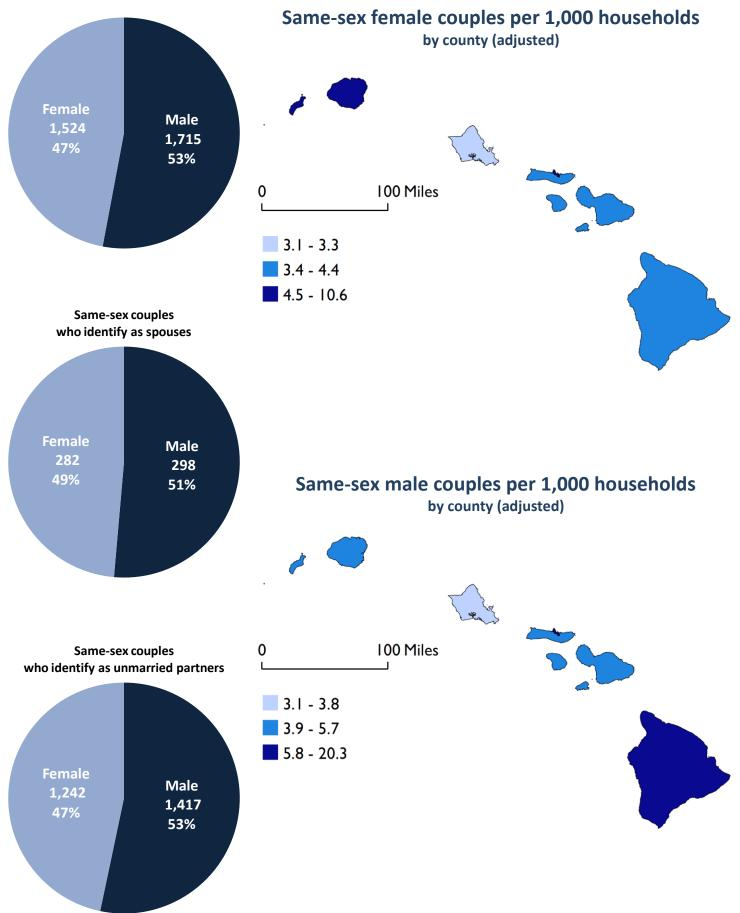
0 I 00 Miles

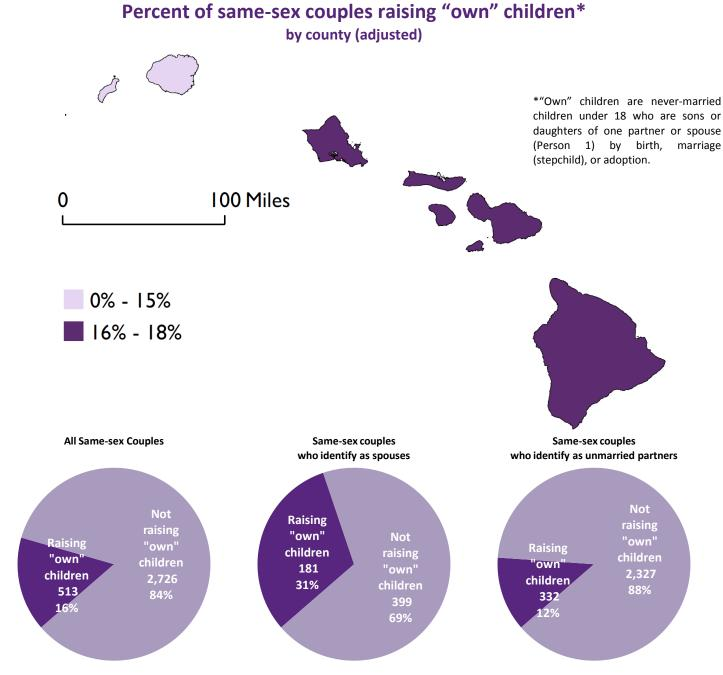
- 0 3.0
- 3.1 7.1
- 7.2 10.3
- 10.4 36.2





All Same-sex Couples





Data and methodology

Data are compiled using the US Census Bureau's state-level preferred estimates for same-sex couples found here. Same-sex couples are identified in households where Person 1 describes his or her relationship with another adult of the same sex as either a "husband/wife" or "unmarried partner". The Census Bureau preferred estimates adjust original Census tabulations reported in the Census 2010 SF-1, PCT15 to account for the likelihood that a small portion of different-sex couples miscode the sex of a spouse or partner and are incorrectly counted as a same-sex couple.

Adjusted data

The Census Bureau only released preferred estimates for states. County, city, and tract data used in this report are adjusted by the authors and do not represent official Census Bureau tabulations. Like the Census Bureau preferred estimates, the adjustment procedure accounts for the likelihood that a small portion of different-sex couples miscode the sex of a spouse or partner and are incorrectly counted as a same-sex couple.

Undercount

The adjusted figures do not take into account the possibility that some same-sex couples may not be counted in Census tabulations due to concerns about confidentiality or because neither partner was Person 1 in the household.

Go here for a complete description of the adjustment procedure.

Counties with 50+ same-sex couples ranked by same-sex couples per 1,000 households

State rank 1 2 3 4	US rank among 1,142 counties with 50+ same-sex couples 40 65 66 179	County Hawaii Kauai Maui Honolulu	Same-sex couples (adjusted) 651 197 457 1932	Same-sex couples per 1,000 households (adjusted) 9.70 8.48 8.48 6.21	Same-sex male couples (adjusted) 385 95 274	Same-sex female couples (adjusted) 265 102 183 978	% Raising "own" children among same-sex couples (adjusted) 18% 10% 17% 16%
Counties with <50 same-sex couples Kalawao 2 30.94 1 1 0%							

Cities with 50+ same-sex couples ranked by same-sex couples per 1,000 households

ranked by same-sex couples per 1,000 nousenoids							
State rank	US rank among 1,415 cities with 50+ same-sex couples	City	Same-sex couples (adjusted)	Same-sex couples per 1,000 households (adjusted)			
1	32	Wailea	73	26.28			
2	69	Hawaiian Paradise Park	62	15.81			
3	145	Wailuku	64	11.35			
4	179	Kihei	84	10.36			
5	325	Hilo	125	8.08			
6	343	Kailua	102	7.87			
7	383	Waipahu	63	7.56			
8	391	Urban Honolulu	973	7.52			
9	634	Kaneohe	69	6.15			
10	979	East Honolulu	83	4.69			
11	1008	Pearl City	65	4.54			

About the authors

Gary J. Gates, PhD is the Williams Distinguished Scholar at the Williams Institute, UCLA School of Law.

Abigail M. Cooke is a PhD candidate in the Department of Geography at UCLA and is affiliated with the California Center for Population Research.

Acknowledgments

The authors thank Williams Institute Fellows Angeliki Kastanis, Laura Durso, and Christy Mallory for assistance with the Snapshots.

For more information

The Williams Institute, UCLA School of Law, (310) 267-4382 http://williamsinstitute.law.ucla.edu/