# UC Santa Barbara

**UC Santa Barbara Previously Published Works** 

### Title

Organosolv Fractionation of Walnut Shell Biomass to Isolate Lignocellulosic Components for Chemical Upgrading of Lignin to Aromatics

### Permalink

https://escholarship.org/uc/item/5rz7v4s6

### **Journal** ACS Omega, 6(12)

ISSN

2470-1343

### **Authors**

Nishide, Rebecca N Truong, Julianne H Abu-Omar, Mahdi M

### **Publication Date**

2021-03-30

### DOI

10.1021/acsomega.0c05936

Peer reviewed



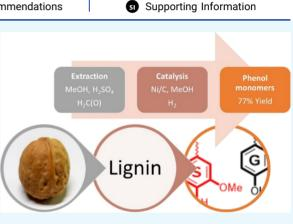
http://pubs.acs.org/journal/acsodf

## Organosolv Fractionation of Walnut Shell Biomass to Isolate Lignocellulosic Components for Chemical Upgrading of Lignin to Aromatics

Rebecca N. Nishide,<sup>§</sup> Julianne H. Truong,<sup>§</sup> and Mahdi M. Abu-Omar\*



**ABSTRACT:** Renewable carbon sources are a rapidly growing field of research because of the finite supply of fossil carbon. The lignocellulosic biomass walnut shell (WS) is an attractive renewable feedstock because it has a high lignin content (38–44 wt %) and is an agricultural waste stream. Lignin, a major component of lignocellulosic biomass that is currently a waste stream in pulping processes, has unique potential for chemical upgrading because its subunits are aromatic. In the interest of improving the sustainability and reducing the environmental impact of biomass processing, valorization of agricultural waste streams is important. Herein, three lab-scale, batch organosolv procedures are explored in the interest of optimal isolation of protected WS lignin (WSL). One system uses acetic acid, one MeOH, and the final EtOH as the primary solvent. The optimal condition for protected WSL isolation, which resulted in a 64% yield, was methanol and dilute sulfuric acid with



formaldehyde to act as a protecting group at 170 °C. Select samples were upgraded by hydrogenolysis over a nickel catalyst. Protected lignin recovered from the optimal condition showed 77% by weight conversion to monomeric phenols, demonstrating that the protected WSL can selectively afford high value products. One key finding from this study was that MeOH is a superior solvent for isolating WSL versus EtOH because the latter exhibited lignin recondensation. The second was that the Ni/C-catalyzed reductive catalytic fractionation (RCF) directly of WS biomass was not selective relative to RCF of isolated WSL; conversion of raw WS to monomers produced significantly more side products.

#### 1. INTRODUCTION

Industrial-scale chemical manufacturing is currently dependent on carbon in the form of coal, natural gas, and liquid oil as feedstock.<sup>1</sup> Increasing consumption of single-use plastics and other products made from these non-renewable feedstock is a positive climate forcer. To mitigate global warming and to move toward a more sustainable industrial system for chemical and material production, an alternative carbon feedstock is necessary. Non-food lignocellulosic biomass is a promising alternative; it is renewable and readily available in existing agricultural waste streams.<sup>2</sup> The primary components of typical lignocellulosic biomass are acid-soluble lignin (ASL) and acidinsoluble lignin (AIL) (combined 10-25 wt %), cellulose (40-60 wt %), and hemicellulose (20-40 wt %).<sup>3</sup> Nonorganic or other unquantified material in biomass is categorized as ash, which is subcategorized as acid-soluble ash (ASA) and acid-insoluble ash (AIA).

In recent years, many studies have focused on the chemical valorization of lignin, a structural component of biomass. Lignin is an amorphous, three-dimensional polymer composed primarily of three aromatic monomers (Figure 1a), which vary by species in ratio and linkage frequency. Notably,  $\beta$ -O-4

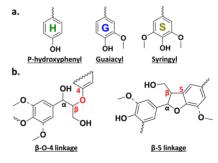


Figure 1. Lignin (a) monomers and (b) predominant linkages.

bonds make up 40–60% of all linkages in lignin and  $\beta$ -5 bonds 6–12% (Figure 1b).<sup>4</sup> As an abundant, naturally occurring

Received:December 5, 2020Accepted:February 24, 2021Published:March 18, 2021





Currently, the presence of lignin in industry is primarily as a byproduct of pulping processes such as Kraft. The black liquor produced by Kraft pulping, which comprises highly degraded lignin, is commonly burned for heat, while intact cellulose fibers are used to produce valuable products such as paper.<sup>7</sup> Delignification pretreatment is vital to cellulose-fed processes because entanglement between the structural lignin network and linear cellulose makes lignocellulosic biomass recalcitrant.<sup>8–11</sup> Hence, lignin removal and valorization has become a hot research topic, with notable industrial progress such as the product "liquid wood", registered as ARBOFORM by TECNARO.<sup>12</sup>

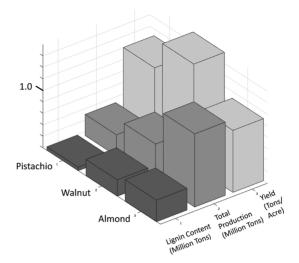
There is a variety in composition between all the available lignocellulosic species, so certain species will be better suited for production of certain chemical compounds. Woody biomass is between 14 and 25% lignin depending on whether it is soft versus hard wood, and many of these biomass feedstock have been well-studied.<sup>13,14</sup> Grass-type biomass ranges from 15 to 20% lignin and has ferulate/diferulate linkages in their cell walls. Under hydrodeoxygenation (HDO) conditions, their isolated monomers have methyl ferulate tails.<sup>15–17</sup> Nut shells, which contain 26–45% lignin, fall into neither of the preceding categories.

While they have been studied to some degree, nut shell lignins are less characterized.<sup>18,19</sup> Due to large variations in lignin content, ash content, and lignin character, lignocellulosic feedstock must be studied by species to determine if they are amenable to pretreatment and upgrading. Methods that work for one biomass may not necessarily work for another due to the complexity of the feedstock.<sup>20</sup>

Industrial-scale agriculture uses large amounts of land, fertilizer, pesticides, and water. The implications of these demands are habitat loss, disruption in the water cycle, environmental contamination and injustices, and disruptions in local ecological cycles.<sup>21</sup> Therefore, it is sensible to use agricultural waste that is already being generated rather than fueling new agricultural growth. In California alone, walnuts are the sixth most valuable crop, valued at \$1.3 billion in 2019.<sup>22</sup> The only other nuts in the top 50 highest value crops are pistachio in the fourth place and almonds in the first. Thus, any of these nut-shell waste streams is a potentially untapped resource for non-food lignocellulosic material. In this study, walnut shell (WS) was investigated because it has both the highest lignin content by mass and the highest crop yield by land area (Figure 2).<sup>22,23</sup>

Notable past works using WS biomass with a variety of different organosolv systems, lignin valorization methods, and characterization approaches have been reported, although no comprehensive studies were found.<sup>24–30</sup> Other examples of low environmental impact and abundant biomasses used in similar studies are plant trimmings such as banana leaf, other nut shells, or invasive species.<sup>18,19</sup>

A process called reductive catalytic fractionation (RCF) of lignocellulose is an emerging biorefinery method that combines the fractionation of biomass with lignin depolymerization, referred to as "lignin first" strategy.<sup>31–35</sup> Currently, the literature for RCF of WS has not been reported. Rather, the main focus of the utilization of WS waste has been through pyrolysis. Naderi and Vesali-Naseh reported the use of water and high temperature (300 °C) to convert WS into



**Figure 2.** Lignin content, crop production, and crop yield comparing pistachio (P), walnut (WS), and almond (A).

hydrochar.<sup>36</sup> However, these were performed on 10–30 mg scales of WS and the converted WS overall is turned into carbon-densified hydrochar, which needs further characterization. Kar reported pyrolysis on WS, which yielded 30%, which required harsh conditions in order to convert the WS to hydrochar.<sup>37</sup>

Organosolv pretreatment was chosen as the delignification method of focus after direct RCF of WS using our selected method was found to give a large mixture of untractable products. Organosolv lignin isolation can be accomplished under relatively mild conditions using an alcoholic medium, which circumvents the need for toxic volatile organic solvents. Organosolv lignin extraction for valorization and pretreatment purposes has been widely reported as an effective, green, and non-destructive delignification method.<sup>4,11,28-46</sup> The nondestructive nature of organosolv delignification as a pretreatment is especially attractive because cellulose valorization processes often require harsher conditions, which lead to lignin recondensation. To reduce waste, it is important that lignin fractions are isolated and stabilized while leaving cellulose intact, so that utilization of the whole biomass is possible.<sup>47</sup>

In this study, three organosolv methods for WSL removal are investigated. The first (System A), a formic acid (FA)/ acetic acid (AA)/water system under atmospheric pressure, was found to be the least effective, with lignin yields ranging from 23 to 27%. The second system, refluxing 5-7 wt % hydrochloric acid (HCl) in ethanol (EtOH) or methanol (MeOH) at ambient pressure (System B), was found to give high product recovery, up to 70% yield of isolated lignin, but with severe loss in lignin quality due to recondensation. The third system (System C), organosolv in aqueous sulfuric acid  $(H_2SO_4)$ , MeOH, and formaldehyde under 15-20 bar hydrogen  $(H_2)$  in a Parr reactor, gave 60-64% yield of stabilized lignin. This lignin showed high selectivity and yield for monomeric products when subjected to our chosen method of Ni/C-catalyzed hydrogenolysis. In contrast, the same catalytic hydrogenolysis reaction applied directly to raw WS gave a large mix of products, which cannot be easily upgraded.

Our three systems were selected due to the accessibility of the solvents and reagents as commodity chemicals. EtOH is the major product of biorefining. AA is a commodity chemical

8143

that is less hazardous than halide-based acids such as HCl. Finally, formaldehyde was added to the organosolv process because of its recognized protecting group reactivity; it helps prevent carbocation-based recondensation of lignin as has been described by Luterbacher.<sup>47</sup>

Organosolv lignin products were analyzed by heteronuclear single quantum coherence nuclear magnetic resonance (HSQC-NMR) and gel-permeation chromatography (GPC). WSL, which was deemed intact by these analysis methods, was subjected to hydrogenolysis over a nickel catalyst.

#### 2. EXPERIMENTAL SECTION

**2.1. Materials.** Untreated, ground WS was purchased from Agra Grit in a 35/50 particle size. A 10 wt % nickel catalyst on activated carbon support (Ni/C) was synthesized following previously reported procedures.<sup>32,48</sup> Formic acid (88 wt % in water) and methanol were purchased from Fischer. Sulfuric acid (95–98 wt %), hydrochloric acid (38 wt %), and acetic acid (glacial, 99 wt %) were purchased from Sigma-Aldrich. Ethanol (200 proof) was purchased from Gold Shield. Commercial chemicals were used as received. Water was filtered to nano-purity at 18  $\Omega$  resistance by a Millipore "Q-Guard 2" machine. Reactions which took place under pressure were done in a Parr 5000 multi-reactor instrument.

**2.2. WS Composition Analysis.** Composition of WS biomass was analyzed following the NREL procedure.<sup>49</sup> 300 mg of raw WS biomass was combined with 3 Ml of 72 wt %  $H_2SO_4$  in a dry pressure tube and stirred with a dry glass rod. The tubes, still equipped with stir rods, were placed on a shaker rack immersed in a 35 °C water. Starting at 0 min, the contents of each pressure tube were stirred every 10 min for 1 h while continuously shaking. At the end of the hour, 84 mL of nanopure water was added to each pressure tube. Pressure tubes with the mixtures were then capped, agitated by inversion, and autoclaved on liquids setting; 121 °C for 1 h. The tubes were allowed to cool completely to room temperature before removal of the cap. They were inverted before aliquots were removed to ensure homogeneity.

To measure AIL, solids post-hydrolysis were removed by gravity filtration and allowed to dry for 4–6 h in a 105 °C oven and then weighed to obtain the oven dry weight. In a tared crucible, the dry solid underwent pyrolysis in a furnace on ramp setting with the following program: room temperature to 105 °C, hold at 105 °C for 12 min, ramp to 250 °C at 10 °C/ min, hold at 250 °C for 30 min, ramp to 575 °C at 20 °C/min, hold at 575 °C for 180 min, temperature drop to 105 °C, and then hold until a full 24 h from initial ramp had passed. Contents of the crucible after pyrolysis were AIA, the mass of which was subtracted from the oven dry weight taken earlier, to give the mass of AIL. The filtrate from the pressure tubes was diluted by a factor of 10 with water. UV-vis measurement of the resulting solution was used to calculate a range of ASL content assuming that Beer's Law was obeyed. The known extinction coefficients published in the referenced NREL procedure were used to give upper and lower limits for ASL content.49 Agilent Technologies 1260 Infinity high performance liquid chromatography (HPLC) equipped with UV and refractive index detection was used to quantify xylose, glucose, and fructose against a 10 mM tert-butanol internal standard and the corresponding calibration curves. Composition analysis was replicated five times, and final values were determined by averaging results weighted by starting biomass.

**2.3. Biomass Fractionation.** Biomass fractionation methods were optimized starting from published procedures.<sup>25,50</sup> Organosolv methods differ in solvent systems but generally follow the pathway in Figure 3. Three solvent

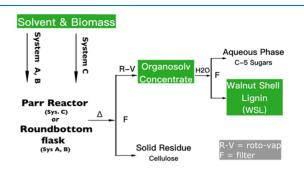


Figure 3. Organosolv process diagram.

systems were chosen for this study; formic acid/acetic acid/ water (FA/AA/H2O) (System A), EtOH or MeOH and concentrated HCl (System B), and  $H_2SO_4$  (aq)/MeOH/ formaldehyde (System C). For System A; 20/30/50 v/v/v of FA/AA/H<sub>2</sub>O solution was combined with biomass in a 10 mL/1 g ratio in a round bottom flask. The flask was then heated to 60 °C for 1 h and then 110-135 °C for 3 h with constant stirring at 500 rpm. For System B: 5-10% volume concentrated HCl in EtOH or MeOH was combined with biomass in a 10 mL/1 g ratio in a round bottom flask and then heated to reflux at 80–120 °C for 6 h while stirring at 500 rpm. For System C: in a 75 mL stainless steel Parr vessel, 2 g of biomass was combined with 20 mL of MeOH, 20 mL of 0.045 N H<sub>2</sub>SO<sub>4</sub>, and 4 mL of formaldehyde. The reactor was sealed and purged five times with nitrogen  $(N_2)$  and then heated for 30 min under 15–20 bar  $N_2$  while stirring at 700 rpm.

The workup for each system was comparable. The organosolv solution was allowed to cool, and then the biomass pulp was removed by filtration and rinsed with EtOH or MeOH depending on the starting solvent or 0.05 M AA in the case of System A. The washes and filtrate were combined and concentrated to approximately 10% original volume by rotary evaporation. For System B, the resulting concentrate was added dropwise to 150 mL water while stirring at 200 rpm. Once the dropwise addition was complete, another 100 mL of water was added. For Systems A and C, water was added to the concentrate to bring the volume up to twice the original. For all three systems, after water was introduced, the solution was placed in a refrigerator overnight and then filtered. Water was used to rinse the recovered precipitated WSL. The WSL was air-dried overnight and then weighed. The organosolv lignin (WSL) was analyzed by GPC and HSQC-NMR. Let it be noted that lignin recovered from Systems A and C are orange-brown in color, while lignins recovered from System B are pale pink-purple. Each organosolv experiment was replicated at least three times. Yields are reported as wt % of theoretical acid soluble lignin (ASL) in the starting dry WS material.

**2.4. Lignin Re-precipitation.** Isolated organosolv lignin from **System B** or **C** was heated while stirring in the alcoholic solvent; it was originally extracted in EtOH or MeOH at a 1 g/ 100 mL ratio at 70  $^{\circ}$ C until either complete solvation was achieved or 24 h had elapsed. The liquor was then decanted and concentrated by rotary evaporation. The concentrate was added dropwise to 150 mL of water while stirring. The

precipitate was filtered out, dried overnight, weighed, and characterized by GPC and HSQC-NMR. All experiments were replicated at least three times.

2.5. Reductive Catalytic Upgrading of Lignin. Lignin was depolymerized and deoxygenated using a 10 wt % Ni/C catalyst as reported by Luo et al.<sup>50,51</sup> In a 75 mL Parr vessel, 50-100 mg of WSL or raw WS was combined with 5-10 mg of 10 wt % Ni/C catalyst and 20 Ml OF MeOH. After purging with H<sub>2</sub> five times, the reaction was run under 35 bar H<sub>2</sub> at 225 °C for 12 h while stirring at 700 rpm. Once the reaction was cooled, the contents were filtered to remove the solid catalyst, which was rinsed with three 3 mL portions of MeOH. Wash and filtrate were combined and concentrated by rotary evaporation until an oil was achieved. The oil was further dried under vacuum in a tared vial until the mass stabilized. The final product was analyzed by HPLC with a ZORBAX Eclipse XDB-C18 column ( $250 \times 74.6$  mm) set at 30 °C. The aromatic biophenol products were compared and quantified versus calibration curves of standards. All experiments were replicated at least three times. Yields are reported as wt % of starting ASL in dry WS material.

#### 3. RESULTS AND DISCUSSION

**3.1. Composition.** Untreated WS was found to be 8% moisture by mass. The composition of dry WS mass was determined by this study as follows: 12 wt % cellulose, 24 wt % hemicellulose, 37 wt % ASL, 7 wt % AIL, and 20 wt % inorganics.<sup>52</sup> Our findings are in accordance with reported values.<sup>53</sup> The uncertainty in lignin content is due to uncertainty in the extinction coefficient for ASL. The upper and lower molar absorptivity coefficients defined by the upper and lower molar absorptivity coefficients defined by the NREL method followed.<sup>52</sup> Inorganic or un-characterized content in the biomass is classified as ash, which is further categorized as AIA or ASA. The full composition is presented in Table 1. Reported yields are based on dry lignocellulosic

Table 1. WS Biomass Composition Obtained Using the Standard NREL Method

component	wt %			
ASL	$37 \pm 4$			
AIL	7			
cellulose	12			
hemicellulose	24			
AIA	13			
ASA <sup>a</sup>	7 ± 4			
<sup>a</sup> To bring mass balance to 100%.				

biomass, meaning the 8 wt % moisture is excluded. For lignin yields, because the utilized organosolv methods are all acidic, only ASL is considered accessible and the maximum theoretical lignin recovery is 37 wt % of dry WSL mass. Therefore, the yield is the weight percent recovered out of theoretical ASL weight.

**3.2. RCF of WS Biomass over Ni/C.** To assess the viability of the "lignin first" strategy with WS biomass, 10 wt % Ni/C catalyst was used in both MeOH and EtOH at 225 °C. These conditions have been shown to achieve 40–50% selective yield of monomeric phenols based on lignin content in a diverse array of woody biomass.<sup>32,44,50,52</sup> In the case of WS biomass, 53% of lignin was converted to lignin oil in EtOH solvent. However, analysis showed a large number of products (Figure

S5). The same reaction in MeOH led to 100% conversion of lignin-to-lignin oil. However, these reactions also yielded an intractable number of products (Figure S5). The low selectivity shows that WS biomass is not suitable for direct RCF by this catalyst. Lignin extraction, stabilization, isolation, and subsequent upgrading are necessary to access meaningful aromatic/phenolic products from WS lignin. We describe next WSL lignin characterization and hydrogenolysis catalysis over Ni/C from three organosolv lignin extraction systems.

**3.3.** Solvent, Pretreatment, and the Effect of Pressure. In the organosolv lignin isolation process, acid induces carbocation formation in benzylic positions. The carbocation reacts with other lignin molecules in a condensation reaction or with the solvent.<sup>55</sup> As reported by Luterbacher, formaldehyde facilitates production of uncondensed lignin by converting the  $\alpha$ - and  $\gamma$ -hydroxyl groups to a stable 1,3-dioxane/acetal blocking the formation of benzylic carbocations.<sup>47</sup>

It has been previously reported that organosolv extraction is dependent on the solvent to biomass ratio, with higher ratios giving higher yields.<sup>56</sup> To test if the solubility of lignin in the organosolv solution is a limiting factor for the extraction of WSL at 1:10 WS/solvent g/mL for **System A**, an analogous experiment was run with a 1:20 WS/solvent g/mL ratio. Results shown in Table 2 indicate that the solution was not

Table 2. Effect of Solvent and Soxhlet Extractives on Lignin Extraction Systems A, B, and C

entry	system	Soxhlet <sup>a</sup>	biomass/solvent (g/mL)	isolated lignin (% yield) <sup>b</sup>
1	А	Ν	1/10	30
2	А	Y	1/10	27
3	А	Ν	1/20	30
4	А	Y	1/20	23
5 <sup>°</sup>	А	Ν	1/10	27
6	$B^d$	Ν	1/10	34
7	$B^d$	Ν	1/20	43
8	B <sup>e</sup>	Ν	1/10	35
9	B <sup>e</sup>	Ν	1/20	48
10	C,170 °C	Ν	1/10	67
11	C,170 °C	Ν	1/20	65

<sup>*a*</sup>WS pretreated with Soxhlet extraction in ethanol and water for 24 h each. <sup>*b*</sup>Based on theoretical ASL of 37 wt % of dry WS biomass. <sup>*c*</sup>Reaction under an  $N_2$  atmosphere. <sup>*d*</sup>EtOH. <sup>*e*</sup>MeOH.

being saturated with lignin at the 1:10 ratio since yields with the 1:20 ratio were comparable. Solvent to biomass ratio experiments were repeated with **Systems B** and **C**. For **System B**, it was found that doubling the solvent to biomass ratio did result in higher yields but the effect was modest.<sup>56</sup>

To check if extractives hinder the solvolysis of WSL, **System A** organosolv was run with WS that had been pretreated by Soxhlet extraction in EtOH and water.<sup>55</sup> Only 2% of WS mass was extracted after 24 h of EtOH followed by 24 h of water pretreatment. Furthermore, there was no notable difference in isolated lignin yield or quality from WS that underwent Soxhlet extraction pretreatment versus WS that did not. The small amounts of extractives and negligible effect on the organosolv results led to the conclusion that Soxhlet treatment is unnecessary for WSL extraction, and all subsequent experiments were conducted without Soxhlet extraction of WS biomass. An organosolv experiment in **System A** was also

Table 3. O	ptimization of	Organosolv	Systems for	WSL Isolation
------------	----------------	------------	-------------	---------------

entry	temperature (°C)	time (h)	pressure <sup>a</sup> (bar)	solvent system (system symbol)	solvent ratio (by volume)	biomass recovered (wt %)	lignin yield (wt %) <sup>d</sup>
1	85	6	1	HCl/EtOH (B) <sup>c</sup>	5/95	$83 \pm 6$	46 ± 8
2	120	6	1	HCl/EtOH (B) <sup>c</sup>	7/93	71	$55 \pm 16$
3	85	6	1	HCl/MeOH (B) <sup>c</sup>	5/95	70	$35 \pm 2$
4	150	0.5	15-18	H <sub>2</sub> SO <sub>4</sub> /MeOH/HCOH (C) <sup>b</sup>	5/5/1	56 ± 2	26 ± 4
5	160	0.5	15-18	H <sub>2</sub> SO <sub>4</sub> /MeOH/HCOH (C) <sup>b</sup>	5/5/1	50	$52 \pm 8$
6	170	0.5	15-18	H <sub>2</sub> SO <sub>4</sub> /MeOH/HCOH (C) <sup>b</sup>	5/5/1	$32 \pm 8$	$62 \pm 2$
7 <sup>b</sup>	180	0.5	15-18	H <sub>2</sub> SO <sub>4</sub> /MeOH/HCOH (C) <sup>b</sup>	5/5/1	$41 \pm 2$	88 ± 7
8 <sup>e</sup>	190	0.5	15-18	$H_2SO_4/MeOH/HCOH(C)^b$	5/5/1	26 ± 2	$37 \pm 2$

<sup>*a*</sup>Nitrogen pressure. <sup>*b*</sup>0.045 N aqueous sulfuric acid. <sup>*c*</sup>Concentrated HCl. <sup>*d*</sup>Theoretical ASL assumed to be 37 wt % of dry lignocellulosic WS. <sup>*c*</sup>Product significantly degraded.

conducted under an inert  $N_2$  atmosphere, as opposed to air, to check the extraction process for air sensitivity. Results indicated no air sensitivity; thus, further experiments were conducted without protection from air. However, **System C** is conducted under pressure in a Parr reactor so inert atmosphere  $N_2$  was used.

Complete results from the aforementioned screening experiments are summarized in Table 2. The higher yields obtained by **Systems B** and **C** indicate that WSL is more suited for alcohol solvated extractions. Therefore, **B** and **C** were pursued for further optimization.

**3.4. Optimization of WSL Isolation.** Solvent acidity, reaction time, and temperature were explored as reaction parameters. Optimization results are given in Table 3.

Generally, a higher acid concentration and temperature improved lignin yield, a trend which has been previously reported for various other organosolv processes.<sup>57</sup> It was observed that WSL yields in **System C** afforded a smaller range over multiple experiments than did **System B**. It was also found that temperatures above 180 °C or reaction times longer than 0.5 h for **System C** resulted in charred material (dark color and coarser) rather than the orange, fine powder collected from WSL isolation at lower temperatures.

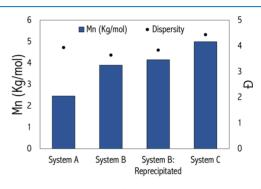
Table 4 shows previous reports of WS lignin extraction for comparison to our work. Our optimized conditions offer higher yields and shorter reaction times for WSL isolation.

 Table 4. Comparison of Reported Literature Results on the

 Extraction of Lignin from WS

ref	reaction conditions	lignin %
WS <sup>25</sup>	0.2 M HCl, EtOH or ButOH/ $H_2O$ , reflux 6 h	6-32
WS <sup>27</sup>	0–1.0 M KOH or Na <sub>2</sub> CO <sub>3</sub> , 200–300 °C, 1 h	N/A
WS <sup>28</sup>	80:20 <i>n</i> -prOH/H <sub>2</sub> O, 0.18 M H <sub>2</sub> SO <sub>4</sub> ,120 °C, 5 h	55-57%

**3.5. WSL Characterization.** GPC in dimethylformamide (DMF) was used to characterize the molecular weight and dispersity of isolated WSL (Figure 4). WSL from **Systems A** and **B** with MeOH and **C** gave by GPC a single distribution with average  $M_n$  in the range of 5–7 kg mol<sup>-1</sup> and a polymer dispersity index in the range of 4–7, typical of organosolv lignin (Figure 4, Table S1).<sup>46,58</sup> However, crude lignin isolated from **System B** in EtOH organosolv afforded a bimodal GPC distribution. One peak is in the expected range, with an  $M_n$  value of 4–5 kg mol<sup>-1</sup>, while the second larger peak has an  $M_n$  over 100 kg mol<sup>-1</sup>. It should be noted that samples which afforded this bimodal distribution took up to a day to dissolve



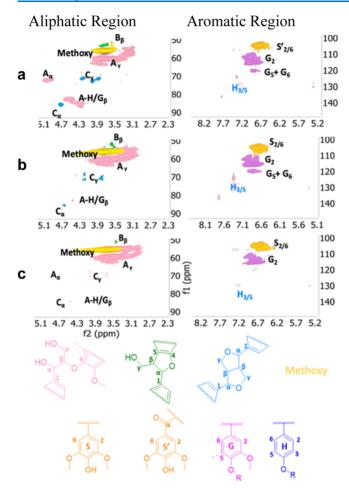
**Figure 4.** WSL characterization by GPC in DMF is presented above with *x*-axis referring to lignin samples from different extraction methods, *y*-axis (left) is the number average molecular weight  $(M_n)$ , and *y*-axis (right) is dispersity ( $\oplus$ ). **System B** data correspond to the low molecular weight fraction and **System C** for reactions run at 170 °C.

in DMF, while those which displayed a single distribution dissolved readily in less than 10 min.

To investigate the difference in GPC results between the MeOH and EtOH **System B** organosolv lignins, a sample from the EtOH process was reprecipitated. Only 30–40% of the original WSL by weight was recovered after reprecipitation. As seen in Figure 4, GPC on the purified product gave a single peak distribution of lower molecular weight ( $M_n = 5-7$  kg mol<sup>-1</sup>), which closely resembled those of **Systems A** and **B** with MeOH and **C**. The solubility of the reprecipitated lignin product was also improved; it dissolved readily in DMF in 10 min. The same process on all other samples did not return different GPC results, and no change in solubility was observed.

In summary, EtOH-derived WSL had poor solubility, gave a bimodal distribution by GPC, and a low reprecipitation yield. MeOH, a stronger nucleophile, yielded WSL samples which did not show these characteristics under the same conditions. Organosolv lignin is typically of molecular weight between 2 and 5 kg/mol, and high molecular weight fractions ( $\gg$ 5 kg/mol) are often recondensed material.<sup>6,60</sup> Therefore, we attribute these characteristics to inadequate protection of carbocation intermediates by EtOH, which resulted in recondensation.

HSQC-NMR is a well-established method for lignin analysis as the chemical shifts for peaks corresponding to the monomers and monomeric linkages found in lignin are well characterized.<sup>59</sup>  $\beta$ -O-4 and  $\beta$ - $\beta$  linkages and aromatic monomer peaks are assigned in the HSQC spectra, displayed in Figure 5a,b, for **System C** WSL. Therefore, higher heat must



**Figure 5.** HSQC-NMR spectra for **System C** organosolv products at (a) 160, (b) 170, and (c) 180 °C. Horizontal axes correspond to <sup>1</sup>H chemical shift and vertical to <sup>13</sup>C. To see formaldehyde incorporation in aliphatic region, refer to Figure S4.

aid the solvation process. Following this trend, **System C** at 180 °C yielded the highest organosolv product recovery at a theoretical lignin yield of 81–95%. However, HSQC-NMR of the isolated solid, which was darker in color and coarser in texture, revealed that the native lignin structure was not preserved and high molecular weight factions ( $\gg$ 5 kg/mol) are recondensed material.<sup>61</sup>

The spectra seen in Figure 5c display monomer and linkage peaks which are far less prominent than those in Figure 5a,b. It follows that, while the higher heat aided delignification, it must have also accelerated degradation/recondensation reactions. Higher heat also led to larger mass loss, which means that more cellulose and hemicellulose is extracted at higher temperatures.

These findings align with those reported by Jiang et al., where it is stated that harsh temperature and acidic conditions for organosolv ethanol pretreatment of various lignocellulosic biomass samples often result in high extraction by mass, but significant recondensation of lignin.<sup>54</sup> Longer exposure to heat, 160 °C for 1 h, also produced a lignin product with non-native HSQC-NMR peaks and a more charred physical appearance. It was concluded that 170 °C for 1/2 h is optimal for yield and quality for the **System C** organosolv process.

For quantitative analysis, the  $\beta$ -O-4,  $\beta$ - $\beta$ , and  $\beta$ -5 linkages for (a) 160, (b) 170, and (c) 180 °C were calculated by integrating the contour signals (Table 5). Based on the

Table 5. Characteristics of the Organosolv WS Lignin Based on System  $C^a$ 

System (°C)	S <sup>c</sup>	G <sup>c</sup>	Н	$\beta$ -O-4 <sup>d</sup>	$\beta - \beta^d$	$\beta$ -5 <sup>d</sup>
160	58	42	Ь	66	34	<2
170	57	43	Ь	69	30	<2
180	68	32	Ь	25	73	<1
<sup>a</sup> S: syringyl units, G: guaiacyl units, H: <i>p</i> -hydroxyphenyl units. <sup>b</sup> Too						
small to ascertain. ${}^{c}\%X = X/(S_{2/6} + S_{2/6} + G_2 + G_5 + G_6), X = S_{2/6} + S_{2/6} $						
$S_{2/6}, G_2 + G_5 + G_6, {}^{d}\%Y = Y/(A_{\alpha} + B_{\alpha} + C_{\alpha}), Y = A_{\alpha}, B_{\alpha}, C_{\alpha}.$						

integration of the  $\beta$ -aryl ether (A<sub> $\alpha$ </sub>), phenylcoumaran (B<sub> $\alpha$ </sub>), and resinol (C<sub> $\alpha$ </sub>) contour signals, the following percentages were found (Table 5): For  $\beta$ -O-4, 66, 70, and 25% were found for (a) 160, (b) 170, and (c) 180 °C, respectively. For  $\beta$ - $\beta$ , 34, 30, and 73% were found for (a) 160, (b) 170, and (c) 180 °C, respectively.

The distribution of H/G/S was also determined based on the aromatic region of the spectra (see Table 5). Lignin isolated at 170 °C showed higher connectivity for  $\beta$ -O-4 in comparison to 160 and 180 °C. The quantitative analysis shown in Table 5 confirms that at 180 °C, there is significant decrease in intact  $\beta$ -O-4 and  $\beta$ - $\beta$  linkages. Thus, **System C** at 170 °C is considered optimal for both yield and quality.

Crude WSL from **System B** in EtOH, which gave a bimodal GPC distribution, took nearly 24 h to dissolve in the 5:1 deuterated dimethylsulfoxide- $d_6$ /pyridine- $d_5$  solution for NMR analysis. Other samples dissolved in less than 10 min. Upon dissolution of the recalcitrant **System B** with EtOH-derived lignin, the NMR solution became viscous and gel-like. The sample returned HSQC-NMR spectra which contained unidentified peaks and were not reminiscent of native lignin spectra. Examination of the HSQC-NMR spectra in Figure S3, specifically the  $\beta$ -O-4 region, reveals that there is modification of the lignin due to significant incorporation of the alcoholic solvent, which is consistent with previous reports.<sup>28,59</sup>

To investigate in parallel to the GPC experiments, the spectra of the reprecipitated product from **System B** in EtOH WSL were taken. The resulting spectra had peaks as expected for native organosolv lignin and similar to those corresponding to **System C** at 160 and 170 °C. Notably, the defined  $\beta$ -O-4 peaks, which were not observed in the crude product spectra, were visible in the purified product spectra. Additionally, S, G,  $\beta-\beta$ , and  $\beta$ -5 peaks appear in a higher volume in the spectra for the purified lignin samples than in those for the crude product (see Supporting Information Figure S2 and Table S2). Presumably, the native characteristic peaks were overwhelmed by modified lignin peaks. Modified lignin peaks were observed in a high volume between 3 and 3.5 ppm in the <sup>1</sup>H spectrum and 65–75 ppm in the <sup>13</sup>C spectrum for the crude sample HSQC-NMR (Figures S2 and S3).

**3.6. Reductive Catalytic Upgrading of Lignin.** Isolated lignin must be selectively depolymerized to yield a narrow range of monomeric products for complete biomass valorization. Nickel is an attractive catalyst for this process due to its earth abundance and subsequently low cost, tendency to catalyze hydrogenolysis reactions, and selectivity for carbon–oxygen bonds and allyl alcohols.<sup>53–56</sup> Because of these properties, nickel catalysts have been thoroughly studied and utilized in the field of biomass valorization, with notable advances in RCF, which offers an industrially viable biomass valorization process.<sup>62–65</sup>

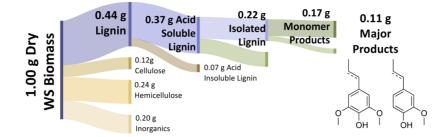


Figure 6. Sankey diagram of lignocellulosic WS mass to illustrate mass flow throughout the entire reported process. Major products are also depicted.

The selected WSL samples were subjected to hydrogenolysis over the Ni/C catalyst to evaluate the potential of isolated WSL for obtaining monomeric phenol products. These experiments also demonstrate the benefit of isolating lignin before upgrading reactions on top of the benefit which lignin removal provides to cellulose-based processes. Samples from **Systems B** and **C** were selected such that MeOH/H<sub>2</sub>SO<sub>4</sub> and EtOH/HCl pretreatments were both represented. WSL samples which showed the highest  $\beta$ -O-4 frequency from NMR analysis were used for the comparative catalytic upgrading study because the hydrogenolysis mechanism targets this linkage specifically.<sup>66</sup>

Catalysis with 10 wt % Ni/C resulted in conversion of **System C** at 170 °C with MeOH lignin to an oil product, comprising two major phenolic products (Figure 6, Table 6,

#### Table 6. Hydrogenolysis of WSL over Ni/C<sup>a</sup>

entry	feedstock sample	monomer products (wt %)	G and S Phenol monomers % yield <sup>b</sup>
1	WSL: System C, MeOH, 170 °C	46	29
2	WSL: System C, EtOH, 170 °C	15	2
3	WSL: <b>System B</b> , 85 °C, 95/5 EtOH/HCl	23	5

<sup>*a*</sup>Conditions: 10 wt % Ni/C in MeOH, 225 °C, 12 h. Yield of monomer products is relative to total theoretical ASL. <sup>*b*</sup>Propyl guaiacol and propyl syringol based on theoretical lignin content in WS.

entry 1).<sup>49,50</sup> For **Systems B** and **C** with EtOH, the yield of lignin monomers as well as selectivity for G and S phenolic monomers were significantly lower (Table 6). The success of organosolv lignin from MeOH/H<sub>2</sub>SO<sub>4</sub>/H<sub>2</sub>CO (**System C**) is attributed to successful protection of the  $\alpha$ -carbon in the  $\beta$ -O-4 linkage reducing C–C bond formation (recondensation).

#### 4. CONCLUSIONS

In this study, the valorization potential of WSL was studied by three different organosolv processes. Organosolv pretreatment was explored because direct catalytic hydrogenolysis of raw WS was deemed non-viable due to relatively low product selectivity. EtOH and HCl under ambient pressure proved to effectively fractionate lignin from WS but failed to adequately protect the extracted lignin. Recalcitrant, recondensed lignin made up over half the mass of lignin isolated by this method. The significant size of the fraction indicates that EtOH is unfit for isolation of protected and upgradable organosolv WSL.

Our study shows that an aqueous  $H_2SO_4$ , MeOH, and formaldehyde solvent system is optimal for WSL isolation. The

optimized method resulted in WSL recovered in 60-64% yields, based on theoretical lignin content in WS, with a typical molecular weight for organosolv lignin (5 kg mol<sup>-1</sup>). HSQC-NMR confirmed that the native structure was preserved. Subsequent batch catalytic hydrogenolysis using the earth-abundant Ni/C catalyst afforded 77% of the WSL lignin as select monomeric phenolic products.

#### ASSOCIATED CONTENT

#### Supporting Information

The Supporting Information is available free of charge at https://pubs.acs.org/doi/10.1021/acsomega.0c05936.

Color key for HSQC-NMR; HSQC-NMR for **Systems B** and **C**; HPLC of WS bio-oil from RCF; linkage quantification from HSQC-NMR; GPC; and RCF products from WS (PDF)

#### AUTHOR INFORMATION

#### **Corresponding Author**

Mahdi M. Abu-Omar – Department of Chemistry & Biochemistry and Department of Chemical Engineering, University of California, Santa Barbara, California 93106-9510, United States; • orcid.org/0000-0002-4412-1985; Email: abuomar@chem.ucsb.edu

#### Authors

- Rebecca N. Nishide Department of Chemistry & Biochemistry, University of California, Santa Barbara, California 93106-9510, United States
- Julianne H. Truong Department of Chemistry & Biochemistry, University of California, Santa Barbara, California 93106-9510, United States

Complete contact information is available at: https://pubs.acs.org/10.1021/acsomega.0c05936

#### **Author Contributions**

<sup>§</sup>R.N.N. and J.H.T. contributed equally to this work.

#### Notes

The authors declare no competing financial interest.

#### ACKNOWLEDGMENTS

This work was supported by the University of California, Santa Barbara (UCSB); Edison International and UCSB McNair for an Undergraduate Summer Research Fellowship to R.N.N., and the Mellichamp Initiative for Sustainable Manufacturing graduate fellowship to J.H.T.

#### REFERENCES

(1) Levi, P. G.; Cullen, J. M. Mapping Global Flows of Chemicals: From Fossil Fuel Feedstocks to Chemical Products. *Environ. Sci. Technol.* 2018, 52, 1725–1734.

(2) IPCC. Global warming of 1.5°C. An IPCC Special Report on the impacts of global warming of 1.5°C above pre-industrial levels and related global greenhouse gas emission pathways, in the context of strengthening the global response to the threat of climate change, sustainable development, and efforts to eradicate poverty, 2019 [V. Masson-Delmotte, P. Zhai, H. ). Portner, D. Robers, J. Skea, P. R. Shukla, A., Pirani, W. Moufouma-Okia, C. Pean, R. Pidcock, S. Connors, J. B. R. Matthews, Y. Chen, X., Zhou, M. I. Gomis, E. Lonnoy, T. Maycock, M. Tignor, T. Waterfield, in press.report

(3) Yang, H.; Yan, R.; Chen, H.; Zheng, C.; Lee, D. H.; Liang, D. T. In-Depth Investigation of Biomass Pyrolysis Based on Three major Components: Hemicellulose, Cellulose and Lignin. *Energy Fuels* **2006**, 20, 388–393.

(4) Pandey, M. P.; Kim, C. S. Lignin Depolymerization and Conversion: A Reveiew of Thermochemical Method. *Chem. Eng. Technol.* 2011, 34, 29–41.

(5) Sun, Z.; Fridrich, B.; de Santi, A.; Elangovan, S.; Barta, K. Bright Side of Lignin Depolymerization: Toward New Platform Chemicals. *Chem. Rev.* **2018**, *118*, 614–678.

(6) Gillet, S.; Aguedo, M.; Petitjean, L.; Morais, A. R. C.; da Costa Lopes, A. M.; Łukasik, R. M.; Anastas, P. T. Lignin transformations for high value applications: towards targeted modifications using green chemistry. *Green Chem.* **201**7, *19*, 4200–4233.

(7) Van Heningen, A. Converting a Kraft Pulp Mill into an Integrated Forest Products Biorefinery; Pulp & Paper Canada, 2006; Vol. 107, pp 141–146.

(8) Xiao, Z.; Xu, Y.; Fan, Y.; Zhang, Q.; Mao, J.; Ji, J. Plant lignocellulose-based feedstocks hydrogenolysis into polyols over a new efficient nickel-tungsten catalyst. *Asia Pac. J. Chem.* **2018**, *13*, No. e2153.

(9) Li, C.; Zheng, M.; Wang, A.; Zhang, T. One-pot catalytic hydrocracking of raw woody biomass into chemicals over supported carbide catalysts: simultaneous conversion of cellulose, hemicellulose and lignin. *Energy Environ. Sci.* **2012**, *5*, 6383–6390.

(10) Kim, Y.; Ximenes, E.; Mosier, N. S.; Ladisch, M. R. Soluble inhibitors/deactivators of cellulose enzymes from lignocellulosic biomass. *Enzyme Microb. Technol.* **2011**, *48*, 408–415.

(11) Zhao, X.; Cheng, K.; Liu, D. Organosolv pretreatment of lignocellulosicbiomass for enzymatic hydrolysis. *Appl. Microbiol. Biotechnol.* **2009**, *82*, 815–827.

(12) Liu, W.-J.; Jiang, H.; Yu, H.-Q. Thermochemical conversion of lignin to functional materials: a review and future directions. *Green Chem.* **2015**, *17*, 4888–4907.

(13) Mohan, D.; Pittman, C. U.; Steele, P. H. Pyrolysis of Wood/ Biomass for Bio-oil: A Critical Review. *Energy Fuels* **2006**, *20*, 848–889.

(14) Sunde, K.; Brekke, A.; Solberg, B. Environmental impacts and costs of woody Biomass-to-Liquid (BTL) production and use- A review. *For. Policy Econ.* **2011**, *13*, 591–602.

(15) Morvan, D.; Rauchfuss, T. B.; Wilson, S. R. Π- Complexes of Lignols with Manganese (I) and Ruthenium (II). *Organometallics* **2009**, *28*, 3161–3166.

(16) Hatfield, R. D.; Ralph, J.; Grabber, J. H. Cell wall cross-linking by ferulates and diferulates in grasses. *J. Sci. Food Agric.* **1999**, *79*, 403–407.

(17) Rouau, X.; Cheynier, V.; Surget, A.; Gloux, D.; Barron, C.; Meudec, E.; Louis-Montero, J.; Criton, M. A dehydrotrimer of ferulic acid from maize bran. *Phytochemistry* **2003**, *63*, 899–903.

(18) Bharthare, P.; Shrivastava, P.; Singh, P.; Ttiwari, A. Peanut Shell as a Renewable Energy Source and Their Utility in Production of Ethanol, 2014; Vol. 2.

(19) Kerr, T. J.; Windham, W. R.; Woodward, J. H.; Benner, R. Chemical Composition and In-vitro Digestibility of Thermochemically Treated Peanut Hulls. *J. Sci. Food Agric.* **1986**, *37*, 632–636.

(20) Yılmaz, S.; Selim, H. A Review on the methods for biomass to energy conversion systems design. *Renew. Sustain. Energy Rev.* 2013, 25, 420–430.

(21) USGS. Investigating the Environmental Effects of Agriculture Practices on Natural Resources. 2007, https://pubs.usgs.gov/fs/2007/3001/pdf/508FS2007\_3001.pdf (accessed March 26, 2020).web

(22) Quick Stats. 2019 State Agriculture Overview: California. 2019, https://www.nass.usda.gov/Quick\_Stats/Ag\_Overview/ stateOverview.php?state=CALIFORNIA (accessed Aug 24, 2020).web

(23) Renders, T.; Van den Bosch, S.; Koelewijn, S.-F.; Schutyser, W.; Sels, B. F. Lignin-first biomass fractionation: the advent of active stabilization strategies. *Energy Environ. Sci.* **2017**, *10*, 1551–1557.

(24) CDFA. California Agricultural Production Statistics. 2018, http://www.cdfa.ca.gov/statistics/ (accessed March 26, 2020).web

(25) Lancefield, C. S.; Panovic, I.; Deuss, P. J.; Barta, K.; Westwood, N. J. Pre-treatment of lignocellulosic feedstocks using renewable alcohols: towards complete biomass valorization. *Green Chem.* **2017**, *19*, 202–214.

(26) Chen, L.; Wang, X.; Yang, H.; Lu, Q.; Li, D.; Yang, Q.; Chen, H. Study on the pyrolysis behaviors of non-woody lignins with TG\_FTIR and Py-GC/MS. *J. Anal. Appl. Pyrolysis* **2015**, *113*, 499–507.

(27) Liu, A.; Park, Y.; Huang, Z.; Wang, B.; Ankumah, R. O.; Biswas, P. K. Product Identification and Distribution from Hydrothermal Conversion of Walnut Shells. *J. Anal. Appl. Pyrolysis* **2006**, *20*, 446–454.

(28) Zijlstra, D. S.; Analbers, C. A.; de Korte, J.; Wilbers, E.; Deuss, P. J. Efficient Mild Organosolv Lignin Extraction in a Flow-Through Setup Yielding Lignin with High  $\beta$ -O-4 Content. *Polymers* **2019**, *11*, 1913.

(29) Deuss, P. J.; Lancefield, C. S.; Narani, A.; de Vries, J. G.; Westwood, N. J.; Barta, K. Phenolic acetals from lignins of varying compositions via iron (III) triflate catalyzed depolymerization. *Green Chem.* **2017**, *19*, 2774–2782.

(30) Zijlstra, D. S.; Lahive, C. W.; Analbers, C. A.; Figueredo, M. B.; Wang, Z.; Lancefield, C. S.; Duess, P. J. Mild Organosolv Lignin Extraction with Alcohols: The Importance of Benzylic Alkoxylation. *ACS Sustainable Chem. Eng.* **2020**, *8*, 5119.

(31) Yan, N.; Zhao, C.; Dyson, P. J.; Wang, C.; Liu, L. t.; Kou, Y. Selective degradation of wood lignin over nobel-metal catalysts in a two-step process. *ChemSusChem* **2008**, *1*, 626–629.

(32) Song, Q.; Wang, F.; Cai, J.; Wang, Y.; Zhang, J.; Yu, W.; Xu, J. Lignin depolymerization (LDP) in alcohol over nickel-based catalysts via a fragmentation-hydrogenolysis process. *Energy Environ. Sci.* **2013**, *6*, 994–1007.

(33) Ferrini, P.; Rinaldi, R. Catalytic biorefining of plant biomass to non-pyrolytic lignin bio-oil and carbohydrates through hydrogen transfer reactions. *Angew. Chem. Int. Ed.* **2014**, *53*, 8634–8639.

(34) Parsell, T.; Yohe, S.; Degenstein, J.; Jarrell, T.; Klein, I.; Gencer, E.; Hewetson, B.; Hurt, M.; Kim, J. I.; Choudhari, H.; Saha, B.; Meilan, R.; Mosier, N.; Ribeiro, F.; Delgass, W. N.; Chapple, C.; Kenttämaa, H. I.; Agrawal, R.; Abu-Omar, M. M. A synergistic biorefinery based on catalytic conversion of lignin prior to cellulose starting from lignocellulosic biomass. *Green Chem.* **2015**, *17*, 1492–1499.

(35) Van den Bosch, S.; Schutyser, W.; Vanholme, R.; Driessen, T.; Koelewijn, S.-F.; Renders, T.; De Meester, B.; Huijgen, W. J. J.; Dehaen, W.; Courtin, C. M.; Lagrain, B.; Boerjan, W.; Sels, B. F. Reductive lignocellulose fractionation into soluble lignin-derived phenolic monomers and dimers and processable carbohydrate pulps. *Energy Environ. Sci.* **2015**, *8*, 1748–1763.

(36) Naderi, M.; Vesali-Naseh, M. Hydrochar-derived fuels from waste walnut shell through hydrothermal carbonization: characterization and effect of processing parameters. *Biomass Convers. Biorefin.* **2019**, DOI: 10.1007/s13399-019-00513-2.

(37) Kar, Y. Co-pyrolysis of Walnut Shell and tar sand in a fixed-bed reactor. *Bioresour. Technol.* **2011**, *102*, 9800–9805.

(38) Tarrés, Q.; Espinosa, E.; Domínguez-Robles, J.; Rodríguez, A.; Mutjé, P.; Delgado-Aguilar, M. The suitability of banana leaf residue as raw material for the production of high lignin content micro/nano fibers: From residue to value-added products. *Chem. Rev.* **2017**, *99*, 27–33.

(39) McDonough, T. J. The chemistry of organosolv delignification. *TAPPI Solvent Pulping Seminar*: Boston, Massachusetts, 1992, Nov 6–7, 1992.

(40) Ragauskas, A. J.; Beckham, G. T.; Biddy, M. J.; Chandra, R.; Chen, F.; Davis, M. F.; Davison, B. H.; Dixon, R. A.; Gilna, P.; Keller, M.; Landan, P.; Naskar, A. K.; Saddler, J. N.; Tschaplinksi, T. J.; Tuskan, G. A.; Wyman, C. E. Lignin Valorization: Improving Lignin Processing in the Biorefinery. *Science* **2014**, 344, 1246843.

(41) Pan, X.; Saddler, J. N. Effect of Replacing Polyol by Organosolv and Kraft Lignin on the Property and Structure of Rigid Polyurethane Foam. *Biotechnol. Biofuels* **2013**, *6*, 12.

(42) Zhang, Z.; Harrison, M. D.; Rackemann, D. W.; Doherty, W. O. S.; O'Hara, I. M. Organosolv Pretreatment of Plant Biomass for Enhanced Enzymatic Saccharification. *Green Chem.* **2016**, *18*, 360–381.

(43) Hu, G.; Cateto, C.; Pu, Y.; Samuel, R.; Ragauskas, A. J. Structural Characterization of Switchgrass Lignin after Ethanol Organosolv Pretreatment. *Energy Fuels* **2012**, *26*, 740–745.

(44) Pan, X.; Kadla, J. F.; Ehara, K.; Gilkes, N.; Saddler, J. N. Organosolv Ethanol Lignin from Hybrid Poplar as a Radical Scavenger: Relationship between Lignin Structure, Extraction Conditions, and Antioxidant Activity. *J. Agric. Food Chem.* **2006**, *54*, 5806–5813.

(45) Wen, J.-L.; Sun, S.-L.; Yuan, T.-Q.; Xu, F.; Sun, R.-C. Structural elucidation of lignin polymers of Eucalyptus chips during organosolv pretreatment and extended delignification. *J. Agric. Food Chem.* **2013**, *61*, 11067–11075.

(46) Pan, X.; Arato, C.; Gilkes, N.; Gregg, D.; Mabee, W.; Pye, K.; Xiao, Z.; Zhang, X.; Saddler, J. Organosolv Pulping: Preliminary Evaluation of Process Streams for Manufacture of Fuel-grade Ethanol and co-products. *Biotechnol. Bioeng.* **2005**, *90*, 473–481.

(47) Shuai, L.; Amiri, M. T.; Questell-Santiago, Y. M.; Héroguel, F.; Li, Y.; Kim, H.; Meilan, R.; Chapple, C.; Ralph, J.; Luterbacher, J. S. Formaldehyde stabilization facilitates lignin monomer production during biomass depolymerization. *Science* **2016**, *354*, 329–333.

(48) Klein, I.; Saha, B.; Abu-Omar, M. M. Lignin depolymerization over Ni/C catalyst in methanol, a continuation: effect of substrate and catalyst loading. *Catal. Sci. Technol.* **2015**, *5*, 3242–3245.

(49) Sluiter, A.; Hames, B.; Ruis, R.; Scarlata, C. Determination of Structural Carbohydrates in Lignin in Biomass; NREL: Golden, Colorado, 2012.

(50) Luo, H.; Abu-Omar, M. M. Lignin extraction and catalytic upgrading from genetically modified poplar. *Green Chem.* **2018**, *20*, 745–753.

(51) Luo, H.; Klein, I. M.; Jiang, Y.; Zhu, H.; Liu, B.; Kenttämaa, H. I.; Abu-Omar, M. M. Total Utilization of Miscanthus Biomass, Lignin and Carbohydrates Using Earth Abundant Nickel Catalyst. *ACS Sustainable Chem. Eng.* **2016**, *4*, 2316–2322.

(52) Sluiter, A.; Ruiz, R.; Scarlata, C.; Sluiter, J.; Templeton, D. Determination of Extractives in Biomass; NREL: Golden, Colorado, 2008.

(53) Li, X.; Liu, Y.; Hao, J.; Wang, W. Study of Almond Shell Characteristics. *Materials* **2018**, *11*, 1782.

(54) Zhou, Z.; Lei, F.; Li, P.; Jiang, J. Lignocellulosic biomass to biofuels and biochemicals: A comprehensive review with a focus on ethanol organosolv pretreatment technology. *Biotechnol. Bioeng.* **2018**, *115*, 2683–2702.

(55) Glasser, W. G.; Davé, V.; Frazier, C. E. Molecular Weight Distribution of (Semi-) Commercial Lignin Derivatives. J. Wood Chem. Technol. 1993, 13, 545–559.

(56) Galkin, M. V.; Smit, A. T.; Subbotina, E.; Artemenko, K. A.; Bergquist, J.; Huijgen, W. J. J.; Samec, J. S. M. Hydrogen-free catalytic fractionation of woody biomass. *ChemSusChem* **2016**, *9*, 3280–3287. (57) Kim, H.; Ralph, J. Solution-state 2D NMR of ball-milled plant cell wall gels in DMOS- $d_6$ /pyridine- $d_5$ . Org. Biomol. Chem. 2010, 8, 576–591.

(58) Sergeev, A. G.; Hartwig, J. F. Selective, Nickel-Catalyzed Hydrogenolysis of Aryl Ethers. *Science* **2011**, 332, 439–443.

(59) Renders, T.; Van den Bosch, S.; Vangeel, T.; Ennaert, T.; Koelewijn, S.-F.; Van den Bossche, G.; Courtin, C. M.; Schutyser, W.; Sels, B. F. Selective Conversion of Lignin-Derivable 4-Alkylguaiacols to 4-Alkylcyclohexanols over Noble and Non-Noble-Metal Catalysts. *ACS Sustainable Chem. Eng.* **2016**, *4*, 6894–6904.

(60) Ananikov, V. P. Nickel: The "Spirited Horse" of Transition Metal Catalysis. ACS Catal. 2015, 5, 1964–1971.

(61) Wenkert, E.; Michelotti, E. L.; Swindell, C. S. Nickel-Induced Conversion of Carbon-Oxygen into Carbon-Carbon Bonds. One-Step Transformations of Enol Ethers into Olefins and Aryl Ethers into Biaryls. *ACS Commun.* **1979**, *101*, 2246–2247.

(62) Felkin, H.; Swierczewski, G. Activation of Gringard Reagents by Transition Metal Compounds. *Tetrahedron* **1975**, *31*, 2735–2748.

(63) Anderson, E. M.; Katahira, R.; Reed, M.; Resch, M. G.; Karp, E. M.; Beckham, G. T.; Román-Leshkov, Y. Reductive Catalytic Fractionation of Corn Stover Lignin. *ACS Sustainable Chem. Eng.* **2016**, *4*, 6940–6950.

(64) Anderson, E. M.; Stone, M. L.; Katahira, R.; Reed, M.; Beckham, G. T.; Roman Leshkov, Y. Flowthrough Reductive Catalytic Fractionation of Biomass. *Joule* **2017**, *1*, 613–622.

(65) https://www.nass.usda.gov/Statistics\_by\_State/California/ Publications/Specialty\_and\_Other\_Releases/Walnut/Objective-Measurement/201908walom.pdf (accessed Jan 15, 2021) (for walnut shell production).web

(66) Zijlstra, D. S.; de Santi, A.; Oldenburger, B.; de Vires, J.; Barta, K.; Deuss, P. Extraction of Lignin with High  $\beta$ -O-4 Content by Mild Ethanol Extraction and Its Effect on the Depolymerization Yield. *J. Vis. Exp.* **2019**, *143*, No. e58575.