Lawrence Berkeley National Laboratory

LBL Publications

Title

Fire affects the taxonomic and functional composition of soil microbial communities, with cascading effects on grassland ecosystem functioning

Permalink https://escholarship.org/uc/item/6d68c6jf

Journal Global Change Biology, 26(2)

ISSN

1354-1013

Authors

Yang, Sihang Zheng, Qiaoshu Yang, Yunfeng <u>et al.</u>

Publication Date 2020-02-01

DOI

10.1111/gcb.14852

Peer reviewed

Fire affects the taxonomic and functional composition of soil microbial communities, with cascading effects on grassland ecosystem functioning

Sihang Yang¹ | Qiaoshu Zheng¹ | Yunfeng Yang¹ | Mengting Yuan² | Xingyu Ma¹ | Nona R. Chiariello³ | Kathryn M. Docherty⁴ | Christopher B. Field³ | Jessica L. M. Gutknecht⁵ | Bruce A. Hungate^{6,7} | Audrey Niboyet^{8,9} | Xavier Le Roux¹⁰ | Jizhong Zhou^{1,2,11}

¹ State Key Joint Laboratory of Environment Simulation and Pollution Control, School of Environment, Tsinghua University, Beijing, China² Institute for Environmental Genomics and Department of Microbiology and Plant Biology, University of Oklahoma, Norman, OK, USA ³ Department of Global Ecology, Carnegie Institution for Science, Stanford, CA, USA ⁴ Department of Biological Sciences, Western Michigan University, Kalamazoo, MI, USA ⁵ Department of Soil Ecology, Helmholtz Centre for Environmental Research - UFZ, Halle, Germany ⁶ Center for Ecosystem Science and Society, Department of Biological Sciences, Northern Arizona University, Flagstaff, AZ, USA ⁷ Department of Biological Sciences, Northern Arizona University, Flagstaff, AZ, USA ⁸ Institut d'Ecologie et des Sciences de l'Environnement de Paris (Sorbonne Université, CNRS, INRA, IRD, Université Paris Diderot, UPEC), Paris, France ⁹ AgroParisTech, Paris, France ¹⁰ Laboratoire d'Ecologie Microbienne, CNRS, INRA, Université de Lyon, Université Lyon 1, UMR INRA 1418, UMR CNRS 5557, Villeurbanne, France ¹¹ Earth Sciences Division, Lawrence Berkeley National Laboratory, Berkeley, CA, USA

Correspondence Emails: yangyf@tsinghua.edu.cn (Y. Y.) and jzhou@ou.edu (J. Z.)

Abstract

Fire is a crucial event regulating the structure and functioning of many ecosystems. Yet few studies have focused on how fire affects taxonomic and functional diversities of soil microbial communities, along with changes in plant communities and soil carbon (C) and nitrogen (N) dynamics. Here, we analyze these effects in a grassland ecosystem 9 months after an experimental fire at the Jasper Ridge Global Change Experiment site in California, USA. Fire altered soil microbial communities considerably, with community assembly process analysis showing that environmental selection pressure was higher in burned sites. However, a small subset of highly connected taxa was able to withstand the disturbance. In addition, fire decreased the relative abundances of most functional genes associated with C degradation and N cycling, implicating a slowdown of microbial processes linked to soil C and N dynamics. In contrast, fire stimulated above- and belowground plant growth, likely enhancing plant-microbe competition for soil inorganic N, which was reduced by a factor of about 2. To synthesize those findings, we performed structural equation modeling, which showed that plants but not microbial communities were responsible for significantly

higher soil respiration rates in burned sites. Together, our results demonstrate that fire 'reboots' the grassland ecosystem by differentially regulating plant and soil microbial communities, leading to significant changes in soil C and N dynamics.

KEYWORDS: Californian grasslands, climate change, fire, GeoChip, highthroughput sequencing, microbial communities

1 INTRODUCTION

Anthropogenic activities, and in particular changes in land use and management, have considerably altered fire regimes (Andersson, Michelsen, Jensen, & Kjøller, 2004). Climate change is likely to also affect fire regimes because antecedent wet periods could provide herbaceous fuels for fire, while drought and warming could extend weather patterns that are conducive to fire (Bowman et al., 2009). As a consequence, recent years have witnessed increased fire frequencies in many areas, and it is anticipated that fire frequency and intensity will further increase in the coming century (Westerling, Hidalgo, Cayan, & Swetnam, 2006). It is likely that fire in California would burn more rapidly, with higher intensity, under warmer climate scenarios (Fried, Torn, & Mills, 2004).

Fire affects plant diversity by increasing resource availability for subordinate and early-successional species (Pickett, White, & Brokaw, 1985). Fire also has a short-term stimulatory effect on N availability to plants but a long-term negative effect due to increased N losses (Reich, Peterson, Wedin, & Wrage, 2001). Fire can stimulate fine root production and aboveground net primary production in the first postfire growing season in grasslands (Docherty, Balser, Bohannan, & Gutknecht, 2011; Strong, Johnson, Chiariello, & Field, 2017). Changes in the aboveground communities could indirectly affect the belowground systems via altering nutrient inputs, increasing solar warming and surface soil temperatures, and changing evapotranspiration and soil moisture (Hart, DeLuca, Newman, MacKenzie, & Boyle, 2005; Strong et al., 2017). Fire can also induce higher greenhouse gases emissions, including CO₂ (Strong et al., 2017) and N₂O (Niboyet et al., 2011). Responses of soil C dynamics to fire vary between ecosystems. For instance, soil respiration was stimulated shortly post fire and then decreased in a tropical savanna woodland (Andersson et al., 2004) and a permafrost forest (Tas et al., 2014), but CO₂ efflux rates decreased post fire in a ponderosa pine forest (Sullivan et al., 2010) and in an arid grassland (Vargas et al., 2012). In a grassland ecosystem, three mechanisms—increases in soil temperature, fine root production, and aboveground net primary production—were shown to explain changes in soil respiration rates postfire (Strong et al., 2017).

Fire plays an important role in structuring and altering underground microbial communities. Fire can directly kill microbes by heating the soil upper layer and indirectly affect microbial community composition by altering plant community composition and plant-driven organic matter inputs to soil (Docherty et al., 2011; Hart et al., 2005), as well as soil environmental

conditions. In boreal forests, fire decreased microbial biomass and dissolved organic C in surface organic horizons 5 years postfire (Waldrop & Harden, 2008). In contrast, fire stimulated microbial growth by increasing soil ammonium ($^{
m NH4}$) and dissolved organic C concentrations by 20%–52% in a tropical savannah woodland (Andersson et al., 2004). However, microbial N immobilization and plant N uptake were reduced by fire. In grasslands, enzyme activities related to C degradation and P cycling decreased, the effect being mild in the first growing season post fire, higher in the second growing season post fire but subsidizing in the third growing season post fire (Gutknecht, Henry, & Balser, 2010). In contrast, microbial enzyme activities related to organic N degradation have been shown to either decrease (Gutknecht et al., 2010) or increase (Aiwa, Dell, & Rice, 1999), post fire, likely due to site-specific differences. As fire could strongly affect soil nutrients, responses of microbial functional groups to pulse increases of nutrient availability could cause long-term changes in ecosystem. For example, fire significantly decreased soil microbial biomass and changed compositions of nitrogen-fixing and ammonia-oxidizing communities in a

mixed conifer forest, linking to fire-related increases in soil \mathbf{NH}_{4} or soil pH (Yeager, Northup, Grow, Barns, & Kuske, 2005). This can change nitrification rates, NO and N₂O flux in postfire ecosystems (Serça et al., 1998). Overall, some inconsistencies among fire effects on soil N processes have been reported, which reflect differences in soil type, fire intensity, vegetation type, and the timing of measurements post fire.

Microbe-mediated soil bioprocesses are considered to be one of the important drivers of ecosystem recovery from fire (Neary, Klopatek, DeBano, & Ffolliott, 1999). Although many studies have investigated the responses of below- and aboveground communities to fire in grasslands, studies examining the fire effects on soil microbes have largely focused on microbial population sizes and microbial activity (Ajwa et al., 1999; Andersson et al., 2004; Gutknecht et al., 2010; Waldrop & Harden, 2008; Yeager et al., 2005). In contrast, how fire affects the total soil microbial community composition largely remains to be studied in grassland ecosystems, and it is unclear which assembly processes control postfire microbial community dynamics. Moreover, it is needed to analyze fire effects not only on the taxonomic diversity of soil microbial community, but also on its functional diversity, particularly the range of microbial functional groups linked to soil C and N dynamics is required to expand our understanding of the effects of fire on soil function in grassland ecosystems.

Here, we studied fire effects in an annual Mediterranean grassland in California, USA, as part of the long-term Jasper Ridge Global Change Experiment (JRGCE) (Henry, Juarez, Field, & Vitousek, 2005). In particular, we examined fire effects on the soil microbial community 9 months after the prescribed burn in July 2011. We used bacterial *16S rRNA* gene amplicon sequencing (Illumina MiSeq) and functional gene array (GeoChip 4.6) analyses to examine the effects of fire on the taxonomic and functional diversities of soil microbial communities. These techniques allow for high-resolution profiling of community composition for both facets of microbial diversity. We also examined whether the fire would have cascading effects on ecosystem functioning such as soil CO_2 efflux.

Given that fire typically increases soil C and N inputs, we hypothesized that there would be a shift in microbial taxonomic composition, and more particularly that functional genes associated with labile C degradation would be stimulated, leading to higher soil CO₂ efflux. Since previous results at our

study site showed that fire significantly increased soil \overline{NHJ} concentrations (Docherty et al., 2011) in the first growing season post 2003 fire, and soil N₂O emission (Niboyet et al., 2011) in the second and third growing seasons after a 2003 fire, we also hypothesized that functional microbial groups associated with N cycling would be stimulated.

2 MATERIALS AND METHODS

2.1 Site description

The Californian annual grassland ecosystem experiences a Mediterraneantype climate, in which the growing season is cool and wet from November to May, and the rest of the year is hot and dry. The plant community comprises non-native annual grasses, perennial native grasses, native annual forbs, and non-native forbs (Henry et al., 2005). Soil mainly consists of weathered alluvium, which is a fine and mixed Typic Haploxeralf. This experiment was initiated in October 1998 at the JRGCE site located in central California, USA (37°24'N, 122°13'W). Initially, the IRGCE was designed to assess grassland ecosystem responses to single and multiple components of global changes, including elevated CO₂, warming, N deposition, and enhanced precipitation. To this end, each 2-m diameter circular plot at the IRGCE was equally divided into four guadrants (i.e., subplots) of 0.78 m². N deposition and enhanced precipitation treatments were arranged at the guadrant level and the elevated CO_2 and warming treatments were arranged at the plot level in a full factorial design. In the summer of 2003, an accidental wildfire burned two of the eight blocks of the experiment (i.e. 32 of the 128 subplots). In the summer of 2011, a controlled fire was applied to four of the eight blocks (i.e. 64 of the 128 subplots including the subplots that were already burned in 2003). Soil samples were collected on 26 and 27 April 2012, that is, 9 months postfire and 14 years after the experiment began. We collected one soil core with 5 cm diameter \times 7 cm deep per guadrant to generate each of 64 unburned and 64 burned samples. We thoroughly mixed each sample and sieved soil through a 2 mm mesh. Those soil samples were stored at -80°C prior to DNA extraction or at -20° C prior to soil geochemical measurements.

2.2 DNA extraction, purification, and quantification

DNA was extracted from 5 g of soil samples with a freeze-grinding mechanical lysis method (Zhou, Bruns, & Tiedje, 1996). DNA was purified by

gel electrophoresis with a 0.5% low melting point agarose, then extracted with phenol and chloroform and finally precipitated with butanol. Using a Nanodrop (Nanodrop Technologies Inc.), DNA quality was assessed by ratios of light absorbance at A_{260}/A_{280} (>1.8) and A_{260}/A_{230} (>1.7). The final DNA concentration was quantified using a PicoGreen® method using a FLUOstar Optima microplate reader (BMG Labtech; Liu et al., 2015).

2.3 16S rRNA amplicon sequencing and raw data processing

A polymerase chain reaction (PCR) amplification targeting the V4 hypervariable region of 16S rRNA genes was carried out to examine the bacterial community diversity, using the primers F515 (5'-GTGCCAGCMGCCGCGG-3') and R806 (3'-TAATCTWTGGGVHCATCAG-5'). The PCR products were sequenced by 2×250 bp paired-end sequencing with MiSeg instrument (Illumina). Raw sequence data were processed on the Galaxy platform (http://zhoulab5.rccc.ou.edu:8080). The paired-end raw sequences were demultiplexed to remove PhiX sequences and then sorted to appropriate samples based on paired barcodes. These sequences were then trimmed with Btrim based on quality scores and paired-end reads were combined with FLASH into full-length sequences (Magoc & Salzberg, 2011). Sequences less than 200 bp or containing ambiguous bases were removed and chimeric sequences were discarded based on prediction by Uchime using the reference database mode. Operational taxonomic units (OTUs) were clustered at 0.97 identity level by UCLUST (Edgar, 2010; Edgar, Haas, Clemente, Quince, & Knight, 2011). Taxonomic annotation was assigned to OTUs based on representative sequences with RDP's 16S Classifier. The number of sequences retrieved from each sample might differ, and this reflects different efficiency of the sequencing process rather than actual biological variation (Weiss et al., 2017). We thus standardized the number of sequences across samples.

2.4 GeoChip hybridization and raw data processing

To study functional genes of bacterial, archaeal, and fungal communities, DNA hybridization with GeoChip 4.6 was carried out as previously described (Yang et al., 2013). Microbial DNA extracted from soil was labeled with Cy-3 fluorescent dye using random priming method, and then purified with a DNA purification kit (Qiagen). After drying at 45°C with SpeedVac (ThermoSavant), labeled DNA was hybridized to GeoChip 4.6 at 42°C for 16 hr in a MAUI hybridization system (BioMicro). After washing the slides with buffers provided by NimbleGen, the hybridized DNA was scanned using a NimbleGen MS 200 Microarray Scanner (Roche).

Raw GeoChip data were processed as follows: (a) remove the spots with a signal-to-noise ratio less than 2.0; (b) perform log-transformation on the signal intensity for each gene and divide them by the mean intensity in the sample; and (c) remove genes detected only in one out of the four replicates from the same treatment.

2.5 Soil abiotic measurements

To characterize the microclimate of the soil where samples were taken, soil temperature at the depth of 2 cm was measured hourly during 2012 with in situ thermocouples. The average values measured during April 2012 (the month when soils were sampled) were calculated. One soil core (5 cm diameter \times 7 cm deep) per quadrant was sampled and stored at -20° C prior to soil abiotic measurements. Soil moisture was measured by drying 10 g of freshly collected soil at 105°C for 1 week. Soil pH was measured using 5 g of

soil dissolved in distilled water. Soil ammonium ($\mathbb{NH4}$) and nitrate ($\mathbb{NO4}$) concentrations were measured by suspending 5 g of soil in a 2 M KCl solution, filtering the extracts, and analyzing them colorimetrically using a SEAL Automated Segmented Flow analyzer in the Loyola University, Chicago, IL, USA. Soil CO₂ efflux of each sample was measured three times by a closed-chamber method in April 2012 as previously described (Strong et al., 2017), where a LiCOR LI-6400 portable photosynthesis system and LI6400-09 Soil Flux Chamber (LiCOR, Lincoln) were used.

2.6 Vegetation variable measurements

Aboveground plant biomass was collected from 141 cm² of each quadrant on the sampling in April 2012. Individual plant species were separated into functional groups (annual grasses, perennial grasses, annual forbs, perennial forbs, and litter), and the biomass was oven-dried at 70°C and weighed. Root biomass was estimated by separating roots from two soil cores (2.5 cm diameter by 15 cm depth) from the same area of the aboveground biomass collection, and the root biomass was oven-dried at 70°C and weighed.

2.7 Statistical analyses

Unpaired *t* tests were used to determine fire effects on relative abundances of microbial taxa, functional genes and soil and vegetation variables. *p* Values were adjusted by the Benjamini-Hochberg method with sequentially modified Bonferroni correction, using the p.adjust function in the vegan package in R version 3.5.0. Permutational multivariate ANOVA was implemented to rank global change drivers of the composition of environmental variables, using adonis function in the vegan package. ANOVA was performed to rank global change drivers of each environmental variable, using aov function in the vegan package. Three nonparametric dissimilarity tests (multi-response permutation procedure [MRPP], analysis of similarities [ANOSIM] and nonparametric multivariate analysis of variance [adonis] in the vegan package in R) were used to compare differences of microbial community composition. Shannon Index (*H*') was used to calculate the α -diversity of the microbial community in the unburned and burned plots, using the alpha.g function in the ieggr package in R.

Microbial community assembly could be shaped by interspecies competition for resources and cooperative interactions (Zelezniak et al., 2015). Metabolically interdependent microbial groups are strongly coupled through mutualistic interactions, which support species growth; thus these groups form persistent sub-networks within the soil microbial communities (Zelezniak et al., 2015). Such high degree of connectivity among keystone taxa can dampen soil microbial compositional changes in response to environmental changes and disturbances (Herren & McMahon, 2018; Zelezniak et al., 2015). Therefore, we used linear mixed model to examine whether the connectivity among keystone taxa, measured by cohesion metrics, could explain microbial compositional changes. Cohesion metrics measure the instantaneous connectivity of a microbial community and contain two metrics showing the strength of positive and negative relationships between taxa. Bray-Curtis dissimilarity was used to measure community compositional changes at OTU level. The regression analysis using the most highly connected taxa was conducted to examine the relationship between Bray-Curtis dissimilarity and cohesion metrics. The R^2 of each model was recorded. Highly connected taxa would be better predictors of the whole bacterial community than randomly selected taxa since the former has disproportionate influence in determining bacterial community dynamics. Regression analyses using random subsets of taxa were repeated 500 times to generate a distribution of model R^2 . We compared the R^2 value of a model using the most highly connected taxa with that of models using random taxa, if the former is higher than the 95th percentile of the latter, then the model using the most highly connected taxa was considered to be significantly different from the model using random taxa, suggesting that interactions among keystone taxa indeed have an important role regarding compositional changes of the bacterial community. In addition, we used the pnull function in the leggr package in R to calculate the β -nearest taxon index (β NTI), which measures the degree to which microbial community composition is governed by environmental filtering based on OTUs' ecological niches (Stegen et al., 2013).

Using the psem function in the piecewiseSEM package in R, structural equation models (SEM) were also fitted to calculate the direct and indirect effects of soil variables, soil microbial community composition, and plant biomass on soil CO₂ efflux rates. Model fits were measured by a nonsignificant Shipley's test of d-separation, with Fisher's p > .05 indicating that no paths were missing, and low Akaike information criterion being used to choose among competing models (Jing et al., 2015). The first principal components (PCo1) of microbial taxonomic community were used to represent the microbial community composition, using the pco function in the vegan package in R.

3 RESULTS

The impact of fire on the soil bacterial community did not vary largely across different levels of CO₂, nitrogen deposition, warming, and precipitation (Table S1). Furthermore, of over 26 possible interactive effects tested between fire and other global climate changes, only one was statistically significant—the interaction between fire and nitrogen deposition on soil nitrate concentration

(Tables S2 and S3). Since the responses to fire across the 16 factorial combinations of CO_2 , nitrogen deposition, warming, and precipitation (n = 64) were similar to those for fire as a sole treatment (n = 4; Table S1), data were pooled across all the other treatment levels following a previous example (Reich et al., 2006). The n = 64 samples increased the statistical power and identified trends valid across the range of climate change scenarios tested at the Jasper Ridge Global Change Experiment.

3.1 Changes of taxonomic composition of bacterial communities by fire

A total of 8,882,825 sequences were obtained, ranging from 29,275 to 92,183 reads per sample. After resampling with 29,275 sequences per sample, 87,275 OTUs were obtained. Singletons were removed, which might represent inherently unreplicated data possibly resulting from sequencing errors (Dickie, 2010), leading to a total of 64,515 OTUs. Using three nonparametric statistical analyses (ANOSIM, adonis, and MRPP), we found that fire significantly changed taxonomic composition ($p \leq .003$ for all three methods; Table 1). However, the α -diversity of the bacterial community, based on Shannon index, was similar between the unburned (8.16 ± 0.02) and burned (8.24 \pm 0.02) sites (p = .270). About 4,503 unique OTUs were detected in unburned plots, and 6,744 unique OTUs in burned plots, while 53,268 OTUs were found in both plots (Figure S1a). The relative abundance of *Proteobacteria* was significantly higher in burned plots (p = .047), while the relative abundances of *Planctomycetes* (p = .047), *OD1* (p = .009), Chlorobi (p = .009), OP11 (p = .007), and Spirochetes (p = .006) were significantly lower in burned plots (Figure S1b). At finer taxonomic levels, relative abundances of 19 genera (such as Agromyces, Ferruginibacter, and Pasteuria) were significantly decreased, whereas those of 16 genera (such as Actinoplanes, Bdellovibrio, and Flavisolibacter) were significantly increased (Table S4).

TABLE 1 Results of statistical analyses testing for a fire effect on the taxonomic and functional composition of microbial communities

Statistical approaches	Taxonomic	Functional
MRPP		
Δ	0.479	0.287
p	.001	<.001
ANOSIM		
R	.069	.117
p	.001	.001
Adonis		
F	2.36	10.087
p	.003	<.001

Note: Significant effects are indicated in bold.

Abbreviation: MRPP, multi-response permutation procedure.

Cohesion metrics were significant predictors of compositional changes in burned sites (p = .017 and p < .001; Table S5), with both the negative and positive cohesion metrics related to the compositional changes (p < .001; Figure S2). The R^2 values of models using the most highly connected taxa remained unchanged when the least-connected taxa were removed, whereas the R^2 values of models containing random subsets of taxa decreased when more taxa were removed (Figure 1a). The explanatory power of these models increased to 13% when a small subset (46) of highly connected taxa was used to calculate the cohesion metrics, suggesting that biotic interactions among taxa could partially explain the community compositional change. These keystone taxa included 13 genera from *Proteobacteria* (such as Rudaea, Bauldia, and Microvirga), nine genera from Acidobacteria (Gp1-Gp7, Gp16, and Gp17), six genera from Actinobacteria (such as Rugosimonospora, Catenulispora, and Agromyces), six genera from Bacteroidetes (such as Terrimonas, Adhaeribacter and Ferruginibacter), four genera from Planctomycetes (Gemmata, Planctomyces, Singulisphaera, and Isosphaera), and seven genera from Armatimonadetes, Chloroflexi, Firmicutes, Verrucomicrobia, and WS3 (Table S6).

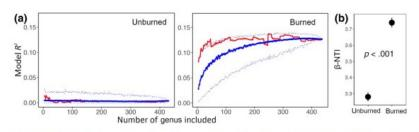


FIGURE 1 The panel on the left (a) indicates relationships between the adjusted model R^2 values for the Bray-Curtis dissimilarity versus cohesion regression analysis according to the number of taxa excluded from cohesion calculations under unburned or burned conditions. For each number of taxa on the X-axis, cohesion values were calculated for the most connected taxa (red lines) and for a random subset of taxa (blue lines). The solid blue lines show the median-adjusted model R^2 for randomly selected subsets, while the dotted blue lines give the 5% and 95% intervals. When 46 genera were used to calculate cohesion under burned conditions, models using the most highly connected taxa had significantly higher model R^2 than models using random taxa, suggesting that biotic interactions among taxa could partially explain the community compositional changes post fire. The panel on the right (b) indicates β -nearest taxon index (β -NTI) in unburned and burned sites

In burned sites, the models with highly connected taxa showed significantly higher performance than those with randomly selected taxa (Figure 1a). As the negative cohesion was a better predictor of compositional changes of the bacterial community than positive cohesion (Figure S2), we focused on 46 genera showing the strongest negative associations with others. Among them, seven genera of Gp5 (p = .039), Agromyces (p = .010), Ferruginibacter (p = .039), Pasteuria (p = .001), Planctomyces (p = .001), Isosphaera (p = .041), and Verrucomicrobium (p < .001) decreased in relative abundances compared to control (Figure S3). Many of those highly connected genera had low relative abundances. For example, Rudaea was the ninth most connected genus but its relative abundance ranked 144th among all the genera, with a mean relative abundance across all treatments of 0.03% (Table S6). In unburned sites, the explanatory power of models constructed using either randomly selected or most connected taxa remained very low (<2%; Figure 1a), suggesting that there was no keystone taxa effect in the unburned sites.

The β NTI, indicating the degree to which bacterial community composition is governed by environmental filtering, increased from 3.28 ± 0.025 in unburned plots to 3.74 ± 0.027 in burned plots (p < .001; Figure 1b), suggesting that the bacterial community was more strongly governed by environmental filtering in burned plots.

3.2 Changes in microbial functional potential by fire

A total of 68,695 microbial functional genes were detected by GeoChip. Fire caused significant changes in the overall functional composition of soil microbial communities according to the three nonparametric statistical analyses conducted (p < .001; Table 1) and significantly decreased microbial functional α -diversity.

For functional genes associated with C degradation, the signals detected (hereafter called relative abundances) for 16 relevant genes all declined in response to fire (see Figure 2). In contrast, only *camDCAB* had higher abundances for burned compared to unburned plots. For methane cycling,

the abundances of the *mcrA* gene related to methanogenesis and *mmoX* genes related to methane oxidation decreased in burned sites (Figure S4). Other methane-oxidizing genes (*pmoA* and *hdrB*) remained unchanged.

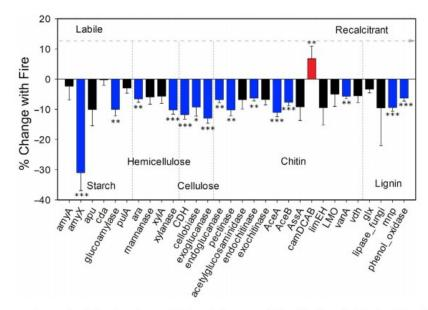


FIGURE 2 Percentage changes in relative abundances of C degradation genes induced by fire, calculated as: $100 \times$ ((mean value for burned samples/mean value for unburned samples) – 1). The complexity of C is arranged from labile (on the left) to recalcitrant (on the right). Mean values and standard errors are presented (n = 64). Significant negative changes in the relative abundances of the genes by fire are indicated in blue, and significant positive changes in the relative abundances of the genes by fire are indicated in positive changes in the relative abundances of the genes by fire are indicated in red. Asterisks indicate significant differences: *p < .05; **p < .01; ***p < .005. p Values were adjusted by the Benjamini–Hochberg method using sequentially modified Bonferroni correction

Similar to C-cycling genes, a number of N-cycling genes also declined in response to fire (see Figure 3). In contrast, the abundances of the two genes *nifH* and *amoA* were not significantly altered by fire (Figure 3). The P-cycling genes encoding phytase, polyphosphate kinase (*ppk*), and exopolyphosphatase (*ppx*) also decreased in response to fire (Figure S5).

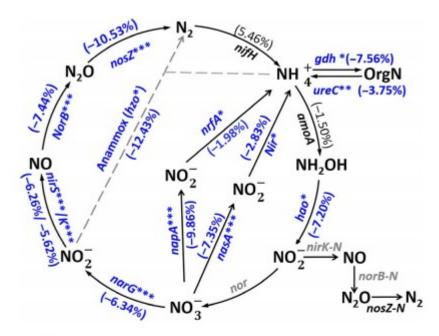


FIGURE 3 Percent changes in relative abundances of N-cycling genes induced by fire, calculated as: $100 \times ((\text{mean value in burned samples/mean value in unburned samples) - 1})$. Average signal intensities of the genes in blue were significantly decreased by fire. Average signal intensities of the genes in black were not significantly altered by fire. Genes in gray were not targeted by GeoChip. Asterisks indicate significant differences: *p < .05; **p < .01; ***p < .005. p Values were adjusted by the Benjamini-Hochberg method using sequentially modified Bonferroni correction

3.3 Influence of fire on soil and vegetation variables

After 9 months postfire, aboveground plant biomass (+25.8%; p = .034) and belowground biomass increased (+24.6%; p = .080) but litter mass decreased (-86.6%; p < .001; Table S7). Soil temperature also increased (+1°C; p < .001) (Table S7). Soil **NO1** decreased from 346 to 189 mg/L (p= .029), and soil **NH4** decreased from 834 to 389 mg/L (p = .034; Table S7). Soil CO₂ efflux significantly increased in the burned plots (+37.1%; p< .001; Table S7). Other soil variables such as soil moisture and pH remained unchanged by fire (Table S7).

3.4 Drivers of changes in soil functioning and bacterial communities

In the unburned sites, soil CO₂ efflux was correlated with root biomass (β = .436; p = .003) and to a similar extent with bacterial community composition (β = .421; p = .006; Figure 4a). In contrast, soil CO₂ efflux in burned sites was only and strongly correlated with root biomass (β = .936; p

= .044; Figure 4b). In these burned sites, bacterial community composition was related to above ground plant biomass (β = .205; p = .011) and soil moisture (β = .171; p = .043), though soil pH (β = 0.610; p < .001) had stronger effects on microbial community (Figure 4b).

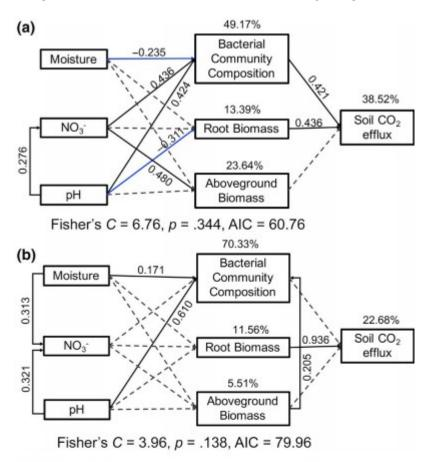


FIGURE 4 Structural equation models using soil variables, bacterial community composition, and above- and belowground plant biomass as predictors of soil CO₂ efflux rate for (a) unburned and (b) burned plots. Solid lines represent significant paths (p < .05, piecewise SEM), and dashed lines represent insignificant paths (p > .05, piecewise SEM). Blue arrows represent negative paths, and black arrows represent positive paths. NO₃, soil nitrate concentration; bacterial community composition, the first principal components (PCo1) of the principal coordinate analysis of soil bacterial community. Overall fit of piecewise SEM was evaluated using Shipley's test of d-separation, with Fisher's *C* statistics (if p > .05, then no paths are missing, and the model is a good fit) and Akaike information criterion (AIC). For each variable, the percentage of the variance explained by the model is indicated next to the box corresponding to this variable

4 DISCUSSION

Fire significantly altered the taxonomic composition of the bacterial community. The change could be predicted by cohesion metrics revealing the existence of 'keystone' taxa, which exert disproportionate influence on community composition through strong biotic interactions (Herren & McMahon, 2018). Biotic interactions can include metabolite exchanges among taxa, which enhance self-reinforcing modules within microbial communities that can stabilize community composition (Levy & Borenstein, 2013). More particularly, stronger negative cohesion was related to lower levels of compositional change in the burned sites (Table S5). Those strong negative cohesion values represented the negative feedback loops formed by biotic interactions among taxa, which had an important role in stabilizing community composition and mitigating the effects of fire. Similar results were reported for other environmental disturbances (Coyte, Schluter, & Foster, 2015; Konopka, Lindemann, & Fredrickson, 2015). This is also consistent with recent studies reporting that negative interactions among taxa, such as competition and predation, prevail in microbial communities (Herren & McMahon, 2018). For instance, a previous study focusing on bacterial strains isolated from a rainwater pool showed that negative interactions accounted for a great majority of pairwise taxa interactions, owing to potential resource competition among microbes (Foster & Bell, 2012). Since microbial diversity is typically high, investing in positive interactions often specific to a few other species could bring little evolutionary benefit, which may explain the dominance of negative interactions (Foster & Bell, 2012).

Higher BNTI values in burned sites indicated more phylogenetically clustered bacterial assemblages than expected by chance and suggested that fire increased the relative influence of deterministic environmental filtering for shaping bacterial communities (Yang et al., 2017). This result leads us to propose an explanation to the observed decreased microbial functional potential, especially those related to C degradation and N cycling. As fire stimulated above- and belowground plant growth, plant-bacterial competition for soil inorganic N might be enhanced, possibly imposing higher deterministic environmental filtering on bacterial communities. This would explain the higher β NTI values and is consistent with previous works on microbial assemblages in salt marsh, desert, agricultural fields, aguatic, and forest ecosystems (Caruso et al., 2011; Dini-Andreote, Stegen, van Elsas, & Salles, 2015; Mendes, Kuramae, Navarrete, van Veen, & Tsai, 2014; Wang et al., 2013; Yang et al., 2017). In particular, Jurburg et al. (2017) reported that a heat disturbance imposed a strong selective pressure on the community composition of active soil bacteria. In this case, phylogenetic turnover patterns indicated that the community experienced stronger deterministic selection during recovery after heat shock. Overall, significantly increased BNTI values suggested higher deterministic environmental filtering on soil bacterial communities following fire and provided an insight into the mechanisms structuring community composition.

In sharp contrast to higher above- and belowground plant biomass in response to fire (Table S7), most of the microbial genes related to C degradation were significantly decreased (Figure 2). Among all the 16,326 Cdegradation genes detected in our study, 1.9% were archaeal genes, 14.7% were fungal genes, and 83.3% were bacterial genes. Archaeal, fungal, and bacterial C degradation genes were affected by fire to similar extent, approximately one-third of each category being significantly changed. Fire largely consumed the standing dead plant biomass, which likely explains that litter mass was reduced by 86.6% in burned plots (Table S7). In the unburned plots, litter mass was probably not only comprised of dead biomass produced in the 9 month period since fire but also from a longer time frame. Therefore, it is likely that the decrease in microbial C degradation genes in burned plots was driven by a strong decrease in both fresh and old aboveground plant material inputs to soil. Consistently, there was significant decrease in the relative abundance of the amyX and *glucoamylase* genes associated with the degradation of labile C in burned plots. The reduced access to labile C by microbial communities could be aggravated by the formation of severely or partly charred plant necromass (i.e., charcoal) by fire, which effectively absorbs soil organic C, especially plant root exudates (MacKenzie & DeLuca, 2006). Charcoal has a polycyclic aromatic structure that makes it chemically and biologically stable (Hart et al., 2005). However, we also observed decreases in the abundances of genes related to the degradation of chemically recalcitrant C, that is, chitin and lignin (Figure 2). Several mechanisms could offer explanations. First, absorbed soil organic C can block charcoal pores, preventing degradation of the charcoal surface by microbial enzymes as well as desorption of charcoal components into the solution (Zimmerman, Gao, & Ahn, 2011). Consistently, grass charcoal showed a negative priming effect in soil with low organic matter, reducing C mineralization rates (Zimmerman et al., 2011). Second, charred C is more resistant to degradation owing to the formation of mineralorganic aggregates (Czimczik, Preston, Schmidt, & Schulze, 2003; Jastrow, Amonette, & Bailey, 2006). Third, charcoal contains many toxic substances, such as dioxins, furans, phenols, and ethylene that reduce microbial activities, allowing charred C to reside in soil for a long time (Zimmerman et al., 2011).

However, we observed an increase in soil CO_2 efflux by 37% (Table S7), which was similar to the observation after the 2003 fire at the JRGCE during the second and third growing seasons postfire (Niboyet et al., 2011). Postfire increases in soil CO_2 efflux ranging from 10% to 33% were observed in many grassland systems (Knapp, Conard, & Blair, 1998; Munoz-Rojas, Lewandrowski, Erickson, Dixon, & Merritt, 2016; Xu & Wan, 2008). In our grassland, this effect was attributed to increased plant root biomass (Figure 4b), consistent with previous studies indicating that plants mediated the increased CO_2 efflux postfire in grassland ecosystems (Strong et al., 2017; Xu & Wan, 2008). This could be attributed to reduced early season shading by litter removal, and to a fertilization effect as litter combustion increased N and P inputs to soil (Henry, Chiariello, Vitousek, Mooney, & Field, 2006). Increased respiration rates from the increased root biomass and higher soil temperatures in the burned plots could also contribute to this plant-mediated mechanism (Strong et al., 2017). Alternatively, increased CO₂ efflux can be attributed to increased soil moisture (Knapp et al., 1998; Munoz-Rojas et al., 2016; Xu & Wan, 2008), though it could be more important in the short than medium and long terms. In contrast, when soil moisture was limited during the warm growing season, Vargas et al. (2012) also found that soil CO₂ efflux rates in an arid grasslands decreased by nearly 70% in 2-year postfire.

Bacterial community composition, as represented by the first principal component of bacterial community, was not significantly correlated with changes in soil respiration in burned sites (Figure 4b), reflecting a decreased microbial C degradation potential (Figure 2). In contrast, soil bacterial community composition was significantly correlated with plant aboveground biomass in burned sites (Figure 4b). Similarly, a previous study found that plant aboveground biomass and the flux of C assimilated to roots drove both microbial community composition and soil respiration (Litton, Ryan, Knight, & Stahl, 2003). The apparent lack of stimulated degradation of older soil C by microbial community, as shown by decreased soil C-degradation potential (Figure 2), suggests that there is a negative feedback to stabilize recalcitrant C post fire.

Fire is a strong controller of soil mineral N availability and plant community in semiarid grassland ecosystems. At the JRGCE, the 2003 fire increased soil NH 1

NHJ concentration (Docherty et al., 2011) but decreased the N:P ratio of plant tissue (Henry et al., 2006) in the first growing season postfire. At the

second year after the 2003 fire, there was a significant decrease in soil NH4 concentration, as well as a decreasing trend of gross N-mineralization rates (Niboyet et al., 2011). We found that the 2011 fire significantly decreased

both soil **NH1** and **NO3** concentrations (Table S7). Due to the low microbial activity and removal of aboveground plants, leaching likely occurred during the rainfalls post fire, leading to a substantial loss of inorganic N. Turner, Blair, Schartz, and Neel (1997) showed that fire reduced soil net N-mineralization rates. In contrast, total plant production 9 months after the 2003 fire also increased in the burned plots supplied with nitrate (Henry et al., 2006), while 33 months after the 2003 fire, aboveground and belowground plant biomasses were indistinguishable between the unburned and burned plots (Docherty et al., 2011). Both aboveground and belowground plant biomasses were increased by fire (Table S7). Therefore, the stimulatory effects of fire on plant biomass, possibly through the elimination of detrital shading and increase in soil temperature (Table S7), can offset the negative effects derived from reduced N supply. Our results suggest that postfire controls of soil N cycling and plant biomass may

operate independently, leading to a large decoupling between an increased plant growth and decreased N cycling and availability in burned grasslands (Reich et al., 2001; Turner et al., 1997).

Many microbial genes related to N cycling were decreased in response to fire, which was likely due to the substantial decrease in litter biomass (from 166 to 22 g/m²) and might also explain the reduced soil net N-mineralization rate often observed postfire (Reich et al., 2001; Turner et al., 1997). Consistent with decreased soil mineralization rates in burned northern forest ecosystems (Smithwick, Turner, Mack, & Chapin, 2005), we found that *ureC* —which is related to ammonification—was decreased (Figure 3). Although the pyrolysis of organic matter and the deposition of N in ash may have led

to a short-lived pulse of soil **NHA** post fire (Smithwick et al., 2005), microbial genes related to N cycling tended to decrease in the longer term. For example, the relative abundances of genes associated with denitrification (e.g., *nirS* and *nosZ*) and dissimilatory nitrite reductase decreased steadily throughout several years postfire (Cobo-Diaz et al., 2015; Liu et al., 2013), which was attributed to reduced soil moisture and the availability of C and N substrates (Liu et al., 2013; Smithwick et al., 2005). However, almost 3 years after the 2003 fire disturbance, soil N₂O efflux and denitrifying enzyme activity remained higher in our burned plots (Niboyet et al., 2011). This inconsistency might be caused by different sampling time post fire disturbance.

Although fire did not change the abundance of *amoA* gene associated with nitrification, the abundance of *hao* gene—also associated with nitrification— was significantly decreased by 7.2% (Figure 3), which was concomitant with

lower soil NH4 concentration (Table S7). Several mechanisms might contribute to those results. First, increased soil temperatures could stimulate

NH to volatilize into atmosphere (Romanyà, Casals, & Vallejo, 2001). Indeed, fire caused a loss of 10–40 kg N ha⁻¹ year⁻¹ across a forest-grassland continuum by volatilization (Reich et al., 2001). Second, nitrification may be inhibited by charcoal (Turner, Smithwick, Metzger, Tinker, & Romme, 2007). Third, soil P could affect the competition between nitrifiers and other soil organisms. Although we did not measure the concentration of available P in soil, the significant decrease in P-cycling genes in relative abundance (Figure S5) suggested a decreased microbial potential for P cycling. Fourth, there might be an increased competition for soil N between plants and microbes, including nitrifiers, thus leading to lower nitrification rates (Figures 3 and 4).

Our findings highlight how fire affects microbial communities and soil biogeochemical cycling potential 9 months postfire, reflecting the recovery of the ecosystem during the first growing season post fire. First, our results add to growing evidence from multiple grassland ecosystems that fire increases growing season soil CO_2 efflux, suggesting that altered fire regimes

could affect grassland C-turnover rates and increase greenhouse gas emissions from grasslands to atmosphere. As the grasslands in our study are used to frequent fires (Docherty et al., 2011), the plant community is likely to be highly resilient to infrequent, high-intensity fires by developing adaptive plant traits to fire regimes (Keeley & Brennan, 2012; Keeley, Pausas, Rundel, Bond, & Bradstock, 2011). This might contribute to higher postfire soil CO₂ efflux than that in grasslands that are not well adapted to frequent fire regimes (Knapp et al., 1998). Second, we demonstrate that negative biotic interactions and deterministic filtering have a key role regarding fire effects on the taxonomic composition of the bacterial community. Third, our study shows that the influence of fire on soil microorganisms and plants induces a decoupling between increased plant growth both above- and belowground, and decreased soil N-cycling potential and availability. Therefore, fire might exacerbate the competition for soil N between plants and soil microorganisms, then altering the competitive balance between them. Fire-induced N limitation in this grassland could also constrain the responses of plant and soil microorganisms to other global change factors, such as elevated CO₂, warming, and precipitation.

ACKNOWLEDGEMENTS

The authors wish to thank staffs of the Jasper Ridge Global Change Experiment for site preserving and sampling assistance. This study was funded by grants from the US Department of Energy, the US NSF (DEB-0092642/0445324), the National Natural Science Foundation of China (41430856, 41877048, and 41825016), the Strategic Priority Research Program of the Chinese Academy of Sciences (XDB15010102), the Packard Foundation, the Morgan Family Foundation, and the French CNRS/INSU-EC2CO Program (project INTERACT).

REFERENCES

Ajwa, H. A., Dell, C. J., & Rice, C. W. (1999). Changes in enzyme activities and microbial biomass of tallgrass prairie soil as related to burning and nitrogen fertilization. *Soil Biology and Biochemistry*, 31(5), 769–777. https://doi.org/10.1016/S0038-0717(98)00177-1

Andersson, M., Michelsen, A., Jensen, M., & Kjøller, A. (2004). Tropical savannah woodland: Effects of experimental fire on soil microorganisms and soil emissions of carbon dioxide. *Soil Biology and Biochemistry*, 36(5), 849–858. https://doi.org/10.1016/j.soilbio.2004.01.015

Bowman, D. M. J. S., Balch, J. K., Artaxo, P., Bond, W. J., Carlson, J. M., Cochrane, M. A., ... Pyne, S. J. (2009). Fire in the earth system. *Science*, 324(5926), 481–484. https://doi.org/10.1126/science.1163886

Caruso, T., Chan, Y., Lacap, D. C., Lau, M. C., McKay, C. P., & Pointing, S. B. (2011). Stochastic and deterministic processes interact in the assembly of desert microbial communities on a global scale. *The ISME Journal*, 5(9), 1406–1413. https://doi.org/10.1038/ismej.2011.21

Cobo-Diaz, J. F., Fernandez-Gonzalez, A. J., Villadas, P. J., Robles, A. B., Toro, N., & Fernandez-Lopez, M. (2015). Metagenomic assessment of the potential microbial nitrogen pathways in the rhizosphere of a mediterranean forest after a wildfire. *Microbial Ecology*, 69(4), 895–904. https://doi.org/10.1007/s00248-015-0586-7

Coyte, K. Z., Schluter, J., & Foster, K. R. (2015). The ecology of the microbiome: Networks, competition, and stability. *Science*, 350(6261), 663–666. https://doi.org/10.1126/science.aad2602

Czimczik, C. I., Preston, C. M., Schmidt, M. W. I., & Schulze, E.-D. (2003). How surface fire in Siberian Scots pine forests affects soil organic carbon in the forest floor: Stocks, molecular structure, and conversion to black carbon (charcoal). *Global Biogeochemical Cycles*, 17(1). https://doi.org/10.1029/2002GB001956

Dickie, I. A. (2010). Insidious effects of sequencing errors on perceived diversity in molecular surveys. *New Phytologist*, 188(4), 916–918. https://doi.org/10.1111/j.1469-8137.2010.03473.x

Dini-Andreote, F., Stegen, J. C., van Elsas, J. D., & Salles, J. F. (2015). Disentangling mechanisms that mediate the balance between stochastic and deterministic processes in microbial succession. *Proceedings of the National Academy of Sciences of the United States of America*, 112(11), E1326-1332. https://doi.org/10.1073/pnas.1414261112

Docherty, K. M., Balser, T. C., Bohannan, B. J. M., & Gutknecht, J. L. M. (2011). Soil microbial responses to fire and interacting global change factors in a California annual grassland. *Biogeochemistry*, 109(1–3), 63–83. https://doi.org/10.1007/s10533-011-9654-3

Edgar, R. C. (2010). Search and clustering orders of magnitude faster than BLAST. *Bioinformatics*, 26(19), 2460–2461. https://doi.org/10.1093/bioinformatics/btq461

Edgar, R. C., Haas, B. J., Clemente, J. C., Quince, C., & Knight, R. (2011). UCHIME improves sensitivity and speed of chimera detection. *Bioinformatics*, 27(16), 2194–2200. https://doi.org/10.1093/bioinformatics/btr381

Foster, K. R., & Bell, T. (2012). Competition, not cooperation, dominates interactions among culturable microbial species. *Current Biology*, 22(19), 1845–1850. https://doi.org/10.1016/j.cub.2012.08.005

Fried, J. S., Torn, M. S., & Mills, E. (2004). The impact of climate change on wildfire severity: A regional forecast for northern California. *Climatic Change*, 64(1), 169–191. https://doi.org/10.1023/B:CLIM.0000024667.89579.ed

Gutknecht, J. L. M., Henry, H. A. L., & Balser, T. C. (2010). Inter-annual variation in soil extra-cellular enzyme activity in response to simulated global change and fire disturbance. *Pedobiologia*, 53(5), 283–293. https://doi.org/10.1016/j.pedobi.2010.02.001 Hart, S. C., DeLuca, T. H., Newman, G. S., MacKenzie, M. D., & Boyle, S. I. (2005). Post-fire vegetative dynamics as drivers of microbial community structure and function in forest soils. *Forest Ecology and Management*, 220(1–3), 166–184. https://doi.org/10.1016/j.foreco.2005.08.012

Henry, H. A. L., Chiariello, N. R., Vitousek, P. M., Mooney, H. A., & Field, C. B. (2006). Interactive effects of fire, elevated carbon dioxide, nitrogen deposition, and precipitation on a California annual grassland. *Ecosystems*, 9(7), 1066–1075. https://doi.org/10.1007/s10021-005-0077-7

Henry, H. A. L., Juarez, J. D., Field, C. B., & Vitousek, P. M. (2005). Interactive effects of elevated CO₂, N deposition and climate change on extracellular enzyme activity and soil density fractionation in a California annual grassland. *Global Change Biology*, 11(10), 1808–1815. https://doi.org/10.1111/j.1365-2486.2005.001007.x

Herren, C. M., & McMahon, K. D. (2018). Keystone taxa predict compositional change in microbial communities. *Environmental Microbiology*, 20(6), 2207–2217. https://doi.org/10.1111/1462-2920.14257

Jastrow, J. D., Amonette, J. E., & Bailey, V. L. (2006). Mechanisms controlling soil carbon turnover and their potential application for enhancing carbon sequestration. *Climatic Change*, 80(1–2), 5–23. https://doi.org/10.1007/s10584-006-9178-3

Jing, X., Sanders, N. J., Shi, Y. U., Chu, H., Classen, A. T., Zhao, K. E., ... He, J.-S. (2015). The links between ecosystem multifunctionality and above- and belowground biodiversity are mediated by climate. *Nature Communications*, 6, 8159. https://doi.org/10.1038/ncomms9159

Jurburg, S. D., Nunes, I., Stegen, J. C., Le Roux, X., Priemé, A., Sørensen, S. J., & Salles, J. F. (2017). Autogenic succession and deterministic recovery following disturbance in soil bacterial communities. *Scientific Reports*, 7(1), 45691. https://doi.org/10.1038/srep45691

Keeley, J. E., & Brennan, T. J. (2012). Fire-driven alien invasion in a fireadapted ecosystem. *Oecologia*, 169(4), 1043–1052. https://doi.org/10.1007/ s00442-012-2253-8

Keeley, J. E., Pausas, J. G., Rundel, P. W., Bond, W. J., & Bradstock, R. A. (2011). Fire as an evolutionary pressure shaping plant traits. *Trends in Plant Science*, 16(8), 406–411. https://doi.org/10.1016/j.tplants.2011.04.002

Knapp, A. K., Conard, S. L., & Blair, J. M. (1998). Determinants of soil CO₂ flux from a sub-humid grassland: Effect of fire and fire history. *Ecological Applications*, 8(3), 760–770. https://doi.org/10.2307/2641264

Konopka, A., Lindemann, S., & Fredrickson, J. (2015). Dynamics in microbial communities: Unraveling mechanisms to identify principles. *The ISME Journal*, 9(7), 1488–1495. https://doi.org/10.1038/ismej.2014.251

Levy, R., & Borenstein, E. (2013). Metabolic modeling of species interaction in the human microbiome elucidates community-level assembly rules. *Proceedings of the National Academy of Sciences of the United States of America*, 110(31), 12804–12809. https://doi.org/10.1073/pnas.1300926110

Litton, C. M., Ryan, M. G., Knight, D. H., & Stahl, P. D. (2003). Soil-surface carbon dioxide efflux and microbial biomass in relation to tree density 13 years after a stand replacing fire in a lodgepole pine ecosystem. *Global Change Biology*, 9(5), 680– 696. https://doi.org/10.1046/j.1365-2486.2003.00626.x

Liu, S., Wang, F., Xue, K., Sun, B. O., Zhang, Y., He, Z., ... Yang, Y. (2015). The interactive effects of soil transplant into colder regions and cropping on soil microbiology and biogeochemistry. *Environmental Microbiology*, 17(3), 566–576. https://doi.org/10.1111/1462-2920.12398

Liu, X., Chen, C. R., Wang, W. J., Hughes, J. M., Lewis, T., Hou, E. Q., & Shen, J. (2013). Soil environmental factors rather than denitrification gene abundance control N₂O fluxes in a wet sclerophyll forest with different burning frequency. *Soil Biology and Biochemistry*, 57, 292– 300. https://doi.org/10.1016/j.soilbio.2012.10.009

MacKenzie, M. D., & DeLuca, T. H. (2006). Charcoal and shrubs modify soil processes in ponderosa pine forests of western Montana. *Plant and Soil*, 287(1–2), 257–266. https://doi.org/10.1007/s11104-006-9074-7

Magoc, T., & Salzberg, S. L. (2011). FLASH: Fast length adjustment of short reads to improve genome assemblies. *Bioinformatics*, 27(21), 2957–2963. https://doi.org/10.1093/bioinformatics/btr507

Mendes, L. W., Kuramae, E. E., Navarrete, A. A., van Veen, J. A., & Tsai, S. M. (2014). Taxonomical and functional microbial community selection in soybean rhizosphere. *The ISME Journal*, 8(8), 1577–1587. https://doi.org/10.1038/ismej.2014.17

Munoz-Rojas, M., Lewandrowski, W., Erickson, T. E., Dixon, K. W., & Merritt, D. J. (2016). Soil respiration dynamics in fire affected semi-arid ecosystems: Effects of vegetation type and environmental factors. *Science of the Total Environment*, 572, 1385–1394.

https://doi.org/10.1016/j.scitotenv.2016.02.086

Neary, D. G., Klopatek, C. C., DeBano, L. F., & Ffolliott, P. F. (1999). Fire effects on belowground sustainability: A review and synthesis. *Forest Ecology and Management*, 122(1), 51–71. https://doi.org/10.1016/S0378-1127(99)00032-8

Niboyet, A., Brown, J. R., Dijkstra, P., Blankinship, J. C., Leadley, P. W., Le Roux, X., ... Hungate, B. A. (2011). Global change could amplify fire effects on soil greenhouse gas emissions. *PLoS ONE*, 6(6), e20105. https://doi.org/10.1371/journal.pone.0020105 Pickett, S. T., White, P. S., & Brokaw, N. V. (1985). *The ecology of natural disturbance and patch dynamics*. Orlando, FL: Academic Press.

Reich, P. B., Hobbie, S. E., Lee, T., Ellsworth, D. S., West, J. B., Tilman, D., ... Trost, J. (2006). Nitrogen limitation constrains sustainability of ecosystem response to CO₂. *Nature*, 440(7086), 922– 925. https://doi.org/10.1038/nature04486

Reich, P. B., Peterson, D. W., Wedin, D. A., & Wrage, K. (2001). Fire and vegetation effects on productivity and nitrogen cycling across a forest-grassland continuum. *Ecology*, 82(6), 1703–1719. https://doi.org/10.2307/2679812

Romanyà, J., Casals, P., & Vallejo, V. R. (2001). Short-term effects of fire on soil nitrogen availability in Mediterranean grasslands and shrublands growing in old fields. *Forest Ecology and Management*, 147(1), 39–53. https://doi.org/10.1016/S0378-1127(00)00433-3

Serça, D., Delmas, R., Le Roux, X., Parsons, D. A. B., Scholes, M. C., Abbadie, L., ... Labroue, L. (1998). Comparison of nitrogen monoxide emissions from several African tropical ecosystems and influence of season and fire. *Global Biogeochemical Cycles*, 12(4), 637–651. https://doi.org/10.1029/98GB02737

Smithwick, E. A. H., Turner, M. G., Mack, M. C., & Chapin, F. S. (2005). Postfire soil N cycling in northern conifer forests affected by severe, standreplacing wildfires. *Ecosystems*, 8(2), 163–181. https://doi.org/10.1007/s10021-004-0097-8

Stegen, J. C., Lin, X., Fredrickson, J. K., Chen, X., Kennedy, D. W., Murray, C. J., ... Konopka, A. (2013). Quantifying community assembly processes and identifying features that impose them. *The ISME Journal*, 7(11), 2069–2079. https://doi.org/10.1038/ismej.2013.93

Strong, A. L., Johnson, T. P., Chiariello, N. R., & Field, C. B. (2017). Experimental fire increases soil carbon dioxide efflux in a grassland longterm multifactor global change experiment. *Global Change Biology*, 23, 1975–1987. https://doi.org/10.1111/gcb.13525

Sullivan, B. W., Kolb, T. E., Hart, S. C., Kaye, J. P., Hungate, B. A., Dore, S., & Montes-Helu, M. (2010). Wildfire reduces carbon dioxide efflux and increases methane uptake in ponderosa pine forest soils of the southwestern USA. *Biogeochemistry*, 104(1–3), 251–265. https://doi.org/10.1007/s10533-010-9499-1

Taş, N., Prestat, E., McFarland, J. W., Wickland, K. P., Knight, R., Berhe, A. A., ... Jansson, J. K. (2014). Impact of fire on active layer and permafrost microbial communities and metagenomes in an upland Alaskan boreal forest. *The ISME Journal*, 8(9), 1904–1919. https://doi.org/10.1038/ismej.2014.36

Turner, C. L., Blair, J. M., Schartz, R. J., & Neel, J. C. (1997). Soil N and plant responses to fire, topography, and supplemental N in tallgrass prairie.

Ecology, 78(6), 1832–1843. https://doi.org/10.1890/0012-9658(1997)078[1832:SNAPRT]2.0.CO;2

Turner, M. G., Smithwick, E. A., Metzger, K. L., Tinker, D. B., & Romme, W. H. (2007). Inorganic nitrogen availability after severe stand-replacing fire in the Greater Yellowstone ecosystem. *Proceedings of the National Academy of Sciences of the United States of America*, 104(12), 4782–4789. https://doi.org/10.1073/pnas.0700180104

Vargas, R., Collins, S. L., Thomey, M. L., Johnson, J. E., Brown, R. F., Natvig, D. O., & Friggens, M. T. (2012). Precipitation variability and fire influence the temporal dynamics of soil CO_2 efflux in an arid grassland. *Global Change Biology*, 18(4), 1401–1411. https://doi.org/10.1111/j.1365-2486.2011.02628.x

Waldrop, M. P., & Harden, J. W. (2008). Interactive effects of wildfire and permafrost on microbial communities and soil processes in an Alaskan black spruce forest. *Global Change Biology*, 14(11), 2591–2602. https://doi.org/10.1111/j.1365-2486.2008.01661.x

Wang, J., Shen, J. I., Wu, Y., Tu, C., Soininen, J., Stegen, J. C., ... Zhang, E. (2013). Phylogenetic beta diversity in bacterial assemblages across ecosystems: Deterministic versus stochastic processes. *The ISME Journal*, 7(7), 1310–1321. https://doi.org/10.1038/ismej.2013.30

Weiss, S., Xu, Z. Z., Peddada, S., Amir, A., Bittinger, K., Gonzalez, A., ... Knight, R. (2017). Normalization and microbial differential abundance strategies depend upon data characteristics. *Microbiome*, 5(1), 27. https://doi.org/10.1186/s40168-017-0237-y

Westerling, A. L., Hidalgo, H. G., Cayan, D. R., & Swetnam, T. W. (2006). Warming and earlier spring increase western US forest wildfire activity. *Science*, 313(5789), 940–943. https://doi.org/10.1126/science.1128834

Xu, W., & Wan, S. (2008). Water- and plant-mediated responses of soil respiration to topography, fire, and nitrogen fertilization in a semiarid grassland in northern China. *Soil Biology and Biochemistry*, 40(3), 679–687. https://doi.org/10.1016/j.soilbio.2007.10.003

Yang, S., Zhang, Y., Cong, J., Wang, M., Zhao, M., Lu, H., ... Yang, Y. (2017). Variations of soil microbial community structures beneath broadleaved forest trees in temperate and subtropical climate zones. *Frontiers in Microbiology*, 8, 200. https://doi.org/10.3389/fmicb.2017.00200

Yang, Y., Wu, L., Lin, Q., Yuan, M., Xu, D., Yu, H., ... Zhou, J. (2013). Responses of the functional structure of soil microbial community to livestock grazing in the Tibetan alpine grassland. *Global Change Biology*, 19(2), 637–648. https://doi.org/10.1111/gcb.12065

Yeager, C. M., Northup, D. E., Grow, C. C., Barns, S. M., & Kuske, C. R. (2005). Changes in nitrogen-fixing and ammonia-oxidizing bacterial communities in soil of a mixed conifer forest after wildfire. *Applied and Environmental* *Microbiology*, 71(5), 2713–2722. https://doi.org/10.1128/AEM.71.5.2713-2722.2005

Zelezniak, A., Andrejev, S., Ponomarova, O., Mende, D. R., Bork, P., & Patil, K. R. (2015). Metabolic dependencies drive species co-occurrence in diverse microbial communities. *Proceedings of the National Academy of Sciences of the United States of America*, 112(20), 6449–6454. https://doi.org/10.1073/pnas.1421834112

Zhou, J., Bruns, M. A., & Tiedje, J. M. (1996). DNA recovery from soils of diverse composition. *Applied and Environmental Microbiology*, 62(2), 316–322.

Zimmerman, A. R., Gao, B., & Ahn, M.-Y. (2011). Positive and negative carbon mineralization priming effects among a variety of biochar-amended soils. *Soil Biology and Biochemistry*, 43(6), 1169–1179. https://doi.org/10.1016/j.soilbio.2011.02.005