UCLA UCLA Previously Published Works

Title

Is hypertension associated with job strain? A meta-analysis of observational studies

Permalink

https://escholarship.org/uc/item/6r20h056

Journal

Occupational and Environmental Medicine, 71(3)

ISSN 1351-0711

1351-0/11

Authors

Babu, Giridhara R Jotheeswaran, AT Mahapatra, Tanmay <u>et al.</u>

Publication Date

2014-03-01

DOI

10.1136/oemed-2013-101396

Peer reviewed

Is hypertension associated with job strain? A meta-analysis of observational studies

Giridhara R Babu,^{1,2} AT Jotheeswaran,³ Tanmay Mahapatra,² Sanchita Mahapatra,² Ananth Kumar SR,¹ Roger Detels,² Neil Pearce⁴

ABSTRACT

► Additional material is published online only. To view please visit the journal online (http://dx.doi.org/10.1136/ oemed-2013-101396).

¹Department of Epidemiology, Public Health Foundation of India, IIPH-H, Bangalore, Karnataka, India ²Department of Epidemiology, University of California Los Angeles, Los Angeles, California, USA Centre for Global Mental Health, Institute of Psychiatry, King's College London, London, UK ⁴Department of Epidemiology and Biostatistics, The London School of Hygiene & Tropical Medicine, London, UK

Correspondence to

Dr Giridhara R Babu, Department of Epidemiology, Public Health Foundation of India, IIPH-H, Bangalore Campus, SIHFW Premises (beside the leprosy hospital), 1st Cross, Magadi Road, Bangalore, Karnataka 560023, India;

giridhar@iiphh.org

Received 29 January 2013 Revised 9 August 2013 Accepted 12 August 2013 Published Online First 24 September 2013



▶ http://dx.doi.org/10.1136/ oemed-2013-101877

To cite: Babu GR, Jotheeswaran AT, Mahapatra T, *et al. Occup Environ Med* 2014;**71**: 220–227. Job strain results from a combination of high workload and few decision-making opportunities in the workplace. There is inconsistent evidence regarding the association between job strain and hypertension, and methodological shortcomings preclude firm conclusions. Thus, a meta-analysis of observational studies on hypertension among occupational groups was conducted to determine whether job strain was associated with hypertension. In January 2012, we carried out a comprehensive, topic-specific electronic literature search of the Ovid MEDLINE, EMBASE and PsycholNFO databases complemented by individual help from noncommunicable disease experts. Experimental/ interventional studies and studies on personality disorders were excluded. Nine of 894 identified studies met the eligibility criteria and were included in the metaanalysis. The pooled OR of the nine studies was 1.3 (95% CI 1.14 to 1.48; p<0.001), of case-control studies 3.17 (95% CI 1.79 to 5.60; p<0.001) and of cohort studies 1.24 (95% CI 1.09 to 1.41; p<0.001), all of which indicated statistically significant positive associations between job strain and hypertension. In a subgroup analysis, cohort studies of good methodological quality showed significant associations between job strain and hypertension, while those of poor methodological quality showed no association or subgroup differences. We conclude that despite methodological differences, case-control and cohort studies of good methodological quality showed positive associations between hypertension and job strain.

INTRODUCTION

In 2010, cardiovascular and circulatory disorders accounted for 11.8% of the total disability adjusted life years (DALYs) lost worldwide, with ischaemic heart disease (5.2%), haemorrhagic stroke (2.5%), ischaemic stroke (1.6%) and hypertensive heart disease (0.6%) being the most common conditions. Hypertensive heart disease accounted for 15.3 million DALYs lost (3.8%) and 8.7 million deaths (13.5%) in 2010.¹ The global prevalence of hypertension is currently increasing and is projected to affect over 500 million people by 2025.² As blood pressure-related diseases have caused the deaths of over 50 million people, have affected many more and have cost billions of dollars in healthcare,³ reducing the incidence and prevalence of hypertension-related adverse outcomes is a major public health challenge.⁴

There is strong evidence that modest reductions in hypertension significantly reduce the risk of developing non-communicable diseases such as stroke.⁵ However, the role of psychosocial and environmental risk factors and their associations with hypertension are still unclear, as the findings from observational studies are largely inconsistent.⁶ Based on the available literature, it is evident that among working populations, potential biological, psychological, social and environmental contributors are likely to affect the pathogenesis of hypertension.⁷ Earlier reviews investigated the association between psychological stress and hypertension, but the direction and magnitude of the association was not specifically established.⁸

A previous review of the association between job strain and coronary heart disease (CHD) reported a mild positive association, with job strain slightly increasing the risk of coronary diseases by 3.4% in the general population.¹⁰ The authors inferred that the impact of job strain on CHD is lower than that of other established risk factors such as smoking, abdominal obesity and physical inactivity. However, it appears that job strain does not directly result in CHD and affects CHD only by initiating hypertension.¹¹ It is therefore important to determine whether job strain results in hypertension and how this further impacts on the occurrence of CHD. Earlier reviews did not specifically evaluate the role of job strain in the occurrence of hypertension as they included stress factors at home and other places in addition to working environments. Also, earlier reviews included a mix of population-based and workplace-based studies.

It is important to examine this plausible association, and to investigate the role of workplace job strain in the aetiology of hypertension. Therefore, we systematically reviewed studies on hypertension among working populations, synthesised the evidence and performed a meta-analysis to investigate whether hypertension is associated with job strain. We considered it important to examine this issue as job strain is a modifiable risk factor and amenable to proactive public health interventions.

METHODS

The objective of our study was to estimate the association between job strain and hypertension among adults in occupational settings. A comprehensive meta-analysis was conducted with a predefined protocol developed by the authors for search strategies, inclusion and exclusion criteria, data extraction, study quality rating criteria, evidence summary and analysis.

Criteria for study inclusion

Individual studies and previous reviews were assessed. Cohort and case-control studies were included, but cross-sectional studies were excluded since they are particularly susceptible to biases such as the healthy worker effect and reverse causation.¹² Only studies published in English and conducted among occupational workforces were included. We also restricted the analysis to studies where: (a) hypertension (blood pressure >140/90) (Stage-1 and stage-2 hypertension according to the seventh report of the Joint National committee, JNC 7)¹³ was either reported as a preexisting condition by the study participants or was diagnosed by a healthcare worker; (b) documentation of job strain was an integral part of the study; and (c) participants were at least 18 years of age. In addition, case-control studies must have compared participants with hypertension with control individuals without hypertension. Further, we excluded studies that measured coping or other strategies for adapting to any type of stress and studies enrolling participants with psychiatric diagnoses. We also excluded papers that involved only physical stress, chemical factors and factors implicated in psychosocial occupational strain. Intervention studies were excluded as all measured transient reductions in BP in experimental settings and not decreases in BP in patients with essential hypertension.

Search strategy

We defined job strain as 'the combination of high job demands and low job decision latitude that may lead to negative physical health outcomes such as hypertension and cardiovascular disease (CVD)'. Similar definitions have been adopted in developing models for job strain.^{14 15}

We conducted a complete search of the Ovid MEDLINE, EMBASE and PsychoINFO databases for all papers published between 1908 and 20 January 2012 using MeSH ('Medical Subjects Headings') terms (see box 1). MeSH is the controlled vocabulary thesaurus developed by the National Library of Medicine and consists of sets of terms and aids to narrow searches to the intended topics.¹⁶ We also screened papers in the public health database maintained by CAB Direct at the biomedical library of the University of California Los Angeles. CAB Direct is a public health database emphasising international

Box 1 Search terms

- Hypertension/ or exp hypertension, malignant/ or exp hypertension, renal/ or exp hypertension, renovascular/ or exp hypertensive retinopathy/ or exp masked hypertension/ or exp white coat hypertension/
- 2. exp Stress, Psychological/
- Occupational diseases/ or exp sleep disorders, circadian rhythm/
- 4. exp Occupational Exposure/ or exp Job Satisfaction/ or exp Burnout, Professional/ or exp Employment/
- 5. exp Prevalence/
- 6. exp Incidence/
- 7. exp Cross-Sectional Studies/
- 8. exp Cohort Studies/
- 9. Combination of the options of search terms 5 or 6 or 7 or 8 above
- 10. Combination of the options of search terms 2 or 3 or 4 above
- 11. Combination of the options of search terms 1,9 and 10 above
- 12. Limit 11 to 'review articles'

health issues and contains the Global Health Current File (1973 to present) and the Global Health Archive (1908–1973), in addition to records from the British Bureau of Hygiene and Tropical Diseases up to 1983.¹⁷

Data collection and analysis

The review process consisted of four stages.

Stage 1: identification of studies for inclusion

The first two authors independently assessed abstracts retrieved from electronic databases, references and studies identified through personal contact with relevant experts.

Stage 2: selection of relevant studies

Studies found to be relevant in stage 1 were independently assessed against the inclusion criteria. Disagreements between the first two authors were resolved by consulting a third author.

Stage 3: quality assessment

The criteria for assessing the quality of papers included: (a) the appropriateness of the study design; (b) the adequacy of the sample size; (c) documentation of the occupations as well as the characteristics of participants; and (d) the accuracy of the instruments used for measuring job strain and BP. Specific attention was paid to the methods for controlling for confounding, minimising selection bias, reducing reporting errors and minimising measurement errors.

Two authors (GRB and AJT) independently checked the fulltext reports for eligibility and then extracted and tabulated all relevant data. Disagreements were resolved by consensus between all authors. If there was more than one report on the same study, that with the information specific to job strain and ambulatory hypertension in occupational settings was included.

Stage 4: data extraction and synthesis of results

Our initial search of the electronic databases retrieved 1014 studies (see figure 1). As a first step, we included papers with a title and abstract fulfilling the inclusion criteria. We also included 20 papers based on consultation with experts and the authors of earlier systematic reviews. We cross-checked with other databases and earlier reviews to identify additional papers. We then downloaded the full texts of the papers for review and extracted the following information: first author, year, country, study setting (such as study design employed), inclusion criteria, whether job strain was measured or not and the measuring instruments used, and the cut-off points for hypertension. Further, we assessed the quality of the studies using the Preferred Reporting Items for Systematic Reviews and Meta-Analysis (PRISMA)¹⁸ guidelines. These guidelines are intended to help authors report a wide array of systematic reviews to assess the benefits and harms of healthcare interventions, and focus on ways in which authors can ensure the transparent and complete reporting of systematic reviews and meta-analyses.¹⁸

Statistical analysis

We obtained a summary estimate by combining estimates from all included studies. 9 19 20

The meta-analysis was performed using RevMan V.5 and STATA V.11.²¹ A double-entry procedure was employed. Data were initially entered and analysed using the Cochrane Collaboration's Review Manager software V.5 for Windows (Cochrane Collaboration, Oxford, England), and subsequently entered into a spreadsheet and re-analysed using the 'metan'

Review

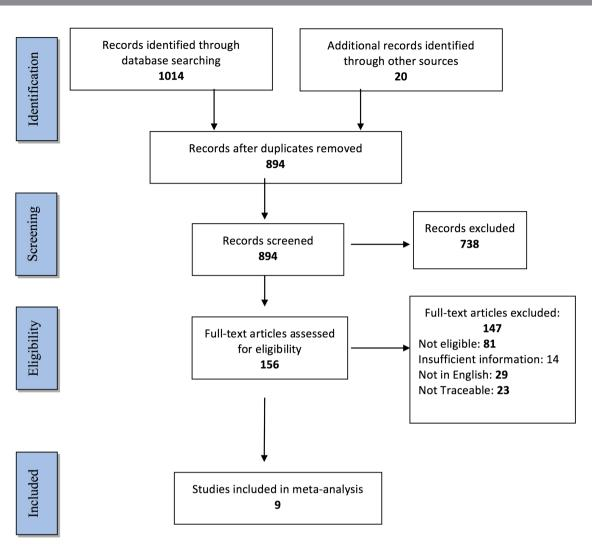


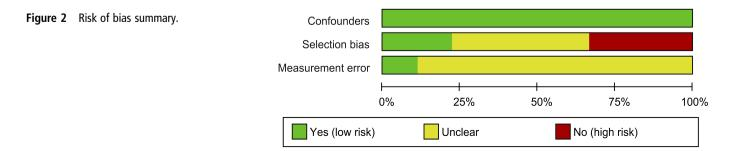
Figure 1 Preferred Reporting Items for Systematic Reviews and Meta-Analysis (PRISMA) study flow diagram.

command of STATA V.11 for Mac (STATA, College Station, Texas, USA).²¹ Outputs were cross-checked for internal consistency.

ORs reported in selected studies were pooled using generic inverse variance for overall estimates. All procedures conformed to the guidelines for the meta-analysis of observational studies in epidemiology.²² We used RevMan for developing flow charts, assessing the methodological quality of studies and calculating unadjusted ORs with 95% CIs, using a random effects model for all analyses.¹² Small-study bias and publication bias were assessed with funnel plot analysis (see figure 2). The OR for each individual study was calculated from the data cell values of the corresponding study. The pooled OR was calculated using

the individual unadjusted ORs of each study within each subgroup of case–control and cohort studies. Hence, the pooled OR was also unadjusted. We measured heterogeneity using the I² statistic, which describes the percentage of total variation across studies that is due to heterogeneity rather than chance.²³ I² can be readily calculated from basic results obtained from a typical meta-analysis as I²=100%×(Q–df)/Q, where Q is Cochran's heterogeneity statistic and df is degrees of freedom. An advantage of I² is that it does not depend on the number of studies included in the meta-analysis.²⁴

In order to minimise heterogeneity within the case-control and cohort study subgroups, the included reviews were divided into those with higher and with lower methodological quality



based on: (a) study characteristics such as study setting, study design, sample size and inclusion criteria; (b) the methods used to measure job strain and hypertension; and (c) minimising bias due to confounding, selection bias and measurement error. Each of these parameters was assigned a score of 2, giving a maximum score of 20 (See-appendix 1). Studies with a score above 15 were considered to have higher methodological quality and studies with score equal to or less than 15 were considered to have lower methodological quality. Subsequently, the association between job strain and hypertension was measured using pooled ORs within the groups with higher and lower methodological quality for both case–control and cohort studies.

RESULTS

Search results

The initial search identified 1014 studies. We cross-checked for earlier systematic reviews, and included additional studies which were not identified through our initial search. After checking for duplicates, we assessed 894 studies and excluded 738 of these as not relevant. Thus, 156 of 894 were included for full text review and 147 of these were then excluded from the meta-analysis (see figure 1). Among the 147 excluded papers, 29 were written in languages other than English and 23 were not traceable due to accessibility issues. After careful review, we rejected another 95 papers: 14 had insufficient information and 81 were not eligible. The ineligible studies were rejected for the following reasons: (a) the occupational group was not defined in 18 studies; (b) BP reactivity was defined as a physiological response to stimuli being measured instead of a direct measurement in 15 studies: (c) 10 studies either targeted an intervention or were carried out in a clinical setting; (d) 10 studies were editorials or reviews; (e) job strain was not the exposure of interest in eight studies; (f) hypertension was not an outcome six studies; (g) it was difficult to interpret the measure of association used for outcome in five studies; (h) there was no mention of psychosocial stress in two studies; (i) job strain was not directly assessed in two studies; (j) two studies involved coping; and (k) one study was written in a language other than English. Seven papers were excluded for more than one reason. We also considered another seven papers for qualitative review but could not include them because they lacked estimates that could be used in the meta-analysis.^{25–30} Finally, nine studies satisfying the review criteria were included in the meta-analysis.

Characteristics of included studies

Three case–control^{31–33} and six cohort studies were included in the meta-analysis.^{34–39} The participants ranged from 15 to 65 years of age. Karasek's job strain questionnaire was used in two case–control studies and one cohort study^{31 32 34} (see table 1).

Methodological quality of included studies

All included studies reported information on confounding factors. Selection bias was discussed in three studies.^{37–39} All studies mentioned the possibility of measurement error, but only one study discussed it in detail (see online supplementary appendix 1 and figure 2 for details).³¹

The funnel plot depicting publication bias had an inverted funnel shape with studies of higher precision relatively closer to the pooled OR, indicating that publication bias was minimal (see online supplementary appendix 2).

Overall combined effect of job strain on BP

The pooled estimate from all studies showed a statistically significant association between job strain and hypertension (OR

1.3; 95% CI 1.14 to 1.48) (see figure 3). The pooled estimate from case-control studies showed a positive association between hypertension and job strain (OR 3.17: 95% CI 1.79 to 5.60) (see figure 4). The heterogeneity around this estimate (I^2 statistic) was 0%, indicating low variability among the included casecontrol studies (see figure 4). The pooled OR from cohort studies was 1.24 (95% CI 1.09 to 1.41). However, we observed considerable heterogeneity among the estimates of cohort studies, with the I^2 statistic being 80% (see figure 3). The observed heterogeneity was further explored in subgroup analysis and heterogeneity was reduced to zero ($I^2=0\%$, p=0.15) among studies with good methodological quality while the association between hypertension and job strain still remained (I² for good methodological quality was 0% compared to 86% for poor quality studies) (see figure 5). Among the cohort studies, a positive association was seen only among studies with good methodological quality (OR 1.49; 95% CI 1.25 to 1.77) (see online supplementary appendix 3).

DISCUSSION

Measurement of exposure and outcome

Many theoretical models and concepts have been developed in job strain research, but the dominant model during the last few decades has been the job demand and control model of Karasek and Theorell.¹⁷ This model is based on two dimensions: job demands and job control or decision latitude. The authors in one included paper mentioned that "decision latitude is determined to a great extent by the content of work in the occupation, whereas the demands and social support to a greater extent reflect local work site conditions and individual perception".⁴⁰ This model assesses job strain from the perspective of worker perceptions of the environment. The validity, operationalisation and understanding of the theoretical conceptual framework of this model have been tested and validated across several occupations and regions.⁴¹

We observed statistically significant associations between job strain and hypertension for both case–control studies and cohort studies. Since heterogeneity was high for the cohort studies, subgroup analysis was performed taking methodological quality into account; we observed a statistically significant increased risk of hypertension among participants identified as experiencing job strain in the cohort studies with good methodological quality, and heterogeneity was reduced to 0% in this analysis.

The discrepancy between the various pooled estimates may be explained as follows. First, several different constructs and operationalised definitions of job strain are described in the literature.⁴² An exhaustive but not exclusive list of such constructs would include Karasek and Theorell's model combining job demands and control,⁴³ the Occupational Stress Index (OSI)⁴⁴ integrating several paradigms of stress-related cardiovascular dysfunction, Hockey's construct of 'resources' or total burden on the human operator,⁴⁵ the 'Effort-Distress Model' of Folkow,⁴⁶ Job Content Questionnaire (JCQ) paradigms,⁴⁷ Demand-Control Questionnaire (DCQ) constructs,⁴⁸ the Work Organisation Matrix (WOM) for imputing job title averages of job characteristics to study subjects⁴⁹ and the effort-reward imbalance (ERI) model of work stress.⁵⁰

Second, BP measurements were heterogeneous, with several studies relying on readings in the clinic,⁵¹ on point estimates of BP alone⁵² or only on ambulatory BP^{29 53} while several other studies considered change in BP over time as the main outcome.

Third, there was heterogeneity among the studied populations. Most of the studies included occupational groups with

Table 1 Characteristics of included studies

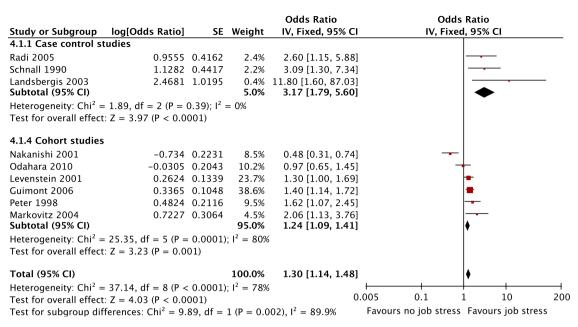
No.	Author	Year	Participants characteristics			Study characteristics				Measurements		Methodological quality of study			
			Age, years	Sex	Occupation	Setting	Study design	Sample size	Inclusion criteria	Exposure	Outcome	Adjusting confounders	Selection bias	Measurement error	Response rate
1	Odahara <i>et al³⁸</i>	2010	42.9 ±6.76	Male only	Employees at Hitachi health care centre	Workplace	Cohort	815	Workers attending the Hitachi health centre	Work hours, over-time worked	LOPS protocol	Age, BP, FBS, HbA1c, total cholesterol, HDL, smoking, alcohol, TG, other diseases	No	Mentioned and discussed	53.12%
2	Guimont <i>et al³⁴</i>	2006	18–65	Male and female	Public organisation in Quebec city	Workplace	Cohort	8395	White-collar workers working over 20 h	Karasek's job strain	Hypertension: mean BP	Social support at work, age (<45 vs >45), highest education, BMI, living with child, no. of years in organisation	Mentioned and discussed	Mentioned and discussed	75%
3	Markovitz <i>et al³⁶</i>	2004	18–30	Male and female	Worker recruited from eight US states	Workplace	Cohort	5115	Participants in the CARDIA study between 18 and 30 years of age	Job Content Questionnaire	3 recordings after 5 min rest	Age, BMI, alcohol, baseline SBP, follow-up of family history of BP, smoking, examination site	Mentioned and discussed	Mentioned and discussed	62.56%
4	Levenstein <i>et al³⁵</i>	2001	Adult age group*	Male and female	Population-based study	Alameda County	Cohort	2357	Random sample of Alamade County subjects	Psychological and low work status	Treated hypertension	Race, age, gender, BMI, smoking, exercise, medical care	Discussed	Discussed	85%
5	Nakanishi <i>et al³⁷</i>	2001	35–54	Male only	Japanese white collar workers	T Corporation	Cohort	2309	Participants in annual health examination for all employees	Job level, working hours	Mean arterial BP, WHO criteria	Age, occupation, position, working hours, BMI, alcohol, smoking, breakfast, fruit, vegetables, salt intake, sleep hours, BMI slope	Not discussed	Discussed	100%
6	Peter <i>et al³⁹</i>	1998	19–70	Male and female	Employees of 40 companies	Workplace	Cohort	5720	Different companies in Stockholm	Effort–reward imbalance	2 recordings 1 min apart	Age, smoking, BMI, exercise, cholesterol, fibrinogen, SES	Not discussed	Mentioned and discussed	84.60%
7	Radi ³²	2005	41.5 male 43.5 female	Male and female	25 754 workers	Nested within the IHPAF study	Nested case– control, age matched	609	Stress assessed before hypertension	Karasek job strain	Standardised BP measures, automatic BP, OMRON instrument	Age, occupation category, emotional level, sports, smoking, education, marital status	Discussed (healthy worker effect)	Discussed	Not rated
8	Landsbergis ³¹	2003	30–60	Male	Various departments	Several occupations	Case– control	264: 88 cases; 176 controls	Several departments	Karasek job strain	Average of 2 or 3 readings	Race, education, smoking, type A behaviour, exercise, 24 h urine sodium, work site	Excellent	Good discussion	Not rated
9	Schnall <i>et al</i> ³³	1990	30–60	Male	Working men in 7 locations in New York	Several occupations	Case– control	215: 128 cases; 87 controls	Employed men without CHD	Job Content Questionnaire	Ambulatory BP	Race, education, smoking, type A behaviour, exercise, 24 h urine sodium, work site	Discussed	Discussed	Not rated

*Not mentioned in the article. BMI, body mass index; BP, blood pressure; CHD, coronary heart disease; FBS, fasting blood sugar; HDL, high density lipoprotein; LOPS protocol, Laboratory of Physical Science protocol; SBP, systolic blood pressure; SES, socioeconomic status; TG, triglycerides.

224

Babu GR, et al. Occup Environ Med 2014;71:220-227. doi:10.1136/oemed-2013-101396

Review





varying exposure to high levels of job strain. For example, information technology professionals are expected to experience high levels of job strain but were less studied.⁵⁴ Earlier reviews have detailed the role of anxiety, anger control, social support and psychosocial stress in hypertension.⁸ However, the findings of these reviews remain inconclusive.^{9 19 20} Our review included four studies which were also reviewed in an earlier report.⁹ In contrast with earlier reviews, the inclusion criterion in our study was job strain as the exposure of interest. Furthermore, the use of heterogeneous job strain instruments has complicated assessment of the stress-hypertension association in work settings. Despite several theories for elucidating this mechanism, there is very little research on contextually relevant stress factors and individual perception of job strain in different workforces. Compared to earlier reviews, we conducted our analyses using a different method by considering cohort and case-control studies separately in the analysis.⁹ ¹⁹ ²⁰

A previous review also supports a positive association between job strain and ambulatory BP. The study involved quantitative meta-analysis of 23 cross-sectional studies and systematic review of three cross-sectional studies of cumulative exposures to job strain, one case–control study and one longitudinal study. The authors found that associations were stronger in men compared to women and in populations with limited occupational variance compared to broadly based populations.⁵⁵ The positive associations found in both the cohort and casecontrol studies have two important implications. First, this result strengthens the evidence that job strain is an important risk factor for hypertension and thereby an important distal determinant of CHD. Second, the meta-analysis provides guidance towards exploring better exposure and outcome assessment to examine whether job strain influences hypertension. Studies have found associations between job strain and certain biomarkers such as IgA, amylase and cortisol in saliva, and C-reactive protein in blood.⁵⁶

Hypertension is a strong and consistent risk factor in the aetiology of CHD, stroke, transient ischaemic attack and congestive heart failure, and carries a three to fourfold higher risk compared to normal BP.⁵⁷ Due to the role of hypertension in premature CHD, this higher risk may result in increased morbidity and mortality.^{1 58} The results from an earlier review indicate that job strain may not have a direct role in increasing CHD.¹⁰ The evidence from our meta-analysis indicates that job strain might only have an indirect effect on CHD through hypertension. Although this indirect association warrants further examination, we suggest job strain should be considered as having a role in CHD. Further investigation of biomarkers such as IgA, amylase and cortisol in saliva, and C-reactive protein should be carried out to elucidate the precise mediation mechanism.⁵⁶ More research is needed to confirm the correlation between

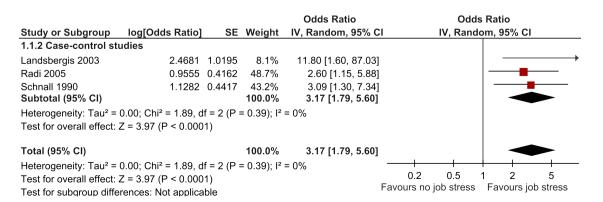


Figure 4 Association between hypertension and job strain: meta-analysis of case-control studies.



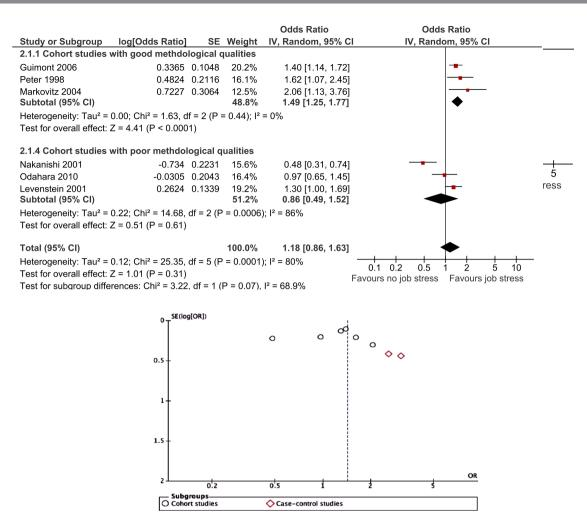


Figure 5 Subgroup analysis: Cohort studies with better methodological quality vs. poor methodological quality.

these biomarkers and job strain to minimise measurement errors arising out of variations in exposure assessment methods.

The strength of this paper is that it is a systematic review. However, because it is based on non-randomised observational studies, it does not provide decisive causal inferences. Also, we tried to obtain information on additional studies from authors, but this was not always possible as the studies were published in other languages. We also could not run meta-regression as this requires a minimum of 10 studies for each study level variable.⁵⁹ Given that less than 10 studies were included in this review, analysis by potential effect measure modifiers such as gender or sex, or grouping them by methodological quality and by study design (cohort/case–control), results in relatively small numbers of studies and/or participants. Hence, we were unable to assess heterogeneity.

Conclusion

We detected an association between job strain and hypertension and its direction and magnitude. This emphasises the need to pursue research on job strain and other stress factors which increase morbidity among working populations. The size of the working population, the relatively high prevalence of stress and the increased number of participants in new economic classes all support the need to examine the health profiles of working professionals.⁶⁰ Our study has found that job strain and hypertension were positively associated in studies judged to have better methodological quality, which depended heavily on the methods of exposure and outcome ascertainment. This indicates that it might be useful to develop consensus among researchers on assessments for job exposure and health outcomes across nations and industries, after rigorous evaluation of the validity of several instruments to obtain clear scientific guidance for improving health outcomes among occupational groups.

Contributors GRB was involved in the conception and design, data extraction. data tabulation, help with analysis, maintenance of all the papers, interpretation of data, drafting the article and revising it critically for important intellectual content and final approval of the version to be published. AJT was involved in the conception and design, data extraction, data tabulation, did the analysis, interpretation of data, reviewing the article and revising it critically for important intellectual content and final approval of the version to be published.TM was involved as third author for reference in terms of divergent opinions, revising the content each time for critical and important intellectual content and final approval of the version to be published. SM was involved in help with analysis and interpretation of data, revising it critically for important intellectual content and final approval of the version to be published. AK was involved with checking the references, revising the content each time for critical and important intellectual content and final approval of the version to be published. RD was involved in guidance towards conception and design, revising it critically for important intellectual content and final approval of the version to be published. NP was involved in guidance towards revising it critically for important intellectual content and final approval of the version to be published.

Funding The study was supported through the NIH/Fogarty International Center, Fogarty International Research and Training Program (grant number D43 TW000013). The Public Health Foundation of India provided a partial grant.

Competing interests None.

Provenance and peer review Not commissioned; externally peer reviewed.

REFERENCES

- Murray CJ, Vos T, Lozano R, et al. Disability-adjusted life years (DALYs) for 291 diseases and injuries in 21 regions, 1990–2010: a systematic analysis for the Global Burden of Disease Study 2010. Lancet 2013;380:2197–223.
- Murray CJL, Lopez AD. *The global burden of disease*. Geneva: WHO, 1996:270.
 MacMahon S, Alderman MH, Lindholm LH, *et al*. Blood-pressure-related disease is a global health priority. *J Hypertens* 2008;26:2071.
- Ibrahim MM, Damasceno A. Hypertension in developing countries. Lancet 2012;380:611–19.
- 5 Beaglehole R, Bonita R, Horton R, et al. Priority actions for the non-communicable disease crisis. Lancet 2011;377:1438–47.
- 6 Ezzati M, Lopez AD. Estimates of global mortality attributable to smoking in 2000. Lancet 2003;362:847–52.
- 7 Spruill T. Chronic psychosocial stress and hypertension. *Curr Hypertens Rep* 2010;12:10–16.
- 8 Rutledge T, Hogan BE. A quantitative review of prospective evidence linking psychological factors with hypertension development. *Psychosom Med* 2002;64:758–66.
- 9 Sparrenberger F, Cichelero F, Ascoli A, et al. Does psychosocial stress cause hypertension? A systematic review of observational studies. J Hum Hypertens 2008;23:12–19.
- 10 Kivimäkii M, Nyberg ST, Batty GD, et al. Job strain as a risk factor for coronary heart disease: a collaborative meta-analysis of individual participant data. Lancet 2012;380:1491–7.
- 11 McEwen BS. Allostasis and allostatic load: implications for neuropsychopharmacology. *Neuropsychopharmacology* 2000;22:108–24.
- 12 Cochrane Collaboration. Review Manager (RevMan) Version 5.0. Copenhagen: The Nordic Cochrane Centre, The Cochrane Collaboration [Computer programme]. 2008.
- 13 Chobanian AV, Bakris GL, Black HR, et al. Seventh report of the Joint National Committee on Prevention, Detection, Evaluation, and Treatment of High Blood Pressures. Hypertension 2003;42:1206–52.
- 14 Karasek R, Theorell T. Healthy work. New York: Basic Books, 1990.
- 15 Siegrist J. Adverse health effects of high-effort/low-reward conditions. J Occup Health Psychol 1996;1:27–41.
- 16 Lipscomb CE. Medical subject headings (MeSH). Bull Med Libr Assoc 2000;88:265.
- 17 Health CAaG. Global health database. Los Angeles, 2012 [cited 20 January 2012].
- Moher D, Liberati A, Tetzlaff J, et al. Preferred reporting items for systematic reviews and meta-analyses: the PRISMA statement. Ann Intern Med 2009;151:264–9.
- 19 Backé E-M, Seidler A, Latza U, et al. The role of psychosocial stress at work for the development of cardiovascular diseases: a systematic review. Int Arch Occup Environ Health 2012;85:67–79.
- 20 Rosenthal T, Alter A. Occupational stress and hypertension. J Am Soc Hypertens 2012;6:2–22.
- 21 Stata S. Release 11. Statistical Software. 2009.
- 22 Greenland S. Quantitative methods in the review of epidemiologic literature. *Epidemiol Rev* 1987;9:1–30.
- 23 Higgins JP, Thompson SG. Quantifying heterogeneity in a meta-analysis. Stat Med 2002;21:1539–58.
- 24 Harris R, Bradburn M, Deeks J, *et al.* metan: fixed- and random-effects meta-analysis. *Stata J* 2008;8:3–28.
- 25 Frommer MS, Edye BV, Mandryk JA, et al. Systolic blood pressure in relation to occupation and perceived work stress. Scand J Work Environ Health 1986;12:476–85.
- 26 Light KC, Turner JR, Hinderliter AL. Job strain and ambulatory work blood pressure in healthy young men and women. *Hypertension* 1992;20:214–18.
- 27 Schnall PL, Landsbergis PA, Pieper CF, et al. The impact of anticipation of job loss on psychological distress and worksite blood pressure. Am J Ind Med 1992;21:417–32.
- 28 Theorell T, Ahlberg-Hulten G, Jodko M, et al. Influence of job strain and emotion on blood pressure in female hospital personnel during workhours. Scand J Work Environ Health 1993;19:313–18.
- 29 Theorell T, De Faire U, Johnson J, et al. Job strain and ambulatory blood pressure profiles. Scand J Work Environ Health 1991;17:380–5.
- 30 Tobe SW, Kiss A, Szalai JP, et al. Impact of job and marital strain on ambulatory blood pressure: results from the double exposure study. Am J Hypertens 2005;18:1046–51.
- 31 Landsbergis P. Lower socioeconomic status among men in relation to the association between job strain and blood pressure. Scand J Work Environ Health 2003;29:206–15.
- 32 Radi S. Job constraints and arterial hypertension: different effects in men and women: the IHPAF II case control study. *Occup Environ Med* 2005;62:711–17.
- 33 Schnall PL, Pieper C, Schwartz JE, et al. The relationship between 'job strain,' workplace diastolic blood pressure, and left ventricular mass index. JAMA 1990;263:1929–35.

- 34 Guimont C, Brisson C, Dagenais GR, *et al.* Effects of job strain on blood pressure: a prospective study of male and female white-collar workers. *Am J Public Health* 2006;96:1436–43.
- 35 Levenstein S, Smith MW, Kaplan GA. Psychosocial predictors of hypertension in men and women. Arch Intern Med 2001;161:1341–6.
- 36 Markovitz J, Matthews K, Whooley M, et al. Increases in job strain are associated with incident hypertension in the CARDIA study. Ann Behav Med 2004;28: 4–9
- 37 Nakanishi N, Yoshida H, Nagano K, et al. Long working hours and risk for hypertension in Japanese male white collar workers. J Epidemiol Community Health 2001;55:316–22.
- 38 Odahara T, Irokawa M, Karasawa H, *et al*. Detection of exaggerated blood pressure response using laboratory of physical science protocol and risk of future hypertension. *J Occup Health* 2010;52:278–86.
- 39 Peter R, Alfredsson L, Hammar N, et al. High effort, low reward, and cardiovascular risk factors in employed Swedish men and women: baseline results from the WOLF Study. J Epidemiol Community Health 1998;52:540–7.
- 40 Theorell TR, Karasek RA. Current issues relating to psychosocial job strain and cardiovascular disease research. *J Occup Health Psychol* 1996;1:9–26.
- 41 de Jonge J, van Breukelen GJP, Landeweerd JA, *et al.* Comparing group and individual level assessments of job characteristics in testing the job demand-control model: a multilevel approach. *Hum Relations* 1999;52:95–122.
- 42 Belkic K. The forebrain: central stress mechanisms and cardiovascular responses. Occupational Medicine, State of the Art Reviews. Vol. 15, No.1, Jan–Mar 2000, Philadelphia, Hanley & Belfus Inc, 109–15.
- 43 Karasek R, Theorell T. *Healthy work: stress, productivity, and the reconstruction of working life.* Basic Books, 1994.
- 44 Belkic K, Savić Č, Theorell T, et al. Work stressors and cardiovascular risk assessment for clinical practice. Part I. National Institute for Psychosocial Factors and Health, Section for Stress Research, 1995.
- 45 Robert G, Hockey J. Compensatory control in the regulation of human performance under stress and high workload: a cognitive-energetical framework. *Biol Psychol* 1997;45(1–3):73–93.
- 46 Folkow B, Schmidt T, Uvnås-Moberg K, et al. Stress, health and the social environment: James P. Henry's ethologic approach to medicine, reflected by recent research in animals and man: in memory of a great 20th century physiologist. Blackwell Science, 1997.
- 47 Karasek R, Brisson C, Kawakami N, et al. The Job Content Questionnaire (JCQ): an instrument for internationally comparative assessments of psychosocial job characteristics. J Occup Health Psychol 1998;3:322–55.
- 48 Theorell T, Tsutsumi A, Hallquist J, et al. Decision latitude, job strain, and myocardial infarction: a study of working men in Stockholm. The SHEEP Study Group. Stockholm Heart Epidemiology Program. Am J Public Health 1998;88:382–8.
- 49 Hammar N, Alfredsson L, Johnson JV. Job strain, social support at work, and incidence of myocardial infarction. *Occup Environ Med* 1998;55:548–53.
- 50 Siegrist J, Peter R, Junge A, *et al*. Low status control, high effort at work and ischemic heart disease: prospective evidence from blue-collar men. *Soc Sci Med* 1990;31:1127–34.
- 51 Ugljesic M, Belkic K, Boskovic S, *et al*. Increased arterial blood pressure during work and risk profile among high-stress occupations: Journalists and city mass transit drivers. *Kardiologija* 1992;13:150–4.
- 52 Smirk F. Casual and basal blood pressures: their relationship to the supplemental pressure with a note on statistical implications. *Br Heart J* 1944;6:176.
- 53 Schnall PL, Schwartz JE, Landsbergis PA, et al. A longitudinal study of job strain and ambulatory blood pressure: results from a three-year follow-up. Psychosom Med 1998;60:697–706.
- 54 Steyaert J, Gould N. Social work and the changing face of the digital divide. Br J Soc Work 2009;39:740–53.
- 55 Landsbergis PA, Dobson M, Koutsouras G, et al. Job strain and ambulatory blood pressure: a meta-analysis and systematic review. Am J Public Health 2013;103: e61–71.
- 56 Emeny R, Lacruz M-E, Baumert J, *et al.* Job strain associated CRP is mediated by leisure time physical activity: results from the MONICA/KORA study. *Brain Behav Immun* 2012;26:1077–84.
- 57 Kannel WB. Hypertension as a risk factor for cardiac events-epidemiologic results of long-term studies. J Cardiovasc Pharmacol 1993;21:S27–37.
- 58 Gu Q, Burt VL, Paulose-Ram R, et al. High blood pressure and cardiovascular disease mortality risk among US adults: the third National Health and Nutrition Examination Survey mortality follow-up study. Ann Epidemiol 2008;18:302.
- 59 Higgins JP, Green S, Collaboration C. *Cochrane handbook for systematic reviews of interventions*. Wiley Online Library, 2008.
- 60 Babu GR, Detels R. Prioritizing social actions and involving community for prevention of the non-communicable diseases. *Internet J Epidemiol* 2011;9.



Is hypertension associated with job strain? A meta-analysis of observational studies

Giridhara R Babu, AT Jotheeswaran, Tanmay Mahapatra, Sanchita Mahapatra, Ananth Kumar, SR, Roger Detels and Neil Pearce

Occup Environ Med 2014 71: 220-227 originally published online September 24, 2013 doi: 10.1136/oemed-2013-101396

Updated information and services can be found at: http://oem.bmj.com/content/71/3/220

These include:

Supplementary Material	Supplementary material can be found at: http://oem.bmj.com/content/suppl/2013/09/24/oemed-2013-101396.D C1
References	This article cites 49 articles, 10 of which you can access for free at: http://oem.bmj.com/content/71/3/220#BIBL
Email alerting service	Receive free email alerts when new articles cite this article. Sign up in the box at the top right corner of the online article.

ErrataAn erratum has been published regarding this article. Please see next page or: /content/71/4/304.full.pdf

Notes

To request permissions go to: http://group.bmj.com/group/rights-licensing/permissions

To order reprints go to: http://journals.bmj.com/cgi/reprintform

To subscribe to BMJ go to: http://group.bmj.com/subscribe/

Correction

Authors have noted that the correct pooled OR of the nine studies was incorrect. The corrected sentence in Abstract is as follows:

"The pooled OR of the nine studies was 1.29 (95% CI 1.14 to 1.47; p<0.001), of casecontrol studies 2.88 (95% CI 1.63 to 5.09; p<0.001) and of cohort studies 1.24 (95% CI 1.09 to 1.41; p<0.001), all of which indicated statistically significant positive associations between job strain and hypertension."

Also the pooled estimate from all studies in Results section under "Overall combined effect of job strain on hypertension" should be as follows "The pooled estimate from all studies showed a statistically significant association between job strain and hypertension (OR 1.29; 95% CI 1.14 to 1.47) (see figure 3). The pooled estimate from case–control studies showed a positive association between hypertension and job strain (OR 2.88; 95% CI 1.63 to 5.09) (see figure 4)." Authors have supplied a modified figure 3, 4 and 5 as the result (See online supplementary 1, 2 and 3.)

Finally, the year of study number 8, Landsbergis *et al*, in table 1 should be 1994 instead of 2003. Similarly, the year of publication in the paper by Landsbergis should be 1994 instead of 2003. (see modified online Appendix 1).

Occup Environ Med 2014;71:304. doi:10.1136/oemed-2013-101396corr1