UCLA

Census Snapshots

Title

Rhode Island Census Snapshot: 2010

Permalink

https://escholarship.org/uc/item/6z33n393

Authors

Gates, Gary J. Cooke, Abigail M.

Publication Date

2011-09-01

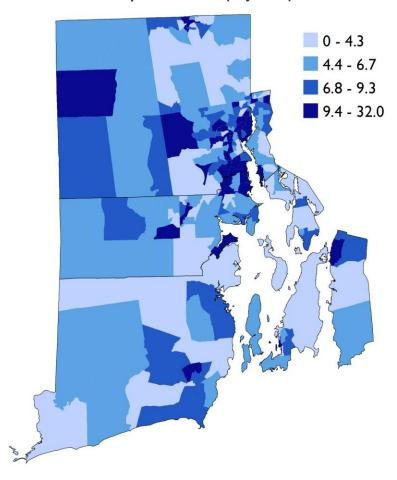


Rhode Island Census Snapshot: 2010

Same-sex couples	2,785	Same-sex couples per 1,000 households	6.7
Husband/wife	592	Same-sex "husband/wife" couples per 1,000 "husband/wife" couples	3.2
Unmarried partner	2,193	Same-sex "unmarried partner" couples per 1,000 "unmarried partner" couples	73.4

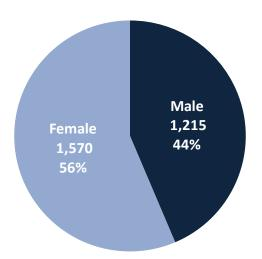
Same-sex couples per 1,000 households

by Census tract (adjusted)

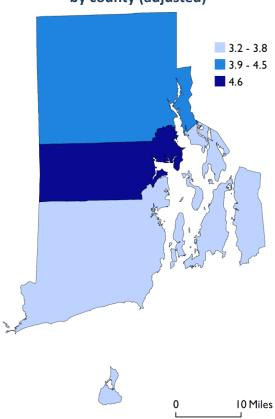




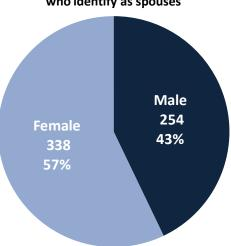
All Same-sex Couples



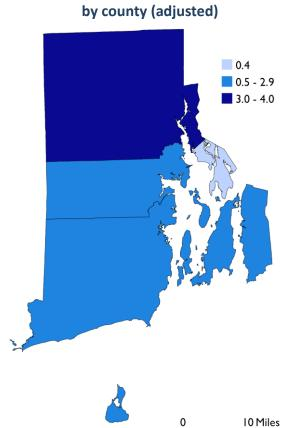
Same-sex female couples per 1,000 households by county (adjusted)



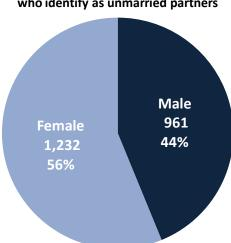
Same-sex couples who identify as spouses



Same-sex male couples per 1,000 households

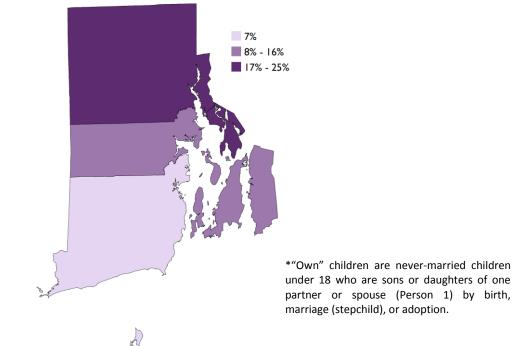


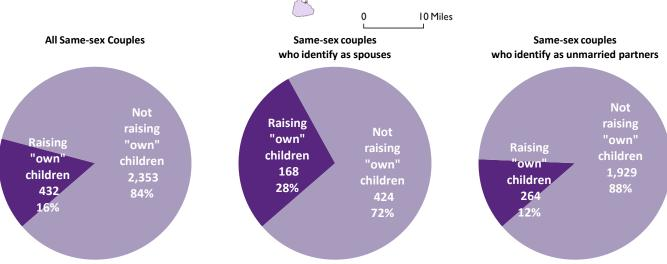
Same-sex couples who identify as unmarried partners



Percent of same-sex couples raising "own" children*

by county (adjusted)





Data and methodology

Data are compiled using the US Census Bureau's state-level preferred estimates for same-sex couples found here. Same-sex couples are identified in households where Person 1 describes his or her relationship with another adult of the same sex as either a "husband/wife" or "unmarried partner". The Census Bureau preferred estimates adjust original Census tabulations reported in the Census 2010 SF-1, PCT15 to account for the likelihood that a small portion of different-sex couples miscode the sex of a spouse or partner and are incorrectly counted as a same-sex couple.

Adjusted data

The Census Bureau only released preferred estimates for states. County, city, and tract data used in this report are adjusted by the authors and do not represent official Census Bureau tabulations. Like the Census Bureau preferred estimates, the adjustment procedure accounts for the likelihood that a small portion of different-sex couples miscode the sex of a spouse or partner and are incorrectly counted as a same-sex couple.

Undercount

The adjusted figures do not take into account the possibility that some same-sex couples may not be counted in Census tabulations due to concerns about confidentiality or because neither partner was Person 1 in the household.

Go here for a complete description of the adjustment procedure.

Counties with 50+ same-sex couples ranked by same-sex couples per 1,000 households

State rank	US rank among 1,142 counties with 50+ same-sex couples	County	Same-sex couples (adjusted)	Same-sex couples per 1,000 households (adjusted)	Same-sex male couples (adjusted)	Same-sex female couples (adjusted)	% Raising "own" children among same-sex couples (adjusted)
Idilk		,	, , ,	, , ,	. , ,		, , ,
1	92	Providence	1881	7.78	961	920	17%
2	182	Kent	425	6.19	111	313	14%
3	360	Newport	173	4.95	62	110	12%
4	412	Washington	231	4.69	51	180	7%
5	610	Bristol	76	3.97	9	67	25%

Cities with 50+ same-sex couples ranked by same-sex couples per 1,000 households

ranked by same sex couples per 1,000 households							
	US rank						
	among 1,415			Same-sex couples			
	cities with			per 1,000			
State	50+ same-sex		Same-sex couples	households			
rank	couples	City	(adjusted)	(adjusted)			
1	153	Providence	693	11.05			
2	249	Cranston	281	9.05			
3	368	Pawtucket	222	7.65			
4	507	Newport	72	6.76			
5	518	Warwick	237	6.74			
6	526	Woonsocket	114	6.69			
7	675	East Providence	121	5.98			

About the authors

Gary J. Gates, PhD is the Williams Distinguished Scholar at the Williams Institute, UCLA School of Law.

Abigail M. Cooke is a PhD candidate in the Department of Geography at UCLA and is affiliated with the California Center for Population Research.

Acknowledgments

The authors thank Williams Institute Fellows Angeliki Kastanis, Laura Durso, and Christy Mallory for assistance with the Snapshots.

For more information

The Williams Institute, UCLA School of Law, (310) 267-4382 http://williamsinstitute.law.ucla.edu/