# UC Davis UC Davis Previously Published Works

# Title

Wastewater Surveillance for SARS-CoV-2 on College Campuses: Initial Efforts, Lessons Learned, and Research Needs

Permalink https://escholarship.org/uc/item/7pf061d9

**Journal** International Journal of Environmental Research and Public Health, 18(9)

**ISSN** 1661-7827

# Authors

Harris-Lovett, Sasha Nelson, Kara L Beamer, Paloma <u>et al.</u>

Publication Date

# DOI

10.3390/ijerph18094455

# **Copyright Information**

This work is made available under the terms of a Creative Commons Attribution License, available at <u>https://creativecommons.org/licenses/by/4.0/</u>

Peer reviewed





# Article Wastewater Surveillance for SARS-CoV-2 on College Campuses: Initial Efforts, Lessons Learned, and Research Needs

Sasha Harris-Lovett <sup>1,\*</sup>, Kara L. Nelson <sup>2</sup>, Paloma Beamer <sup>3</sup>, Heather N. Bischel <sup>4</sup>, Aaron Bivins <sup>5</sup>, Andrea Bruder <sup>6</sup>, Caitlyn Butler <sup>7</sup>, Todd D. Camenisch <sup>8</sup>, Susan K. De Long <sup>9</sup>, Smruthi Karthikeyan <sup>10</sup>, David A. Larsen <sup>11</sup>, Katherine Meierdiercks <sup>12</sup>, Paula J. Mouser <sup>13</sup>, Sheree Pagsuyoin <sup>14</sup>, Sarah M. Prasek <sup>15</sup>, Tyler S. Radniecki <sup>16</sup>, Jeffrey L. Ram <sup>17</sup>, D. Keith Roper <sup>18</sup>, Hannah Safford <sup>19</sup>, Samendra P. Sherchan <sup>20</sup>, William Shuster <sup>21</sup>, Thibault Stalder <sup>22</sup>, Robert T. Wheeler <sup>23</sup> and Katrina Smith Korfmacher <sup>24</sup>

- <sup>1</sup> Berkeley Water Center, University of California Berkeley, 410 O'Brien Hall, Berkeley, CA 94720, USA
- <sup>2</sup> Department of Civil and Environmental Engineering, University of California Berkeley, MS 1710, Berkeley, CA 94720, USA; karanelson@berkeley.edu
  - <sup>3</sup> Department of Community, Environment & Policy, Zuckerman College of Public Health, University of Arizona, 1295 N Martin Ave., Tucson, AZ 85724, USA; pbeamer@email.arizona.edu
  - <sup>4</sup> Department of Civil and Environmental Engineering, University of California Davis, 3109 Ghausi Hall, One Shields Ave., Davis, CA 95616, USA; hbischel@ucdavis.edu
- <sup>5</sup> Department of Civil and Environmental Engineering and Earth Sciences, University of Notre Dame, 156 Fitzpatrick Hall, Notre Dame, IN 46556, USA; abivins@nd.edu
- <sup>6</sup> Department of Mathematics and Computer Science, Colorado College, 14 E Cache la Poudre St., Colorado Springs, CO 80903, USA; abruder@coloradocollege.edu
- <sup>7</sup> Department of Civil and Environmental Engineering, University of Massachusetts Amherst, 130 Natural Resources Rd., Amherst, MA 01003, USA; csbutler@umass.edu
- <sup>8</sup> Department of Pharmaceutical Sciences, St. John Fisher College, 3690 East Ave., Rochester, NY 14618, USA; tcamenisch@sjfc.edu
- <sup>9</sup> Department of Civil and Environmental Engineering, 1301 Campus Delivery, Colorado State University, Fort Collins, CO 80526, USA; susan.de\_long@colostate.edu
- <sup>10</sup> Department of Pediatrics, University of California San Diego, Biomedical Res. Facility 2, 9500 Gilman Drive, La Jolla, CA 92037, USA; skarthikeyan@health.ucsd.edu
- <sup>11</sup> Department of Public Health, Syracuse University, 430C Barclay, Syracuse, New York, NY 13244, USA; dalarsen@syr.edu
- <sup>12</sup> Department of Environmental Studies and Sciences, Siena College, 515 Loudon Rd.,
  - Loudonville, NY 12211, USA; kmeierdiercks@siena.edu
- <sup>3</sup> Department of Civil and Environmental Engineering, University of New Hampshire Durham, 35 Colovos Rd., 236 Gregg Hall, Durham, NH 03824, USA; Paula.Mouser@unh.edu
- <sup>14</sup> Department of Civil and Environmental Engineering, University of Massachusetts Lowell, 1 University Avenue, Lowell, MA 01854, USA; Sheree\_Pagsuyoin@uml.edu
- <sup>15</sup> Water and Energy Sustainable Technology Center, University of Arizona, 2959 W Calle Agua Nueva, Tucson, AZ 85745, USA; sprasek@email.arizona.edu
- <sup>16</sup> School of Chemical, Biological, and Environmental Engineering, Oregon State University, 116 Johnson Hall, 105 SW 26th St., Corvallis, OR 97331, USA; tyler.radniecki@oregonstate.edu
- <sup>17</sup> Department of Physiology, Wayne State University, 540 E. Canfield St., Detroit, MI 48201, USA; jeffram@wayne.edu
- <sup>18</sup> Department of Biological Engineering, Utah State University, 4105 Old Main Hill, Logan, UT 84322, USA; keith.roper@usu.edu
- <sup>19</sup> Department of Civil and Environmental Engineering, University of California Davis, 2001 Ghausi Hall, 480 Bainer Hall Drive, Davis, CA 95616, USA; hrsafford@ucdavis.edu
- <sup>20</sup> Department of Environmental Health Science, Tulane University, 1440 Canal St., New Orleans, LA 70112, USA; sshercha@tulane.edu
- <sup>21</sup> Department of Civil and Environmental Engineering, Wayne State University, 5050 Anthony Wayne Drive, Detroit, MI 48202, USA; wshuster@wayne.edu
- <sup>22</sup> Department of Biological Sciences, University of Idaho, 875 Perimeter Dr. MS3051, Moscow, ID 83844, USA; tstalder@uidaho.edu
- <sup>23</sup> Department of Molecular and Biomedical Sciences, University of Maine, 5735 Hitchner Hall, Orono, ME 04473, USA; robert.wheeler1@maine.edu
- <sup>24</sup> Department of Environmental Medicine, University of Rochester, 601 Elmwood Ave., Box EHSC, Rochester, NY 14642, USA; katrina\_korfmacher@urmc.rochester.edu
  - Correspondence: sharrislovett@berkeley.edu



Citation: Harris-Lovett, S.; Nelson, K.L.; Beamer, P.; Bischel, H.N.; Bivins, A.; Bruder, A.; Butler, C.; Camenisch, T.D.; De Long, S.K.; Karthikeyan, S.; et al. Wastewater Surveillance for SARS-CoV-2 on College Campuses: Initial Efforts, Lessons Learned, and Research Needs. *Int. J. Environ. Res. Public Health* **2021**, *18*, 4455. https:// doi.org/10.3390/ijerph18094455

Academic Editor: Paul B. Tchounwou

Received: 16 February 2021 Accepted: 17 April 2021 Published: 22 April 2021

**Publisher's Note:** MDPI stays neutral with regard to jurisdictional claims in published maps and institutional affiliations.



**Copyright:** © 2021 by the authors. Licensee MDPI, Basel, Switzerland. This article is an open access article distributed under the terms and conditions of the Creative Commons Attribution (CC BY) license (https:// creativecommons.org/licenses/by/ 4.0/). Abstract: Wastewater surveillance for the severe acute respiratory syndrome coronavirus 2 (SARS-CoV-2) is an emerging approach to help identify the risk of a coronavirus disease (COVID-19) outbreak. This tool can contribute to public health surveillance at both community (wastewater treatment system) and institutional (e.g., colleges, prisons, and nursing homes) scales. This paper explores the successes, challenges, and lessons learned from initial wastewater surveillance efforts at colleges and university systems to inform future research, development and implementation. We present the experiences of 25 college and university systems in the United States that monitored campus wastewater for SARS-CoV-2 during the fall 2020 academic period. We describe the broad range of approaches, findings, resources, and impacts from these initial efforts. These institutions range in size, social and political geographies, and include both public and private institutions. Our analysis suggests that wastewater monitoring at colleges requires consideration of local information needs, sewage infrastructure, resources for sampling and analysis, college and community dynamics, approaches to interpretation and communication of results, and follow-up actions. Most colleges reported that a learning process of experimentation, evaluation, and adaptation was key to progress. This process requires ongoing collaboration among diverse stakeholders including decision-makers, researchers, faculty, facilities staff, students, and community members.

Keywords: wastewater surveillance; colleges and universities; COVID-19; sewage; SARS-CoV-2

#### 1. Introduction

Since the spring of 2020, many colleges have pursued wastewater monitoring for the severe acute respiratory syndrome coronavirus 2 (SARS-CoV-2), the virus that causes coronavirus disease (COVID-19), as part of a multi-pronged approach to controlling COVID-19 transmission on campus. In August 2020, the University of Arizona made headlines by announcing that it had detected genetic material from SARS-CoV-2 in the wastewater from a student dormitory [1]. Subsequent testing of dormitory residents identified two asymptomatic infected students, who were transferred to an isolation facility, potentially preventing an outbreak of COVID-19 on campus [2]. As colleges across the country considered their options for reducing transmission of COVID-19, the University of Arizona story piqued interest in wastewater monitoring as a promising tool. By the authors' count, news media in the United States published nearly 200 articles on wastewater monitoring on college campuses in September 2020 alone (for this paper, we use the term "colleges" to describe institutions of higher education, including colleges, universities, and university systems spanning multiple campuses).

As of January 2021, more than 210 colleges around the world had begun monitoring wastewater for SARS-CoV-2 [3], and many more are considering launching similar efforts. The objective of this research was to assess the wastewater monitoring strategies employed by colleges in the United States, including their decision-making processes, management, data uses, and communications. The intent is to derive lessons learned from these emerging experiences to inform other colleges, institutions (e.g., nursing homes, prisons, and private industries), and communities seeking to manage COVID-19 going forward. Our synthetic, comparative, exploratory study found that institutions' approaches to wastewater monitoring vary by where, how, and how often they sample, their analytical and reporting protocols, and the use of their findings in decision-making.

This paper synthesizes the experiences of 25 colleges that monitored campus wastewater for SARS-CoV-2 during fall 2020. It describes the broad range of approaches, resource needs, and lessons learned from these initial efforts. These experiences provide early insights into varied approaches, decision-support potential, and research needs related to wastewater surveillance by colleges. Based on these reported experiences, we developed a process-oriented framework for design of wastewater surveillance at colleges. This framework provides a structure for the collaborative learning process needed to successfully implement, evaluate, and adapt wastewater surveillance programs.

# Background

Wastewater-based epidemiology (WBE) has long been used to inform public health decisions about infectious disease, most prominently in the global effort to monitor elimination of polioviruses [4]. Similar to polioviruses, ribonucleic acid (RNA) from the SARS-CoV-2 virus is shed by many infected individuals in fecal matter [5] and is relatively stable in wastewater [6]. Soon after the start of the pandemic, researchers around the world began developing methodologies to detect SARS-CoV-2 RNA in sewage [7–11]. Methods generally involve concentration of viral particles in wastewater, and molecular biology assays that measure SARS-CoV-2 RNA [12].

Researchers continue to refine sample collection and data analysis with the goal of providing a real-time quantitative indicator of prevalence, increase or decrease, and geographic reach of COVID-19 within a population [13–16]. Meanwhile, several U.S. cities have begun monitoring for SARS-CoV-2 in sewage at the influent to municipal wastewater treatment plants [10,11,17,18]. In some cases, these data are made public on online dashboards, and accompanied by guidance for public health messaging (e.g., [19,20]). To support these efforts, the Centers for Disease Control and Prevention (CDC) is establishing a National Wastewater Surveillance System [21].

Monitoring wastewater for SARS-CoV-2 is a useful complement to clinical surveillance for COVID-19 [9,14,22]. Wastewater monitoring has particular value when clinical testing is limited [16]. In addition, the SARS-CoV-2 wastewater signal may be a leading indicator that precedes trends in confirmed cases [18,22,23]. This early warning from wastewater may occur because wastewater monitoring detects both pre-symptomatic and asymptomatic SARS-CoV-2 infections [24,25]. Wastewater monitoring also provides costeffective infection information about a large population [26,27]. If used to target allocation of pandemic-response resources, this approach could help offset the inequitable impacts of the pandemic.

Because of these advantages, many researchers, government agencies, and communities have promoted wastewater monitoring as an important component of pandemic response [9,14,28,29]. Wastewater results could be used to alert communities to increased COVID-19 prevalence and track its spread, guide individual behavioral choices, target public health messaging, allocate resources for testing or vaccination, inform infection control policies (e.g., limiting size of gatherings, building openings, and school modalities), and evaluate the success of such interventions [14,30–32]. Although some have raised concerns about privacy, stigma, and potential negative repercussions of sharing these data [33], the community-wide, non-individualized nature of the technology mitigates potential legal and ethical issues of using wastewater monitoring for public health purposes [34].

As wastewater monitoring for public health surveillance has gained traction in the United States, many colleges have initiated and implemented wastewater monitoring programs to address an urgent need to monitor for potential infections on campus. Several professional networks have emerged to support co-learning, including a website [35], a Slack channel, and a National Science Foundation (NSF)-funded Research Coordination Network [36]. The National Academies of Sciences Engineering and Medicine undertook a "rapid expert assessment" of COVID-19 surveillance efforts at colleges, many of which integrated wastewater monitoring [37]. However, there has not been a systematic effort to review the experiences of colleges' pioneering efforts and to synthesize lessons learned. This paper represents a first step to collect insights from colleges on wastewater monitoring for SARS-CoV-2 in order to inform future research and action.

# 2. Methods

Case studies were solicited through email lists, Slack channels, and informal networks among practitioners conducting wastewater monitoring at colleges. Respondents—largely faculty and staff involved in these efforts—were asked to self-report descriptions of their institution's history, practice, and use of wastewater monitoring for SARS-CoV-2 on campus via a shared database. All participants were given the opportunity to check the accuracy of their college's portrayal in the paper and to clarify any ambiguous responses.

Open-ended interviews were conducted with a subset of respondents from 10 colleges with diverse experiences to elicit in-depth lessons learned about wastewater monitoring on their campuses. Interview protocols were approved by the Institutional Review Boards at the University of California Berkeley and the University of Rochester. Interview notes were separately coded for common themes, observations, and recommendations by authors S.H.L and K.S.K., drawing from both the Enhancing transparency in reporting the synthesis of qualitative research (ENTREQ) and Consolidated criteria for reporting qualitative research (COREQ) protocols [38,39]. Differences in coding were reconciled through discussion or follow-up with interviewees. Each case study contributor was invited to be a co-author or named contributor.

Details of monitoring programs at participating colleges were corroborated where possible using publicly available websites and/or media reports. The size, residential nature, and location of each institution were similarly confirmed. Characteristics such as enrollment, location and public/private status were collected to identify factors that could affect the institution's use of wastewater surveillance. Distinction was made between private and public (state-run) institutions, as each is accountable to a different set of stakeholders, regulations, levels of external decision-making, resource constraints, and ability to compel student behavior (e.g., testing requirements). These multiple sources of information were integrated into the case study analyses.

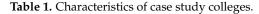
## 3. Results

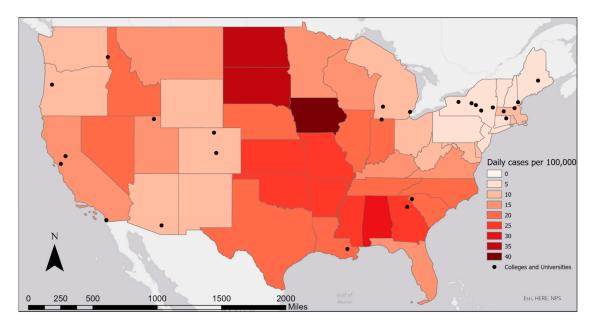
#### 3.1. Case Study Institutions

Twenty-five colleges and universities from 16 states in the U.S. provided information about their wastewater monitoring programs (Table 1; Figure 1). Most respondents represented a single campus, although respondents from three state university systems (Maine, Oregon State, and Utah State) represented two or more campus locations (Table 1). The case study institutions represent rural, suburban, and urban settings within socially and politically diverse geographies. Approximately two-thirds of participating institutions are public; the remainder are private. Public institutions tend to be larger and have less ability to regulate student behavior than private institutions, for example by enforcing testing requirements. Student populations of the campuses/systems ranged from approximately 2000 to 50,000. In the fall 2020 academic period, some of the colleges offered in-person instruction, some were fully remote, and some offered a hybrid of remote and in-person instruction. Even those colleges that were fully remote for the whole semester (i.e., University of California (UC) Berkeley) had a portion of students living in campus housing, but the numbers of residents varied month-to-month, and a significant proportion of students lived nearby in housing unaffiliated with campus. Other schools had a majority of students attending classes in person but a significant portion living in off-campus housing (i.e., Colorado College). Due to this variation, it is difficult to estimate the exact numbers of students living on and around each college campus, but it can generally be assumed that those offering in-person and hybrid classes had a larger proportion of students living locally than those offering fully remote classes.

Some of the larger campuses have a dedicated wastewater treatment plant, while other campuses are served by the wastewater infrastructure of the surrounding community. Larger universities in urban locations generally have a smaller proportion of residential (e.g., on-campus) students and a correspondingly larger proportion of students living offcampus in the surrounding community. The smaller colleges had close to their normal, prepandemic number of students living on and around campus. The majority of participating colleges offered some mix of virtual and in-person course options in the fall 2020 academic period. Even those that offered entirely remote instruction had some students living in campus housing.

College Name	Location City	State	Total 2019 Enrollment	Public/Private	Fall 2020 Courses
Clemson University	Clemson	SC	25,822	public	hybrid
Colorado College	Colorado Springs	CO	2270	private	hybrid
Colorado State University	Fort Collins	CO	33,996	public	hybrid
Hope College	Holland	MI	3060	private	hybrid
Oregon State University (system)	Multiple	OR	28,886	public	remote
St. John Fisher College	Rochester	NY	3647	private	hybrid
Siena College	Loudonville	NY	3226	private	hybrid
SUNY Morrisville	Morrisville	NY	3000	public	hybrid
SUNY Oneonta	Oneonta	NY	6733	public	hybrid
Syracuse University	Syracuse	NY	22,850	private	hybrid
Tulane University	New Orleans	LA	14,602	private	in-person
University of Arizona	Tucson	AZ	45,918	public	hybrid
University of California Berkeley	Berkeley	CA	42,347	public	remote
University of California Davis	Davis	CA	39,629	public	hybrid
University California San Diego	San Diego	CA	38,396	public	hybrid
University of Connecticut	Mansfield	CT	32,333	public	hybrid
University of Georgia	Athens	GA	38,920	public	hybrid
University of Idaho	Moscow	ID	10,791	public	hybrid
University of Maine (system)	Multiple	ME	35,337	public	in-person
University of Massachusetts Amherst	Amherst	MA	49,617	public	hybrid
University of Massachusetts Lowell	Lowell	MA	18,338	public	hybrid
University of New Hampshire	Durham	NH	14,509	public	hybrid
University of Notre Dame	Notre Dame	IN	11,836	private	hybrid
Utah State University (system)	Multiple	UT	27,691	public	hybrid
Wayne State University	Detroit	MI	26,251	public	hybrid





**Figure 1.** Map showing location of case study colleges and average daily number of COVID-19 cases per 100,000 population during the last week of August 2020, by state. Data from Centers for Disease Control and Prevention, 2020 [40]. Note: A single dot in Utah, Oregon, and Maine represents a system of more than one university in each state that work together on wastewater surveillance.

The colleges started the fall 2020 academic period with considerable variation in COVID-19 case rates in the surrounding area, ranging from 1.5 (New Hampshire) to 20.4 (Georgia) daily new cases per 100,000 population (Figure 1). In many places with low COVID-19 rates, local communities voiced concerns about students carrying the virus from other states and countries. Thus, colleges designed their surveillance systems under very different community conditions, with significant implications for local public health and campus/community relationships.

### 3.2. Origins and Organization of Wastewater Monitoring on Campus

In many cases, campus researchers seeking to address urgent pandemic-related needs initiated college wastewater monitoring efforts. More than half of the wastewater monitoring programs were started by faculty from engineering disciplines, several in collaboration with biological scientists. Other programs were initiated by faculty in other disciplines (including math, environmental health and epidemiology), by facilities staff, college administrators, or county officials. Regardless of who initiated the program, nearly all reported that a multidisciplinary team of faculty, facilities staff, and student health professionals collaborated to sustain the effort. Many of the faculty involved had longstanding research programs related to pathogens in wastewater and several had engaged in broader wastewater monitoring efforts for SARS-CoV-2 in their region before applying this approach to their colleges. Other respondents, however, pivoted from their previous research to adapt their expertise to wastewater monitoring. All of the respondents noted that their wastewater monitoring efforts interfaced with a range of stakeholders, including college administrators, students, researchers, facilities staff, local public health officials, and/or the surrounding community.

Around half of the colleges started sampling wastewater in August in preparation for the arrival of students. A quarter began sampling earlier (as early as May) as part of methodology development; the remainder did not initiate sampling until mid-fall. The start dates largely reflected when each institution acquired the technical capacity needed for wastewater surveillance rather than a response to local population case rates. Thus, only a small number of the colleges had experience with data from occupied dorms going into the fall semester, but many were able to capture baseline data prior to student move-in.

At a time when most colleges experienced financial challenges, obtaining funding for these efforts was a challenge. Around half of respondents noted their university administrations funded wastewater monitoring efforts. Several participants noted that their administrations "basically wrote a blank check," acknowledging that optimal surveillance was essential to keeping the campus open, while others cited pressure to control costs. Other funding mechanisms included support from local or state government, federal CARES Act relief funding for coronavirus surveillance, research grant funds, and philanthropic gifts.

#### 3.3. Description of Wastewater Monitoring Approaches

The colleges' approaches varied with respect to how wastewater samples were collected, sampling locations, how often samples were taken, laboratory analysis, and how results were reported and used (Table 2). These activities were carried out by different groups of faculty, staff, contractors, students and administrators on different campuses. Many respondents reported that their approaches evolved over time as they developed expertise, acquired additional resources, and scaled up their efforts.

In theory, wastewater samples can be collected from any accessible point in a sewer system, but some points are logistically simpler than others. All samples were collected in the sewage system prior to wastewater treatment. The majority of colleges in this study collected samples from sewer manholes. Several collected wastewater from pipes or sewer cleanouts in dormitories, which can involve significant plumbing alterations. Participants expressed more problems with autosampler clogging (toilet paper, or large proportion of solids under low-flow conditions) at smaller-diameter pipes and building cleanouts relative to other sample collection points in their system. Around one-quarter of the colleges took samples of the influent to the municipal wastewater treatment plants serving their campuses. Many of the colleges sampled at multiple locations with differently sized sewer drainages (e.g., dorm, main sewer lines, and wastewater treatment plant). Decisions about sampling location often reflected complex tradeoffs between costs, logistical constraints (e.g., physical access), and ability to associate individual sampling locations with specific student residences.

Wastewater samples can be collected as one-time "grab" samples, as passive samples using absorbent swabs [41], or as composite samples. Automated composite samplers

(Figure 2) collect wastewater aliquots periodically over a 24-h period to provide a more representative sample of the sewage [42]. Grab samples are normally taken during peak (morning and/or evening) sewer flows [43]. Composite samplers cost between USD 3000 and 5000. Passive samplers, defined as absorbent swabs which sit in the sewage flow, are inexpensive, but less is known about their sensitivity for detecting SARS-CoV-2 compared to composite samplers [41]. Several colleges that could not purchase composite samplers due to cost or supply shortages constructed their own sampler collection devices [44].

College Name	Laboratory Analysis (On- or Off-Campus)	Number of Sites Sampled	Frequency of Sampling (Number per/Week)	Start Date of Sampling (2020)	Sample Collection (Grab or Composite)	Data Sharing
Clemson University	off	$17 \Delta \Delta$	2 ^	May	both	public
Colorado College	off	2	2	Sept.	grab *	college
Colorado State University	on	17	3	August	composite	college
Hope College	on	11	5 4	August	composite	college
Oregon State University System	on	27	2	Sept.	composite	college
St. John Fisher College	off	8	2	August	composite	public
Siena College	off	9	1	August	composite	college
SUNY Morrisville	off	9	2 ^	July	composite	public
SUNY Oneonta	off	3	2	August	composite	public
Syracuse University	off	16	2	May	composite	public
Tulane University	on	12 <sup>ΔΔ</sup>	$1^{\Delta}$	August	grab	college
University of Arizona	on	18	3	August	grab	college
University of California Berkeley	on	3	3 4	August	composite	public
University of California Davis	on	21	2 ^	August	composite	college
University of California San Diego	on	68	7	Oct.	composite	college
University of Connecticut	on	16	5	June	composite	college
University of Georgia	on	3	2	May	composite	public
University of Idaho	on	10	2	Sept.	both	college
University of Maine System	on	3	1	August	composite	public
University of Massachusetts Amherst	on	10	2 ^	August	composite	public
University of Massachusetts Lowell	on	2	2	Oct.	grab *	college
University of New Hampshire	on	10	3	August	grab	college
University of Notre Dame	on	1	7	August	composite	college
Utah State University System	on	32	2	July	composite	public
Wayne State University	on	9	2	Oct.	grab **	public

**Table 2.** Characteristics of college wastewater monitoring programs.

Notes: \* Planning to transition to composite samplers in Spring 2021. \*\* Combine multiple grab samples (3/day) taken at each sample site. <sup> $\Delta$ </sup> Different sites sampled at different frequencies, number in table denotes most common frequency across sites. <sup> $\Delta\Delta$ </sup> Number of sampling sites varies.



Figure 2. Staff prepare to deploy an automated composite sampler at UC Berkeley.

Colleges used student workers, existing staff, or private contractors to collect samples and deliver or ship them to laboratories for analysis. Retrieving samples from collection points took from 15 min to 3 h per sample (not including the 24 h over which composite samples are collected) depending on the physical layout of sampling locations and equipment.

The number of sampling locations varied from one to more than fifty per campus. Two-thirds of the colleges with normal (i.e., non-pandemic) enrollment of over 10,000 had 10 or more sampling locations. The population size represented by a single wastewater sample ranged from a single dorm to the entire campus community. For campuses that used wastewater monitoring to guide targeted individual testing of all residents in a building, the reported number of students per sampling location ranged from 50 to 800. Only 28% reported sampling at three or fewer sites. Several sampled only at a local wastewater treatment plant or identified a single manhole in a sewer line collecting most of the flow from the campus. Several respondents noted they had increased their number of sampling locations over time (or planned to do so in the future) to reduce the number of students who would be individually tested as a result of a "hot" wastewater sample.

Colleges reported a range of sampling frequencies, from daily to weekly. Of those that reported sampling once per week, most noted that they are still in the process of developing their surveillance system and planned to increase sampling frequency in the future. Nearly three-quarters (72%) reported taking samples at most locations two or three times per week and 16% responded that some or all of their sites are sampled daily (5–7 times/week). Several noted that samples were taken with different frequencies at different locations, and that sample collection frequency varied over time. For example, when the virus was detected in the wastewater of a specific dorm, they might increase sampling frequency at that location.

The majority of colleges analyzed their samples in on-campus laboratories; 28% used an off-campus commercial laboratory. Of those that analyzed their own samples, the vast majority of them (88%) relied in part or wholly on students (both undergraduates and graduates), postdoctoral fellows, and faculty for wastewater sample analysis. All of the respondents used quantitative analysis methods, either real-time reverse transcriptase quantitative polymerase chain reaction (RT-qPCR) (68%), reverse transcriptase digital droplet polymerase chain reaction (RT-ddPCR) (20%), or both technologies (12%) to identify the number of copies of RNA per mL of wastewater. Colleges employed a range of viral concentration and RNA extraction methods depending on factors including expertise, availability, cost, and speed. A technical comparison of the different laboratory methods has been reported elsewhere [45].

Program costs varied based on the number of sampling sites, number of samples analyzed per week, costs per sample, and setup costs. Initial capital investments in equipment and staffing (e.g., to collect and process samples, etc.) ranged from USD 1000 (using only existing equipment and facilities, with in-kind support from faculty and students to collect and analyze samples) to over USD 500,000 (purchases of equipment, hiring new staff, and renting facilities for laboratory space). Costs per sample are not readily comparable across institutions with different models of accounting for labor, overhead and supplies costs. However, those that contracted with private off-campus labs reported analysis fees ranging from USD 200 to 450 per sample. For those that conducted their own analyses, costs from USD 20 to 400 per sample were reported (exclusive of labor). Laboratory processing times ranged from 5 h (for an on-campus lab using ddPCR) to 15 h (depending on sample turbidity, using qPCR). Those using off-site labs generally used refrigerated shipping services, which added to the per-sample cost.

### 3.4. Reporting and Use of Wastewater Monitoring Data for Campus Decision-Making

All of the respondents reported sharing wastewater monitoring results with campus decision makers. A subset also sent their results with local government (e.g., wastewater agency staff; local, regional, or state health department). Over a quarter of the colleges publicly shared wastewater results via text message or email to residents of affected dorms, in whole-campus email announcements, or by integrating wastewater results into their campus COVID-19 surveillance dashboard.

The colleges communicated results using diverse approaches, including establishing categorical thresholds for "Levels" of SARS-CoV-2 RNA in wastewater (e.g., "low", "medium", or "high"), providing absolute data (e.g., concentrations of RNA detected), reporting trends for each sampling site (e.g., increasing, decreasing, or stable), or simply noting presence/absence of SARS-CoV-2. Most reports included a summary of the wastewater surveillance process, uncertainties involved, and implications for local public health risks. Some of the colleges included follow-up actions in these communications (e.g., testing of dorm residents, recommending hand-washing, and social distancing), whereas others simply reported the results. Some colleges did not regularly report results, but rather integrated wastewater data into messaging when they were relevant to changes in college policies, such as reducing allowed gathering sizes or moving to remote instruction.

Regardless of how, when, and to whom wastewater results were communicated, nearly all colleges integrated wastewater data into their college's overall COVID-19 surveillance and response system. Several noted this integration was still a work in progress. Two-thirds reported that a key function of their wastewater monitoring was to target clinical testing (either pooled or individual diagnostic testing, including saliva, nasal swab, or nasalpharyngeal swab) to students living in residences with elevated SARS-CoV-2 RNA in their wastewater. Several noted that targeting individual testing in response to a wastewater signal was a less costly approach than frequent surveillance testing of all students to identify asymptomatic or pre-symptomatic cases. Even where regular clinical surveillance testing was taking place, wastewater results were helpful in providing early warning of infected individuals in dorms and requiring students to quarantine until tested [46]. In several cases, wastewater results also helped detect risks from untested individuals, including visitors or staff. One college reported using wastewater data to evaluate the effectiveness of university interventions such as email alerts recommending individual testing or reducing gathering size limits. At several colleges, wastewater results corroborated trends in individual test results and gave campus decision makers "more confidence" as they weighed more disruptive measures like pausing in-person classes.

Respondents noted that the role of wastewater monitoring results for decision-making at colleges may change over time. For example, several colleges found that wastewater results were most straightforward in the "maintenance phase" after students were tested post-arrival on campus and before case rates rose significantly. Once a significant number of infected students return to their dorms after isolation, they may continue to shed the virus [25], complicating interpretation of wastewater results. Wastewater data is also expected to be highly useful for tracking possible outbreaks after the colleges' populations begin to get vaccinated and institutions reduce individual testing [47].

Respondents noted complexities of sharing data from the unfamiliar process of wastewater monitoring for SARS-CoV-2. Many mentioned the benefits of transparency (immediately and publicly sharing wastewater results), such as building trust and encouraging protective behaviors. Alternately, several respondents expressed concerns that public access to results could incite unnecessary panic or cause people to second-guess the college's responses. One respondent noted positive feedback from parents of students who observed with gratitude that the institution was taking a proactive step to maintain students' health by monitoring wastewater. Another noted they refrained from publicizing dormitory wastewater results in order to avoid creating a stigma against students from a particular demographic or interest group who resided in "themed dorms." Thus, colleges made different tradeoffs between transparency, sensitivity, and privacy depending on their campus culture, leadership, and confidence in wastewater results.

#### 3.5. Key Elements of Progress and Ongoing Challenges

Respondents offered several insights into the key elements that contributed to progress in wastewater surveillance at their colleges as well as ongoing challenges. Common themes are summarized below.

Respondents identified a wide range of elements of the wastewater monitoring process that worked well (self-defined "successes"), ranging from technical to educational to social. While each of the colleges had different goals for wastewater monitoring, including costeffective public health surveillance as well as satisfying parent and community concerns that the institution was doing everything in its power to keep students and community members healthy, several themes emerged from the surveys and interviews. These themes proved common to all the wastewater monitoring efforts despite their diverse goals.

- **Collaboration:** Nearly all respondents praised cooperation among faculty, facilities staff, university administration, and, in several cases, the staff of wastewater treatment facilities. One faculty member noted the wastewater monitoring effort had led to "amazing collaborations and research opportunities that normally do not fall in my scope of work." Respondents also reported new partnerships with other colleges, community leaders, and government agencies (e.g., public works and public health). Several noted that communicating with practitioners at other colleges helped them create successful workflows. One respondent noted that "there has been an incredibly collegial attitude about wastewater testing during the pandemic; it's like nothing I've ever seen before!"
- Student engagement: Several of the colleges that engaged students in sampling and analysis highlighted students' enthusiasm and learning experiences as a benefit. One student who was involved in her college's wastewater surveillance noted an "immense feeling of pride and satisfaction . . . . The knowledge and skill set I have developed are so valuable, and the work we did will make such a difference for our community and the environment!" [48] Others noted that students contributed insights about campus behaviors (e.g., location of parties) that informed wastewater sampling locations, and helped spread the word to others about the value of the wastewater monitoring program.
- **Motivated staff:** Many respondents praised the involvement of "amazing" staff. One respondent suggested that it was most productive to find the people on campus who were "eager and willing" to help with wastewater monitoring, whatever their role, and work with them to collect samples.
- Support from college administration: Administrators who supported college wastewater monitoring efforts with resources—including financial support, staff time, and release from teaching obligations—were vital. Several administrators adapted the college's policies to address urgent needs and streamline slow-moving bureaucratic processes. As one respondent reflected, "universities are not flexible enough to handle the rapid and nimble responses required to address a pandemic (e.g., hiring and purchasing processes), so you need to have the president's support to help bend rules and find work-arounds to get things done." Respondents also noted that high-level support was helpful because the steep learning curve of wastewater surveillance often resulted in unexpected challenges, delays, and costs. As one respondent said, "Be prepared to pay overtime."
- **Problem-solving and adaptation:** Finding creative solutions to local challenges was a hallmark of many of the college wastewater monitoring efforts. Respondents reported adapting to changing student population sizes and living situations, developing innovative approaches to sample from less-accessible sewers, and identifying work-arounds to supply-chain disruptions. In addition, many respondents noted they improved analytical methods in the laboratory to gain greater sensitivity, reduce turn-around time for results, and reduce costs. Many local solutions were made possible by support from collaborative networks with practitioners from other colleges and wastewater agencies.

Respondents also cited many challenges, most of which related either to aspects of wastewater surveillance or complexities of interpreting results. Some of the most commonly cited technical challenges included:

- Supply chain delays: Multiple respondents noted delays resulting from limited availability of autosampler pumps, centrifuge equipment, and RNA extraction kits.
- **Obtaining representative samples:** Even with composite sampling, obtaining representative samples at the dormitory scale is challenging due to issues with non-homogenous wastewater (variable fecal concentration), low-flow conditions, and autosampler intake clogging.

- **Collection system logistics:** The ease of wastewater sampling depends on the college's physical layout. For example, mapping sewer pipes and installing autosamplers in the plumbing of older campuses may be more logistically challenging due to the age and complexity of their sewer systems. Other colleges had to obtain special permits to lift manhole covers in city streets to obtain wastewater samples, figure out how to safely enter a confined sewer space, and protect autosamplers from theft or vandalism.
- **Developing laboratory methods:** Many college laboratories faced challenges developing appropriate techniques for concentration, extraction, and data analysis. As one respondent noted, "There are so many little lessons learned from making mistakes . . . there is going to be trial and error."
- **Safety protocols:** Researchers are still unsure how persistent infective SARS-CoV-2 is in wastewater [49], leading to uncertainty about the necessary levels of laboratory disinfection, equipment cleaning, and protective equipment required by personnel to collect and analyze samples. Biosafety protocols posed a hurdle for many college laboratories.
- **Timing:** In order to effectively inform decisions (e.g., follow-up testing of students), wastewater monitoring results need to be available quickly. Although sample processing time was typically under 12 h, sample collection, lab workflows, shipping, and staffing limitations often delayed availability of results.
- Scaling up from research to production: Many colleges initiated wastewater surveillance through pilot-scale research projects. The complexity of expanding to campuswide monitoring was frequently underestimated. Associated challenges included human resources, training, biosafety regulations, supplies, equipment, and space as they scaled up their efforts.

In addition to these technical challenges, many respondents noted the complexities involved in interpretation, communication, and use of wastewater results. There is currently no standard guidance for interpretation of wastewater results. In particular, several colleges noted difficulty "reconciling results from the wastewater with individual testing." One respondent found it difficult to explain to administrators why SARS-CoV-2 RNA was not detected in wastewater results from the "isolation dorm" that housed students known to be infected with COVID-19. Similarly, several colleges reported multiple instances of detecting the virus RNA in dorm wastewater, testing residents, and finding no positive individual test results. There are multiple possible explanations, including false negatives during clinical testing, low compliance with clinical testing directives, fecal contributions by non-residents, and convalescent students back in residence. However, it was challenging to explain these possibilities to anxious students, administrators, and members of the public. These examples highlight the complexities of communicating uncertain but highly salient information in real time. As one respondent said, "One must interpret the data the best that one can and not overstate."

Participants gained experience interpreting trends in their particular setting over time. One respondent noted, "After a while we learned that three points with a clear positive slope meant there was an increase in cases in a dorm (an outbreak), but ... did not accurately predict the number of people we would find." Many colleges struggled with effective messaging to diverse audiences. For example, one noted that the "gross factor" associated with their initial choice of terminology distracted students from their public health message. Another noted that emails recommending testing following positive wastewater results were so frequent that students became inured, resulting in reduced compliance with follow-up testing.

Despite such challenges, many respondents remained positive about the potential for wastewater surveillance to enhance colleges' pandemic responses. Several colleges have produced case study articles about their experiences that highlight the effectiveness of wastewater surveillance as part of a larger strategy for controlling COVID-19 transmission on campus, and particularly about the opportunity for identifying people with asymptomatic infections [2,50,51]. Although comparison to the counterfactual is not possible (i.e.,

we cannot know whether case rates would have differed without wastewater monitoring), many respondents reported that they believed it was helpful. Individual respondents' reflections about the value of wastewater monitoring included:

- "There is a huge amount of value in getting negative results out of dorms, and that is underestimated. Every time I get a zero [no detection of SARS-CoV-2 RNA from wastewater] that is a comfort. There could be a case there that wasn't caught, but there's a very low probability that an actual outbreak is occurring."
- "The director of our regional health department said our college's wastewater monitoring has 'protected our community from wider spread infections'."
- "Wastewater testing allows use of limited testing resources to maximum benefit."
- "We successfully stopped an outbreak based on this surveillance."
- "Wastewater testing gave us a short, advanced warning of our outbreak, enough to mobilize mass testing and request additional resources. It probably gained us a few days in identifying and isolating students."
- "The benefit to cost ratio is huge."
- "Wastewater is a major piece of the puzzle in preventing outbreaks in the dorms .... I truly believe the tremendous efforts of the individuals who have worked on these projects controlled outbreaks, kept campuses open, and most likely saved lives."

One caveat was that wastewater surveillance adds more value for some colleges than others, and that some "universities with extensive clinical testing are hesitant to utilize wastewater" because they do not think it adds valuable information. Others see the two approaches as complementary, with wastewater providing early warning and a check on untested individuals.

Overall, respondents painted a picture of developing wastewater surveillance as a collaborative learning process involving diverse on- and off-campus stakeholders. Particularly at colleges where the surveillance efforts originated with research, these efforts often pulled faculty into unfamiliar roles. Several faculty members who initiated wastewater monitoring provided specific advice for others in similar positions (see Supplemental Material: Insights and advice to fellow faculty engaging in wastewater monitoring).

## 3.6. A Process-Oriented Framework for Wastewater Surveillance

These findings suggest that there is no single ideal, universally applicable approach to wastewater monitoring on college campuses. Rather, each campus experienced an iterative, user-informed process that involved identifying unique information needs, sewage infrastructure, opportunities for wastewater sampling and analysis, ways to interpret results for decision makers, and approaches to communication (Figure 3). The interplay between these different factors informed development of each college's wastewater surveillance strategy.

Although the idea of a "playbook" for wastewater monitoring is appealing, the diversity of these 25 colleges' experiences suggests that it may be more appropriate to design wastewater surveillance as a process of collaborative learning and adaptation. Based on synthesis of interviews and surveys about these 25 colleges' experiences, we developed a conceptual framework for structuring such an iterative process. This inductively-derived model may help inform future design and evaluation of wastewater surveillance systems. Our conceptual framework is delineated in Table 3 through a series of questions for consideration at each step in the process of wastewater surveillance.

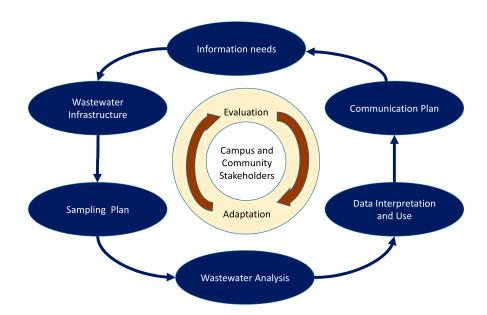


Figure 3. An iterative, process-oriented framework for wastewater surveillance at colleges.

Table 2 A framework for	decionina a communa	wastewater monitoring system.
<b>Table 5.</b> A framework for	designing a campus	s wastewater monitoring system.
	0 0 1	0-)

Framework Element	Key Question	Factors for Consideration
Information needs	Who will use the information? What information do those users need from wastewater?	<ul> <li>Target individual testing, contact-tracing, and/or vaccination resources</li> <li>Identify SARS-CoV-2 trends over time</li> <li>Compare on- and off-campus trends</li> <li>Characterize limitations/uncertainties of results</li> <li>Identify resources available (expected value of sample information)</li> <li>Develop relationships between college wastewater teams and local public health departments</li> </ul>
Wastewater infrastructure	How can the sewage infrastructure be accessed?	<ul> <li>Identify and create maps of sewer system</li> <li>Assess accessibility of sampling sites</li> <li>Coordinate with municipal wastewater agency and/or campus facilities staff</li> </ul>
Sampling plan	How can we sample wastewater?	<ul> <li>Select sampling locations</li> <li>Consider tradeoffs between composite samples, passive samples, or grab samples</li> <li>Determine sampling frequency (samples/week)</li> <li>Identify who will collect samples</li> </ul>
Wastewater analysis	Who can analyze and interpret wastewater samples?	• Assess wastewater testing options (on-campus or private lab, cost, turnaround time, capacity, safety regulations, etc.)
Data Interpretation and use	How can findings inform decisions?	<ul> <li>Determine who will interpret data and assess trends</li> <li>Work with local public health officials to access public health information needed to contextualize data (e.g., number of people in quarantine or recently recovered, case counts in the wider community)</li> <li>Consider range of decision outcomes (e.g., testing, messaging, limiting gatherings, remote instruction)</li> </ul>
Communication plan	What is the most effective way to share findings with appropriate audiences?	<ul> <li>Who should be involved in messaging?</li> <li>Who are the key target audiences?</li> <li>How can messages best be communicated to intended audiences (e.g., signs, email, social media, website, etc.)?</li> <li>How can local public health authorities be involved with data interpretation and communication?</li> </ul>

#### 3.7. Information Needs

Different institutions have different information needs, ranging from saving money by minimizing the need for clinical testing, to identifying the presence of infected individuals who were not tested, to reassuring the local community that students are not spreading COVID-19. The potential for wastewater surveillance to meet these needs is shaped by many factors, including the proportion of students who reside on campus and the current community-wide infection rate. It is important to involve potential information users, including administrators, student life, communications, and community stakeholders in designing the wastewater surveillance system. Sources and implications of uncertainty, alternative approaches, and resource requirements are a key part of this discussion. Clarifying the expected use of wastewater results can guide subsequent decisions about the sampling plan and tradeoffs when resources are limited.

#### 3.8. Wastewater Infrastructure

Understanding the local sewer system is essential, since physical layout and accessibility often constrain the wastewater monitoring approaches. Many colleges lack an accurate map of their wastewater infrastructure, particularly as it interfaces with the surrounding community. The next step is to identify potential sampling locations (manholes, building cleanouts, wastewater treatment plants). Sewer systems are designed for efficient wastewater conveyance, not for public health surveillance—so collecting samples at the best locations for informing public health decisions may not be possible. This can complicate colleges' efforts to use wastewater testing to identify specific groups of students for testing. For example, single dormitories may have multiple sewer outlets, share outflows with adjacent dorms or public buildings (e.g., dining halls), or be integrated with community systems. The physical layout of wastewater infrastructure must be considered in the development of the sampling strategy, the interpretation of results, and determination of follow-up actions.

# 3.9. Sampling Plan

Once the flow of wastewater is understood, a sampling plan can be designed to meet identified information needs. Choosing sampling sites requires input from decision makers, facilities staff, and other stakeholders to assess the merits of various options. For example, certain sites may be difficult to access (either physically or legally, as with manholes located in public streets), have potential for clogging, have inadequate flow, pose a risk to security of autosamplers, or be vulnerable to extreme weather conditions. The choice of autosamplers, passive samplers (absorbent swabs), or grab samples should include consideration of equipment costs, staff time, wastewater heterogeneity, and institutional characteristics. Each of these methods of sample collection entails tradeoffs. While it is ideal to analyze a representative wastewater sample, grab samples may be necessary in some cases due to concerns about costs or security of autosamplers. If so, grab samples taken at peak wastewater flow hours have been shown to be effective for SARS-CoV-2 monitoring [2]. However, grab samples may be less effective than composites if they miss the signal of an infected student. For example, since peak flows are not as predictable when students do not have to leave their housing at a specific time to attend class, composite sampling may be especially useful at schools with virtual instruction. However, composite samples can also dilute SARS-CoV-2 signals, particularly in low prevalence areas, or may miss a signal if the aliquots for the composite sample are collected too infrequently [52]. Passive samples may be cost-effective, but there have not yet been robust studies comparing results between composite samplers and passive swabs for SARS-CoV-2 detection.

Finally, sampling frequency must be determined. This may involve tradeoffs between resources (costs, staff time, etc.) and ability to rapidly identify trends in the data. Decisions about who will collect samples depend on multiple factors including cost, safety regulations, and timing of analysis. Colleges may establish different sampling schemes for different locations: for example, by using student labor in accessible on-campus locations

and employing contractors for off-campus sample collection, or by varying frequency of sampling at different sites.

# 3.10. Wastewater Analysis Options

For colleges with on-campus laboratories capable of performing wastewater analysis, the choice of analysis approach may be straightforward. However, on-campus labs need to plan carefully to scale up their capacity. For colleges relying on commercial analysis services, considerations include cost, turnaround time, and reliability. The total time for shipping, analysis, and return of results may vary significantly among commercial labs, and rapid return of results is essential to end users. The recent proliferation of commercial laboratory services means that it may be difficult for colleges to identify differences in limits of sensitivity, reliability, reporting formats, and quality control.

#### 3.11. Data Interpretation and Use

Despite the desire expressed by many colleges to have a predetermined "end use protocol" for wastewater results, contextual information and expert human judgement in interpreting results are critical. Wastewater monitoring results are most informative when integrated with individual testing data and other contextual information about sample representativeness, the results of laboratory positive and negative controls, the boundaries of sewershed catchment areas, and the number of infected and recovering individuals in each catchment. Use of wastewater data depends upon the college's unique social and institutional dynamics. For example, the ability to follow up on a positive wastewater signal with individual diagnostic testing may be determined by whether the college is able to mandate student testing, whether students tend comply with or evade testing requirements, and whether students are willing and able to self-isolate. Different colleges have varied potential public health interventions depending on their resources, physical structure, student body size, and other constraints (e.g., public versus private). This breadth of considerations suggests that a team of individuals with diverse experience is needed to interpret results on an ongoing basis, ideally including expertise in environmental engineering, epidemiology, biostatistics, facilities management, campus operations, student life, and communications.

#### 3.12. Communication Plan

It is important to prepare a communication plan prior to detecting spikes in wastewater. Communication plans should engage a wide range of stakeholders, including wastewater experts, university communications, legal experts, and student life professionals. Students may also inform effective messages and communication approaches. Each college should identify appropriate visualization tools for its intended audiences. Examples include using color to highlight data trends in particular locations; superimposing data on a map of campus residence halls; or showing trends in wastewater data along with trends in clinical cases. Finally, the communication plan should carefully consider the advantages and disadvantages of transparency about wastewater data given inherent uncertainties, privacy considerations, and contextual factors.

#### 3.13. Evaluation and Adaptation

As the cyclical design of Figure 2 indicates, experience and changing circumstances may require adaptation of initial wastewater surveillance plans. Colleges should establish structures, metrics, and collaborative processes for ongoing evaluation and adaptation. Most fundamentally, it is important to revisit whether the initially identified information needs are being met, and if not, whether the wastewater surveillance program can be adjusted to do so. Additional resource needs may be identified. Alternately, expectations about how wastewater results can support the college's COVID-19 management efforts may need to be altered.

# 4. Discussion

This analysis is limited by the information provided by the 25 colleges that chose to participate in this study. This small pool may not be representative of the many institutions that have implemented wastewater surveillance. In most cases, the information provided represents the knowledge of one key informant at each college. Future in-depth case studies could shed light on varied perspectives by multiple stakeholders at each institution. Nonetheless, the wide range of approaches taken by these cases provides key insights to better understand the potential for wastewater monitoring to inform colleges public health decision making.

This study highlighted some of the research needs related to wastewater monitoring for SARS-CoV-2 on college campuses. While several respondents stated unequivocally that their wastewater monitoring programs were worth the effort, others voiced the need for a more systematic assessment of the costs and public health benefits of wastewater monitoring at colleges. More research is needed to determine how wastewater surveillance and individual clinical testing for SARS-CoV-2 can be most effectively paired to reduce COVID-19 transmission. There is also an urgent need for better understanding of how colleges' varied social and decision-making contexts (i.e., privacy concerns, consent, communication, baseline health of the populations, and degree of administrative controls over the social environment) affect their wastewater surveillance efforts. For example, wastewater monitoring may be particularly useful in the setting of public universities, which may be less able to compel students' compliance with clinical testing.

Research to assess the sensitivity of low-cost sampling methods is needed. Comparisons of results from grab, passive swab, and composite samples at the building scale could help resource-limited institutions make appropriate choices. Ultimately, a clear understanding of the sensitivity of each of these approaches for detecting infected individuals in a building would be very helpful. Additional research to understand better the variability associated with wastewater data is critical to its effective use.

Many respondents expressed a need for protocols for communication and use of wastewater results. To help inform such guidelines, social science research is needed to help identify effective ways to communicate uncertain results from wastewater surveillance, to motivate behavior, and to support decisions using multiple sources of information. An indepth analysis of the ways in which different colleges (and other residential facilities) have interpreted and communicated results of wastewater monitoring, along with corresponding changes in behavior and case rates could elucidate some of these key information needs.

The diversity in approaches across the colleges included in this study was largely driven by differences in physical infrastructure layout, research expertise, financial resources, institutional characteristics, and leadership support. Research that informs costeffective implementation of wastewater monitoring at institutions with limited technical, financial, and human resources is essential to promote equity in both health and educational outcomes.

# 5. Conclusions

This initial overview of wastewater monitoring at colleges across the U.S. reflects a wide variety of experiences. These efforts were started by different stakeholders (faculty, staff, administration, and public health officials) for different reasons. Their diverse goals, combined with varied funding, physical conditions, research expertise, and technical capacity, resulted in approaches that vary in nearly every dimension (e.g., number and types of sites sampled, frequency and methodology of sampling, analysis methodology, and use of data in decision-making).

Despite differences in their approaches, common themes emerged from these colleges' experiences. Most colleges encountered unexpected challenges in the design and implementation of wastewater surveillance, resulting in rapid learning and frequent recalibration of expectations. The vast majority faced challenges in how to interpret, communicate and use wastewater results to inform their pandemic response. Collaboration—both within

and outside of the institution—was reported as essential to success in nearly every case. Going forward, we expect that success of wastewater surveillance will be indicated by cost-effective, non-invasive, timely analysis for long-term monitoring that can be followed by targeted individual clinical testing if needed. We expect these early efforts at colleges will be helpful for informing this long-term success.

These initial experiences provide many lessons, both for other colleges contemplating implementing wastewater monitoring as part of their broader COVID-19 surveillance systems, as well as for other types of institutions and community-level monitoring efforts. These lessons include the need for a systematic assessment of wastewater infrastructure, sampling options, and consideration of data use when designing the system. In addition, these experiences indicate that developing and implementing effective wastewater surveillance programs at colleges requires a collaborative multidisciplinary process, in which diverse campus and community stakeholders iteratively evaluate and adapt their strategy to best inform public health action.

**Supplementary Materials:** The following are available online at https://www.mdpi.com/article/ 10.3390/ijerph18094455/s1, Text S1: Insights and advice for fellow faculty engaging in wastewater monitoring, Table S1: College wastewater monitoring public data dashboards.

Author Contributions: Conceptualization, S.H.-L., K.S.K., and K.L.N.; Methodology, S.H.-L., K.S.K., and K.L.N.; Validation, S.H.-L., K.S.K., S.K.D.L., T.S.R., S.M.P., J.L.R., C.B., H.S., T.D.C., P.J.M., D.K.R., T.S., K.M., A.B. (Aaron Bivins), A.B. (Andrea Bruder), S.P., H.N.B., P.B., D.A.L., S.K., R.T.W., W.S., and S.P.S.; Formal Analysis, S.H.-L. and K.S.K.; Investigation, S.H.-L., K.S.K., K.L.N., S.K.D.L., T.S.R., S.M.P., J.L.R., C.B., H.S., T.D.C., P.J.M., D.K.R., T.S.R., S.M.P., J.L.R., C.B., H.S., T.D.C., P.J.M., D.K.R., T.S., K.M., A.B. (Aaron Bivins), A.B. (Andrea Bruder), S.P., H.N.B., P.B., D.A.L., S.K., R.T.W., W.S., and S.P.S.; Resources, K.S.K. and K.L.N.; Data Curation, S.H.-L., K.S.K., S.K.D.L., T.S.R., S.M.P., J.L.R., C.B., H.S., T.D.C., P.J.M., D.K.R., T.S., K.M., A.B. (Aaron Bivins), A.B. (Andrea Bruder), S.P., H.N.B., P.B., D.A.L., S.K., R.T.W., W.S., and S.P.S.; Resources, K.S.K. and K.L.N.; Data Curation, S.H.-L., K.S.K., S.K.D.L., T.S.R., S.M.P., J.L.R., C.B., H.S., T.D.C., P.J.M., D.K.R., T.S., K.M., A.B. (Aaron Bivins), A.B. (Andrea Bruder), S.P., H.N.B., P.B., D.A.L., S.K., R.T.W., W.S., and S.P.S.; Writing—Original Draft Preparation, S.H.-L. and K.S.K.; Writing—Review and Editing, S.H.-L., K.S.K., S.K.D.L., T.S.R., S.M.P., J.L.R., T.D.C., P.J.M., D.K.R., T.S., K.M., A.B. (Aaron Bivins), A.B. (Andrea Bruder), S.P., H.N.B., P.B., D.A.L., S.K., R.T.W., A.B. (Aaron Bivins), A.B. (Andrea Bruder), S.P., H.N.B., P.B., D.A.L., S.K., R.T.W., A.B. (Aaron Bivins), A.B. (Andrea Bruder), S.P., H.N.S., T.D.C., P.J.M., D.K.R., T.S., K.M., A.B. (Aaron Bivins), A.B. (Andrea Bruder), S.P., H.N.S., T.D.C., P.J.M., D.K.R., T.S., K.M., A.B. (Aaron Bivins), A.B. (Andrea Bruder), S.P., B., D.A.L., S.K., R.T.W., W.S., and S.P.S.; Visualization, K.S.K.; Supervision, K.S.K. and K.L.N.; Project Administration, S.H.-L. and K.S.K.; Funding Acquisition, K.S.K. and K.L.N. All authors have read and agreed to the published version of the manuscript.

**Funding:** This research was funded by the National Institute of Environmental Health Sciences, grant P30 ES001247 (to K.S.K.), and by the Catena Foundation (to K.L.N. and S.H.L.). The APC was supported by the Catena Foundation.

**Institutional Review Board Statement:** The study was conducted according to the guidelines of the Declaration of Helsinki, and approved by the Institutional Review Boards of the University of California, Berkeley, CPHS protocol no. 2020-11-13796, approved 18 November 2020 and the University of Rochester, study ID STUDY0005616, approved 25 November 2020.

**Informed Consent Statement:** All subjects gave their informed consent for inclusion in the study. Written participant consent was waived due to the determination of "exempt" status by the Institutional Review Boards at University of Rochester and the University of California Berkeley.

**Data Availability Statement:** In order to protect the privacy of interview respondents, interview transcripts from this research cannot be made publicly available.

Acknowledgments: The authors would like to thank these individuals for their important contributions to this research and information about their colleges' wastewater surveillance systems: Aaron Best, Walter Betancourt, Cindi K. Brinkman, Logan Bullough, Lifang Chiang, Erik R. Coats, Ryan Dupont, David Freedman, Elmer Johnson, Rob Knight, Karl Korfmacher, Erin K. Lipp, Erin A. Mack, Christopher Maroney, Simona Matsoyan, Alan Palmer, Ian Pepper, Shalina Shahin, Lachlan Squair, Eva M. Top, and Rogelio Zuniga-Montanez. The content of this manuscript is solely the responsibility of the authors and does not necessarily represent the views of contributors, interviewees, or institutions included in the study.

Conflicts of Interest: The authors declare no conflict of interest.

### References

- Peiser, J. The University of Arizona Says It Caught a Dorm's Covid-19 Outbreak before It Started. Its Secret Weapon: Poop. *The Washington Post*, 28 August 2021. Available online: https://www.washingtonpost.com/nation/2020/08/28/arizona-coronavirus-wastewater-testing/(accessed on 20 April 2021).
- Betancourt, W.Q.; Schmitz, B.W.; Innes, G.K.; Prasek, S.M.; Brown, K.M.P.; Stark, E.R.; Foster, A.R.; Sprissler, R.S.; Harris, D.T.; Sherchan, S.P.; et al. COVID-19 containment on a college campus via wastewater-based epidemiology, targeted clinical testing and an intervention. *Sci. Total Environ.* 2021, 779, 146408. [CrossRef] [PubMed]
- 3. University of California Merced COVID19Poops Dashboard. Available online: https://www.covid19wbec.org/covidpoops19 (accessed on 26 January 2021).
- Asghar, H.; Diop, O.M.; Weldegebriel, G.; Malik, F.; Shetty, S.; El Bassioni, L.; Akande, A.O.; Al Maamoun, E.; Zaidi, S.; Adeniji, A.J. Environmental surveillance for polioviruses in the Global Polio Eradication Initiative. *J. Infect. Dis.* 2014, 210, S294–S303. [CrossRef] [PubMed]
- Wölfel, R.; Corman, V.M.; Guggemos, W.; Seilmaier, M.; Zange, S.; Müller, M.A.; Niemeyer, D.; Jones, T.C.; Vollmar, P.; Rothe, C. Virological assessment of hospitalized patients with COVID-2019. *Nature* 2020, 581, 465–469. [CrossRef] [PubMed]
- Ahmed, W.; Bertsch, P.M.; Bibby, K.; Haramoto, E.; Hewitt, J.; Huygens, F.; Gyawali, P.; Korajkic, A.; Riddell, S.; Sherchan, S.P. Decay of SARS-CoV-2 and surrogate murine hepatitis virus RNA in untreated wastewater to inform application in wastewaterbased epidemiology. *Environ. Res.* 2020, 191, 110092. [CrossRef] [PubMed]
- Ahmed, W.; Angel, N.; Edson, J.; Bibby, K.; Bivins, A.; O'Brien, J.W.; Choi, P.M.; Kitajima, M.; Simpson, S.L.; Li, J.; et al. First confirmed detection of SARS-CoV-2 in untreated wastewater in Australia: A proof of concept for the wastewater surveillance of COVID-19 in the community. *Sci. Total Environ.* 2020, 728, 138764. [CrossRef] [PubMed]
- Medema, G.; Heijnen, L.; Elsinga, G.; Italiaander, R.; Brouwer, A. Presence of SARS-Coronavirus-2 RNA in Sewage and Correlation with Reported COVID-19 Prevalence in the Early Stage of the Epidemic in The Netherlands. *Environ. Sci. Technol. Lett.* 2020, 7, 511–516. [CrossRef]
- Bivins, A.; North, D.; Ahmad, A.; Ahmed, W.; Alm, E.; Been, F.; Bhattacharya, P.; Bijlsma, L.; Boehm, A.B.; Brown, J.; et al. Wastewater-Based Epidemiology: Global Collaborative to Maximize Contributions in the Fight Against COVID-19. *Environ. Sci. Technol.* 2020, 54, 7754–7757. [CrossRef]
- Gonzalez, R.; Curtis, K.; Bivins, A.; Bibby, K.; Weir, M.H.; Yetka, K.; Thompson, H.; Keeling, D.; Mitchell, J.; Gonzalez, D. COVID-19 surveillance in Southeastern Virginia using wastewater-based epidemiology. *Water Res.* 2020, 186, 116296. [CrossRef]
- 11. Sherchan, S.P.; Shahin, S.; Ward, L.M.; Tandukar, S.; Aw, T.G.; Schmitz, B.; Ahmed, W.; Kitajima, M. First detection of SARS-CoV-2 RNA in wastewater in North America: A study in Louisiana, USA. *Sci. Total Environ.* **2020**, 743, 140621. [CrossRef]
- Philo, S.E.; Keim, E.K.; Swanstrom, R.; Ong, A.Q.W.; Burnor, E.A.; Kossik, A.L.; Harrison, J.C.; Demeke, B.A.; Zhou, N.A.; Beck, N.K.; et al. A comparison of SARS-CoV-2 wastewater concentration methods for environmental surveillance. *Sci. Total Environ.* 2021, 760, 144215. [CrossRef]
- 13. Ahmed, W.; Bivins, A.; Bertsch, P.M.; Bibby, K.; Choi, P.M.; Farkas, K.; Gyawali, P.; Hamilton, K.A.; Haramoto, E.; Kitajima, M.; et al. Surveillance of SARS-CoV-2 RNA in wastewater: Methods optimization and quality control are crucial for generating reliable public health information. *Curr. Opin. Environ. Sci. Health* **2020**, *17*, 82–93. [CrossRef]
- 14. Farkas, K.; Hillary, L.S.; Malham, S.K.; McDonald, J.E.; Jones, D.L. Wastewater and public health: The potential of wastewater surveillance for monitoring COVID-19. *Curr. Opin. Environ. Sci. Health* **2020**, *17*, 14–20. [CrossRef]
- Graham, K.E.; Loeb, S.K.; Wolfe, M.K.; Catoe, D.; Sinnott-Armstrong, N.; Kim, S.; Yamahara, K.M.; Sassoubre, L.M.; Mendoza Grijalva, L.M.; Roldan-Hernandez, L.; et al. SARS-CoV-2 RNA in Wastewater Settled Solids Is Associated with COVID-19 Cases in a Large Urban Sewershed. *Environ. Sci. Technol.* 2021, *55*, 488–498. [CrossRef]
- Peccia, J.; Zulli, A.; Brackney, D.E.; Grubaugh, N.D.; Kaplan, E.H.; Casanovas-Massana, A.; Ko, A.I.; Malik, A.A.; Wang, D.; Wang, M.; et al. Measurement of SARS-CoV-2 RNA in wastewater tracks community infection dynamics. *Nat. Biotechnol.* 2020, 38, 1164–1167. [CrossRef]
- 17. Stadler, L.B.; Ensor, K.; Clark, J.R.; Kalvapalle, P.; LaTurner, Z.W.; Mojica, L.; Terwilliger, A.L.; Zhuo, Y.; Ali, P.; Avadhanula, V.; et al. Wastewater Analysis of SARS-CoV-2 as a Predictive Metric of Positivity Rate for a Major Metropolis. *medRxiv* 2020. [CrossRef]
- 18. Wu, F.; Zhang, J.; Xiao, A.; Gu, X.; Lee, W.L.; Armas, F.; Kauffman, K.; Hanage, W.; Matus, M.; Ghaeli, N.; et al. SARS-CoV-2 Titers in Wastewater Are Higher than Expected from Clinically Confirmed Cases. *mSystems* **2020**, *5*. [CrossRef]
- 19. Ohio Department of Health Ohio Coronavirus Wastewater Monitoring Network. Available online: https://coronavirus.ohio. gov/wps/portal/gov/covid-19/dashboards/other-resources/wastewater (accessed on 25 January 2021).
- 20. Oregon Health Authority Oregon's SARS-CoV-2 Wastewater Monitoring. Available online: https://public.tableau.com/profile/ oregon.health.authority.covid.19#!/vizhome/OregonsSARS-CoV-2WastewaterMonitoring/WastewaterDashboard (accessed on 1 February 2021).
- 21. CDC (Centers for Disease Control and Prevention) National Wastewater Surveillance System. Available online: https://www.cdc.gov/coronavirus/2019-ncov/cases-updates/wastewater-surveillance.html (accessed on 25 January 2021).
- 22. Larsen, D.A.; Wigginton, K.R. Tracking COVID-19 with Wastewater. Nat. Biotechnol. 2020, 38, 1151–1153. [CrossRef]
- 23. Randazzo, W.; Truchado, P.; Cuevas-Ferrando, E.; Simón, P.; Allende, A.; Sánchez, G. SARS-CoV-2 RNA in Wastewater Anticipated COVID-19 Occurrence in a Low Prevalence Area. *Water Res.* **2020**, *181*, 115942. [CrossRef]

- 24. Buitrago-Garcia, D.; Egli-Gany, D.; Counotte, M.J.; Hossmann, S.; Imeri, H.; Ipekci, A.M.; Salanti, G.; Low, N. Occurrence and transmission potential of asymptomatic and presymptomatic SARS-CoV-2 infections: A living systematic review and meta-analysis. *PLoS Med.* **2020**, *17*, e1003346. [CrossRef]
- 25. Wang, X.; Zheng, J.; Guo, L.; Yao, H.; Wang, L.; Xia, X.; Zhang, W. Fecal viral shedding in COVID-19 patients: Clinical significance, viral load dynamics and survival analysis. *Virus Res.* **2020**, *289*, 198147. [CrossRef]
- 26. Randazzo, W.; Cuevas-Ferrando, E.; Sanjuán, R.; Domingo-Calap, P.; Sánchez, G. Metropolitan wastewater analysis for COVID-19 epidemiological surveillance. *Int. J. Hyg. Environ. Health* **2020**, 230, 113621. [CrossRef]
- 27. Hart, O.E.; Halden, R.U. Computational analysis of SARS-CoV-2/COVID-19 surveillance by wastewater-based epidemiology locally and globally: Feasibility, economy, opportunities and challenges. *Sci. Total Environ.* **2020**, *730*, 138875. [CrossRef]
- 28. Medema, G.; Been, F.; Heijnen, L.; Petterson, S. Implementation of Environmental Surveillance for SARS-CoV-2 Virus to Support Public Health Decisions: Opportunities and Challenges. *Curr. Opin. Environ. Sci. Health* **2020**, *17*, 49–71. [CrossRef]
- 29. Xagoraraki, I. Can We Predict Viral Outbreaks Using Wastewater Surveillance? J. Environ. Eng. 2020, 146, 01820003. [CrossRef]
- 30. Daughton, C.G. Wastewater surveillance for population-wide Covid-19: The present and future. *Sci. Total Environ.* **2020**, *736*, 139631. [CrossRef]
- Polo, D.; Quintela-Baluja, M.; Corbishley, A.; Jones, D.L.; Singer, A.C.; Graham, D.W.; Romalde, J.L. Making waves: Wastewaterbased epidemiology for COVID-19–approaches and challenges for surveillance and prediction. *Water Res.* 2020, 186, 116404. [CrossRef]
- 32. Hassard, F.; Lundy, L.; Singer, A.C.; Grimsley, J.; Cesare, M.D. Innovation in wastewater near-source tracking for rapid identification of COVID-19 in schools. *Lancet Microbe* 2021, 2, e4–e5. [CrossRef]
- 33. Joh, E.E. *COVID-19 Sewage Testing as a Police Surveillance Infrastructure;* Social Science Research Network: Rochester, NY, USA, 2020.
- 34. Gable, L.; Ram, N.; Ram, J.L. Legal and Ethical Implications of Wastewater Sars-CoV-2 Monitoring for COVID-19 Surveillance. *J. Law Biosci.* **2020**, *7*, Isaa039. [CrossRef]
- 35. CoSeS. *Communicating Sewage Surveillance for COVID-19*; CoSeS, 2021. Available online: https://sites.uwm.edu/coses/ (accessed on 20 April 2021).
- Research Coordination Network. Wastewater Surveillance of SARS-CoV-2; National Science Foundation: Alexandria, VA, USA, 2020. Available online: https://www.nsf.gov/awardsearch/showAward?AWD\_ID=2038087&HistoricalAwards=false (accessed on 20 April 2021).
- 37. National Academies College COVID-19 Testing Strategies Webinar Series. Available online: https://www.nationalacademies. org/our-work/college-covid-19-testing-strategies-webinar-series (accessed on 20 January 2021).
- 38. Tong, A.; Flemming, K.; McInnes, E.; Oliver, S.; Craig, J. Enhancing transparency in reporting the synthesis of qualitative research: ENTREQ. *BMC Med. Res. Methodol.* **2012**, *12*, 181. [CrossRef]
- 39. Tong, A.; Sainsbury, P.; Craig, J. Consolidated criteria for reporting qualitative research (COREQ): A 32-item checklist for interviews and focus groups. *Int. J. Qual. Health Care* 2007, 19, 349–357. [CrossRef]
- 40. CDC (Centers for Disease Control and Prevention) COVID-19 Cases, Deaths, and Trends in the US | CDC COVID Data Tracker. Available online: https://covid.cdc.gov/covid-data-tracker (accessed on 20 January 2021).
- 41. Liu, P.; Ibaraki, M.; VanTassell, J.; Geith, K.; Cavallo, M.; Kann, R.; Moe, C. A Novel COVID-19 Early Warning Tool: Moore Swab Method for Wastewater Surveillance at an Institutional Level. *medRxiv* 2020. [CrossRef]
- 42. Ahmed, W.; Bivins, A.; Bertsch, P.M.; Bibby, K.; Gyawali, P.; Sherchan, S.P.; Simpson, S.L.; Thomas, K.V.; Verhagen, R.; Kitajima, M.; et al. Intraday variability of indicator and pathogenic viruses in 1-h and 24-h composite wastewater samples: Implications for wastewater-based epidemiology. *Environ. Res.* **2021**, *193*, 110531. [CrossRef] [PubMed]
- 43. Curtis, K.; Keeling, D.; Yetka, K.; Larson, A.; Gonzalez, R. Wastewater SARS-CoV-2 Concentration and Loading Variability from Grab and 24-Hour Composite Samples. *medRxiv* 2020. [CrossRef]
- 44. Kilaru, P.; Larsen, D.; Monk, D. Design and utilization of homemade wastewater samplers during the COVID-19 pandemic. *engrXiv* 2020. [CrossRef]
- 45. Pecson, B.M.; Darby, E.; Haas, C.N.; Amha, Y.M.; Bartolo, M.; Danielson, R.; Dearborn, Y.; Giovanni, G.D.; Ferguson, C.; Fevig, S.; et al. Reproducibility and sensitivity of 36 methods to quantify the SARS-CoV-2 genetic signal in raw wastewater: Findings from an interlaboratory methods evaluation in the U.S. *Environ. Sci. Water Res. Technol.* **2021**. [CrossRef]
- 46. CNN (Cable News Network) Utah State University: 287 Students Quarantined after Covid-19 Found in Wastewater from Four Dorms. Available online: https://www.cnn.com/2020/09/01/health/us-coronavirus-tuesday/index.html (accessed on 20 January 2021).
- 47. Smith, T.; Cassell, G.; Bhatnagar, A. Wastewater Surveillance Can Have a Second Act in COVID-19 Vaccine Distribution. *JAMA Health Forum* **2021**, 2, e201616. [CrossRef]
- Siena College Looking for Clues in the Toilet. Available online: https://www.siena.edu/news/story/looking-for-clues-in-thetoilet/ (accessed on 20 January 2021).
- 49. Amoah, I.D.; Kumari, S.; Bux, F. Coronaviruses in wastewater processes: Source, fate and potential risks. *Environ. Int.* 2020, 143, 105962. [CrossRef]
- 50. Travis, S.A.; Best, A.A.; Bochniak, K.S.; Dunteman, N.D.; Fellinger, J.; Folkert, P.D.; Koberna, T.; Kopek, B.G.; Krueger, B.P.; Pestun, J. Providing a safe, in-person, residential college experience during the COVID-19 pandemic. *medRxiv* 2021. [CrossRef]

- 51. Gibas, C.; Lambirth, K.; Mittal, N.; Juel, M.A.I.; Barua, V.B.; Brazell, L.R.; Hinton, K.; Lontai, J.; Stark, N.; Young, I. Implementing building-level SARS-CoV-2 wastewater surveillance on a university campus. *Sci. Total Environ.* **2021**, *782*, 146749. [CrossRef]
- 52. Ort, C.; Lawrence, M.G.; Reungoat, J.; Mueller, J.F. Sampling for PPCPs in Wastewater Systems: Comparison of Different Sampling Modes and Optimization Strategies. *Environ. Sci. Technol.* **2010**, *44*, 6289–6296. [CrossRef]