Lawrence Berkeley National Laboratory

Recent Work

Title

Long Laser-Pulse Method of Producing Y-Ba-Cu-O Superconducting Films

Permalink

https://escholarship.org/uc/item/7s78v0kv

Authors

Balooch, M. Olander, D.R. Russo, Richard E. <u>et al.</u>

Publication Date 1989-11-01

I Lawrence Berkeley Laboratory

UNIVERSITY OF CALIFORNIA


Materials & Chemical Sciences Division

Presented at the Fall Meeting of the Materials Research Society, Boston, MA, November 26-December 1, 1989, and to be published in the Proceedings

Long Laser-Pulse Method of Producing Y-Ba-Cu-O **Superconducting Films**

M. Balooch, D.R. Olander, R.E. Russo, and W.J. Siekhaus

November 1989



Prepared for the U.S. Department of Energy under Contract Number DE-AC03-76SF00098

DISCLAIMER

This document was prepared as an account of work sponsored by the United States Government. While this document is believed to contain correct information, neither the United States Government nor any agency thereof, nor the Regents of the University of California, nor any of their employees, makes any warranty, express or implied, or assumes any legal responsibility for the accuracy, completeness, or usefulness of any information, apparatus, product, or process disclosed, or represents that its use would not infringe privately owned rights. Reference herein to any specific commercial product, process, or service by its trade name, trademark, manufacturer, or otherwise, does not necessarily constitute or imply its endorsement, recommendation, or favoring by the United States Government or any agency thereof, or the Regents of the University of California. The views and opinions of authors expressed herein do not necessarily state or reflect those of the United States Government or any agency thereof or the Regents of the University of California.

LBL-30122

Long Laser-Pulse Method of Producing Y-Ba-Cu-O Superconducting Films

M. Balooch and W.J. Siekhaus

Lawrence Livermore National Laboratory Livermore, CA 94550

R.E. Russo

Lawrence Berkeley Laboratory University of California Berkeley, CA 94720

D.R. Olander

Department of Nuclear Engineering University of California and Lawrence Berkeley Laboratory University of California Berkeley, CA 94720

November 1989

This report has been reproduced directly from the best available copy.

This work was supported under the auspices of the U.S. Department of Energy by the Lawrence Livermore National Laboratory under Contract No. W-7405-ENG-48, and the Lawrence Berkeley Laboratory under Contract No. DE-AC03-76SF00098.

LONG LASER-PULSE METHOD OF PRODUCING Y-Ba-Cu-O SUPERCONDUCTING FILMS

M. BALOOCH*, D.R. OLANDER**, R.E. RUSSO***, AND W.J. SIEKHAUS* *Lawrence Livermore National Laboratory, Livermore, California 94550 **University of California, Dept. of Nuclear Engineering and Lawrence Berkeley Laboratory, Berkeley, CA 94720 ***Lawrence Berkeley Laboratory, Berkeley, CA 94720

The quality of superconducting thin films evaporated from YBa2Cu3O7 targets has been improved using a long-pulse (ms) Nd-glass laser with 50 Jipulse energy. The film produced on SrTiO3, held at 690 C, and post-annealed at 880 C for about three hours began the transition to superconductivity at 85 K and had zero resistance at 79 K. The observed variation in film thickness corresponded to diffuse emission from the target, and no significant variation in composition as a function of angle of emission up to 40° with respect to surface normal was seen.

Most studies on laser deposition of high T_c superconducting films have employed repetitive irradiation of a superconducting target with short (ns duration) pulses, principally from excimer lasers[1]. The peak power densities are in the range $10^7 - 10^8$ W/cm² and the deposition rate is kept at a few angstroms per pulse. The angular distribution of the material emitted by this technique is reported to be non-diffuse [2], with a functional form as peaked as $\cos^8 \theta$. Moreover, the variation in composition with angle is appreciable.

Recently, we have demonstrated that low-power-density pulses from a Nd-glass laser operated in the conventional mode (non-Q-switched) can produce superconducting films of Y-Ba-Cu-O by vacuum vaporization[3]. The present work was undertaken to determine whether the film quality can be improved by varying deposition parameters such as substrate temperature and post-annealing conditions. The angular distribution of the evaporated species and the variation of the composition with angle were also measured.

The apparatus shown in Fig. 1 has been described in detail previously. In brief, a 50 J Nd-glass laser with a wavelength of 1.06 μ m produces approximately triangular pulses with baseline widths of 0.5 to 1.75 ms. The beam is focused to a spot about 2.5 mm in diameter on the target, which is a pellet of sintered YBa₂Cu₃O₇ of approximately 75% of theoretical density. The substrate is located in a vacuum chamber about 5 cm from the target and is heated by radiation from a hot tungsten filament. A small doser provides oxygen to the substrate at an equivalent pressure about 1000 times larger than the background pressure of the vacuum chamber (which is about 10⁻⁷ Torr). A 300 W rf discharge is generated at the end of the doser containing oxygen at a pressure of 200 mTorr. This arrangement is intended to produce excited oxygen molecules and atoms, which are more reactive than ground-state species and better able to replenish oxygen lost in the vaporization process.

The films were deposited on polished and cleaned SrTiO₃ substrates. Fig. 2 shows the resistance vs. temperature for three films with different substrate temperatures and post annealing conditions. For a substrate temperature of 540 C and a post-annealing time of about 15 minutes at 850 C, the onset of superconductivity was about 65 K and zero resistance was achieved at about 42 K. With additional 2 hours annealing, these temperatures were raised to 78 and 61 K, respectively. Prolonging the annealing time beyond

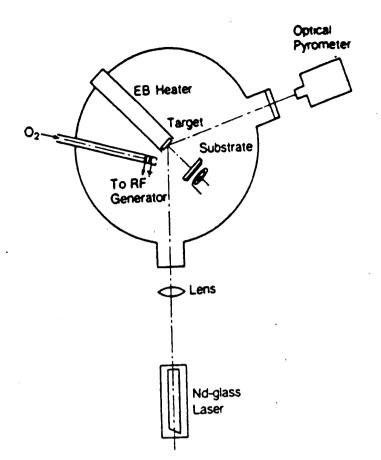
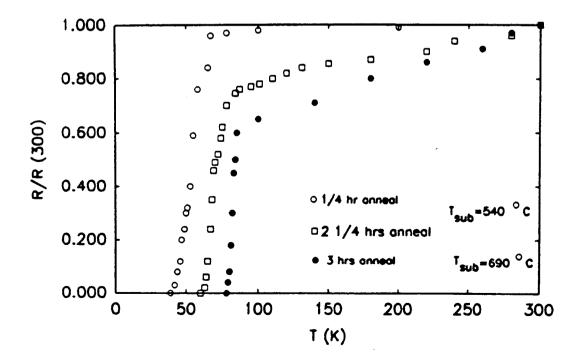


Fig. 1. Schematic diagram of the deposition system. The RF generator is employed to dissociate O_2 in the doser.



5

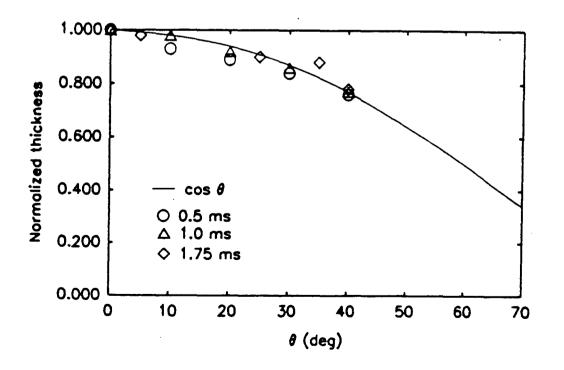
Fig. 2. Resistance vs temperature of films deposited on SrTiO₃ substrates for different substrate temperatures and annealing times.

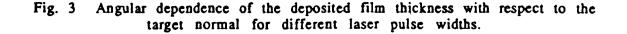
2

three hours had no appreciable effect on the transitions. However, raising the substrate temperature during deposition to 690 C and annealing for three hours at 880 C raised these temperatures to 85 K and 79 K, respectively. The improvement of the quality of the film as a result of increasing the substrate temperature suggests that inter-diffusion of the metal species in the film during deposition plays an important role in obtaining desirable structure and/or stoichiometry.

The dependences of thickness and composition on the angle of emission were obtained by mounting small pieces of silicon in an arc with radius of curvature of 5 cm and with its center on the laser beam spot on the target. The Si surfaces were partially masked by a photoresist. After the removal of the photoresist, the thickness of the films were measured by a profilometer. Fig. 3 shows the thickness variation as a function of angle for three different laser pulse widths, 0.5, 1.0 and 1.75 ms. The variation in thickness clearly suggests a cosine angular distribution for all three laser pulse widths. The films were also examined by RBS for the 1 ms pulse duration experiment. Fig. 4 shows no significant change in composition for angles up to about 40° with respect to the target-normal

It is generally believed that the high film quality obtained by the short (ns) pulse technique is the result of the low deposition rate (10 angstroms per pulse at most). The high mobility of the deposited materials is presumably responsible for establishing the desired structure and stoichiometry. Longpulse (ms) vaporization provides approximately 1000 angstroms per pulse at 50 J/pulse. However, due to the fact that the pulse is 100,000 times longer, the flux of materials arriving at the substrate is two orders of magnitude lower than in the ns pulse technique.





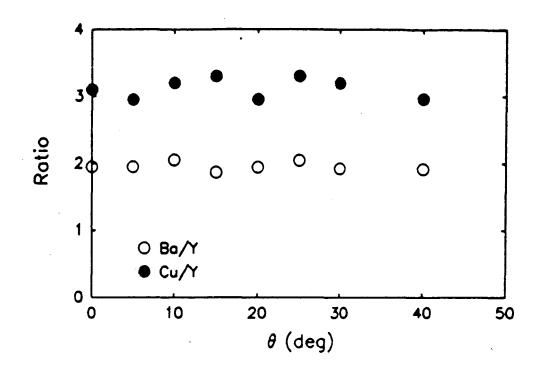


Fig. 4 Composition variation of the deposited film with angle for vaporization with pulses 1 ms long.

In summary, the deposition of high T_c superconducting films by longpulse laser vaporization produced very promising results. The transition temperature of the films were improved over earlier work by increasing the substrate temperature from 540 to 690 C. The cosine angular distribution and the insignificant variation in composition with emission angle with respect to target-normal produces high quality films over areas much larger than achievable in the ns laser pulse technique.

The long-pulse laser vaporization approach may prove to be useful in device applications and for processes such as coating tapes and wires on a quasi-continuous time scale.

Acknowledgements

Work performed under the auspices of the U.S. Department of Energy by the Lawrence Livermore National Laboratory under contract No. W-7405-ENG-48, and the Lawrence Berkeley Laboratory under contract No. DE-AC03-76SF00098.

References

- T. Venkatesan, W.D. Wu, A. Inam, and J.B. Wachtman, Appl. Phys. Lett. <u>52</u>, 1193 (1988); L. Lynds, B.R. Weinberger, G.G. Peterson, and H.A. Krasinski, ibid., <u>52</u>, 320 (1988); G. Koren, E. Polturak, B. Fisher, D. Cen and G. Kimel, ibid., <u>53</u>, 2330 (1988).
- 2) R.A. Neifeld, S. Gunapala, C. Liang, S.A. Shaheen, M. Croft, J. Price, D. Simons, and W.T. Hill, III, Appl. Phys. Lett. <u>53</u>, 703 (1988).
- 3. M. Balooch, D.R. Olander, and R.E. Russo, Appl. Phys. Lett. 55, 197 (1988).



LAWRENCE BERKELEY LABORATORY UNIVERSITY OF CALIFORNIA INFORMATION RESOURCES DEPARTMENT BERKELEY, CALIFORNIA 94720

.