UC Irvine UC Irvine Previously Published Works

Title

Neutrino-mixing-generated lepton asymmetry and the primordial 4He abundance

Permalink https://escholarship.org/uc/item/9mj0t3xd

Journal Physical Review D, 60(6)

ISSN 2470-0010

Authors

Shi, Xiangdong Fuller, George M Abazajian, Kevork

Publication Date 1999-09-15

DOI

10.1103/physrevd.60.063002

Peer reviewed

Neutrino-mixing-generated lepton asymmetry and the primordial ⁴He abundance

Xiangdong Shi, George M. Fuller, and Kevork Abazajian

Department of Physics, University of California, San Diego, La Jolla, California 92093-0319

(Received 11 February 1999; published 20 August 1999)

It has been proposed that an asymmetry in the electron neutrino sector may be generated by resonant active-sterile neutrino transformations during big bang nucleosynthesis (BBN). We calculate the change in the primordial ⁴He yield *Y* resulting from this asymmetry, taking into account both the time evolution of the ν_e and $\overline{\nu}_e$ distribution function and the spectral distortions in these. We calculate this change in two schemes: (1) a lepton asymmetry generated by ν_e mixing with a lighter right-handed sterile neutrino ν_s , and (2) a lepton asymmetry generated by a $\nu_{\tau} \leftrightarrow \nu_s$ or $\nu_{\mu} \leftrightarrow \nu_s$ transformation which is subsequently partially converted to an asymmetry in the $\nu_e \overline{\nu}_e$ sector by a matter-enhanced active-active neutrino transformation. In the first scheme, we find that the percentage change in *Y* is between -1% and 9% (with the sign depending on the sign of the asymmetry), bounded by the Majorana mass limit $m_{\nu_e} \lesssim 1$ eV. In the second scheme, the maximal percentage increase in *Y* is $\lesssim 5\%$ for $m_{\nu_{\mu}}^2, \nu_{\tau} - m_{\nu_s}^2 \lesssim 10^4$ eV. We conclude that the change in the primordial ⁴He yield induced by a neutrino-mixing-generated lepton number asymmetry can be substantial in the upward direction, but limited in the downward direction. [S0556-2821(99)01418-6]

PACS number(s): 14.60.Pq, 14.60.St, 26.35.+c, 95.30.Cq

I. INTRODUCTION

It has been known that a resonant active-sterile neutrino transformation during the big bang nucleosynthesis (BBN) epoch can generate lepton number asymmetries in the active neutrino sectors [1–4]. The generated lepton number asymmetry $L_{\nu_{\alpha}}$ (with ν_{α} being any of the three active neutrino species) has an order of magnitude

$$L_{\nu_{\alpha}} = \frac{n_{\nu_{\alpha}} - n_{\overline{\nu}_{\alpha}}}{n_{\gamma}} \sim \pm \frac{\left|\delta m^2 / \mathrm{eV}^2\right|}{10(T/\mathrm{MeV})^4} \quad \text{for } |L_{\nu_{\alpha}}| \ll 0.1.$$
(1)

In this equation, *n* is the particle proper number density, $\delta m^2 \equiv m_{\nu_1}^2 - m_{\nu_2}^2$, and *T* is the temperature of the universe.

The asymmetry may have an appreciable impact on the the primordial ⁴He abundance *Y* if it is in the ν_e sector and if its magnitude at the weak freeze-out temperature $T \sim 1$ MeV is $|L_{\nu_e}| \gtrsim 0.01$. The resulting change of the primordial ⁴He abundance, ΔY , however, is not easy to estimate. Not only is the generated asymmetry a function of time, but also the ν_e or $\overline{\nu}_e$ energy spectrum is distorted by mixing (in a time-dependent fashion as well). Therefore, previous attempts [5] to estimate ΔY in this lepton number generation scenario, employing BBN calculations based on a constant asymmetry and a thermal neutrino spectrum for electron-type neutrinos, is overly simplistic and may yield inaccurate results.

In this paper, we discuss in detail the time evolution of L_{ν_e} and the distortion in the ν_e or $\overline{\nu}_e$ spectrum in this neutrino-mixing-driven lepton number asymmetry generating scenario. We then calculate ΔY taking into account these time-dependent and energy-dependent effects by modifying the standard BBN code accordingly. We consider two schemes: a direct one and an indirect one.

The direct scheme involves a direct resonant $\nu_e \leftrightarrow \nu_s$ transformation which generates L_{ν_e} [1,2]. The indirect one first has a lepton asymmetry generated via a resonant $\nu_{\mu} \leftrightarrow \nu_s$ or $\nu_{\tau} \leftrightarrow \nu_s$ transformation and then has the asymmetry partially transferred into L_{ν_e} by an active-active $\nu_{\mu} \leftrightarrow \nu_e$ or $\nu_{\tau} \leftrightarrow \nu_e$ transformation [5]. In both cases, Eq. (1) indicates that the active-sterile channel requires $m_{\nu_{\alpha}}^2 - m_{\nu_s}^2 \gtrsim 0.1 \text{ eV}^2$ to generate $|L_{\nu_{\alpha}}| \gtrsim 0.01$ at a temperature $T \sim 1$ MeV. This implies $m_{\nu_{\alpha}} \gtrsim 0.3$ eV. In addition, the effective mixing angles associated with these neutrino oscillation channels have to be large enough to generate lepton number asymmetries efficiently, but not so large as to produce too many ν_s 's before or during the onset of the process. The excess ν_s 's may not only suppress the lepton number generation, but also yield a ⁴He mass fraction that is too large [2,6]. These conditions can be quantified as

$$|\delta m^2/\mathrm{eV}^2|^{1/6}\mathrm{sin}^22\,\theta \gtrsim 10^{-11},$$
 (2)

$$|\delta m^2/eV^2|\sin^4 2\theta \lesssim 10^{-9}(10^{-7})$$
 for $\nu_{\alpha} = \nu_e(\nu_{\mu}, \nu_{\tau}),$
(3)

where θ is the vacuum mixing angle.

The change in the predicted primordial ⁴He abundance can go either way, depending on whether L_{ν_e} is positive (decreasing Y) or negative (increasing Y). Our detailed BBN calculations show that in the direct scheme, we have $-0.002 \le \Delta Y \le 0.022$, bounded by the ν_e Majorana mass limit $m_{\nu_e} \le 1$ eV. This possible change in Y is significant compared to the uncertainty involved in the Y measurements. [The measured primordial ⁴He abundance from Olive *et al.* is $Y=0.234\pm0.002(\text{stat})\pm0.005(\text{syst})$ [7], while another group claims $Y=0.244\pm0.002$ [8].] In fact, an increase in Y of magnitude ≥ 0.01 due to a large negative L_{ν_e} would already be inconsistent with observations. In the indirect scheme, we find that the maximal possible reduction in Y is 0.005. The expected increase of Y goes up with $m_{\nu_{\mu},\nu_{\tau}}^2 - m_{\nu_s}^2$, and can be as high as 0.013 for $m_{\nu_{\mu},\nu_{\tau}}^2 - m_{\nu_s}^2 \sim 10^4$ eV². In both schemes, ΔY is rather limited in the negative direction. The possible reduction in Y, resulting from a positive L_{ν_e} , may to some degree narrow the gap between the lower Y measurement [7] and the standard BBN prediction ($Y=0.246\pm0.001$ [9] assuming a primordial deuterium abundance D/H $\approx 3.4\pm0.3\times10^{-5}$ [10]). We note, however, that the maximal reduction of $\Delta Y \approx -0.005$ is achieved only in the indirect scheme when $m_{\nu_{\mu},\nu_{\tau}}^2 - m_{\nu_s}^2 \sim 100-300 \text{ eV}^2$, implying an unstable ν_{μ} or ν_{τ} with $m_{\nu_{\mu},\nu_{\tau}} \approx 15 \text{ eV}$ [4].

II. GENERATION OF LEPTON ASYMMETRY BY RESONANT ACTIVE-STERILE NEUTRINO TRANSFORMATION

The formalism of active-sterile neutrino transformation and associated amplification of lepton asymmetry when $\delta m^2 \equiv m_{\nu_s}^2 - m_{\nu_a}^2 < 0$ has been discussed extensively elsewhere [1-3,6,11]. Here we summarize the main conclusions of these papers, and then concentrate our discussion on the final stage of the amplification process, when *T* approaches the weak freeze-out temperature ~1 MeV.

For $\nu_{\alpha} \leftrightarrow \nu_s$ transformation with $\delta m^2 < 0$, a resonance occurs at

$$T_{\rm res} \approx T_0 \left(\frac{E}{T}\right)^{-1/3} \left| \frac{\delta m^2 \cos 2\theta}{1 \ \mathrm{eV}^2} \right|^{1/6}, \tag{4}$$

where $T_0 \approx 19$ (22) MeV for $\alpha = e(\mu, \tau)$, and E/T is the neutrino energy normalized by the ambient temperature. Below $T_{\rm res}$, lepton asymmetry may be amplified to asymptotically approach one of the two values in Eq. (1). Before this asymptotic value is reached, however, there is a brief "chaotic" phase in which $L_{\nu_{\alpha}}$ oscillates around zero [2]. As a result, the sign of $L_{\nu_{\alpha}}$ that emerges from the chaotic phase is unpredictable. We should point out that the detailed numerical evolution of the generated lepton number remains controversial. For example, whether or not the evolution of the lepton number represents true chaos is not precisely known. However, our BBN arguments simply rely on the sensitivity of the generated lepton number to the neutrino oscillation parameters. This sensitivity leads to a causality consideration on the sign of the generated lepton number. A discussion of the causality consideration can be found in Ref. [12].

It is not surprising that at these two asymptotic $L_{\nu_{\alpha}}$ values, either $\nu_{\alpha} \leftrightarrow \nu_s$ (if $L_{\nu_{\alpha}} < 0$) or $\overline{\nu}_{\alpha} \leftrightarrow \overline{\nu}_s$ (if $L_{\nu_{\alpha}} > 0$), undergoes a resonant transition due to matter effects. The system maintains the growth of $L_{\nu_{\alpha}}$ by converting one of $\nu_{\alpha}/\overline{\nu}_{\alpha}$ resonantly but suppressing the transformation of the other. Of course, not all ν_{α} or $\overline{\nu}_{\alpha}$ undergo the resonant transformation, because neutrinos in the early universe have an energy distribution and the resonance condition is energy dependent.

When $L_{\nu_{\alpha}}$ is small, even the resonant conversion of a small fraction of either ν_{α} or $\overline{\nu}_{\alpha}$ with energy E_{res} will be enough to maintain the growth of $L_{\nu_{\alpha}}$. To quantify the above arguments, we note that the effective potential $\mathbf{V} = (V_x, V_y, V_z)$ of the $\nu_{\alpha} \leftrightarrow \nu_s$ transformation channel is

$$V_{x} = -\frac{\delta m^{2}}{2E} \sin 2\theta, \quad V_{y} = 0,$$
$$V_{z} = -\frac{\delta m^{2}}{2E} \cos 2\theta + V_{\alpha}^{L} + V_{\alpha}^{T}.$$
(5)

The contribution from matter-antimatter asymmetries (matter effect) is [13]

$$W_{\alpha}^{L} \approx \pm 0.35 G_{F} T^{3} \bigg[L_{0} + 2L_{\nu_{\alpha}} + \sum_{\nu_{\beta} \neq \nu_{\alpha}} L_{\nu_{\beta}} \bigg],$$
 (6)

where G_F is the Fermi constant, and $L_0 \sim 10^{-9}$ represents the contributions from the baryonic asymmetry as well as the asymmetry in electron positions. The "+" sign is for the neutrino oscillation channel, and the "-" sign is for the anti-neutrino oscillation channel. The contribution from the thermal neutrino background is V_{α}^T , whose value is [13]

$$V_{\alpha}^{T} \approx -A \frac{n_{\nu_{\alpha}} + n_{\bar{\nu}_{\alpha}}}{n_{\gamma}} G_{F}^{2} E T^{4}, \qquad (7)$$

where $A \approx 110$ (30) for $\alpha = e$ (μ or τ). The effective matter mixing angle at temperature *T* is

$$\sin 2\,\theta_{\rm eff} = \frac{V_x}{(V_x^2 + V_z^2)^{1/2}},\tag{8}$$

which reduces to vacuum mixing when V_{α}^{L} and V_{α}^{T} are zero.

Several physical processes with different times scales are involved in the resonant $\nu_{\alpha} \leftrightarrow \nu_s$ transformation process: (1) the local neutrino oscillation rate $|\mathbf{V}|$, (2) the weak interaction rate $\Gamma \sim 4G_F^2 T^5$, (3) the Hubble expansion rate H $= -\dot{T}/T = 5.5T^2/m_{\rm pl}$ where $m_{\rm pl} \approx 1.22 \times 10^{28}$ eV is the Planck mass, (4) the rate of change of $|\mathbf{V}|$, $|\dot{\mathbf{V}}|/|\mathbf{V}|$, caused by the change of lepton asymmetry and the Hubble expansion. If any one of the rates is much larger than the others, we may consider all the other processes as perturbations, which simplifies the picture greatly. For example, if $|\mathbf{V}|$ dominates, we may consider the system as an ordinary neutrino transformation system with an effective mixing angle as in Eq. (8) and with all physical variables changing adiabatically. If the weak interaction dominates, each weak scattering acts as a "measurement" to the mixing system, effectively reducing the mixture to flavor eigenstates ν_{α} and ν_{s} . The neutrino transformation is hence suppressed, with a reduced $\sin 2\theta_{\rm eff} = V_x / (\Gamma/2)$. If the Hubble expansion dominates, the other processes are essentially "frozen out." This is the case at $T \leq 1$ MeV when the two-body weak interaction freezes out and the neutron-to-proton ratio becomes fixed (other than from the free neutron decay process). If $|\dot{\mathbf{V}}|$ dominates over $|\mathbf{V}|$, the neutrino amplitude evolution becomes nonadiabatic.

The ratios of the first three rates are

$$\left|\frac{V_x}{\Gamma}\right| \approx 5 \times 10^8 \left(\frac{|\delta m^2|}{\mathrm{eV}^2}\right) \left(\frac{T}{\mathrm{MeV}}\right)^{-6} \sin 2\theta, \qquad (9)$$

$$\left|\frac{V_x}{H}\right| \approx 10^9 \left(\frac{|\delta m^2|}{\text{eV}^2}\right) \left(\frac{T}{\text{MeV}}\right)^{-3} \sin 2\theta, \qquad (10)$$

$$\frac{\Gamma}{H} \approx \left(\frac{T}{\text{MeV}}\right)^3.$$
(11)

In these ratios, an average E=3.15T is assumed. Since we are only concerned with $|\delta m^2| \ge 0.1 \text{ eV}^2$, as long as $\sin 2\theta \ge 10^{-6}$ [the minimal mixing required to amplify $L_{\nu_{\alpha}}$, see Eq. (2)], the neutrino transformation rate easily dominates over the Hubble expansion and the weak interaction at $T \sim 1$ MeV.

We always have $\dot{V}_x = HV_x$. At $T \leq T_{res}/2$, and away from resonances so that we can assume $V_{\alpha}^T \ll |\delta m^2|/2E \sim V_{\alpha}^L$ $\sim V_z$, we have $|\dot{V}_z| \sim |(H - \dot{L}_{\nu_{\alpha}}/L_{\nu_{\alpha}})V_z| \sim |HV_z|$. [Note that $L_{\nu_{\alpha}}$ is limited to the T^{-4} growth in Eq. (1).] Therefore, at $T \leq T_{res}/2$, the active-sterile neutrino transformation channels in our problem can be treated as ordinary oscillation channels with adiabatically varying mixing parameters except possibly at the resonances. We will discuss the question of adiabaticity at resonances later.

At $T \lesssim T_{\rm res}/2$ when we can neglect V_{α}^{T} , the resonance condition $V_{z} = -\delta m^{2}/2E \cos 2\theta + V_{\alpha}^{L} = 0$ gives the asymptotic values of $L_{\nu_{\alpha}}$ in Eq. (1). Note that for $L_{\nu_{\alpha}} < 0$ ($L_{\nu_{\alpha}} > 0$) the ν_{α} ($\bar{\nu}_{\alpha}$) transformation channel is matter enhanced. The fraction *F* of resonantly converted ν_{α} ($\bar{\nu}_{\alpha}$) in the total ν_{α} ($\bar{\nu}_{\alpha}$) distribution is

$$F \sim 2 \left| V_x \frac{\mathrm{d}\boldsymbol{\epsilon}}{\mathrm{d}V_z} \right|_{\boldsymbol{\epsilon}_{\mathrm{res}}} f(\boldsymbol{\epsilon}_{\mathrm{res}}) \approx 2 \boldsymbol{\epsilon}_{\mathrm{res}} \sin 2 \theta f(\boldsymbol{\epsilon}_{\mathrm{res}})$$
(12)

where $\epsilon \equiv E/T$, $f(\epsilon) \approx 2\epsilon^2/3\zeta(3)(1+e^{\epsilon})$ and $\epsilon_{\rm res}$ satisfies $V_z(\epsilon_{\rm res}) = 0$. The resonance $\epsilon_{\rm res}$ remains stationary (or varies very slowly) and $L_{\nu_{\alpha}} \propto T^{-4}$ if

$$|L_{\nu_{\alpha}}| \lesssim \frac{3}{8} F \sim \frac{3}{4} \epsilon_{\rm res} \sin 2\theta f(\epsilon_{\rm res}) \sim 0.1 \sin 2\theta.$$
(13)

In general, the stationary $\epsilon_{\rm res}$ has a value $\sim \mathcal{O}(0.1)$ [3,4]. When $|L_{\nu_{\alpha}}| > 0.1 \sin 2\theta$, $|L_{\nu_{\alpha}}|$ cannot keep up with the T^{-4} growth. Consequently $\epsilon_{\rm res}$ must increase as $\epsilon_{\rm res} \propto T^{-4} |L_{\nu_{\alpha}}|^{-1}$ at low temperatures when V^T can be safely neglected.

The resonance is adiabatic when the resonance region is characterized by slowly changing ϵ_{res} . As the resonance sweeps through the neutrino energy spectrum, a complete

conversion of ν_{α} to ν_s at the resonance is possible only if the following adiabatic conditions are met:

$$\left|\frac{V_x^2}{\dot{V}_z'}\right| \sim \left|\frac{V_x \sin 2\,\theta'}{H}\right| \sim 10^9 \left(\frac{|\delta m^2|}{\mathrm{eV}^2}\right) \left(\frac{T}{\mathrm{MeV}}\right)^{-3} \sin^2 2\,\theta \gg 1$$
(14)

and

$$2\left|V_{x}\frac{\mathrm{d}\epsilon}{\mathrm{d}V_{z}}\right|_{\epsilon_{\mathrm{res}}}f(\epsilon_{\mathrm{res}})\left|\frac{\mathrm{d}\epsilon_{\mathrm{res}}}{\mathrm{d}L_{\nu_{\alpha}}}\right| \gtrsim V_{x}\left|\frac{\mathrm{d}\epsilon}{\mathrm{d}V_{z}}\right|_{\epsilon_{\mathrm{res}}}.$$
 (15)

The first condition simply implies that the time scale of completing the resonance has to be much longer than the neutrino oscillation period at resonance. This is satisfied if $|\delta m^2|\sin^2 2\theta \ge 10^{-9} \text{ eV}^2$. The second condition requires that ϵ_{res} move slowly through the spectrum. This amounts to

$$L_{\nu_{\alpha}} \leq \frac{3}{4} \epsilon_{\rm res} f(\epsilon_{\rm res}),$$
 (16)

which is satisfied for ϵ_{res} 's that cover the bulk of the neutrino energy spectrum. Adiabaticity at resonances is therefore a valid assumption for $\nu_{\alpha} \leftrightarrow \nu_s$ mixing with vacuum mixing angles which are not too small but which are still within the BBN bound, Eq. (3).

Given adiabaticity, the growth of $L_{\nu_{\alpha}}$ (assumed to be positive for simplicity and no loss of generality) as ϵ_{res} sweeps through the neutrino energy spectrum can be easily estimated by solving

$$L_{\nu_{\alpha}}(T) \approx \frac{3}{8} \int_{0}^{\epsilon_{\text{res}}(T)} \beta f(\epsilon) d\epsilon$$
 (17)

and the resonance condition $V_z(\epsilon_{\rm res})=0$ which at low temperatures is equivalent to

$$\epsilon_{\rm res}(T) \approx \frac{\left|\delta m^2 / {\rm eV}^2\right|}{16 (T/{\rm MeV})^4 L_{\nu_{\alpha}}}.$$
(18)

In Eq. (17), β takes account of the effect of collisions that redistribute energy among neutrinos.

We can identify two extreme cases. When the collisions are too inefficient to change the neutrino distribution at $\epsilon > \epsilon_{\rm res}$ (such as when $T \lesssim 1$ MeV), $\beta = 1$. In another limit, $\beta \approx 1 - 8L_{\nu_{\alpha}}/3$ which obtains when the collisions are highly efficient (such as when $T \gtrsim 1$ MeV) and neutrinos are always distributed thermally. Equations (17) and (18) give a solution in fair agreement with the results obtained by solving Eq. (18) of Foot and Volkas [5]. In Fig. 1 we plot our results in terms of $L_{\nu_{\alpha}}$ vs $m_{\nu_{\alpha}}^2 - m_{\nu_s}^2$ at various temperatures. From Fig. 1 we can deduce a power law relation applicable to $|L_{\nu_{\alpha}}| \lesssim 0.1$:

$$|L_{\nu_{\alpha}}| \approx 0.05 |\delta m^2 / eV^2|^{2/3} (T/MeV)^{-8/3}.$$
 (19)

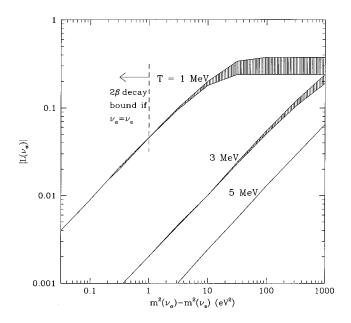


FIG. 1. The magnitude of lepton asymmetry as a function of δm^2 at various temperatures. The bands denote the range of the asymmetry enclosed by the two extreme cases: (1) collisions are completely inefficient (upper limits); (2) collisions are completely efficient (lower limits).

We note that this power law applies only in the stage when the resonance sweeps through the neutrino energy spectrum. When the resonance is stationary [Eq. (13)], the dependence is $|L_{\nu_{-}}| \propto |\delta m^{2}|T^{-4}$ instead.

The asymmetry $L_{\nu_{\alpha}}$ is generated as the resonance conversion region moves up through the neutrino energy spectrum. This suggests a distortion of the ν_{α} (or $\bar{\nu}_{\alpha}$) energy spectrum (see also Ref. [14]). Indeed, when $L_{\nu_{\alpha}} \lesssim 0.1$, most of the $L_{\nu_{\alpha}}$ is generated at the lowest temperatures [Eq. (19)], when the neutrino scattering processes that tend to thermalize the neutrino spectrum are the most inefficient. The fact that the resonant transformation of ν_{α} to ν_{s} (or $\bar{\nu}_{\alpha} \rightarrow \bar{\nu}_{s}$) starts at lower neutrino energies only further deepens the inefficiency of neutrino re-thermalization, as neutrino interaction cross sections scale roughly linearly with neutrino energies. In Fig. 2,

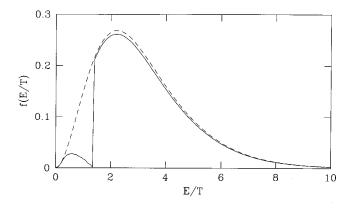


FIG. 2. The solid curve: the calculated ν_{α} ($\alpha = e, \mu, \tau$) distribution function. The dashed curve: an unperturbed thermal neutrino distribution function with zero chemical potential.

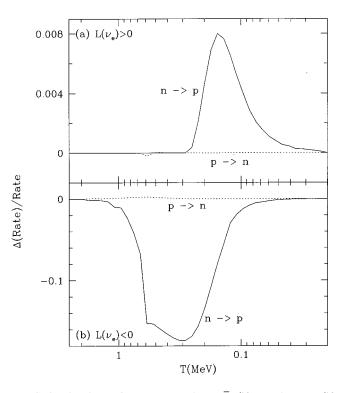


FIG. 3. The change in $n \leftrightarrow p$ rates due to $\overline{\nu}_e$ (if $L_{\nu_e} > 0$) or ν_e (if $L_{\nu_e} < 0$) spectral distortion for $m_{\nu_e}^2 - m_{\nu_e}^2 = 1$ eV².

we plot a semi-analytical calculation of the ν_{α} spectrum at T=1 MeV for a $\nu_{\alpha} \rightarrow \nu_{s}$ resonant transformation (which generates a negative $L_{\nu_{\alpha}}$ with $m_{\nu_{\alpha}}^2 - m_{\nu_{\alpha}}^2 = 1$ eV². In the calculation, the thermalization process is approximated as a relaxation process (with a rate Γ) driving the system toward a thermal distribution. As a result of the inefficiency of this process, for cases with $|\delta m^2| \leq 1$ eV² (so that $L_{\nu_{\alpha}} \leq 0.1$ at $T \sim 1$ MeV), the ν_{α} neutrino spectrum at and below its thermal decoupling temperature $T \sim 1$ MeV can be well approximated by a thermal spectrum with a low energy cutoff. The ν_{α} deficit below the cutoff energy results in the $L_{\nu_{\alpha}}$ asymmetry. In the mean time, $\overline{\nu}_{\alpha}$ is not subject to resonant transformation. Its spectrum is therefore not significantly changed, due to the inefficiency of neutrino pair production. (The opposite is true if $L_{\nu_{\alpha}} > 0$: the $\overline{\nu}_{\alpha}$ distribution will have its lower energy region truncated but the ν_{α} distribution will remain intact.)

III. DIRECT GENERATION OF ELECTRON-NEUTRINO ASYMMETRY BY RESONANT $\nu_e \leftrightarrow \nu_s$ TRANSFORMATIONS

If $\alpha = e$ (the direct scheme to generate an asymmetry in the $\nu_e \bar{\nu}_e$ sector), the ν_e or $\bar{\nu}_e$ spectral distortion will directly impact the neutron-to-proton ratio at the weak freeze-out temperature, and hence the ⁴He yield. Figure 3 shows the changes in $n \leftrightarrow p$ rates due to the neutrino spectral distortion in the case $m_{\nu_e}^2 - m_{\nu_s}^2 = 1$ eV². When $L_{\nu_e} > 0$ (i.e., a deficit of low energy $\bar{\nu}_e$), the major effect is an enhanced neutron decay rate at low temperatures due to the reduced Pauli

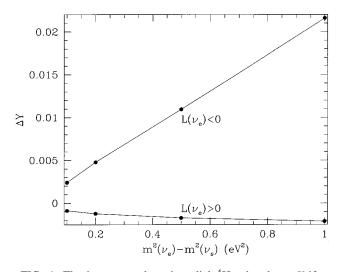


FIG. 4. The impact on the primordial ⁴He abundance *Y* if an asymmetry in $\nu_e \overline{\nu}_e$ is generated by a resonant $\nu_e \leftrightarrow \nu_s$ mixing in BBN. Baryon number density to photon number density ratio is set to $\eta = 5.1 \times 10^{-10}$.

blocking of $\bar{\nu}_e$. For reaction $p + \bar{\nu}_e \rightarrow n + e^+$, the low energy deficit in $\bar{\nu}_e$ is of little significance because only $\bar{\nu}_e$ with E > 1.9 MeV can participate in the reaction. Conversely, its reverse reaction mostly generates $\bar{\nu}_e$ at the higher end of the energy spectrum. Its rate is therefore insensitive to the spectral distortion at the lower end. When $L_{\nu_e} < 0$ (a deficit of low energy ν_e), the rate for $n + \nu_e \rightarrow p + e^-$ is significantly reduced while the reverse rate is slightly increased. Figure 4 shows the resultant ΔY from the spectral distortion as a function of $m_{\nu_e}^2 - m_{\nu_s}^2$ for both $L_{\nu_e} > 0$ and $L_{\nu_e} < 0$. The disparity between the two cases of opposite L_{ν_e} is transparent from Fig. 3: the change in $n \leftrightarrow p$ rates is much larger when $L_{\nu_e} < 0$.

The ν_e Majorana mass limit (which is uncertain by a factor of 2, ranging from $m_{\nu_e} \leq 0.45$ eV to $m_{\nu_e} \leq 1$ eV [15–17]) implies an upper limit $m_{\nu_e}^2 - m_{\nu_s}^2 \leq 1$ eV^{2.1} Figure 4 shows that the maximally allowed reduction in *Y* is only ≈ 0.0021 , about 1% of the standard prediction. But the maximally allowed increase of *Y* can be as high as ≈ 0.022 , a 9% effect. An increase this large in the predicted primordial ⁴He abundance would have already been too large to accommodate observations [7,8].

IV. INDIRECT GENERATION OF ELECTRON-NEUTRINO ASYMMETRY BY NEUTRINO TRANSFORMATIONS

For convenience in the indirect scheme, we assume that a $L_{\nu_{\tau}}$ is first generated by a $\nu_{\tau} \leftrightarrow \nu_s$ transformation process.

This asymmetry may then be transferred to L_{ν_e} by a resonant $\nu_{\tau} \leftrightarrow \nu_e$ oscillation [5]. (Ordinary oscillations without resonance cannot transfer the asymmetry efficiently.) In fact we are likely to have $\delta m_{(\tau s)}^2 \equiv m_{\nu_s}^2 - m_{\nu_\tau}^2 \approx \delta m_{(\tau e)}^2 \equiv m_{\nu_e}^2 - m_{\nu_\tau}^2$ if $m_{\nu_\tau} \gg m_{\nu_e}, m_{\nu_s}$ (which will be the case in order to have an appreciable impact on the primordial ⁴He abundance). Such a neutrino mass spectrum is consistent with a simultaneous solution of the solar neutrino problem [18] and the atmospheric neutrino problem [19]. For the moment, we will simply assume $\delta m_{(\tau s)}^2 \approx \delta m_{(\tau e)}^2$.

The matter asymmetry contributions to the effective potentials of the two neutrino transformation channels become

$$V_{(\tau s)}^{L} \approx \pm 0.35 G_{F} T^{3} (2L_{\nu_{\tau}} - L_{\nu_{e}}),$$

$$V_{(\tau e)}^{L} \approx \pm 0.35 G_{F} T^{3} (L_{\nu_{\tau}} - L_{\nu_{e}}).$$
 (20)

Apparently, the $\bar{\nu}_{\tau} \leftrightarrow \bar{\nu}_{s}$ and $\bar{\nu}_{\tau} \leftrightarrow \bar{\nu}_{e}$ resonances when $L_{\nu_{\tau}} > 0$ (or the $\nu_{\tau} \leftrightarrow \nu_{s}$ and $\nu_{\tau} \leftrightarrow \nu_{e}$ resonances when $L_{\nu_{\tau}} < 0$) do not simultaneously share the same part of the neutrino energy spectrum.

Guaranteed adiabaticity [i.e., satisfying Eq. (14)], the efficiency of resonant neutrino conversion is still determined by whether or not the neutrino collision time scale dominates over the time scale for a complete ν_{τ} to ν_{e} (or $\bar{\nu}_{\tau}$ to $\bar{\nu}_{e}$) transition at resonance (the resonance width). The collision time scale is important because the two resonances in Eq. (20) do not overlap, so, for example, any deficit in $\bar{\nu}_{\tau}$ caused by the $\bar{\nu}_{\tau} \leftrightarrow \bar{\nu}_{s}$ resonant transition relies on neutrino scattering to redistribute neutrinos into the energy region where the $\bar{\nu}_{\tau} \leftrightarrow \bar{\nu}_{e}$ resonance occurs. In previous work [5] this redistribution has been assumed to be instant. However, this is not a good approximation at $T \leq 5$ MeV as we will show below.

The ratio of the resonance time scale to the collision time scale is

$$\left| \frac{V_x^{(\tau e)}}{\dot{V}_z^{(\tau e)}} \right| \Gamma \sim \frac{\Gamma}{H} \sin 2 \,\theta_{(\tau e)} \sim \left(\frac{T}{\text{MeV}} \right)^3 \sin 2 \,\theta_{(\tau e)} \,.$$
(21)

Calculations based on active-active neutrino transformation in type II supernova nucleosynthesis suggest that $\sin^2 2\theta_{(\tau e)} \leq 10^{-4}$ for $m_{\nu_{\tau}}^2 - m_{\nu_{e}}^2 \geq 1$ eV² [20], and the Bugey experiment constrains $\sin^2 2\theta_{(\tau e)} \leq 0.04$ for $m_{\nu_{\tau}}^2 - m_{\nu_{e}}^2 \leq 1$ eV² [21]. Therefore, the collision time scale dictates the growth of $L_{\nu_{e}}$ at $T \leq 5$ MeV for $|\delta m_{(\tau s)}^2| \approx |\delta m_{(\tau e)}^2| \geq 1$ eV².

Above 5 MeV, the collisions may be deemed instantaneous, and the equations of Ref. [5] become valid. But a side effect of generating a large $L_{\nu_{\tau}}$ above ~5 MeV by the $\nu_{\tau} \leftrightarrow \nu_s$ mixing (by having $m_{\nu_{\tau}}^2 - m_{\nu_s}^2 \gtrsim 10^4 \text{ eV}^2$) is bringing sterile neutrinos into chemical equilibrium [6]. As a result, even though a reduction as large as $\Delta Y = -0.006$ may result from a positive L_{ν_e} alone in the indirect scheme [5], the extra sterile neutrinos produced will increase Y by at least as much by bringing $\overline{\nu}_s$ into chemical equilibrium through the $\overline{\nu}_{\tau} \leftrightarrow \overline{\nu}_s$

¹We point out that it might be possible to construct mixings between left-handed electron neutrinos and *left-handed* sterile neutrinos. In such a case the Majorana mass limit will not apply but the standard weak interaction theory will then need to be reconsidered.

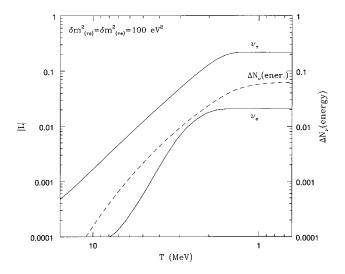


FIG. 5. The solid curves: $|L_{\nu_s}|$ and $|L_{\nu_e}|$ as a function of temperature for $m_{\nu_\tau}^2 - m_{\nu_e}^2 = m_{\nu_\tau}^2 - m_{\nu_s}^2 = 100 \text{ eV}^2$. The dashed curve: the increase in the total neutrino energy density as a function of temperature, normalized by the energy density of one thermalized active neutrino flavor with zero chemical potential.

resonant transformation. The net effect is an increase of Y instead of a reduction, even if L_{ν_e} is positive.

We again model the transfer of $L_{\nu_{a}}$ to $L_{\nu_{a}}$ by assuming that active neutrinos tend to their equilibrium distributions with a rate Γ . Figure 5 shows the growth of $L_{\nu_{a}}$, $L_{\nu_{a}}$ and the accompanying increase in the total neutrino energy density (including that of sterile neutrinos) in the units of that of one unperturbed active neutrino flavor, for one particular set of mixing parameters. Figure 5 shows that $L_{\nu_{\tau}}$ indeed grows initially according to Eq. (19), and tapers off at $L_{\nu_{\tau}} \approx 0.22$ when most of ν_{τ} or $\bar{\nu}_{\tau}$ have undergone resonances. The transfer of $L_{\nu_{\tau}}$ to $L_{\nu_{e}}$ is efficient at $T \ge 2$ MeV, but freezes out below ~ 2 MeV. It freezes out at a higher temperature than $L_{\nu_{-}}$ because the ν_{τ} - ν_{e} (or $\overline{\nu}_{\tau}$ - $\overline{\nu}_{e}$) resonance occurs at a higher energy than the ν_{τ} - ν_s (or $\bar{\nu}_{\tau}$ - $\bar{\nu}_s$) resonance [Eq. (20)]. The resonance therefore sweeps through the v_e (or \overline{v}_e) spectrum faster. The figure also shows that increase in the total neutrino energy density in this case (about 2%, or ΔN_{ν} \sim 0.07) is moderate.

The spectra of ν_e and $\overline{\nu}_e$ in the indirect scheme are only slightly distorted. Figure 6 shows the modified $\overline{\nu}_e$ spectrum when $L_{\nu_\tau}, L_{\nu_e} > 0$ for $m_{\nu_\tau}^2 - m_{\nu_e}^2 = m_{\nu_\tau}^2 - m_{\nu_s}^2 = 100 \text{ eV}^2$, compared to an unperturbed active neutrino spectrum with zero chemical potential. The distortion is small because the transfer of L_{ν_τ} into L_{ν_e} occurs in the entire energy distribution (albeit at different temperatures), unlike in the direct scheme when the generation of L_{ν_e} occurs only in low energies. The distortion in ν_e and $\overline{\nu}_e$ spectra can be well approximated by an overall multiplication factor $1 + \delta_{\pm}$. The net asymmetry is therefore $L_{\nu_e} = 3(\delta_+ - \delta_-)/8$, and the percentage increase in the $\nu_e \overline{\nu}_e$ number density due to pair production is $(\delta_+ + \delta_-)/2$.

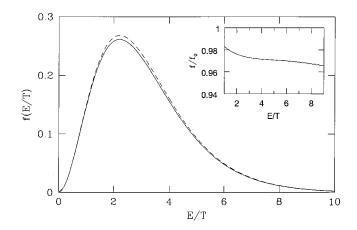


FIG. 6. The solid curve: the calculated ν_e distribution function in the indirect mixing scheme. The dashed curve: an unperturbed thermal neutrino distribution function with zero chemical potential. Inset: the ratio of the two distribution functions vs neutrino energy.

By modifying the standard BBN code with the new ν_e and ν_e spectra, and with the increased total neutrino energy density, we obtain their effects on Y in Fig. 7. At $m_{\nu_{1}}^{2} - m_{\nu_{1}}^{2}$ $=m_{\nu_{x}}^{2}-m_{\nu_{x}}^{2}\ll 100 \text{ eV}^{2}$ the effect on Y is dominated by the asymmetry in the $\nu_e \overline{\nu}_e$ sector. But as $m_{\nu_\tau}^2 - m_{\nu_e}^2 = m_{\nu_\tau}^2 - m_{\nu_e}^2$ increases, the increased total neutrino energy density gradually becomes significant. The increased energy density causes Y to increase, regardless of the sign of the neutrino asymmetry. As a result of these two factors, a maximal reduction $\Delta Y \approx -0.005$ is achieved in cases of positive lepton $m_{\nu_{\tau}}^2 - m_{\nu_{e}}^2 = m_{\nu_{\tau}}^2 - m_{\nu_{s}}^2$ number asymmetries when $\sim\!100{-}300~\text{eV}^2.$ This mass-squared difference, however, implies that tau neutrinos are unstable, based on cosmological structure formation considerations [4].

Figure 7 is very different from the previous estimates of Foot and Volkas [5]. For example, Foot and Volkas have

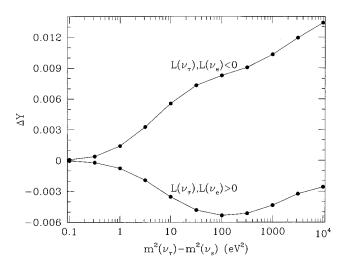


FIG. 7. The impact on the primordial ⁴He abundance Y in the indirect neutrino mixing scheme, as a function of $m_{\nu_{\tau}}^2 - m_{\nu_{e}}^2 = m_{\nu_{\tau}}^2 - m_{\nu_{s}}^2$. Baryon number density to photon number density ratio is set to $\eta = 5.1 \times 10^{-10}$.

argued for a possible reduction $\Delta Y \approx -0.006$ across the mixing parameter range $10 \lesssim m_{\nu_{\tau}}^2 - m_{\nu_e}^2 = m_{\nu_{\tau}}^2 - m_{\nu_s}^2 \lesssim 3000 \text{ eV}^2$, while our result clearly shows a concave feature of ΔY in this range, with a maximum at ≈ -0.005 . Foot and Volkas' result also indicated that ΔY is smaller in the positive direction (when $L_{\nu_{\tau}}, L_{\nu_e} < 0$) than in the negative direction (when $L_{\nu_{\tau}}, L_{\nu_e} < 0$). Our analysis indicates the opposite: when $L_{\nu_{\tau}}, L_{\nu_e} < 0$, the changes in Y due to the spectral asymmetry and the extra neutrino energy add constructively; while $L_{\nu_{\tau}}, L_{\nu_e} < 0$, these two effects add destructively. ΔY , therefore, is larger in the positive direction than in the negative direction.

These differences, we believe, stem from our detailed consideration of neutrino spectrum distortion and its time dependence. These factors are crucial to the neutron-to-proton freeze-out process, and in turn the primordial ⁴He yield. It would not be surprising that an omission of these effects would yield inaccurate results.

V. SUMMARY

We have calculated the spectral distortions for neutrinos and the time dependence of the neutrino distribution function during the lepton asymmetry generation via resonant activesterile neutrino transformation. We have included these crucial effects in our BBN calculation, assessing the effect on the primordial ⁴He abundance of the possible lepton number asymmetry in the $\nu_e \overline{\nu}_e$ sector. We conclude that the possible increase in the primordial ⁴He yield, as a result of a negative lepton number asymmetry, can be substantial. The maximal increase can be as high as $\sim 0.01-0.02$ (or 5%-9%) for mixing parameters that are consistent with neutrino mass constraints. The possible decrease due to a positive lepton number asymmetry, however, is limited to ≤ 0.002 (or $\leq 1\%$) if the asymmetry is generated by a resonant $\nu_e \leftrightarrow \nu_s$ mixing, or ≤ 0.005 (or $\leq 2\%$) if the asymmetry is generated by a threefamily resonant mixing scheme. The magnitude of these possible changes in the primordial ⁴He abundance induced by the neutrino-mixing-generated lepton number asymmetry is comparable to or greater than the uncertainty of current primordial ⁴He measurements. Therefore, the role of resonant active-sterile neutrino mixing in big bang nucleosynthesis cannot be underestimated.

ACKNOWLEDGMENTS

X.S., G.M.F. and K.A. are partially supported by NSF grant PHY98-00980 at UCSD.

- [1] R. Foot, M. J. Thomson, and R. R. Volkas, Phys. Rev. D 53, 5349 (1996).
- [2] X. Shi, Phys. Rev. D 54, 2753 (1996).
- [3] R. Foot and R. R. Volkas, Phys. Rev. D 55, 5147 (1997).
- [4] X. Shi and G. M. Fuller, Phys. Rev. D 59, 063006 (1999).
- [5] R. Foot and R. R. Volkas, Phys. Rev. D 56, 6653 (1997); N. F.
 Bell, R. Foot, and R. R. Volkas, *ibid.* 58, 105010 (1998).
- [6] X. Shi, D. N. Schramm, and B. D. Fields, Phys. Rev. D 48, 2563 (1993); for an updated version, see Ref. [4].
- [7] K. A. Olive, E. Skillman, and G. Steigman, Astrophys. J. 483, 788 (1997).
- [8] Y. I. Izotov and T. X. Thuan, Astrophys. J. 500, 188 (1998).
- [9] R. E. Lopez and M. S. Turner, Phys. Rev. D 59, 103502 (1999).
- [10] S. Burles and D. Tytler, in *Proceedings of the Second Oak Ridge Symposium on Atomic & Nuclear Astrophysics*, edited

by A. Mezzacappa (Institute of Physics, Bristol, in press), and references therein.

- [11] K. Enqvist, K. Kainulainen, and M. Thomson, Nucl. Phys. B373, 498 (1992).
- [12] X. Shi and G. M. Fuller, Phys. Rev. Lett. (in press).
- [13] D. Nötzold and G. Raffelt, Nucl. Phys. B307, 924 (1988).
- [14] D. P. Kirilova and M. V. Chizhov, Phys. Lett. B 393, 375 (1997).
- [15] Y. Delais et al., Nucl. Phys. B434, 503 (1995).
- [16] M. Günter et al., Phys. Rev. D 55, 54 (1997).
- [17] L. Baudis et al., Phys. Lett. B 407, 219 (1997).
- [18] See, e.g., N. Hata and P. G. Langacker, Phys. Rev. D 56, 6107 (1997).
- [19] Y. Fukuda et al., Phys. Rev. Lett. 81, 1562 (1998).
- [20] Y.-Z. Qian *et al.*, Phys. Rev. Lett. **71**, 1965 (1993); Y.-Z. Qian and G. M. Fuller, Phys. Rev. D **52**, 656 (1995); G. Sigl, *ibid.* **51**, 4035 (1995).
- [21] B. Acker et al., Nucl. Phys. B434, 503 (1995).