UC Riverside UC Riverside Previously Published Works

Title

Supplier Capacity and Intermediary Profits: Can Less Be More?

Permalink https://escholarship.org/uc/item/9tr7t1wc

Journal Production and Operations Management, 25(4)

ISSN 1059-1478

Authors

Adida, Elodie Bakshi, Nitin DeMiguel, Victor

Publication Date

2016-04-01

DOI

10.1111/poms.12429

Peer reviewed

Supplier Capacity and Intermediary Profits: Can Less Be More?

Elodie Adida

Operations and Supply Chain Management, School of Business Administration, University of California at Riverside, 225 Anderson Hall, 900 University Ave., Riverside CA 92521, USA, elodie.goodman@ucr.edu

Nitin Bakshi

Management Science and Operations, London Business School, Regent's Park, London NW1 4SA, UK, nbakshi@london.edu

Victor DeMiguel Management Science and Operations, London Business School, Regent's Park, London NW1 4SA, UK, avmiguel@london.edu

We identify market conditions under which intermediaries can thrive in retailer-driven supply chains. Our main finding is that, as a consequence of the retailers' leadership position, intermediaries prefer products for which the supply base (existing production capacity) is neither too narrow nor too broad; that is, less existing capacity *can* result in more intermediary profit. We also show that our main finding is robust to (i) the presence of horizontal competition among retailers and intermediaries, (ii) the existence of exclusive suppliers, and (iii) the ability of the retailers to source directly from the suppliers. Nevertheless, we find that horizontal competition between intermediaries encourages them to carry products with relatively smaller production capacity, whereas exclusive suppliers and direct sourcing encourage intermediaries to carry products with relatively larger installed capacity.

Key words: Intermediation, supply chain, vertical and horizontal competition, Stackelberg leader.

History: Received: May 2014; accepted: July 2015 by Haresh Gurnani after two revisions.

1. Introduction

For several decades, retailers in developed countries have been sourcing products from low-cost international suppliers. For commodity-type products, which tend to have long life cycles, the retailer's in-house procurement department often establishes a long-term relationship with one or more suitable suppliers. For specialized products such as fashion apparel, fashion shoes, toys, and housewares, however, retailers typically rely on intermediaries. These industries are characterized by high frequency of new product introduction coupled with short product life cycles, and thus require the use of a large and complex network of low-cost international suppliers. Under these circumstances, retailers generally find it economical to outsource the maintenance of this network to intermediaries with deep knowledge of the product market and international supplier base (Ha-Brookshire and Dyer 2008).

A characteristic feature of these supply chains with intermediaries is that the retailers *lead* the interaction. For instance, fashion retailers continually monitor market trends and generate orders as a response to these rapidly changing trends. Depending on the specific order, the intermediary thereafter selects the suppliers with the technical capability and spare capacity to fulfill demand. In other words, intermediaries orchestrate *retailer-driven* supply chains as a response to a specific order from a retailer facing incidental demand; see Knowledge@Wharton [2007]. Chronologically, the retailer order precedes the orchestration of the supply chain, and thus it makes sense to portray the retailers as leaders.

Trade through intermediaries in retailer-driven supply chains plays an important role in sourcing. Hence, it is important to sharpen our understanding of the determinants of intermediary performance (Peng and York 2001): namely, the industry's competitive structure, and the demand and supply characteristics. In particular, the supply side warrants careful scrutiny because of the well-documented fluctuations in available production capacity (Barrie 2013, Zhao 2013), which in turn affect the economic well-being of intermediaries and other supply chain participants.

Under which market conditions can intermediaries thrive in retailer-driven supply chains? This is our main research question, and to answer it, we consider a three-tier model with one leading retailer, one intermediary, and many suppliers. We characterize the intermediary profit in closed form. Our main finding pertains to the supply side; we find that the intermediary profit is unimodal with respect to the number of suppliers in its base. This is in direct contrast with the insight from existing models of serial supply chains, in which suppliers lead (e.g., Corbett and Karmarkar 2001). Based on the literature, one might expect that the larger the supplier base, the larger the market power of the intermediary and thus the larger the intermediary profit. This intuition does bear out when the size of the supplier base is "small". However, in a world where retailers lead, when the supplier base is "large enough", we show that the weakness of the suppliers becomes the weakness of the intermediary, and the retailer exploits its leadership position to increase its market power and retain greater supply chain profits. A crucial implication of this result is that intermediaries in retailer-driven supply chains prefer products for which the supplier base (existing production capacity) is neither too narrow nor too broad, because (ceteris paribus) products that have an intermediate production capacity generate larger intermediary profits.

We also study how our main finding is affected by three realistic extensions: (i) horizontal competition among retailers and intermediaries, (ii) the presence of exclusive suppliers, and (iii) the ability of the retailers to source directly from the suppliers. We study the impact of horizontal competition by increasing the number of retailers and intermediaries, and find that our main insight that intermediary profits are unimodal in the number of suppliers continues to hold even with competing retailers and intermediaries. We find, however, that the number of suppliers that maximizes intermediary profits decreases with the number of intermediaries. The reason for this is that when the number of intermediaries is large, and thus competition among them is stronger, the intermediaries benefit from carrying products with a relatively more inelastic supply side, because this improves their bargaining position with respect to the leading retailers.

To study the impact of exclusive suppliers on our main finding, we consider an extension where every intermediary works with an arbitrary subset of the existing suppliers. This general model captures situations where intermediaries have exclusive as well as shared suppliers, and situations where some intermediaries may be large, and others small. We find that our main finding is robust to the presence of asymmetric intermediaries. Nevertheless, we find that the presence of exclusive suppliers dampens the intensity of competition among intermediaries, and thus the number of suppliers needed to maximize intermediary profits in this situation is larger.

Finally, we consider an extension of our model where the retailer has the option to deal directly with the suppliers (without the intervention of the intermediary) provided he is willing to pay a fixed transaction cost per supplier. We observe that our main finding continues to hold, but the threat of the retailer sourcing directly from suppliers may induce the intermediary to carry products with a relatively larger supply base. Intuitively, the intermediary is willing to give up some of its margin to keep the retailer's business.

Our results have operational implications for intermediation firms. Specifically, a crucial challenge facing intermediaries in retailer-driven supply chains is how to manage their product portfolio in order to maximize their profit. Hsing [1999, Footnote 4], for instance, argues that the ability of Taiwanese fashion shoe manufacturers to maintain a diversified product portfolio was key to their success in the 80s. Our work suggests that when managing their product portfolio, intermediaries must take into account the variations in the balance between product demand and supplier capacity. In the life cycle of a particular product, the intermediate levels of capacity that maximize intermediary profits will likely arise in the growth and decline phases. Hence, intermediaries with greater flexibility to add and drop products from their portfolio are likely to fare better. This is particularly important in industries such as fashion retail, fashion shoes, and consumer electronics, which exhibit high frequency of new product introduction and short product life cycles. Moreover, our framework enables us to precisely specify this intermediate level of capacity, and to show how it depends on various supply-chain attributes such as the concentration in the intermediary and retailer tiers; the extent of asymmetry between intermediaries; and the ability of retailers to bypass intermediaries.

2. Relation to the literature

We now discuss how our work is related to the literature on intermediation and supply chain competition.

2.1. Literature on intermediation

Our work is related to the Economics literature on intermediation, which according to Wu [2004] "studies the economic agents who coordinate and arbitrage transactions in between a group of suppliers and customers." As mentioned before, the main distinguishing feature of our work is that while the Economics literature has focused on justifying the existence of middlemen through their ability to reduce transaction costs (Rubinstein and Wolinsky [1987] and Biglaiser [1993]), we focus on understanding the market conditions under which intermediaries can thrive in a retailer-driven supply chain. Our modeling framework differs substantially from the modeling frameworks used in this literature. The intermediation literature generally assumes that each buyer and seller is interested in a single unit for which they have idiosyncratic valuations, and price is determined through bilateral bargaining. In contrast, in order to capture the key features of sourcing arrangements, we assume that the interaction between various players is governed by a market mechanism. Accordingly, we model a consumer demand function, as well as quantity competition *a la* Cournot-Stackelberg. Thus, we are able to track not only the intermediary margin but also the overall efficiency of the supply chain. In summary, our model is closer to the multi-tier competition models developed in recent Operations Management literature, and our focus is on the operational aspects of supply-chain sourcing.

While the above differences make a direct comparison of results difficult, similar to us, Rubinstein and Wolinsky [1987] find that intermediaries make a net profit in equilibrium. However, they are not able to recover any qualitative insight on how intermediary profits depend on the number of sellers. Our main result is that intermediary profit is unimodal in number of suppliers (sellers). Thus, we are able to offer some guidelines on how an intermediary might constitute his product portfolio.

Our work is also related to Belavina and Girotra [2012], who study intermediation in a supply chain with two suppliers, one intermediary, and two buyers, with players in the same tier not competing directly. They provide a new rationale for the existence of intermediaries. Specifically, they show that in a multi-period setting the intermediary is more effective in inducing efficient decisions from the suppliers (e.g., quality related), because the intermediary has access to the pooled demand of both buyers, and therefore superior ability to commit to future business with each supplier. Babich and Yang [2014] consider a supply chain with one retailer, one intermediary, and two suppliers. They consider the case where the suppliers possess private information about their reliability and costs, and they justify the existence of the intermediary because of the informational benefits it offers to the retailer. Again, the main difference between both of these papers and our work is that they focus on explaining the existence of an intermediary tier, while we focus on understanding the market conditions under which intermediaries can thrive in a retailer-driven supply chain.

2.2. Literature on supply chain competition

In contrast to our manuscript, most existing models of multi-tier supply-chain competition assume the retailers are followers. A prominent example is Corbett and Karmarkar [2001], herein C&K, who consider entry in a multi-tier supply chain with vertical competition across tiers and horizontal quantity-competition

within each tier. C&K assume that retailers face a deterministic linear demand function, and that they are followers with respect to the suppliers who face constant marginal costs. Several papers consider variants of the multi-tier supply chain proposed by C&K with retailers as *followers*: Carr and Karmarkar [2005], Adida and DeMiguel [2011], Federgruen and Hu [2013], and Cho [2014]. Other papers consider models in which a single supplier leads several competing retailers: Bernstein and Federgruen [2005], Netessine and Zhang [2005], and Cachon and Lariviere [2005].

Very few papers in the existing literature model the retailers as *leaders*. For example, Choi [1991] considers a model in which one retailer leads two suppliers. This model assumes that the suppliers possess complete information about the demand function facing the retailer, and that they exploit this information strategically when making their production decisions. This assumption imposes a level of sophistication on the suppliers' strategic capabilities, and endows them with a degree of information that does not seem appropriate for the context of low-cost international suppliers interacting with procurement firms. Moreover, we show in Appendix D that the equilibrium in Choi's model with the retailer as leader is equivalent to that of the model by C&K, where the retailers are followers: i.e., the equilibrium quantity, retail price, and supply chain aggregate profits are identical for both models. Overall, we think that assuming suppliers can strategically exploit their complete knowledge of the retailers' demand function is not realistic in our setting. This is crucial, because as we demonstrate in this paper, incorporating a more apt model for suppliers, along with viewing retailers as leaders, results in substantially different insights than those suggested by the existing literature on supply chain competition.

Majumder and Srinivasan [2008], herein M&S, consider a model where any of the firms in a *network* supply chain could be the leader, and study the effect of leadership on supply chain efficiency as well as the effect of competition between network supply chains. M&S assume *increasing* marginal cost of manufacturing, and they argue that, "with wholesale price contracts, this is the only assumption that results in equilibrium when suppliers follow."

Our model combines elements from the models of C&K and M&S and is tailored to the context of intermediation in retailer-driven supply chains.

3. When do intermediaries thrive?

To understand how the number of suppliers (or equivalently, the availability of supply capacity) affects the profitability of intermediaries, we first consider a three-tier supply chain, where *one* retailer leads *one* intermediary who sources from S suppliers. We find that intermediary profits are unimodal in the number of suppliers; that is, intermediaries prefer products for which the existing production capacity is neither too narrow nor too broad.

3.1. Model

We model a three-tier supply chain, where the first tier consists of a single retailer who faces the consumer demand captured by a linear demand function. The retailer acts as Stackelberg leader with respect to the intermediary. Specifically, the retailer chooses its order quantity in order to maximize its profit, while anticipating the reaction of the intermediary. The second tier consists of a single intermediary who acts as Stackelberg leader with respect to the suppliers; that is, the intermediary chooses its order quantity in order to maximize its profit, while anticipating the reaction of the suppliers. The third tier consists of S capacity-constrained suppliers who choose their production quantities in order to maximize their profits. In the remainder of this section, we first describe in detail the decision problem at each of the three tiers, and then briefly discuss some of the model features.

3.1.1. Supplier tier. Given a supplier price p_s , the *j*th supplier chooses its production quantity $q_{s,j}$ to maximize its profit:

$$\max_{q_{s,j}} \quad \pi_{s,j} = p_s q_{s,j} - c(q_{s,j}),$$

where $p_s q_{s,j}$ is the supplier's revenue from sales, and $c(q_{s,j})$ is the production cost. Like M&S, we assume the production cost is convex quadratic: $c(q_{s,j}) = s_1 q_{s,j} + (s_2/2)q_{s,j}^2$, or equivalently that the *j*th supplier has linearly increasing marginal cost:

$$c'(q_{s,j}) = s_1 + s_2 q_{s,j},\tag{1}$$

where $s_1 > 0$ is the intercept, and $s_2 \ge 0$ is the sensitivity.

We define the *aggregate supply function* as the total quantity produced by the suppliers for a given supplier price p_s . The following result follows from the fact that the *j*th supplier optimally chooses to produce the quantity such that its marginal cost equals the supply price; that is, the quantity $q_{s,j}$ such that $p_s = s_1 + s_2 q_{s,j}$.

LEMMA 3.1. For the case with symmetric suppliers, the aggregate supply function is

$$Q_s(p_s) = Sq_{s,j} = S(p_s - s_1)/s_2.$$
(2)

REMARK 3.2. Note that the suppliers' best response is completely characterized by the aggregate supply function given in (2). There are two implications from this. First, our analysis also applies to the case when suppliers are *asymmetric* in the cost of production, provided that their *aggregate* supply function is approximately linearly increasing, or (equivalently) that their *aggregate* marginal cost function is approximately linearly increasing.¹ Second, because the aggregate supply function depends on the number of suppliers and their sensitivity only through the ratio S/s_2 , the impact on the equilibrium of an increase in the number of suppliers S is equivalent to the impact of a certain decrease in the supply sensitivity s_2 . Essentially, in our model, the ratio S/s_2 provides a measure of the total production capacity in the supply chain.

¹ To see this, note that confronted with a heterogeneous (in cost) supply base, the intermediaries would first order from the cheapest supplier (up to its maximum capacity) and then engage with progressively more expensive suppliers. Such a supplier selection procedure would result in an increasing aggregate marginal cost function (common to all intermediaries) that could be approximated with a linearly increasing marginal cost function: $c'(Q) = s_1 + \hat{s}_2 * Q$ with $\hat{s}_2 > 0$. It is easy to see that the equilibrium and the insights from our model would not change much if we used this aggregate supply function provided that $\hat{s}_2 = s_2/S$.

3.1.2. Intermediary tier. Given an intermediary price p_i , the intermediary chooses its order quantity q_i to maximize its profit, anticipating the reaction of the suppliers as well as the supplier-market-clearing price. The intermediary decision may be written as:

$$\max_{q_i, p_s} \quad \pi_i = (p_i - p_s) q_i \tag{3}$$

s.t.
$$q_i = Q_s(p_s),$$
 (4)

where $Q_s(p_s)$ is the aggregate supply function and Constraint (4) is the supplier-market-clearing condition. We denote the intermediary equilibrium quantity for an intermediary price as $q_i(p_i)$.

3.1.3. Retailer tier. To simplify the exposition, we model demand with a deterministic demand function, although we show in Appendix C that our results generally hold for the case with a stochastic demand function as well. Concretely, we model demand with the following *linear inverse demand function*²:

$$p_r = d_1 - d_2 q,\tag{5}$$

where d_1 is the demand intercept and d_2 is the demand sensitivity.

ASSUMPTION 3.3. We assume throughout the paper that $d_1 > s_1$.

This assumption ensures that the retail price exceeds the marginal cost of the first unit produced by suppliers, so that there is a potential for profits and nonzero quantities.

The retailer chooses its order quantity q_r to maximize its profit, anticipating the intermediary reaction and the intermediary-market-clearing price p_i :

$$\max_{q_r, p_i} \pi_r = (d_1 - d_2 q_r - p_i) q_r \tag{6}$$

s.t.
$$q_r = q_i(p_i),$$
 (7)

where Constraint (7) is the intermediary-market-clearing condition.

3.1.4. Discussion. A few comments are in order. First, we focus on a static (one-shot) game because we study situations in settings such as fashion apparel and shoes where retailers contact intermediaries to satisfy *incidental* demand for new products. This context is well grounded in the literature, and is justified by several authors: Purvis et al. [2013] and Christopher et al. [2004].

Second, our model is based on wholesale price contracts. We do this because there is empirical support for their widespread usage and popularity (Lafontaine and Slade 2012), and moreover, there is ample precedence in the supply chain literature (see, for instance, Lariviere and Porteus [2001] and Perakis and Roels [2007]).³

³ We have also considered a model where the retailer offers a two-part tariff to the intermediary. However, we find that as the retailer sets the contract terms to maximize its own profit while guaranteeing a reservation profit to the intermediary, the intermediary

² Linear demand models have been widely used both in the Economics literature (see, for instance, Singh and Vives [1984] and Häckner [2003]) as well as in the Operations Management literature (C&K, Farahat and Perakis [2011] and Farahat and Perakis [2009]).

Third, like M&S we consider linearly increasing marginal costs of supply.⁴ M&S argue that an increasing marginal cost is required to achieve an equilibrium when the suppliers are followers in the supply chain. More importantly, this is the most realistic assumption in the context of intermediary firms that use the *existing* production capacity of their network of suppliers to satisfy *incidental* demand from retailers. Because the suppliers use existing capacity, they do not incur fixed costs due to capacity investments.⁵ In the absence of incremental fixed costs, it is sufficient to capture the variable costs, which inevitably increase as the order quantities approach the capacity constraint of the suppliers.

Although we choose a *linear* marginal cost function for suppliers for tractability, in Appendix B we show that our main finding-that the intermediary profits are unimodal with respect to the number of suppliersalso holds for a convex monomial marginal cost function. Note also that, although we do not explicitly include the supplier capacity constraints in our model, they are implicitly considered because in equilibrium a supplier would never produce a quantity larger than $(d_1 - s_1)/s_2$, where $d_1(>s_1)$ is the intercept of the demand function.

3.2. Equilibrium and intermediary profits

The following theorem provides closed-form expressions for the equilibrium quantities, prices, and profits. The closed-form expressions are defined in terms of supply chain characteristics such as the number of suppliers, and the demand and supply sensitivities.

THEOREM 3.4. There exists a unique equilibrium for the supply chain with S symmetric suppliers, one intermediary, and one retailer. The equilibrium is symmetric among the suppliers, and the equilibrium quantities, prices, and aggregate profits are as follows:

~ / -

quantities:
$$Q \equiv q_r = q_i = Sq_s = \frac{S(d_1 - s_1)}{2(d_2S + 2s_2)};$$

prices: $p_r = d_1 - d_2 Q$, $p_i = s_1 + 2\frac{s_2}{S}Q$, $p_s = s_1 + \frac{s_2}{S}Q$; profits: $\pi_r = \frac{(d_1 - s_1)}{2}Q$, $\pi_i = \frac{s_2Q^2}{S}$, $S\pi_s = \frac{s_2Q^2}{2S}$.

We use the closed-form expressions in Theorem 3.4 to perform comparative statics. We first describe three intuitive monotonicity results that provide reassurance about the validity of the model. Straightforward calculations using the expressions obtained in Theorem 3.4 lead to the following observations.

earns exactly its reservation profit, leaving all surplus to the retailer. Thus, this is not adequate to model intermediation because, as explained in Rauch [2001] (p. 1196), intermediaries do keep a margin, but they have little leverage to raise their payoff through side payments or other means.

⁴ In addition to M&S, other authors who have assumed increasing marginal costs include Anand and Mendelson [1997], Correa et al. [2014], and Ha et al. [2011].

⁵ One of the key rationales for modeling decreasing marginal cost of supply (economies of scale) is that any fixed cost of capacity investment can be defrayed over multiple units.

1. The total quantity produced in the supply chain is increasing in the number of suppliers, and decreasing in the demand and supply sensitivities.

2. The prices at each tier are decreasing in the number of suppliers, increasing in the supply function sensitivity, and decreasing in the demand function sensitivity.

3. The retailer profit is increasing in the number of suppliers and decreasing in both the supply and demand sensitivities.

We also characterize the dependence of intermediary profits on the number of suppliers, which results in our main finding.

THEOREM 3.5. In the case with one retailer and one intermediary the intermediary profit π_i is unimodal and achieves a maximum with respect to the number of suppliers for $S = 2s_2/d_2$.

We find that, surprisingly, the intermediary margin decreases in the number of suppliers: $p_i - p_s = s_2Q/S = s_2(d_1 - s_1)/(2(d_2S + 2s_2))$. Moreover, the order quantity monotonically increases in the number of suppliers. Consequently, the intermediary profit is unimodal with respect to the number of suppliers. As a result, the intermediary profits reach their maximum for a finite number of suppliers. Based on the results in C&K and Choi [1991], one might expect that the larger the supplier base, the larger the market power of the intermediary and thus the larger its margin and profit. This intuition holds when the size of the supplier base is "small". However, in a world where the retailer leads, when the supplier base is "large enough", we show that the weakness of the suppliers becomes the weakness of the intermediary, and the retailer exploits its leadership position to increase its market power and retain greater supply chain profits. To illustrate the intuition behind this phenomenon, consider the specific case in which there is an infinite number of suppliers. The retailer knows that the intermediary can get an unlimited quantity of the product at a price of s_1 per unit. As a result, the retailer can exploit its leader advantage to drive the intermediary price to the suppliers' marginal cost s_1 . In this limiting case, the retailer has all the market power and keeps all profits.

A crucial implication of the result in Theorem 3.5 is that intermediaries in retailer-driven supply chains prefer products for which the supplier base (existing production capacity) is neither too narrow nor too broad (also refer to Remark 3.2 in this regard). This is because (ceteris paribus) products for which there is an intermediate production capacity generate larger intermediary profits. Theorem 3.5 also offers some insight into how the financial performance of intermediaries, and consequently of economies reliant on this sector, depends on the available production capacity. Along with demand, this capacity is also a function of various economic and environmental factors. For instance, Barrie [2013] reports a shortfall in available capacity for 2013 in the fashion apparel sector, whereas Zhao [2013] points to endemic overcapacity in the Chinese fashion industry during the 1980s and 1990s. Our analysis shows that intermediary profits will be squeezed in either of these two eventualities; that is, in case of shortfall or excess in available capacity.⁶

⁶ Note that we do not consider the number of suppliers to be a *decision* of the intermediary: the number of suppliers in the intermediary's supplier base is determined by the extent of its existing relationships with local suppliers. Changing the number of

Given that we restricted our attention to a supply chain with one retailer and one intermediary, a natural question is: how would our main insights be affected by relaxing this restriction?

4. The impact of horizontal competition

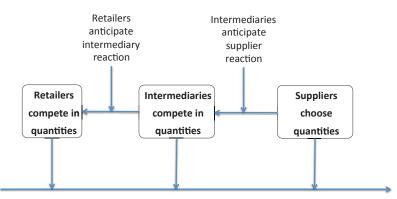
In this section, we study how our findings are affected by the presence of horizontal competition among retailers and intermediaries. This is a realistic feature of retailer-driven supply chains: intermediaries are often subject to fierce horizontal competition [Hsing 1999]. Likewise, retailers, who often compete for consumer demand, also compete for the same set of intermediaries [Masson et al. 2007].

We first consider a supply chain where all intermediaries share all existing suppliers, and show that our main finding continues to hold in the presence of horizontal competition. We also show that the number of suppliers that maximizes intermediary profits decreases in the number of intermediaries. Finally, we characterize the efficiency of the decentralized supply chain, and show that the number of suppliers that maximizes the overall supply chain efficiency differs from that maximizing the intermediary profits. In Section 5 we extend our analysis to the case with both exclusive and shared suppliers.

4.1. Model

We now consider the case of I symmetric intermediaries and R symmetric retailers. As discussed in Section 3.1, following the existing literature, we assume retailers and intermediaries compete horizontally in quantities. A timeline of events for the three-tier supply chain with horizontal and vertical competition is depicted in Figure 1.





Given an intermediary price p_i , the *l*th intermediary chooses its order quantity $q_{i,l}$ to maximize its profit, assuming the rest of the intermediaries keep their order quantities fixed, and anticipating the reaction of the suppliers. The *l*th intermediary decision may be written as:

$$\max_{q_{i,l}, p_s} (p_i - p_s) q_{i,l} \tag{8}$$

suppliers is a long-term decision (e.g., aided by regulatory intervention), whereas our model is intended to capture a shorter time horizon.

s.t.
$$q_{i,l} + Q_{i,-l} = Q_s(p_s),$$
 (9)

where $Q_{i,-l}$ is the total quantity ordered by the rest of the intermediaries, $Q_s(p_s)$ is the total quantity produced by suppliers when the supplier price is p_s , and Constraint (9) is the supplier-market-clearing condition.

The *k*th retailer chooses its order quantity $q_{r,k}$ to maximize its profit, assuming the rest of the retailers keep their order quantities fixed, and anticipating the intermediary reaction:

$$\max_{q_{r,k}, p_i} \left[d_1 - d_2 (q_{r,k} + Q_{r,-k}) - p_i \right] q_{r,k} \tag{10}$$

s.t.
$$q_{r,k} + Q_{r,-k} = Q_i(p_i),$$
 (11)

where $Q_{r,-k}$ is the total quantity ordered by the rest of the retailers, $Q_i(p_i)$ is the intermediary equilibrium quantity for a price p_i , and Constraint (11) is the intermediary-market-clearing condition.

Consistent with the literature on multi-tier supply-chain competition (i.e., C&K and the references therein), we assume that the retailers and intermediaries compete in quantities. The alternative assumption of price competition with homogeneous products results in zero profit for the retailers and intermediaries, which is not realistic in our setting. Moreover, we have established that our main insight—intermediaries thrive when the supply base is neither too narrow nor too broad—holds for the case with a single retailer and a single intermediary. In this setting, it is easy to show that the equilibrium is identical for the cases where the retailer and the intermediary choose quantities or prices. This provides some reassurance that our main insight is not driven by the Cournot assumption.

4.2. Equilibrium and intermediary profits

The following theorem provides closed-form expressions that achieve our main objective: to characterize the profitability of intermediaries (and other players) in terms of various market conditions: namely, industry competitive structure, and the demand and supply characteristics.

THEOREM 4.1. There exists a unique equilibrium for the supply chain with multiple symmetric suppliers, intermediaries, and retailers. The equilibrium is symmetric, and the equilibrium quantities, prices and aggregate profits are as follows:

$$\begin{aligned} \text{quantities:} \quad Q &\equiv Rq_r = Iq_i = Sq_s = \frac{RSI(d_1 - s_1)}{(R+1)(d_2SI + (I+1)s_2)} \\ \text{prices:} \quad p_r = d_1 - d_2Q, \quad p_i = s_1 + \frac{s_2}{S}\frac{I+1}{I}Q, \quad p_s = s_1 + \frac{s_2}{S}Q \\ \text{profits:} \quad R\pi_r = \frac{d_1 - s_1}{R+1}Q, \quad I\pi_i = \frac{Is_2Q^2}{SI^2}, \quad S\pi_s = \frac{s_2Q^2}{2S}. \end{aligned}$$

It is easy to see that the monotonicity results obtained for a single retailer and intermediary continue to hold for the case with competing retailers and intermediaries. In addition, Theorem 4.1 allows us to perform

comparative statics with respect to the number of retailers and intermediaries. Straightforward calculations using the expressions obtained in Theorem 4.1 lead to the following observations:

1. The total quantity produced in the supply chain (or equivalently, volume of trade) increases in the number of retailers and intermediaries.

2. The prices at each tier decrease in the number of players in following tiers and increase in the number of players in leading tiers.

3. The aggregate retailer profit increases in the number of intermediaries but decreases in the number of retailers.

Finally, we use the closed-form expressions in Theorem 4.1 to study how our main finding is affected by the presence of competing retailers and intermediaries.

THEOREM 4.2. In the case with multiple competing retailers and intermediaries, at equilibrium, the aggregate intermediary profit $I\pi_i$ is unimodal and achieves a maximum with respect to the number of suppliers for $S = S_{max} \equiv (I+1)s_2/(d_2I)$.

Theorem 4.2 shows that intermediary profits are unimodal in the number of suppliers even in the presence of horizontal competition. Moreover, the result shows that the number of suppliers that maximizes aggregate intermediary profits is lower in the presence of competition than otherwise. In other words, multiple competing intermediaries prefer a smaller supply base compared to a single intermediary. Because competition among intermediaries strengthens the bargaining position of the retailer, intermediaries prefer to carry products with a more inelastic supply side.

Figure 2 depicts the aggregate intermediary profit as a function of the number of suppliers for the cases with one retailer and two intermediaries (R = 1, I = 2), and one retailer and one intermediary (R = 2, I = 1). The figure confirms that intermediary profits are unimodal in the number of suppliers even in the presence of horizontal competition. The figure also shows that competing intermediaries thrive with relatively smaller supplier bases (compare the number of suppliers that maximizes the intermediary profit for the case R = 1, I = 2 to that for the case R = 1, I = 1).

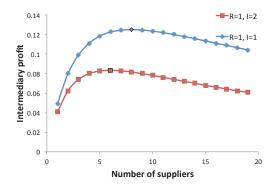
Given the result in Theorem 4.2, it is conceivable that intermediaries may prefer to carry products with a supply-base size that optimizes intermediary profits. How would this compare with the size of the supply base that maximizes the efficiency of the entire supply chain? We address this question next.

4.3. Size of supply base and supply chain efficiency

We characterize the efficiency of the decentralized supply chain and compare the number of suppliers that maximizes intermediary profits with that maximizing supply chain efficiency. Following the supply chain literature, we define supply chain efficiency as the ratio between the decentralized supply chain profits and the centralized profits, which correspond to the case when a system planner chooses all quantities to maximize the total supply chain profits. The following proposition gives closed-form expressions of the supply chain efficiency and characterizes its dependence on the number of suppliers.

Figure 2 Aggregate intermediary profit depending on number of suppliers

This figure depicts the aggregate intermediary profit for a number of suppliers ranging between 1 and 20, and for the cases with one retailer and two intermediaries (R = 1, I = 2), and one retailer and one intermediary (R = 2, I = 1). We assume $d_2 = 1, s_2 = 4, s_1 = 3, d_1 = 5$. The horizontal axis gives the number of suppliers and the vertical axis gives the aggregate intermediary profit. The delineated marker indicates the highest aggregate intermediary profit.



THEOREM 4.3. The supply chain efficiency is

Efficiency =
$$\frac{RI[s_2R(I+2) + 2(d_2SI + s_2(I+1))]}{(d_2SI + s_2(I+1))^2} \frac{2d_2S + s_2}{(R+1)^2}.$$
(12)

Moreover, efficiency is unimodal with respect to the number of suppliers S and reaches a maximum equal to one for $S^* = s_2(R + I + 1)/(d_2I(R - 1))$ provided that R > 1. If R = 1, then the efficiency monotonically increases in the number of suppliers, and tends to one as $S \to \infty$.⁷

Theorem 4.3 shows that the number S^* of suppliers that maximizes the supply chain efficiency differs, in general, from the number S_{max} of suppliers that maximizes intermediary profits. In particular, the number S^* of suppliers that maximizes efficiency is larger than the number S_{max} of suppliers that maximizes intermediary profit if and only if R < 2 + 2/I. This suggests that with high concentration in the retail tier (small R), intermediaries in a decentralized chain are likely to carry products with a smaller-than-efficient supply base. Thus, subsidizing the intermediaries to carry products with a larger supply base is likely to improve the overall efficiency. However, for supply chains with low retailer concentration (large R), such subsidies are unlikely to help. Our results suggest that if regulatory intervention is to succeed at improving the overall supply chain efficiency, it must be carefully tailored to the structure of the supply chain in question.

5. The case with shared and exclusive suppliers

In Section 4, we assumed that all *I* intermediaries share all *S* suppliers. We now relax this assumption by considering a general model where each supplier works with an arbitrary subset of the intermediaries. This model captures situations where intermediaries have exclusive as well as shared suppliers, and situations where large intermediaries deal with many suppliers while small ones deal with only a few suppliers.

⁷ Theorem 4.3 shows that a single retailer (R = 1) recovers full efficiency for the case with an infinite number of suppliers. The reason for this is that in this case the supplier and intermediary margins converge to zero, and the retailer effectively manages the entire supply chain as a monopolist.

We find that our main finding continues to hold in the presence of shared and exclusive suppliers: intermediary profits continue to be unimodal with respect to the number of suppliers. Compared to the case analyzed in Section 4, we find that the presence of some exclusive suppliers increases the number of suppliers that maximizes intermediary profits.

The following proposition shows that the equilibrium total quantity for the general case where the *j*th supplier works with a subset of I_j intermediaries is equivalent to the equilibrium total quantity for a supply chain where all S suppliers work with a smaller number of intermediaries \overline{I} , which we term the *effective number of intermediaries*.

PROPOSITION 5.1. The equilibrium total quantity for the general case where the *j*th supplier works with a subset of I_j intermediaries is equivalent to the equilibrium total quantity for a supply chain where all S suppliers work with $\overline{I} \in [1, I]$ intermediaries, where $\overline{I} \in [1, I]$ is such that

$$\frac{\bar{I}}{\bar{I}+1} = \frac{1}{S} \sum_{j=1}^{S} \frac{I_j}{I_j+1}.$$

This result shows that the presence of some exclusive suppliers has the same effect on the total quantity produced as a reduction of competition among intermediaries. This is because the effective number of intermediaries is lower than the true number of intermediaries.

Note that Proposition 5.1 is not enough to show the robustness of our main finding to the existence of exclusive suppliers because the profits received by the intermediaries depend not only on the aggregate quantity, but also on the precise structure of the supply chain. To establish the robustness of our findings, we now characterize the intermediary profits for two different cases: (i) a case where all suppliers are exclusive, and (ii) a case where some suppliers are shared and some are exclusive.

PROPOSITION 5.2. Let every supplier work exclusively with a single intermediary, then

1. the supply chain equilibrium is equivalent to that of a supply chain where a single intermediary works with all S suppliers,

2. the aggregate intermediary profits are unimodal in the total number of suppliers,

3. the aggregate intermediary profits are maximized when there are $2s_2/d_2$ suppliers, where $2s_2/d_2$ is larger than the number of suppliers that maximizes intermediary profits in the case where all suppliers are shared by all intermediaries, and

4. the aggregate intermediary profits are higher than for the case where all suppliers are shared by all intermediaries.

The intuition behind the proof of this proposition is that, because intermediaries are price-takers with respect to the retailers, the intermediary optimal order quantity for a particular supplier depends only on the number of other intermediaries working with that supplier. Therefore, for the case where every supplier is exclusive, the optimal order quantity and the total intermediary profits depend only on the number of suppliers, independently of whether they each work with a separate intermediary, or they all work for the same intermediary. We now consider the case where some suppliers are shared and others exclusive. To simplify the exposition, we focus on the case where there are two intermediaries, each of which has some exclusive suppliers and also shares some suppliers with the other intermediary. The result can be extended to the case of many intermediaries. We study how intermediary profits depend on the total number of suppliers for the case where the proportion of shared and exclusive suppliers stays constant.

PROPOSITION 5.3. Assume there are two intermediaries, and intermediary l works with S_l exclusive suppliers (l = 1, 2) and S_{12} shared suppliers. Moreover, assume that $S_l = \theta_l S$ and $S_{12} = \theta_{12} S$, with θ_l, θ_{12} fixed (l = 1, 2), such that $\theta_1 + \theta_2 + \theta_{12} = 1$. Then,

1. the aggregate intermediary profits are unimodal in the total number of suppliers S, and

2. the aggregate intermediary profits are maximized when there are $(s_2/d_2)(\bar{I}+1)/\bar{I}$ suppliers, where $(s_2/d_2)(\bar{I}+1)/\bar{I}$ is larger than the number of suppliers that maximizes aggregate intermediary profits in the case where all suppliers are shared by all intermediaries.

Propositions 5.2 and 5.3 show that intermediaries continue to prefer products for which there exists an intermediate production capacity, but the presence of exclusive suppliers dampens the intensity of competition among intermediaries. As a result, intermediaries are willing to carry products with a relatively larger existing production capacity.

6. The option to source directly from the suppliers

We now study whether the ability of the retailer to source directly from the suppliers affects our main finding about the unimodality of the intermediary profit, and how it affects the optimal number of suppliers. To simplify exposition, we consider here the base case model with a single retailer and intermediary. The result can be easily extended to the case with horizontal competition among retailers and intermediaries.

We assume that if the retailer chooses to deal directly with the suppliers, the retailer incurs a fixed cost per supplier F > 0, which represents the cost associated with establishing a working relation with each supplier. In addition, if the retailer chooses to deal directly with the suppliers, the retailer incurs an additional variable cost per unit $v \ge 0$. This additional variable cost captures the fact that it may be more expensive for the retailer to validate the quality of each unit purchased (compared to the experienced intermediary). If, on the other hand, the retailer decides to use the services of the intermediary, it simply pays a price per unit to the intermediary, who keeps a certain margin. The intermediary places its orders from the suppliers without incurring any fixed costs because it has an established relationship with its supplier base.

Our analysis consists of three steps: (i) we analyze the case where the retailer deals directly with the suppliers, (ii) we characterize the conditions under which the retailer prefers to use the services of the intermediary, and (iii) we study how the intermediary profit depends on the number of suppliers when the retailer can source directly from the suppliers.

6.1. Direct sourcing

First, we characterize the retailer profits for the case where the retailer deals directly with the suppliers, which can be modeled as a two-stage game. In the first stage, the retailer chooses the number of suppliers to deal with S_R , incurring a fixed cost $S_R F$. In the second stage, the retailer chooses its order quantity.

PROPOSITION 6.1. Let the retailer deal directly with the suppliers, then

1. In the second stage (that is, for a given number of suppliers S_R), the equilibrium with no intermediary coincides with the equilibrium with an infinite number of intermediaries and where the intercept of the inverse demand function equals $d_1 - v$.

2. The retailer profit in the first stage $\bar{\pi}_r$ is a strictly concave function of S_R . Moreover, the optimal number of suppliers⁸ selected by the retailers S_R and the corresponding retailer profit net of transaction costs $\bar{\pi}_r$ are:

$$S_R = \frac{1}{d_2} \left[\frac{(d_1 - v - s_1)\sqrt{s_2}}{2\sqrt{F}} - s_2 \right]^+, \text{ and } \bar{\pi}_r = \frac{s_2}{d_2} \left(\left[\frac{d_1 - v - s_1}{2\sqrt{s_2}} - \sqrt{F} \right]^+ \right)^2, \tag{13}$$

where $[.]^+$ is the positive part.

6.2. To intermediate or not to intermediate

We now characterize the conditions under which the retailer uses the services of the intermediary. The retailer benefits from utilizing the intermediary when its profit in the case with the intermediary exceeds its profit without, i.e. when

$$\frac{S(d_1 - s_1)^2}{4(d_2 S + 2s_2)} \ge \frac{s_2}{d_2} \left(\left[\frac{d_1 - v - s_1}{2\sqrt{s_2}} - \sqrt{F} \right]^+ \right)^2.$$
(14)

COROLLARY 6.2. The retailer uses the intermediary when one of the following holds:

- 1. the fixed cost F is sufficiently large,
- 2. the retailer additional variable $\cos v$ is sufficiently large,
- 3. the number of suppliers is sufficiently large, or
- 4. the first unit margin $d_1 s_1$ is sufficiently small.

The results in Corollary 6.2 are consistent with intuition: a retailer prefers working with an intermediary when the fixed or variable costs associated with sourcing directly from the suppliers are high, when margins are low and thus it is not worth paying additional fixed or variable costs to deal with suppliers, or when the supplier base is large and thus the intermediary supply costs are lower than that of the retailer working directly with suppliers.

⁸ Note that although S_R should be an integer, for tractability we approximate the integer problem with its continuous relaxation and do not impose integrality constraints on S_R . Due to the concavity of the formulation, as shown in Proposition 6.1 part 2, the optimal integer value is the integer below or above the solution of the continuous relaxation.

6.3. Intermediary profits and size of supplier base

We now show that the intermediary profits continue to be unimodal even when the retailer has the option to deal directly with the suppliers. We also show, however, that the threat that the retailer may work directly with the suppliers may encourage the intermediary to carry products with a broader supplier base.

When the retailer does not have the option to work directly with the suppliers, we know from Theorem 3.5 that the intermediary profits are maximized for products with number of suppliers $S_{max} = 2s_2/d_2$. However, from Part 3 of Corollary 6.2 we know that if the number of suppliers is smaller than S_{min} , then the retailer would choose to work directly with the suppliers, and this would result in zero profit for the intermediary. Faced with this threat, the intermediary may optimally choose to carry products with number of suppliers $\overline{S} > S_{max}$. This intuition is formalized in the following proposition.

COROLLARY 6.3. Suppose the retailer has the option to deal directly with suppliers. In this case, the intermediary profit is unimodal in the number of suppliers, and the intermediary profit is maximized for a number of suppliers

$$\bar{S} = \begin{cases} S_{\tau} > S_{max} & \text{if } S_{\tau} > 0 \text{ and } (\sqrt{2} - 1)(d_1 - s_1) > \sqrt{2}(v + 2\sqrt{Fs_2}), \\ S_{max} & \text{otherwise,} \end{cases}$$
(15)

where $S_{\tau} \equiv 8s_2^2([\vartheta - \sqrt{F}]^+)^2/(d_2[(d_1 - s_1)^2 - 4s_2([\vartheta - \sqrt{F}]^+)^2]))$, and $\vartheta = (d_1 - v - s_1)/(2\sqrt{s_2})$.

Corollary 6.3 implies that, when the condition in the first part of (15) holds, the threat that the retailer may deal directly with suppliers gives the intermediary an incentive to carry products with a broader supplier base.

Figure 3 Intermediary profit depending on number of suppliers with direct sourcing option

This figure depicts the aggregate intermediary profit for a number of suppliers ranging between 1 and 12, and for two different values of the fixed search cost F when the retailer has the option to deal directly with suppliers. We assume $d_2 = 0.25, s_2 = 1, s_1 = 3, d_1 = 5, I = 1, R = 1, v = 0.1$ and F = 0.1 for the case depicted in the left panel, while F = 0.045 for the case in the right panel. The horizontal axis gives the number of suppliers and the vertical axis gives the intermediary profit. S_{max} indicates the number of suppliers that maximizes the intermediary profit when the retailer does not have the option to deal directly with suppliers. S_{min} indicates the minimum number of suppliers required for the retailer to choose using the intermediary.

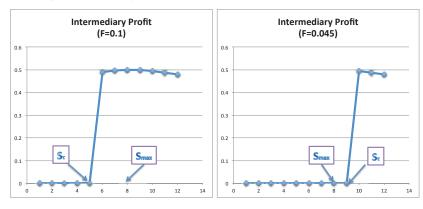


Figure 3 shows the intermediary profit as a function of the number of suppliers for two cases with different fixed cost F. The left panel has a higher fixed cost, and in this case the intermediary is better off working

with S_{max} suppliers. The right panel has a lower fixed cost, and this pushes the intermediary to prefer working with a higher number of suppliers S_{τ} . The intermediary profit is unimodal with respect to the number of suppliers in both cases.

7. Conclusion

We characterize the market conditions under which intermediaries thrive in a retailer-driven supply chain. Our main finding suggests that intermediaries prefer products for which the supply base is neither too broad nor too narrow. This result not only helps clarify the characteristics of products which are likely to be favored by intermediaries, but also helps explain how the financial performance of intermediaries, and hence, of economies reliant on this sector, may vary depending upon the availability of supply.

Our main finding continues to hold in the presence of horizontal competition among retailers and intermediaries, the existence of shared and exclusive suppliers, and the ability of the retailers to source directly from the suppliers. We find, however, that the size of the supply base that maximizes intermediary profits decreases with horizontal competition among intermediaries, and increases with the existence of exclusive suppliers and direct sourcing.

Finally, our analysis sheds some light on the suggestion by Rauch [2001] that network intermediaries may not be adequately connecting buyers and sellers internationally. Specifically, our results show that, to maximize their profits, intermediaries may choose to carry products for which the existing capacity is intermediate. The capacity of the supplier base that maximizes the overall supply-chain efficiency, however, may be larger or smaller depending on the intensity of competition among retailers. This implies that, in order for policy intervention to be effective, it must be tailored to the specific characteristics of the supply chain in question.

8. Acknowledgements

We are grateful for comments from Vlad Babich, Elena Belavina, Long Gao, Karan Girotra, Serguei Netessine, Guillaume Roels, Nicos Savva, Robert Swinney, Song (Alex) Yang, and seminar participants at the 2013 MSOM Supply Chain Management SIG Conference in Fontainebleau, the 2012 POMS Conference in Chicago, the 2012 MSOM Conference in New York, the 2012 INFORMS Annual Meeting in Phoenix, the 2011 INFORMS Annual Meeting in Charlotte, the Anderson Graduate School of Management at UC Riverside, ESSEC Business School, the department of Management Science and Innovation at University College London, the Stuart School of Business at Illinois Institute of Technology, and San Jose State University College of Business. Finally, this paper is dedicated to our children: Livia, Talia, Nivedita, Sanjana, Marta, and Tomas, who were all born while we worked on this manuscript.

References

Adida, E., V. DeMiguel. 2011. Supply chain competition with multiple manufacturers and retailers. *Operations Research* **59**(1) 156–172.

- Anand, K.S., H. Mendelson. 1997. Information and organization for horizontal multimarket coordination. *Management Science* **43**(12) 1609–1627.
- Babich, V., Z. Yang. 2014. Does a procurement service provider generate value for the buyer through information about supply risks? Forthcoming in *Management Science*.
- Barrie, L. 2013. Outlook 2013: Apparel industry challenges. http://www.just-style.com/ management-briefing/apparel-industry-challenges_id116806.aspx.
- Belavina, E., K. Girotra. 2012. Global sourcing through intermediaries. *Management Science* **58**(9) 1614–1631.
- Bernstein, F., A. Federgruen. 2005. Decentralized supply chains with competing retailers under demand uncertainty. *Management Science* **51**(1) 18–29.
- Biglaiser, G. 1993. Middlemen as experts. The RAND Journal of Economics 24(2) 212–223.
- Cachon, G.P., M.A. Lariviere. 2005. Supply chain coordination with revenue-sharing contracts: strengths and limitations. *Management Science* **51**(1) 30–44.
- Carr, S.M., U.S. Karmarkar. 2005. Competition in multi-echelon assembly supply chains. *Management Science* **51**(1) 45–59.
- Cho, S.H. 2014. Horizontal mergers in multitier decentralized supply chains. *Management Science* **60**(2) 356–379.
- Choi, S.C. 1991. Price competition in a channel structure with a common retailer. *Marketing Science* **10**(4) 271–296.
- Christopher, M., R. Lowson, H. Peck. 2004. Creating agile supply chains in the fashion industry. *International Journal of Retail & Distribution Management* **32**(8) 367–376.
- Corbett, C.J., U.S. Karmarkar. 2001. Competition and structure in serial supply chains with deterministic demand. *Management Science* **47**(7) 966–978.
- Correa, J.R., N. Figueroa, R. Lederman, N.E. Stier-Moses. 2014. Pricing with markups in industries with increasing marginal costs. *Mathematical Programming Series A* **146**(1) 143–184.
- Cottle, R.W, J.-S. Pang, R.E. Stone. 2009. *The Linear Complementarity Problem*. Society for Industrial and Applied Mathematics, Philadelphia.
- Farahat, A., G. Perakis. 2009. Profit loss in differentiated oligopolies. *Operations Research Letters* **37**(1) 43–46.
- Farahat, A., G. Perakis. 2011. Technical note—A comparison of Bertrand and Cournot profits in oligopolies with differentiated products. *Operations Research* **59**(2) 507–513.
- Federgruen, A., M. Hu. 2013. Sequential multi-product price competition in supply chain networks. Rotman School of Management working paper.
- Ha, A., S. Tong, H. Zhang. 2011. Sharing demand information in competing supply chains with production diseconomies. *Management Science* 57(3) 566–581.

- Ha-Brookshire, J., B. Dyer. 2008. Apparel import intermediaries the impact of a hyperdynamic environment on U.S. apparel firms. *Clothing and Textiles Research Journal* **26**(1) 66–90.
- Häckner, J. 2003. A note on price and quantity competition in differentiated oligopolies. *Journal of Economic Theory* **93**(2) 223–239.
- Hsing, Y. 1999. Trading companies in Taiwan's fashion shoe networks. *Journal of International Economics* 48(1) 101–120.
- Knowledge@Wharton. 2007. Li and Fung's Bruce Rockowitz: Managing supply chains in a 'flat'
 world. http://www.knowledgeatwharton.com.cn/index.cfm?fa=viewfeature&
 articleid=1656&languageid=1.
- Lafontaine, F., M. Slade. 2012. Inter-firm contracts. R. Gibbons, J. Roberts, eds., *The Handbook of Orga*nizational Economics. Princeton University Press, 958–1013.
- Lariviere, M.A., E.L. Porteus. 2001. Selling to the newsvendor: An analysis of price-only contracts. *Manufacturing & Service Operations Management* **3**(4) 293–305.
- Majumder, P., A. Srinivasan. 2008. Leadership and competition in network supply chains. *Management Science* **54**(6) 1189–1204.
- Masson, R., L. Iosif, G. MacKerron, J. Fernie. 2007. Managing complexity in agile global fashion industry supply chains. *The International Journal of Logistics Management* **18**(2) 238–254.
- Netessine, S., F. Zhang. 2005. Positive vs. negative externalities in inventory management: Implications for supply chain design. *Manufacturing & Service Operations Management* 7(1) 58–73.
- Peng, Mike W, Anne S York. 2001. Behind intermediary performance in export trade: Transactions, agents, and resources. *Journal of International Business Studies* 327–346.
- Perakis, G., G. Roels. 2007. The price of anarchy in supply chains: Quantifying the efficiency of price-only contracts. *Management Science* **53**(8) 1249–1268.
- Purvis, L., M. Naim, D. Towill. 2013. Intermediation in agile global fashion supply chains. *International Journal of Engineering, Science and Technology* 5(2) 38–48.
- Rauch, J. 2001. Business and social networks in international trade. *Journal of Economic Literature* 1177–1203.
- Rubinstein, A., A. Wolinsky. 1987. Middlemen. The Quarterly Journal of Economics 102(3) 581.
- Singh, N., X. Vives. 1984. Price and quantity competition in a differentiated duopoly. *The RAND Journal of Economics* **15**(4) 546–554.
- Wu, S.D. 2004. Supply chain intermediation: a bargaining theoretic framework. D. Simchi-Levi, S.D. Wu,
 Z.M. Shen, eds., *Handbook of Quantitative Supply Chain Analysis: Modelling in the E-Business Era*.
 Kluwer Academic Publishers, Amsterdam, 67–115.
- Zhao, J. 2013. The Chinese Fashion Industry: An Ethnographic Approach. Bloomsbury Academic.

Appendix A: Proofs for the results in the paper

Proof of Theorem 3.4.

Using backwards induction, we start by considering the supplier tier. The *j*th supplier optimally chooses to produce the quantity such that its marginal cost equals the supply price; that is, the quantity $q_{s,j}$ such that

$$p_s = s_1 + s_2 q_{s,j}. (16)$$

This implies that the supplier profit is

$$\pi_{s,j} = \frac{s_2 q_{s,j}^2}{2}.$$
(17)

Using Equation (2) to eliminate the supplier price from the intermediary decision problem, we obtain the following equivalent decision problem for the intermediary:

$$\max_{q_i} \left[p_i - \left(s_1 + s_2 \frac{q_i}{S} \right) \right] q_i.$$
(18)

It is clear that for a given intermediary price p_i , the quantity selected by the intermediary at equilibrium is

$$q_i(p_i) = \frac{S(p_i - s_1)}{2s_2}.$$
(19)

Using Equation (19) to eliminate the intermediary price from the retailer decision problem, we obtain the following equivalent decision problem for the retailer:

$$\max_{q_r} \left[d_1 - d_2 q_r - \left(s_1 + \frac{2s_2}{S} q_r \right) \right] q_r.$$

It is clear that the quantity selected by the retailer at equilibrium is

$$q_r = \frac{S(d_1 - s_1)}{2(d_2 S + 2s_2)}.$$
(20)

From the market clearing conditions, $Q = q_r = q_i = Sq_{s,j}$ for all j. The expression for p_s follows from (16); the expression for p_i follows from (19); the expression for p_r follows from (5). Simple algebra leads to obtaining $S\pi_s = s_2Q^2/(2S)$; $\pi_i = s_2Q^2/S$; $\pi_r = (d_1 - s_1)Q/2$.

Proof of Theorem 3.5. The result follows from straightforward calculations using the expressions obtained in Theorem 3.4.

Proof of Theorem 4.1. We prove the result in three steps. First, we characterize the best response of the intermediaries to the retailers. Second, we characterize the retailer equilibrium as leaders with respect to the intermediaries. Third, simple substitution into the best response functions leads to the closed form expressions.

Step 1. The intermediary best response. We first show that the intermediary equilibrium best response exists, is unique, and is symmetric. It is easy to see that the intermediary decision problem

$$\max_{q_{i,l}} \left[p_i - \left(s_1 + s_2 \frac{q_{i,l} + Q_{i,-l}}{S} \right) \right] q_{i,l}$$

is a strictly concave problem that can be equivalently rewritten as a linear complementarity problem (LCP); see Cottle et al. [2009] for an introduction to complementarity problems. Hence, the intermediary order vector $q_i = (q_{i,1}, \ldots, q_{i,I})$ is an intermediary equilibrium if and only if it solves the following LCP, which is obtained by concatenating the LCPs characterizing the best response of the *I* intermediaries $0 \le (-p_i + s_1)e + (s_2/S)M_iq_i \perp q_i \ge 0$, where *e* is the I-dimensional vector of ones, and $M_i \in \mathbb{R}^I \times \mathbb{R}^I$ is a positive definite matrix whose diagonal elements are all equal to one and whose off-diagonal elements are all equal to two. Thus, this LCP has a unique solution which is the unique intermediary equilibrium best response. Because the intermediary equilibrium is unique and the game is symmetric with respect to all intermediaries, the intermediary equilibrium must be symmetric. Indeed, if the equilibrium was not symmetric, because the game is symmetric with respect to all intermediaries, it would be possible to permute the strategies among intermediaries and obtain a different equilibrium, thereby contradicting the uniqueness of the equilibrium.

We now characterize the intermediary equilibrium best response. To avoid the trivial case where the quantity produced equals zero, we assume the equilibrium production quantity is nonzero. In this case, for the symmetric equilibrium, the first-order optimality conditions for the intermediary are: $p_i - (s_1 + s_2Q/S) - s_2Q/(SI) = 0$, where Q is the aggregate intermediary order quantity, aggregated over all intermediaries. Hence, the intermediary price can be written at equilibrium as

$$p_i = s_1 + s_2 \frac{I+1}{SI} Q.$$
 (21)

Note that the intermediary margin is therefore $m_i = p_i - p_s = s_2 Q/(SI)$, and the intermediary profit is

$$\pi_i = m_i \frac{Q}{I} = \frac{s_2 Q^2}{SI^2}.$$
(22)

Step 2. The retailer equilibrium. We first show that the retailer equilibrium exists, is unique, and is symmetric. The kth retailer decision is

$$\max_{q_{r,k}} \left[d_1 - d_2(q_{r,k} + Q_{r,-k}) - \left(s_1 + s_2 \frac{I+1}{SI} (q_{r,k} + Q_{r,-k}) \right) \right] q_{r,k}.$$
(23)

It is easy to see from (23) that the retailer problem is a strictly concave problem that can be equivalently rewritten as an LCP. Hence, the retailer order vector $q_r = (q_{r,1}, \ldots, q_{r,R})$ is a retailer equilibrium if and only if it solves the following LCP, which is obtained by concatenating the LCPs characterizing the optimal strategy of the R retailers: $0 \le (-d_1 + s_1)e + (d_2 + s_2(I+1)/(SI)) M_r q_r \perp q_r \ge 0$, where e is the Rdimensional vector of ones, and $M_r \in \mathbb{R}^R \times \mathbb{R}^R$ is a positive definite matrix whose diagonal elements are all equal to two and whose off-diagonal elements are all equal to one. Thus, this LCP has a unique solution which is the unique retailer equilibrium. Using an argument similar to the intermediary equilibrium, the retailer equilibrium must be symmetric.

We now characterize the retailer equilibrium. To avoid the trivial case where the quantity produced equals zero, we focus on the more interesting case with non zero quantities. For the symmetric equilibrium, the first-order optimality conditions for the retailer can be written as $d_1 - s_1 - (d_2 + s_2(I+1)/(SI)) (R + 1)q_{r,k} = 0$, and therefore assuming $d_1 \ge s_1$, we have that the optimal retailer order quantity is

$$q_{r,k} = \frac{d_1 - s_1}{(R+1)\left(d_2 + s_2 \frac{I+1}{SI}\right)} = \frac{SI}{\left(d_2 SI + s_2(I+1)\right)} \frac{d_1 - s_1}{(R+1)},\tag{24}$$

the intermediary price is

$$p_i = s_1 + s_2 \frac{R(I+1)}{d_2 SI + s_2(I+1)} \frac{d_1 - s_1}{(R+1)},$$

and the retailer profit is

$$\pi_{r} = \left[d_{1} - s_{1} - \left(d_{2} + s_{2} \frac{I+1}{SI}\right) \frac{R}{R+1} \frac{d_{1} - s_{1}}{\left(d_{2} + s_{2} \frac{I+1}{SI}\right)} \right] \frac{1}{R+1} \frac{d_{1} - s_{1}}{\left(d_{2} + s_{2} \frac{I+1}{SI}\right)} = \frac{SI(d_{1} - s_{1})^{2}}{\left(d_{2}SI + s_{2}(I+1)\right)(R+1)^{2}}$$

$$(25)$$

Step 3. Derivation of the final results. It follows from (24) that

$$Q = Rq_{r,k} = \frac{RSI}{(d_2SI + s_2(I+1))} \frac{d_1 - s_1}{(R+1)}.$$
(26)

Since $q_{s,j} = Q/S$, the expression for the supply price follows from (1). The expression for the intermediary price follows from (21) and (26). The retailer price is obtained by substituting (26) into (5). Expressions for $m_i = p_i - p_s$ and $m_r = p_r - p_i$ are obtained by direct substitution. Using $q_{s,j} = Q/S$, (17) and (26), we obtain the supplier profit. Substituting (26) into (22) leads to the expression for the intermediary profit. The expression for π_r was found in (25). Finally, the total aggregate profit follows from straightforward algebra.

Proof of Theorem 4.2. The result follows from straightforward calculations using the expressions obtained in Theorem 4.1.

Proof of Theorem 4.3. The objective of a central planner is to maximize the sum of the profits of all supply chain members:

$$\max \ \pi_c = S(p_S - s_1 - \frac{s_2}{2}q_S)q_S + I(p_i - p_S)q_I + R(p_r - p_i)q_K$$

where q_S, q_I and q_R are respectively the quantities selected by each supplier, intermediary and retailer. Since $Q = Sq_S = Iq_I = Rq_R$, the central planner's problem is equivalent to

$$\max \ \pi_c = (p_r - s_1 - \frac{s_2}{2} \frac{Q}{S})Q = (d_1 - d_2Q - s_1 - \frac{s_2}{2} \frac{Q}{S})Q.$$

The first-order optimality conditions are $d_1 - s_1 - 2(d_2 + s_2/(2S))Q = 0$, which result in $Q = (d_1 - s_1)/(2d_2 + s_2/S)$. Therefore the total supply chain profit in the centralized chain is

$$\pi_c = \left[d_1 - s_1 - \left(d_2 + \frac{s_2}{2S} \right) \frac{d_1 - s_1}{2d_2 + \frac{s_2}{S}} \right] \frac{d_1 - s_1}{2d_2 + \frac{s_2}{S}} = \frac{(d_1 - s_1)^2}{2(2d_2 + \frac{s_2}{S})}.$$
(27)

Equation (12) is obtained by direct substitution of the aggregate profit given in Theorem 4.1 and (27). The monotonicity properties follow by applying straightforward calculus to the partial derivatives of the efficiency with respect to R, S, and I.

Proof of Proposition 5.1. Consider S suppliers, I intermediaries, and R retailers. Suppliers may be shared or exclusive to intermediaries. Supplier j works with I_j intermediaries. One intermediary can offer different prices to different suppliers. The supplier price depends on the total quantity supplied by this supplier (to all the intermediaries that he works with).

Denote \mathcal{I}_j the set of I_j intermediaries that the *j*th supplier works with. Those intermediaries offer the supplier a price p_s^j such that:

$$p_s^j = s_1 + s_2 \sum_{l \in \mathcal{I}_j} q^{j,l}$$

where $q^{j,l}$ is the quantity that the *j*th supplier provides to the *l*th intermediary.

Intermediaries are price-takers. Given p_i , for each supplier j that he works with, the *l*th intermediary chooses quantity $q^{j,l}$ to maximize profits:

$$\max [p_i - p_s^j] q^{j,l}.$$

Since $p_s^j = s_1 + s_2 \sum_{l' \in \mathcal{I}_j} q^{j,l'} = s_1 + s_2 (q^{j,l} + Q_s^{j,-l})$, where $Q_s^{j,-l}$ is the quantity provided by the *j*th supplier to intermediaries other than the *l*th within set \mathcal{I}_j , the *l*th intermediary's problem for the *j*th supplier can be written:

$$\max [p_i - s_1 - s_2(q^{j,l} + Q_s^{j,-l})]q^{j,l}$$

The *l*th intermediary decision problem for the *j*th supplier is a strictly concave problem that can be equivalently rewritten as a linear complementarity problem (LCP)

$$0 \leq -p_i + s_1 + 2s_2 q^{j,l} + s_2 \sum_{l' \neq l, \ l' \in \mathcal{I}_j} q^{j,l'} \perp q^{jl} \geq 0.$$

Concatenating the LCPs of all intermediaries who work with the *j*th supplier, we find that the *j*th supplier order quantity vector $\hat{q}^j = (q^{jl})_{l \in \mathcal{I}_j}$ is an equilibrium if and only if it solves the LCP

$$0 \le (-p_i + s_1)e^j + M^j \hat{q}^j \perp \hat{q}^j \ge 0,$$

where M^j is a square positive definite matrix of size I_j with two on the diagonal and one on the off-diagonal entries, and e^j is a vector of size I_j with one for each component. Thus this LCP has a unique solution which is the unique intermediary best response for the *j*th supplier. Note that each of the intermediaries working with the *j*th supplier is facing the same problem for this supplier. Because the equilibrium is unique, it must be symmetric across those intermediaries. It follows that $q^{j,l} = q^{j,l'}$ for all l, l' within set \mathcal{I}_j . Hence, $Q_s^{j,-l} = (I_j - 1)q^{j,l}$ and

$$p_i = s_1 + s_2(I_j + 1)q^{j,l},$$

i.e.,

$$q^{j,l} = \frac{p_i - s_1}{s_2(I_j + 1)}.$$

The total quantity supplied by supplier j is

$$Q_j = I_j q^{j,l} = \frac{p_i - s_1}{s_2} \frac{I_j}{I_j + 1}.$$
(28)

The total quantity supplied jointly by all suppliers is

$$Q = \sum_{j} Q_{j} = \frac{p_{i} - s_{1}}{s_{2}} \sum_{j} \frac{I_{j}}{I_{j} + 1}$$

It is easy to notice that there exists $\bar{I} \in [1, I]$ such that $\frac{\bar{I}}{\bar{I}+1} = \frac{1}{S} \sum_{j=1}^{S} \frac{I_j}{I_j+1} \in [0.5, 1]$. Then we have

$$Q = \frac{p_i - s_1}{s_2} S \frac{I}{\bar{I} + 1}.$$

Therefore, the retailer equilibrium, the intermediary price and the aggregate quantity in the general case where each supplier works with I_j intermediaries are the same as for the case where all suppliers work with \bar{I} intermediaries.

Using the proof of Theorem 4.1, we get

$$Q = \frac{RSI}{d_2 S\bar{I} + s_2(\bar{I} + 1)} \frac{d_1 - s_1}{R + 1}.$$

In particular, it follows that

$$\frac{p_i - s_1}{s_2} = \frac{R(\bar{I} + 1)}{d_2 S \bar{I} + s_2(\bar{I} + 1)} \frac{d_1 - s_1}{R + 1}.$$
(29)

The *l*th intermediary's profit is

$$\pi_i^l = \sum_{j:\ l \in \mathcal{I}_j} (p_i - p_s^j) q^{j,l} = \sum_{j:\ l \in \mathcal{I}_j} (s_1 + s_2(I_j + 1)q^{j,l} - s_1 - s_2I_jq^{j,l}) q^{j,l} = s_2 \sum_{j:\ l \in \mathcal{I}_j} (q^{j,l})^2.$$
(30)

Proof of Proposition 5.2. Suppose that the *l*th intermediary works with a group of S^l exclusive suppliers. We have $\sum_l S^l = S$. For all j, $I_j = 1$ so $\overline{I} = 1$. Using equation (30), the *l*th intermediary's profit is

$$\pi_i^l = S^l s_2(q^{j,l})^2.$$

We have

$$Q = \frac{RS}{d_2 S + 2s_2} \frac{d_1 - s_1}{R + 1}.$$

Because the different suppliers are not linked via any constraint, the intermediary's decision about which quantity to order from a given supplier is independent from those about other suppliers. As every supplier is exclusive, this case is equivalent to the case with a single intermediary working with all suppliers, and thus each supplier gets the same order quantity:

$$q^{j,l} = Q/S = \frac{R}{d_2S + 2s_2} \frac{d_1 - s_1}{R + 1}$$

Hence,

$$\pi_i^l = \frac{S^l}{(d_2S + 2s_2)^2} \frac{s_2 R^2 (d_1 - s_1)^2}{(R+1)^2}$$

Hence the aggregate intermediary profits are

$$\sum_{l} \pi_{i}^{l} = \frac{S}{(d_{2}S + 2s_{2})^{2}} \frac{s_{2}R^{2}(d_{1} - s_{1})^{2}}{(R+1)^{2}}$$

It is clear that the aggregate intermediary profits are unimodal in S, reaching a maximum for $S = 2s_2/d_2 > (I+1)s_2/(Id_2) = S_{max}$ suppliers. Finally, it is straightforward from Theorem 4.1 to find that the intermediary profits when all suppliers are shared are given by

$$\frac{S}{(d_2SI + (I+1)s_2)^2} \frac{s_2R^2I(d_1 - s_1)^2}{(R+1)^2}$$
(31)

and are decreasing in I. Moreover, the aggregate intermediary profits when suppliers are exclusive match expression (31) after substituting I = 1. Hence, the intermediary profits when suppliers are exclusive are higher than when they are shared.

Proof of Proposition 5.3. Suppose two intermediaries (intermediary 1 and intermediary 2) work with respectively $S_1 = \theta_1 S$ and $S_2 = \theta_2 S$ exclusive suppliers, as well as $S_{12} = \theta_{12} S$ shared suppliers. Thus

 $S = S_1 + S_2 + S_{12}$, i.e. $\theta_1 + \theta_2 + \theta_{12} = 1$. For each exclusive supplier, $I_j = 1$ and for each shared supplier, $I_j = 2$. It follows that

$$S\frac{\bar{I}}{\bar{I}+1} = \sum_{j} \frac{I_j}{I_j+1} = (S_1+S_2)\frac{1}{1+1} + S_{12}\frac{2}{2+1} = \frac{S_1+S_2}{2} + \frac{2S_{12}}{3}$$

and hence

$$\bar{I} = \frac{1}{1 - \frac{1}{S}\left(\frac{S_1 + S_2}{2} + \frac{2S_{12}}{3}\right)} - 1 = \frac{1}{1 - \left(\frac{\theta_1 + \theta_2}{2} + \frac{2\theta_{12}}{3}\right)} - 1.$$
(32)

We have

$$Q = \frac{RSI}{d_2 S\bar{I} + s_2(\bar{I} + 1)} \frac{d_1 - s_1}{R + 1}.$$

Denote q_e the quantity provided to the intermediary by an exclusive supplier, and q_s the quantity provided to each intermediary by a shared supplier. Using equation (30), the *l*th intermediary's profit is

$$\pi_i^l = s_2 (S_l q_e^2 + S_{12} q_s^2).$$

Using equation (28), we have

$$q_e = \frac{p_i - s_1}{2s_2}, \ q_s = \frac{2}{3} \frac{p_i - s_1}{s_2}$$

Using equation (29), it follows that

$$q_e = \frac{1}{2} \frac{R(\bar{I}+1)}{d_2 S \bar{I} + s_2(\bar{I}+1)} \frac{d_1 - s_1}{R+1}, \ q_s = \frac{2}{3} \frac{R(\bar{I}+1)}{d_2 S \bar{I} + s_2(\bar{I}+1)} \frac{d_1 - s_1}{R+1}.$$

Thus the *l*th intermediary profit is

$$\pi_i^l = s_2 \left(\frac{R(\bar{I}+1)}{d_2 S \bar{I} + s_2(\bar{I}+1)} \frac{d_1 - s_1}{R+1} \right)^2 \left(\frac{S_l}{4} + \frac{4}{9} S_{12} \right).$$

It follows that the aggregate intermediary profits are

$$\pi_i^1 + \pi_i^2 = s_2 \left(\frac{\theta_1 + \theta_2}{4} + \frac{8}{9}\theta_{12}\right) \left(R(\bar{I}+1)\frac{d_1 - s_1}{R+1}\right)^2 \frac{S}{(d_2S\bar{I} + s_2(\bar{I}+1))^2}$$

Using equation (32), we find that \bar{I} is independent of S. Then it is easy to see that the aggregate intermediary profits are unimodal with respect to the number of suppliers, achieving a maximum for $s_2(\bar{I}+1)/(d_2\bar{I})$ suppliers. This number of suppliers is less than or equal to $(I+1)s_2/(Id_2) = S_{max}$ because $\bar{I} \leq I$.

Proof of Proposition 6.1. Part 1. We assume that there are S_R symmetric suppliers, but no intermediary. The demand function remains $p_r = d_1 - d_2Q$. Following the reasoning detailed in previous sections, the retailer's decision problem can be formulated as $\max_{q_r} [d_1 - d_2q_r - (s_1 + (s_2/S_R)q_r) - v]q_r$, which is identical to (23) with (I + 1)/I = 1 (and $Q_{r,-k} = 0$), i.e. $I = \infty$, and with an intercept of the consumer inverse demand function equal to $d_1 - v$.

Part 2. In the first stage, the retailer chooses a number of suppliers S_R to maximize her profits net of fixed costs. Using Theorem 4.1 and Proposition 6.1 part 1, we can write the first-stage retailer decision as:

$$\max_{S_R \ge 0} \bar{\pi}_r = \frac{S_R}{d_2 S_R + s_2} \frac{(d_1 - v - s_1)^2}{4} - S_R F.$$
(33)

We have

$$\frac{\partial \bar{\pi}_r}{\partial S_R} = \frac{(d_1 - v - s_1)^2}{(R+1)^2} \frac{s_2}{(d_2 S_R + s_2)^2} - F \text{ and } \frac{\partial^2 \bar{\pi}_r}{\partial S_R^2} = -\frac{(d_1 - v - s_1)^2}{(R+1)^2} \frac{2s_2 d_2}{(d_2 S_R + s_2)^3} < 0,$$

and thus the concavity result follows. Then, using first-order optimality conditions in the presence of a non-negativity constraint, we obtain that the optimal value of S_R is the solution to $s_2(d_1 - v - s_1)^2/((d_2S_R + s_2)^2(R+1)^2) = F$ if this solution is non-negative, and otherwise $S_R = 0$.

Proof of Corollary 6.2. The result follows by straightforward algebraic manipulation of (14).

Proof of Corollary 6.3. It is straightforward that $\overline{S} = \max\{S^*, S_{min}\}$. Algebraic manipulation of the expression of S_{min} given in Corollary 6.3 leads to finding that $S_{min} = \gamma S^*$ where

$$\gamma = \frac{4s_2([\frac{d_1-v-s_1}{2\sqrt{s_2}} - \sqrt{F}]^+)^2}{(d_1-s_1)^2 - 4s_2([\frac{d_1-v-s_1}{2\sqrt{s_2}} - \sqrt{F}]^+)^2}.$$

It is easy to find that $\gamma > 1$ (i.e., $S_{min} > S^*$) iff

$$[\frac{d_1 - v - s_1}{2\sqrt{s_2}} - \sqrt{F}]^+ > 0$$

and

$$2(d_1 - s_1 - v - 2\sqrt{Fs_2})^2 > (d_1 - s_1)^2,$$

which is equivalent to condition (15).

Supplemental file: Robustness checks and additional analysis

Appendix B: The case with convex increasing marginal opportunity cost

We now show that the insight that the intermediary profit π_i is unimodal in the number of suppliers S also holds for the following more general marginal opportunity cost function:

$$p_s(q) = s_1 + s_2 q^{\theta}; \text{ for } \theta \ge 1$$

Note that this is a convex increasing monomial function. We address the general setting with R retailers and I intermediaries; the robustness result for the base case can be obtained in the special case when R = 1 and I = 1.

The supplier's profit is:

$$\pi_{s,j} = p_s(q_{s,j})q_{s,j} - \int_0^{q_{s,j}} (s_1 + s_2 q^\theta) dq = \frac{s_2 \theta q_{s,j}^{\theta+1}}{\theta+1}$$

The intermediary's decision is:

$$\max_{q_{i,l}} \left[p_i - \left[s_1 + s_2 \left(\frac{q_{i,l} + Q_{i,-l}}{S} \right)^{\theta} \right] \right] q_{i,l}.$$

The first-order conditions imply:

$$p_{i} - \left[s_{1} + s_{2}\left(\frac{q_{i,l} + Q_{i,-l}}{S}\right)^{\theta}\right] - \frac{s_{2}\theta}{S}\left(\frac{q_{i,l} + Q_{i,-l}}{S}\right)^{\theta-1}q_{i,l} = 0;$$

which implies:

$$p_i = s_1 + s_2 \left(\frac{Q}{S}\right)^{\theta} + \frac{s_2\theta}{I} \left(\frac{Q}{S}\right)^{\theta};$$

and the margin, m_i of the intermediary is:

$$m_i = p_i - p_s = \frac{s_2\theta}{I} \left(\frac{Q}{S}\right)^{\theta};$$

and the profit, π_i , of each intermediary is:

$$\pi_i = m_i \frac{Q}{I} = \frac{s_2 \theta S}{I^2} \left(\frac{Q}{S}\right)^{\theta+1}$$

The retailer's decision problem can be stated as:

$$\max_{q_{r,k}}(p_r - p_i)q_{r,k} = \left[d_1 - d_2(q_{r,k} + Q_{r,-k}) - \left[s_1 + s_2\left(\frac{Q}{S}\right)^{\theta} + \frac{s_2\theta}{I}\left(\frac{Q}{S}\right)^{\theta}\right]\right]q_{r,k}.$$

The first-order conditions then imply:

$$\Phi(Q,S) = d_2\left(1+\frac{1}{R}\right)Q + s_2\left(1+\frac{\theta}{I}\right)\left(1+\frac{\theta}{R}\right)\left(\frac{Q}{S}\right)^{\theta} - (d_1 - s_1) = 0.$$

Now we are ready to determine whether π_i is unimodal in S. We first calculate $d\pi_i/dS$:

$$\frac{d\pi_i}{dS} = \left(\frac{\partial\pi_i}{\partial Q}\right)\frac{dQ}{dS} + \frac{\partial\pi_i}{\partial S} = \left(\frac{Q}{S}\right)^{\theta}\frac{s_2\theta}{I^2}\left[(\theta+1)\frac{dQ}{dS} - \theta\frac{Q}{S}\right];$$

where dQ/dS can be determined using the following relationship:

$$\frac{d\Phi}{dS} = \frac{\partial\Phi}{\partial Q}\frac{dQ}{dS} + \frac{\partial\Phi}{\partial S} = 0;$$

which implies:

$$\frac{dQ}{dS} = \frac{s_2\theta\left(1+\frac{\theta}{I}\right)\left(1+\frac{\theta}{R}\right)\left(\frac{Q^{\theta}}{S^{\theta+1}}\right)}{d_2\left(1+\frac{1}{R}\right)+s_2\theta\left(1+\frac{\theta}{I}\right)\left(1+\frac{\theta}{R}\right)\left(\frac{Q^{\theta-1}}{S^{\theta}}\right)} = \frac{\frac{Q}{S}}{1+\left(\frac{d_2(R+1)}{s_2\theta R\left(1+\frac{\theta}{I}\right)\left(1+\frac{\theta}{R}\right)}\right)\left(\frac{S^{\theta}}{Q^{\theta-1}}\right)} < \frac{Q}{S}.$$
 (34)

Substituting the above relationship in the expression for $d\pi_i/dS$ and evaluating the terms, we conclude that $d\pi_i/dS < 0$ if and only if $dQ/dS < \theta Q/((\theta+1)S)$ or equivalently, if and only if:

$$\frac{1}{1 + \left(\frac{d_2(R+1)}{s_2\theta R\left(1 + \frac{\theta}{T}\right)\left(1 + \frac{\theta}{R}\right)}\right) \left(\frac{S}{Q}\right)^{\theta - 1}S} < \frac{\theta}{\theta + 1}.$$

Also note that:

$$\frac{d\left(\frac{Q}{S}\right)}{dS} = \frac{1}{S}\left(\frac{dQ}{dS} - \frac{Q}{S}\right) < 0 \implies \frac{d\left(\frac{S}{Q}\right)}{dS} > 0.$$

Hence, it is easy to verify that:

$$\frac{d}{dS} \left[\frac{1}{1 + \left(\frac{d_2(R+1)}{s_2 \theta R \left(1 + \frac{\theta}{T}\right) \left(1 + \frac{\theta}{R}\right)}\right) \left(\frac{S}{Q}\right)^{\theta - 1} S} \right] < 0.$$

This implies that, as S is increased, then $d\pi_i/dS$ can change sign from positive to negative at most once. In other words π_i is unimodal in S.

We also show that for this marginal opportunity cost function the retailer margin does depend on the number of suppliers and intermediaries, as opposed to the case of a linear function. Indeed,

$$m_r = d_1 - d_2 Q - s_1 - s_2 \left(1 + \frac{\theta}{I}\right) \left(\frac{Q}{S}\right)^{\theta}$$

and

$$\frac{dm_r}{dS} = \frac{\partial m_r}{\partial Q} \frac{dQ}{dS} + \frac{\partial m_r}{\partial S},$$

where

$$\frac{\partial m_r}{\partial S} = \frac{s_2}{S} \left(1 + \frac{\theta}{I} \right) \left(\frac{Q}{S} \right)^{\theta},$$

and

$$\frac{\partial m_r}{\partial Q} = -d_2 - \frac{s_2}{S} \left(1 + \frac{\theta}{I}\right) \left(\frac{Q}{S}\right)^{\theta - 1}$$

Since both of the two expressions above are independent of R but dQ/dS does depend on R when $\theta > 1$, as is apparent from (34), it is clear that $dm_r/dS \neq 0$ in general.

Similarly,

$$\frac{dm_r}{dI} = \frac{\partial m_r}{\partial Q} \frac{dQ}{dI} + \frac{\partial m_r}{\partial I},$$

where

$$\frac{\partial m_r}{\partial I} = \frac{s_2\theta}{I^2} \left(\frac{Q}{S}\right)^{\theta}$$

dQ/dI can be deduced from the first-order conditions

$$\Psi(Q,I) = d_2 \left(1 + \frac{1}{R}\right) Q + s_2 \left(1 + \frac{\theta}{I}\right) \left(1 + \frac{\theta}{R}\right) \left(\frac{Q}{S}\right)^{\theta} - (d_1 - s_1) = 0$$

and the relationship:

$$\frac{d\Psi}{dI} = \frac{\partial\Psi}{\partial Q}\frac{dQ}{dI} + \frac{\partial\Phi}{\partial I} = 0;$$

which implies:

$$\frac{dQ}{dI} = \frac{\frac{s_2\theta}{I^2} \left(1 + \frac{\theta}{R}\right) \left(\frac{Q}{S}\right)^{\theta}}{d_2 \left(1 + \frac{1}{R}\right) + s_2\theta \left(1 + \frac{\theta}{I}\right) \left(1 + \frac{\theta}{R}\right) \left(\frac{Q^{\theta-1}}{S^{\theta}}\right)} = \frac{\frac{Q}{I^2}}{1 + \frac{\theta}{I} + \left(\frac{d_2(R+1)}{s_2\theta(R+\theta)}\right) \left(\frac{S^{\theta}}{Q^{\theta-1}}\right)}.$$
(35)

Since both $\partial m_r/\partial I$ and $\partial m_r/\partial Q$ are independent of R but dQ/dI does depend on R when $\theta > 1$, as is apparent from (35), it is clear that $dm_r/dI \neq 0$ in general.

Appendix C: The case with stochastic demand

We now show that our results are generally robust to the presence of stochasticity in the demand function. We first consider the case with stochastic additive demand, and then with multiplicative stochastic demand. We address the general setting with R retailers and I intermediaries; the robustness results for the base case can be obtained in the special case when R = 1 and I = 1.

C.1. The case with stochastic additive demand

Consider the following stochastic additive linear inverse demand function:

$$p_r = d_1 - d_2 Q + \epsilon, \tag{36}$$

where d_1 is the demand intercept and the random variable ϵ , which has zero mean and standard deviation σ , represents a random additive perturbation to the demand function. In addition to the conditions we impose on d_1 to ensure that the expected retail price is non-negative at equilibrium, the amplitude of perturbation ϵ is assumed to be small enough so that at equilibrium, the realized retail price remains non-negative.

The kth retailer profit is

$$\pi_{r,k} = (p_r - p_i)q_{r,k} = (d_1 - d_2(q_{r,k} + Q_{r,-k}) + \epsilon - p_i)q_{r,k}$$

Note that the only uncertainty in the retailers' profit function is the random variable ϵ , which determines the realized demand function. The retailer order quantities and market-clearing intermediary price p_i are deterministic because retailers make their orders before demand is realized.

As in Adida and DeMiguel [2011], we assume that retailers have the following mean-standarddeviation utility function:

$$E[\pi_{r,k}] - \gamma \sqrt{\operatorname{Var}.[\pi_{r,k}]} = (d_1 - \gamma \sigma - d_2(q_{r,k} + Q_{r,-k}) - p_i)q_{r,k}.$$

This utility function allows for risk-averse retailers facing a stochastic demand function ($\gamma > 0$) and $\sigma > 0$), but it also covers the case when retailers are risk-neutral ($\gamma = 0$), or when demand is deterministic ($\sigma = 0$). Then the kth retailer chooses its order quantity $q_{r,k}$ to maximize its mean-standard-deviation utility, assuming the rest of the retailers keep their order quantities fixed, and anticipating the intermediary reaction and the intermediary-market-clearing price p_i :

$$\max_{q_{r,k}, p_i} \left[\tilde{d}_1 - d_2(q_{r,k} + Q_{r,-k}) - p_i \right] q_{r,k}$$
(37)

s.t.
$$q_{r,k} + Q_{r,-k} = Q_i(p_i),$$
 (38)

where $Q_{r,-k}$ is the total quantity ordered by the rest of retailers, $Q_i(p_i)$ is the intermediary equilibrium quantity for a price p_i , Constraint (38) is the intermediary-market-clearing condition, and we define $\tilde{d}_1 \equiv d_1 - \gamma \sigma$ to be the risk-adjusted demand intercept.

From the retailer's objective function (37), it is apparent that the impact of risk on the equilibrium is equivalent to a reduction of the demand intercept to $\tilde{d}_1 \equiv d_1 - \gamma \sigma$. Therefore, the analysis in the main body of our paper applies to the case with stochastic additive demand after replacing the intercept with the risk-adjusted demand intercept.

C.2. The case with stochastic multiplicative demand

Consider the following stochastic multiplicative linear inverse demand function: $p_r = (d_1 - d_2 Q)\epsilon$ with $E[\epsilon] = 1$ and $Var\epsilon = \sigma^2$.

Assuming retailers are risk-averse with a mean-standard-deviation utility function, the kth retailer's objective is to maximize

$$\begin{aligned} & \left[d_1 - d_2(q_{r,k} + Q_{r,-k}) - p_i(q_{r,k} + Q_{r,-k}) \right] q_{r,k} - \gamma \sigma(d_1 - d_2(q_{r,k} + Q_{r,-k})) q_{r,k} \\ & = \left[\tilde{d_1} - \tilde{d_2}(q_{r,k} + Q_{r,-k}) - p_i(q_{r,k} + Q_{r,-k}) \right] q_{r,k}, \end{aligned}$$

where $\tilde{d}_1 = d_1(1 - \gamma \sigma)$ and $\tilde{d}_2 = d_2(1 - \gamma \sigma)$.

From the retailer's objective function, it is apparent that the impact of risk on the equilibrium is equivalent to replacing d_1 and d_2 with $d_1(1-\gamma\sigma)$ and $d_2(1-\gamma\sigma)$, respectively, provided that $\gamma\sigma \leq 1$ and $d_1 - s_1 \geq 0$. Therefore, the analysis in the main body of our paper applies to the case with stochastic multiplicative demand after replacing the intercept and slope with their risk-adjusted counterparts.

Appendix D: Comparison to other models in the literature

We now give a detailed comparison of the equilibria for our proposed model with the models proposed by C&K and Choi [1991]. To do so, we first briefly state three-tier variants of the models of C&K and Choi that are similar to our model, and then we compare the equilibria of the three models. We address the general setting with R retailers and I intermediaries; the base case can be obtained by focusing on R = 1 and I = 1.

As discussed in Section 2.2, our model also shares some common elements with that proposed by M&S. Their model, however, does not consider horizontal competition within tiers, and instead focuses on competition between supply *networks*. Moreover, M&S focus on how the equilibrium depends on the position of the leader within the supply network, whereas we fix the retailer in the leader position, which is the situation faced by the supply chain intermediary firms that we are interested in. For these reasons, the equilibrium for M&S's model is not comparable to that for our model. Thus we focus in this section on the equilibria for the models by C&K and Choi, who consider serial multi-tier supply chain models with vertical and horizontal competition similar to our model.

D.1. A Corbett-and-Karmarkar-type model.

We first consider a three-tier version of C&K's model. The first tier consists of S suppliers who lead the second tier consisting of I intermediaries who lead the third tier consisting of R retailers. There is quantity competition at all three tiers. We focus on the case where only the first tier of suppliers faces production costs, which is the closest to our proposed model of intermediation.

The kth retailer chooses its order quantity $q_{r,k}$ to maximize its profit given an inverse demand function $p_r = d_1 - d_2Q$ and for a given price requested by the intermediary p_i :

$$\max_{q_{r,k}} \left[d_1 - d_2 (q_{r,k} + Q_{r,-k}) - p_i) \right] q_{r,k}$$

The *l*th intermediary chooses its order quantity $q_{i,l}$ to maximize its profit for a given price requested by the suppliers p_s , and anticipating the price that the retailers are willing to pay for a total quantity $q_{i,l} + Q_{i,-l}$:

$$\max_{q_{i,l}} \left[p_i \left(q_{i,l} + Q_{i,-l} \right) - p_s \right] q_{i,l}.$$

Finally, the *j*th supplier chooses its production quantity $q_{s,j}$ to maximize its profit anticipating the price that the intermediaries are willing to pay for a total quantity $q_{s,j} + Q_{s,-j}$ and given its unit variable cost is s_1 :

$$\max_{q_{s,j}} \left[p_s \left(q_{s,j} + Q_{s,-j} \right) - s_1 \right] q_{s,j}.$$

D.2. A Choi-type model.

We now consider a three-tier version of Choi's model with the retailers as leaders. Choi assumes that suppliers know the demand function and exploit this knowledge strategically when making production decisions. Moreover, Choi assumes that the suppliers are margin takers with respect to the intermediaries. Thus, the *j*th supplier's decision problem is

$$\max_{q_{s,j}} (d_1 - d_2 (q_{s,j} + Q_{s,-j}) - m_r - m_i - s_1) q_{s,j},$$

where s_1 is the unit production cost, and m_r and m_i are the retailer and intermediary margins, respectively. Note that because $p_i = m_r + m_i + s_1$ it is apparent that the supplier's decision problem for the Choi-type model is exactly equivalent to the retailer's decision problem for the C&K-type model.

Following the spirit of Choi's model with retailers as leaders, we assume that the intermediary also knows the demand function and exploits this knowledge strategically when making order quantity decisions. The intermediary is a follower (and thus a margin taker) with respect to the retailers, but is a leader with respect to the suppliers. Thus, the intermediary anticipates the price requested by the suppliers to deliver a given quantity. Therefore the *l*th intermediary decision can be written as

$$\max_{q_{i,l}} (d_1 - d_2 (q_{i,l} + Q_{i,-l}) - m_r - p_s (q_{i,l} + Q_{i,-l})) q_{i,l}$$

Finally, the kth retailer in Choi's model chooses its order quantity to maximize the profit given the demand function and anticipating the price required by the intermediaries to supply a total quantity $q_{k,r} + Q_{r,-k}$:

$$\max_{q_{k,r}} (d_1 - d_2 (q_{k,r} + Q_{r,-k}) - p_i (q_{k,r} + Q_{r,-k})) q_{k,r}$$

D.3. Comparing the C&K and Choi models.

C&K give closed-form expressions for the equilibrium quantities for their model. Choi also gives closed-form expressions for the equilibrium quantities for his two-tier model with retailers as leaders, and it is straightforward to extend these closed-form expressions for the three-tier variant of his model that we consider. The resulting closed-form expressions are collected in the second and third columns of Table 1.

The striking realization when comparing the second and third columns in Table 1 is that the equilibrium total order quantities in the C&K and Choi models coincide. Moreover, the aggregate intermediary profits also coincide. Furthermore, a careful look at the expressions for the aggregate profits of the retailers and suppliers reveals that the aggregate retailer profit in C&K's model coincides with the aggregate supplier profit in Choi's model if one replaces the number of retailers by the number of suppliers. Likewise, the aggregate supplier profit in C&K's model coincides with the aggregate retailer profit in Choi's model if one replaces the number of suppliers by the number of retailers. In other words, the equilibria of the C&K and Choi models are equivalent. We believe the reason for this is the assumption in Choi's model that the suppliers have perfect information about the retailer demand function and exploit this strategically when making decisions. This is not a realistic assumption for the intermediation context that we study.

D.4. Comparing our model to the C&K and Choi models.

The most important difference between the equilibrium for our model and those for the C&K and Choi models is in the intermediary margins and profits. For all three models, the suppliers' market power decreases in the number of suppliers, and their profits become zero in the limit when there is an infinite number of suppliers. The intermediaries' margin and profit, however, behave quite differently for the three models. In C&K's model, the intermediaries' margin increases with the number of suppliers; in Choi's model, it remains constant; and in our model, it decreases. As a result, for the C&K and Choi models, the intermediary profits increase in the number of suppliers, because order quantities also increase. In our model, on the other hand, the increase in the order quantities is not sufficient to offset the decrease in margin and, as a result, the intermediary profits are unimodal in the number of suppliers. The reason for this is that as the number of suppliers grows larger, the retailers know that intermediaries and suppliers will agree to produce at any price above s_1 . Therefore, the retailers can take advantage of their leading position to extract higher rents, leaving the intermediaries with zero margin and profit for the limiting case where the number of suppliers is infinite.

Comparing the aggregate retailer profits in all three models, we observe that the equilibrium retailer margins for our proposed model and for Choi's model are equal and they are both larger than the equilibrium retailer margin for C&K's model. Moreover, because the equilibrium total quantity in the models by C&K and Choi are identical, this implies that the aggregate retailer profit in the model by Choi is larger than that in the model by C&K. This is not surprising as it is well known that a leading position often results in larger profits for a given player; see Vives [1999].¹

The question of whether the aggregate retailer profit is larger in our model than in those by C&K and Choi is a bit harder to answer. Note that there is an additional parameter in our model: the marginal cost sensitivity s_2 . This parameter enters the closed-form expression for the equilibrium quantity in our model and thus it is difficult to compare to the other two models.

¹ Note that the retailer margin and profits in Choi's model coincide with the supplier margin and profits in C&K's model after replacing the number of retailers with the number of suppliers, so as we argue above both models are essentially equivalent.

However, assuming the marginal cost sensitivity s_2 equals the demand sensitivity d_2 , it is easy to show that the equilibrium quantity in our model is larger than in the C&K and Choi models. This implies that the equilibrium aggregate retailer profit utilities in our model are larger not only than those in the C&K model, but also than those in Choi's model (for the case $s_2 = d_2$). Two comments are in order here. First, since in our proposed model the retailers act as leaders, they are able to capture greater profit utilities than in the model by C&K. Second, while Choi also captures the retailers as leaders, he assumes that intermediaries and suppliers know the retailer demand function and exploit this knowledge strategically. This assumption leaves the retailers in a weaker position compared to our model.

We conclude that there are significant differences between the models by C&K and Choi [1991] and our proposed model, particularly the leadership positions and information available within the game, which result in different insights. Our model best fits situations when retailers act as leaders, while C&K's model is more appropriate when suppliers can be considered leaders. Choi's model makes sense when the retail demand function can realistically be known by all players.

th multiple the supply profit, the th columns sepectively.						
This table gives the equilibrium quantities for variants of the models proposed by C&K and Choi [1991], as well as for our proposed model with multiple retailers and intermediaries. The first column in the table lists the different equilibrium quantities reported: the aggregate supply quantity, the supply price, the intermediary price, the retail price, the supplier margin, the intermediary margin, the retailer margin, the aggregate supplier profit, the aggregate intermediary price, the eaggregate retailer profit, the aggregate intermediary price, the eaggregate retailer margin, the aggregate supplier profit, the aggregate intermediary profit, the aggregate retailer profit, the aggregate intermediary profit, the aggregate retailer profit, the aggregate supply chain profit, and the efficiency. The second, third, and fourth columns give the expression of the equilibrium quantity for the variants of the models proposed by C&K and Choi [1991], and for our proposed model, respectively. Note that for our proposed model the supplier marginal opportunity cost is not constant, and thus we report the average supplier margin.	Retailers lead	$\frac{RSI}{(d_2SI+s_2(I+1))} \frac{d_1 - s_1}{R+1}$	$s_1 + rac{s_2}{S}Q \\ s_1 + rac{s_2}{S} rac{1+1}{I}Q \\ d_1 - d_2Q$	$\frac{\frac{s_2Q}{2S}}{\frac{s_2Q}{SI}}$ $\frac{\frac{s_2Q}{SI}}{R+1}$	$rac{s_2Q^2}{2S} rac{s_2Q^2}{s_2Q^2} \ rac{s_2Q^2}{M_{s+1}} Q \ K_{s} + I \pi_i + R \pi_R$	$\frac{RI[s_2R(I+2)+2(d_2SI+s_2(I+1))]}{(d_2SI+s_2(I+1))^2}\frac{2d_2S+s_2}{(R+1)^2}$
	Choi	$\frac{RSI}{d_2(S+1)(I+1)} \frac{d_1 - s_1}{R+1}$	$s_1 + rac{d_2}{S}Q \\ s_1 + rac{d_2}{S} rac{S+I+1}{I}Q \\ d_1 - d_2Q$	$\frac{\frac{d_2Q}{S}}{\frac{d_2Q(S+1)}{R+1}}$	$\begin{array}{c} \frac{\frac{d_2Q^2}{S}}{\frac{d_2Q^2(S+1)}{SI}}\\ \frac{\frac{d_1-s_1}{SI}}{R+1}Q\\ S\pi_s+I\pi_i+R\pi_R \end{array}$	$\frac{4SIR(RI+RS+SI+R+S+I+1)}{(S+1)^2(I+1)^2(R+1)^2}$
	Corbett and Karmarkar	$\frac{RSI}{d_2(S+1)(I+1)} \frac{d_1 - s_1}{R+1}$	$d_1 - rac{d_2(R+1)(I+1)}{RI}Q \ d_1 - rac{d_2(R+1)}{R}Q \ d_1 - d_2Q$	$\frac{\frac{d_1 - s_1}{S+1}}{\frac{d_2 Q(R+1)}{RI}}$ $\frac{\frac{d_1 - s_1}{RI}}{R+1} \frac{IS}{(I+1)(S+1)}$	$rac{rac{d_1-s_1}{S+1}Q}{rac{d_2Q^2(R+1)}{R}} S \pi_s + I \pi_i + R \pi_R$	$\frac{4SIR(RI+RS+SI+R+S+I+1)}{(S+1)^2(I+1)^2(R+1)^2}$
	Quantity	Aggregate quantity	Supply price Intermediary price Retail price	Supplier margin Intermediary margin Retailer margin	Agg. supplier profit Agg. interm. profit Agg. retailer profit Agg. chain profit	Efficiency
This table retailers an price, the aggregate give the ex Note that						

This table gives the equilibrium quantities for variants of the models proposed by C&K and Choi [1991], as well as for our proposed model with multiple Comparison of the equilibrium for the models by C&K, Choi [1991], and the proposed model. Table 1

8

References

- Adida, E., V. DeMiguel. 2011. Supply chain competition with multiple manufacturers and retailers. Operations Research **59**(1) 156–172.
- Choi, S.C. 1991. Price competition in a channel structure with a common retailer. *Marketing* Science **10**(4) 271–296.
- Vives, X. 1999. Oligopoly Pricing. Old Ideas and New Tools. MIT Press, Cambridge.